

Understanding Legacy Data Structures

This appendix contains information about data structures supported by eStreamer at previous versions of Firepower System products.

If your client uses event stream requests with bits set to request data in older version formats, you can use the information in this appendix to identify the data structures of the data messages you receive.

Note that prior to version 5.0, separate detection engines were assigned IDs. For version 5.0, devices are assigned IDs. Based on the version, data structures reflect this.



This appendix describes only data structures from version 4.9 or later of the Firepower System. If you require documentation for structures from earlier data structure versions, contact Cisco Customer Support.

See the following sections for more information:

- Legacy Intrusion Data Structures, page B-1
- Legacy Malware Event Data Structures, page B-46
- Legacy Discovery Data Structures, page B-88
- Legacy Connection Data Structures, page B-125
- Legacy Correlation Event Data Structures, page B-254
- Legacy Host Data Structures, page B-269

Legacy Intrusion Data Structures

- Intrusion Event (IPv4) Record 5.0.x 5.1, page B-2
- Intrusion Event (IPv6) Record 5.0.x 5.1, page B-6
- Intrusion Event Record 5.2.x, page B-12
- Intrusion Event Record 5.3, page B-17
- Intrusion Event Record 5.1.1.x, page B-23
- Intrusion Event Record 5.3.1, page B-29
- Intrusion Event Record 5.4.x, page B-36
- Intrusion Impact Alert Data, page B-44

Intrusion Event (IPv4) Record 5.0.x - 5.1

The fields in the intrusion event (IPv4) record are shaded in the following graphic. The record type is 207.

You request intrusion event records by setting the intrusion event flag or the extended requests flag in the request message. See Request Flags, page 2-11 and Submitting Extended Requests, page 2-4.

For version 5.0.x - 5.1 intrusion events, the event ID, the managed device ID, and the event second form a unique identifier.

| By te | 0 | 1 | 2 | 3 | | | |
|----------|------------------------------|------------------------|-----------------------------------------------------------------------------------------------|---------------------------------|--|--|--|
| Bit | 0 1 2 3 4 5 6 7 | 8 9 1 1 1 1 1 1 1 1 5 | 1 1 1 1 2 2 2 2 6 7 8 9 0 1 2 3 | 2 2 2 2 2 2 3 3 4 5 6 7 8 9 0 1 | | | |
| | Header Ve | ersion (1) | Message | Type (4) | | | |
| | | Message | Length | | | | |
| | Netma | ap ID | Record Ty | ype (207) | | | |
| | | Record | Length | | | | |
| | eStream | ner Server Timestamp (| in events, only if bit 23 | 3 is set) | | | |
| | Reser | ved for Future Use (in | events, only if bit 23 is | s set) | | | |
| | Device ID | | | | | | |
| | Event ID | | | | | | |
| | Event Second | | | | | | |
| | | Event Mic | crosecond | | | | |
| | | Rule ID (Sig | gnature ID) | | | | |
| | | Genera | ntor ID | | | | |
| | | Rule Re | evision | | | | |
| | | Classific | ation ID | | | | |
| | | Priori | ty ID | | | | |
| | Source IPv4 Address | | | | | | |
| | Destination IPv4 Address | | | | | | |
| | Source Port Destination Port | | | | | | |
| | IP Protocol ID | Impact Flags | Impact | Blocked | | | |
| | | MPLS | Label | | | | |

| By te | 0 | 1 | 2 | 3 | | | | | | |
|----------|----------------------------------|-----------------------|--------------------------------------|------------------------------------|--|--|--|--|--|--|
| Bit | 0 1 2 3 4 5 6 7 | 8 9 1 1 1 1 1 1 1 5 | 1 1 1 1 2 2 2 2 2 6 7 8 9 0 1 2 3 | 2 2 2 2 2 2 3 3 4 5 6 7 8 9 0 1 | | | | | | |
| | VLA | N ID | Pa | ad | | | | | | |
| | Policy UUID | | | | | | | | | |
| | Policy UUID, continued | | | | | | | | | |
| | Policy UUID, continued | | | | | | | | | |
| | Policy UUID, continued | | | | | | | | | |
| | | User | r ID | | | | | | | |
| | | Web Appl | ication ID | | | | | | | |
| | | Client App | lication ID | | | | | | | |
| | | Application | Protocol ID | | | | | | | |
| | | Access Cont | trol Rule ID | | | | | | | |
| | | Access Control | l Policy UUID | | | | | | | |
| | | Access Control Police | cy UUID, continued | | | | | | | |
| | | Access Control Police | cy UUID, continued | | | | | | | |
| | | Access Control Police | cy UUID, continued | | | | | | | |
| | | Interface Ing | gress UUID | | | | | | | |
| | | Interface Ingress | UUID, continued | | | | | | | |
| | | Interface Ingress | UUID, continued | | | | | | | |
| | | Interface Ingress | UUID, continued | | | | | | | |
| | | Interface Eg | gress UUID | | | | | | | |
| | | Interface Egress V | UUID, continued | | | | | | | |
| | Interface Egress UUID, continued | | | | | | | | | |
| | | Interface Egress 1 | UUID, continued | | | | | | | |
| | | Security Zone | Ingress UUID | | | | | | | |
| | | Security Zone Ingre | | | | | | | | |
| | | Security Zone Ingres | ss UUID, continued | | | | | | | |

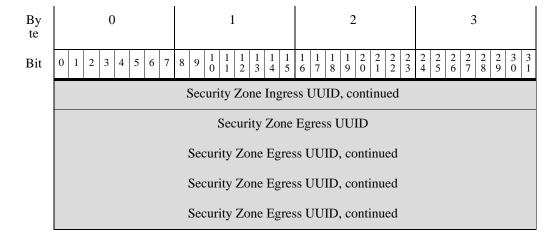


Table B-1 Intrusion Event (IPv4) Record Fields

| Field | Data Type | Description |
|-----------------------------|-----------|-----------------------------------------------------------------------------------------------------------------------------------------------------------------------------------------------------------------------|
| Device ID | unit32 | Contains the identification number of the detecting managed device. You can obtain the managed device name by requesting Version 3 or 4 metadata. See Managed Device Record Metadata, page 3-34 for more information. |
| Event ID | uint32 | Event identification number. |
| Event Second | uint32 | UNIX timestamp (seconds since 01/01/1970) of the event's detection. |
| Event Microsecond | uint32 | Microsecond (one millionth of a second) increment of the timestamp of the event's detection. |
| Rule ID (Signature ID) | uint32 | Rule identification number that corresponds with the event. |
| Generator ID | uint32 | Identification number of the Firepower System preprocessor that generated the event. |
| Rule Revision | uint32 | Rule revision number. |
| Classification ID | uint32 | Identification number of the event classification message. |
| Priority ID | uint32 | Identification number of the priority associated with the event. |
| Source IPv4 Address | uint8[4] | Source IPv4 address used in the event, in address octets. |
| Destination IPv4 Address | uint8[4] | Destination IPv4 address used in the event, in address octets. |
| Source Port | uint16 | The source port number if the event protocol type is TCP or UDP. |
| Destination Port | uint16 | The destination port number if the event protocol type is TCP or UDP. |

Table B-1 Intrusion Event (IPv4) Record Fields (continued)

| Field | Data Type | Description |
|--------------|-----------------------------------------------------------------------------------------------------------------------|---------------------------------------------------------------------------------------------------------------------------------------------------------------------------------------------------------------------------------|
| IP Protocol | uint8 | IANA-specified protocol number. For example: |
| Number | | • 0 — IP |
| | | • 1 — ICMP |
| | | • 6 — TCP |
| | | • 17 — UDP |
| Impact Flags | bits[8] | Impact flag value of the event. The low-order eight bits indicate the impact level. Values are: |
| | | • 0x01 (bit 0) — Source or destination host is in a network monitored by the system. |
| | | • 0x02 (bit 1) — Source or destination host exists in the network map. |
| | | • 0x04 (bit 2) — Source or destination host is running a server on the port in the event (if TCP or UDP) or uses the IP protocol. |
| | | • 0x08 (bit 3) — There is a vulnerability mapped to the operating system of the source or destination host in the event. |
| | | • 0x10 (bit 4) — There is a vulnerability mapped to the server detected in the event. |
| | session (used or routed dep Firepower Sy • 0x40 (bit 6) - metadata sett host is poten of malicious • 0x80 (bit 7) - | • 0x20 (bit 5) — The event caused the managed device to drop the session (used only when the device is running in inline, switched, or routed deployment). Corresponds to blocked status in the Firepower System web interface. |
| | | • 0x40 (bit 6) — The rule that generated this event contains rule metadata setting the impact flag to red. The source or destination host is potentially compromised by a virus, trojan, or other piece of malicious software. |
| | | • 0x80 (bit 7) — There is a vulnerability mapped to the client detected in the event. |
| | | The following impact level values map to specific priorities on the Defense Center. An x indicates the value can be 0 or 1: |
| | | • (0, unknown): 00x00000 |
| | | • red (1, vulnerable): xxxx1xxx, xxx1xxxx, x1xxxxxx, 1xxxxxxx |
| | | • orange (2, potentially vulnerable): 00x00111 |
| | | • yellow (3, currently not vulnerable): 00x00011 |
| | | • blue (4, unknown target): 00x00001 |

Table B-1 Intrusion Event (IPv4) Record Fields (continued)

| Field | Data Type | Description | | | |
|-------------------------------|-----------|------------------------------------------------------------------------------------|--|--|--|
| Impact | uint8 | Impact flag value of the event. Values are: | | | |
| | | • 1 — Red (vulnerable) | | | |
| | | • 2 — Orange (potentially vulnerable) | | | |
| | | • 3 — Yellow (currently not vulnerable) | | | |
| | | • 4 — Blue (unknown target) | | | |
| | | • 5 — (unknown impact) | | | |
| Blocked | uint8 | Value indicating whether the event was blocked. | | | |
| | | • 0 — Not blocked | | | |
| | | • 1 — Blocked | | | |
| | | • 2 — Would be blocked (but not permitted by configuration) | | | |
| MPLS Label | uint32 | MPLS label. | | | |
| VLAN ID | uint16 | Indicates the ID of the VLAN where the packet originated. | | | |
| Pad | uint16 | Reserved for future use. | | | |
| Policy UUID | uint8[16] | A policy ID number that acts as a unique identifier for the intrusion policy. | | | |
| User ID | uint32 | The internal identification number for the user, if applicable. | | | |
| Web Application ID | uint32 | The internal identification number for the web application, if applicable. | | | |
| Client Application ID | uint32 | The internal identification number for the client application, if applicable. | | | |
| Application Protocol ID | uint32 | The internal identification number for the application protocol, if applicable. | | | |
| Access Control Rule ID | uint32 | A rule ID number that acts as a unique identifier for the access control rule. | | | |
| Access Control Policy UUID | uint8[16] | A policy ID number that acts as a unique identifier for the access control policy. | | | |
| Ingress Interface UUID | uint8[16] | An interface ID number that acts as a unique identifier for the ingress interface. | | | |
| Egress Interface UUID | uint8[16] | An interface ID number that acts as a unique identifier for the egress interface. | | | |
| Ingress Security Zone UUID | uint8[16] | A zone ID number that acts as a unique identifier for the ingress security zone. | | | |
| Egress Security Zone UUID | uint8[16] | A zone ID number that acts as a unique identifier for the egress security zone. | | | |

Intrusion Event (IPv6) Record 5.0.x - 5.1

The fields in the intrusion event (IPv6) record are shaded in the following graphic. The record type is 208.

You request intrusion event records by setting the intrusion event flag or the extended requests flag in the request message. See Request Flags, page 2-11 and Submitting Extended Requests, page 2-4.

For version 5.0.x - 5.1 intrusion events, the event ID, the managed device ID, and the event second form a unique identifier.

| By te | 0 | 1 | 2 | 3 | | | | | |
|----------|--------------------------------|-------------------------|------------------------------------|------------------------------------|--|--|--|--|--|
| Bit | 0 1 2 3 4 5 6 7 | 8 9 1 1 1 1 1 1 1 1 5 | 1 1 1 1 2 2 2 2 6 7 8 9 0 1 2 3 | 2 2 2 2 2 2 3 3 4 5 6 7 8 9 0 1 | | | | | |
| | Header V | ersion (1) | Message | Type (4) | | | | | |
| | | Message | Length | | | | | | |
| | Netm | ap ID | Record T | ype (208) | | | | | |
| | | Record | Length | | | | | | |
| | eStream | ner Server Timestamp (| in events, only if bit 2 | 3 is set) | | | | | |
| | Reser | rved for Future Use (in | events, only if bit 23 i | s set) | | | | | |
| | | Devid | ce ID | | | | | | |
| | | Even | t ID | | | | | | |
| | Event Second | | | | | | | | |
| | Event Microsecond | | | | | | | | |
| | | Rule ID (Sig | gnature ID) | | | | | | |
| | | Genera | tor ID | | | | | | |
| | | Rule Re | evision | | | | | | |
| | | Classific | ation ID | | | | | | |
| | | Priori | zy ID | | | | | | |
| | | Source IPv | 6 Address | | | | | | |
| | | Source IPv6 Add | lress, continued | | | | | | |
| | | Source IPv6 Add | lress, continued | | | | | | |
| | Source IPv6 Address, continued | | | | | | | | |
| | Destination IPv6 Address | | | | | | | | |
| | | Destination IPv6 A | ddress, continued | | | | | | |
| | | Destination IPv6 A | ddress, continued | | | | | | |
| | | | | | | | | | |

| By te | 0 | | 1 | | | 2 | | | | 3 | | | | | |
|----------|--------------------------------------------------|-------|------------|------------|--------|------------|------------|-------|------|-------|-----|------------|--------|----------|------------|
| Bit | 0 1 2 3 4 5 6 7 | 8 9 1 | 1 1 1 2 | 1 1 3 4 | 1 5 | 1 1 6 7 | 1 1 8 9 | 2 0 | 2 | 2 2 3 | 2 4 | 2 2 5 6 | 2 7 | 2 8 9 | 3 3 0 1 |
| | | Dest | inatio | n IPv | 6 A | ddres | s, co | ntin | ued | • | | | | | |
| | Source Port/ICMP Type Destination Port/ICMP Code | | | | | | | | | | | | | | |
| | IP Protocol ID | Imp | act Fl | ags | | | Im | pact | t | | | В | locl | ked | |
| | | | | MP | LS | Label | - | | | | | | | | |
| | VLAN ID Pad | | | | | | | | | | | | | | |
| | | | | Pol | icy | UUID |) | | | | | | | | |
| | | | Poli | cy U | UID |), con | tinue | d | | | | | | | |
| | | | Poli | cy U | UIC |), con | tinue | d | | | | | | | |
| | | | Poli | cy U | UID |), cont | tinue | d | | | | | | | |
| | | | | Ţ | Jser | · ID | | | | | | | | | |
| | | | W | eb A | ppli | ication | ı ID | | | | | | | | |
| | | | Cli | ent A | (pp | licatio | n ID | 1 | | | | | | | |
| | | | App | licati | on | Protoc | col II | D | | | | | | | |
| | | | Acc | ess C | ont | rol Ru | ıle II |) | | | | | | | |
| | | F | Access | s Con | trol | Polic | y Ul | JID |) | | | | | | |
| | | Acces | s Con | trol P | olic | y UU | ID, | cont | inue | ed | | | | | |
| | | Acces | s Con | trol P | olic | y UU | ID, | cont | inue | ed | | | | | |
| | | Acces | s Con | trol P | olic | y UU | ID, | cont | inu | ed | | | | | |
| | | | | | | gress I | | | | | | | | | |
| | | Inte | rface | Ingre | ess l | UUID | , cor | ıtinı | ied | | | | | | |
| | Interface Ingress UUID, continued | | | | | | | | | | | | | | |
| | Interface Ingress UUID, continued | | | | | | | | | | | | | | |
| | Interface Egress UUID | | | | | | | | | | | | | | |
| | | | erface | | | | | | | | | | | | |
| | | Inte | erface | Egre | ss U | JUID. | , con | tinu | ied | | | | | | |

| By te | 0 1 | | 2 | 3 | | | | |
|----------|---------------------------------------|---------------------|-----------------------------------------------------------------------------------------------------|------------------------------------|--|--|--|--|
| Bit | 0 1 2 3 4 5 6 7 | 8 9 1 1 1 1 1 1 1 5 | 1 1 1 1 1 2 2 2 2 6 7 8 9 0 1 2 3 | 2 2 2 2 2 2 3 3 4 5 6 7 8 9 0 1 | | | | |
| | | Interface Egress U | UUID, continued | | | | | |
| | | Security Zone | Ingress UUID | | | | | |
| | Security Zone Ingress UUID, continued | | | | | | | |
| | Security Zone Ingress UUID, continued | | | | | | | |
| | Security Zone Ingress UUID, continued | | | | | | | |
| | Security Zone Egress UUID | | | | | | | |
| | Security Zone Egress UUID, continued | | | | | | | |
| | Security Zone Egress UUID, continued | | | | | | | |
| | | Security Zone Egres | ss UUID, continued | | | | | |

Table B-2 Intrusion Event (IPv6) Record Fields

| Field | Data Type | Description |
|-----------------------------|-----------|---------------------------------------------------------------------------------------------------------------------------------------------------------------------------------------------------------------|
| Device ID | unit32 | Contains the identification number of the detecting device. You can obtain the managed device name by requesting Version 3 or 4 metadata. See Managed Device Record Metadata, page 3-34 for more information. |
| Event ID | uint32 | Event identification number. |
| Event Second | uint32 | UNIX timestamp (seconds since 01/01/1970) of the event's detection. |
| Event Microsecond | uint32 | Microsecond (one millionth of a second) increment of the timestamp of the event's detection. |
| Rule ID (Signature ID) | uint32 | Rule identification number that corresponds with the event. |
| Generator ID | uint32 | Identification number of the Firepower System preprocessor that generated the event. |
| Rule Revision | uint32 | Rule revision number. |
| Classification ID | uint32 | Identification number of the event classification message. |
| Priority ID | uint32 | Identification number of the priority associated with the event. |
| Source IPv6 Address | uint8[16] | Source IPv6 address used in the event, in address octets. |
| Destination IPv6 Address | uint8[16] | Destination IPv6 address used in the event, in address octets. |

Table B-2 Intrusion Event (IPv6) Record Fields (continued)

| Field | Data Type | Description | | | |
|----------------------------------|-----------|-----------------------------------------------------------------------------------------------------------------------------------------------------------------------------------------------------------------------------------------------------------------------------------------------------------------------------------------------------------------------------------------------------------------------------------------|--|--|--|
| Source Port/ICMP Type | uint16 | The source port number if the event protocol type is TCP or UDP. If the protocol type is ICMP, this indicates the ICMP type. | | | |
| Destination Port/ICMP Code | uint16 | The destination port number if the event protocol type is TCP or UDP. If the protocol type is ICMP, this indicates the ICMP code. | | | |
| IP Protocol Number | uint8 | IANA-specified protocol number. For example: • 0 — IP • 1 — ICMP • 6 — TCP • 17 — UDP | | | |
| Impact Flags | bits[8] | Impact flag value of the event. The low-order eight bits indicate the impact level. Values are: 0x01 (bit 0) — Source or destination host is in a network monitored by the system. | | | |
| | | 0x02 (bit 1) — Source or destination host exists in the network map. 0x04 (bit 2) — Source or destination host is running a server on the port in the event (if TCP or UDP) or uses the IP protocol. 0x08 (bit 3) — There is a vulnerability mapped to the operating system of the source or destination host in the event. 0x10 (bit 4) — There is a vulnerability mapped to the server | | | |
| | | 0x20 (bit 5) — The event caused the managed device to drop the session (used only when the device is running in inline, switched, or routed deployment). Corresponds to blocked status in the Firepower System web interface. 0x40 (bit 6) — The rule that generated this event contains rule metadata setting the impact flag to red. The source or destination | | | |
| | | host is potentially compromised by a virus, trojan, or other piece of malicious software. • 0x80 (bit 7) — There is a vulnerability mapped to the client detected in the event. The following impact level values map to specific priorities on the Defense Center. An x indicates the value can be 0 or 1: | | | |
| | | (0, unknown): 00x00000 red (1, vulnerable): xxxx1xxx, xxx1xxxx, x1xxxxxx, 1xxxxxxx orange (2, potentially vulnerable): 00x00111 yellow (3, currently not vulnerable): 00x00011 blue (4, unknown target): 00x00001 | | | |

Table B-2 Intrusion Event (IPv6) Record Fields (continued)

| Field | Data Type | Description |
|-------------------------------|-----------|------------------------------------------------------------------------------------------|
| Impact | uint8 | Impact flag value of the event. Values are: |
| | | • 1 — Red (vulnerable) |
| | | • 2 — Orange (potentially vulnerable) |
| | | • 3 — Yellow (currently not vulnerable) |
| | | • 4 — Blue (unknown target) |
| | | • 5 — (unknown impact) |
| Blocked | uint8 | Value indicating whether the event was blocked. |
| | | • 0 — Not blocked |
| | | • 1 — Blocked |
| | | • 2 — Would be blocked (but not permitted by configuration) |
| MPLS Label | uint32 | MPLS label. (Applies to 4.9+ events only.) |
| VLAN ID | uint16 | Indicates the ID of the VLAN where the packet originated. (Applies to 4.9+ events only.) |
| Pad | uint16 | Reserved for future use. |
| Policy UUID | uint8[16] | A policy ID number that acts as a unique identifier for the intrusion policy. |
| User ID | uint32 | The internal identification number for the user, if applicable. |
| Web Application ID | uint32 | The internal identification number for the web application, if applicable. |
| Client Application ID | uint32 | The internal identification number for the client application, if applicable. |
| Application Protocol ID | uint32 | The internal identification number for the application protocol, if applicable. |
| Access Control Rule ID | uint32 | A rule ID number that acts as a unique identifier for the access control rule. |
| Access Control Policy UUID | uint8[16] | A policy ID number that acts as a unique identifier for the access control policy. |
| Ingress Interface UUID | uint8[16] | An interface ID number that acts as a unique identifier for the ingress interface. |
| Egress Interface UUID | uint8[16] | An interface ID number that acts as a unique identifier for the egress interface. |
| Ingress Security Zone UUID | uint8[16] | A zone ID number that acts as a unique identifier for the ingress security zone. |
| Egress Security Zone UUID | uint8[16] | A zone ID number that acts as a unique identifier for the egress security zone. |

Intrusion Event Record 5.2.x

The fields in the intrusion event record are shaded in the following graphic. The record type is 400 and the block type is 34 in the series 2 set of data blocks.

You can request 5.2.x intrusion events from eStreamer only by extended request, for which you request event type code 12 and version code 5 in the Stream Request message (see Submitting Extended Requests, page 2-4 for information about submitting extended requests).

For version 5.2.x intrusion events, the event ID, the managed device ID, and the event second form a unique identifier. The connection second, connection instance, and connection counter together form a unique identifier for the connection event associated with the intrusion event.

| Byte | 0 | 1 | 2 | 3 | | | | |
|------|---------------------------------------------------------------|-----------------------|-----------------------------------------------------------------------------------------------|------------------------------------|--|--|--|--|
| Bit | 0 1 2 3 4 5 6 7 | 8 9 1 1 1 1 1 1 1 1 5 | 1 1 1 1 2 2 2 2 6 7 8 9 0 1 2 3 | 2 2 2 2 2 2 3 3 4 5 6 7 8 9 0 1 | | | | |
| | Header Version (1) Message Type (4) | | | | | | | |
| | Message Length | | | | | | | |
| | Netmap ID Record Type (400) | | | | | | | |
| | Record Length | | | | | | | |
| | eStreamer Server Timestamp (in events, only if bit 23 is set) | | | | | | | |
| | Reserved for Future Use (in events, only if bit 23 is set) | | | | | | | |
| | Block Type (34) | | | | | | | |
| | | Block I | Length | | | | | |
| | | Devic | ee ID | | | | | |
| | | Even | t ID | | | | | |
| | | Event S | Second | | | | | |
| | | Event Mic | rosecond | | | | | |
| | | Rule ID (Sig | gnature ID) | | | | | |
| | Generator ID | | | | | | | |
| | Rule Revision | | | | | | | |
| | Classification ID | | | | | | | |
| | | Priori | ty ID | | | | | |

| Byte | 0 1 | | 2 3 | | | |
|------|---------------------------------------|-----------------------|-----------------------------------------------------------------------------------------------|------------------------------------|--|--|
| Bit | 0 1 2 3 4 5 6 7 | 8 9 1 1 1 1 1 1 1 5 | 1 1 1 1 2 2 2 2 6 7 8 9 0 1 2 3 | 2 2 2 2 2 2 3 3 4 5 6 7 8 9 0 1 | | |
| | Source IP Address | | | | | |
| | | Source IP Add | ress, continued | | | |
| | | Source IP Add | ress, continued | | | |
| | | Source IP Add | ress, continued | | | |
| | | Destination | IP Address | | | |
| | | Destination IP A | ldress, continued | | | |
| | | Destination IP A | | | | |
| | | Destination IP Ac | ldress, continued | | | |
| | Source Port of | r ICMP Type | Destination Por | t or ICMP Code | | |
| | IP Protocol ID | Impact Flags | Impact | Blocked | | |
| | | MPLS | Label | | | |
| | VLA | N ID | Pa | ad | | |
| | Policy UUID | | | | | |
| | Policy UUID, continued | | | | | |
| | Policy UUID, continued | | | | | |
| | Policy UUID, continued | | | | | |
| | User ID | | | | | |
| | | Web Appl | ication ID | | | |
| | | Client App | lication ID | | | |
| | Application Protocol ID | | | | | |
| | Access Control Rule ID | | | | | |
| | Access Control Policy UUID | | | | | |
| | Access Control Policy UUID, continued | | | | | |
| | Access Control Policy UUID, continued | | | | | |
| | | Access Control Police | cy UUID, continued | | | |
| | | Interface In | gress UUID | | | |

| Byte | 0 | 1 | 2 | 3 | |
|------|---------------------------------------|---------------------|--------------------------------------|------------------------------------|--|
| Bit | 0 1 2 3 4 5 6 7 | 8 9 1 1 1 1 1 1 1 5 | 1 1 1 1 2 2 2 2 2 6 7 8 9 0 1 2 3 | 2 2 2 2 2 2 3 3 4 5 6 7 8 9 0 1 | |
| | | Interface Ingress | UUID, continued | | |
| | | Interface Ingress | UUID, continued | | |
| | | Interface Ingress | UUID, continued | | |
| | | Interface Eg | gress UUID | | |
| | | Interface Egress I | UUID, continued | | |
| | | Interface Egress I | UUID, continued | | |
| | | Interface Egress U | UUID, continued | | |
| | | Security Zone | Ingress UUID | | |
| | Security Zone Ingress UUID, continued | | | | |
| | Security Zone Ingress UUID, continued | | | | |
| | Security Zone Ingress UUID, continued | | | | |
| | Security Zone Egress UUID | | | | |
| | Security Zone Egress UUID, continued | | | | |
| | Security Zone Egress UUID, continued | | | | |
| | Security Zone Egress UUID, continued | | | | |
| | Connection Timestamp | | | | |
| | Connection | Instance ID | Connection | n Counter | |
| | Source (| Country | Destinatio | n Country | |

Table B-3 Intrusion Event Record 5.2.x Fields

| Field | Data Type | Description |
|--------------|-----------|-----------------------------------------------------------------------------------------------------------------------------------------------------------------------------------------------------------------------|
| Block Type | unint32 | Initiates an Intrusion Event data block. This value is always 34. |
| Block Length | unint32 | Total number of bytes in the Intrusion Event data block, including eight bytes for the Intrusion Event block type and length fields, plus the number of bytes of data that follows. |
| Device ID | unit32 | Contains the identification number of the detecting managed device. You can obtain the managed device name by requesting Version 3 or 4 metadata. See Managed Device Record Metadata, page 3-34 for more information. |

Table B-3 Intrusion Event Record 5.2.x Fields (continued)

| Field | Data Type | Description | | |
|-------------------------------|-----------|--------------------------------------------------------------------------------------------------------------------------------|--|--|
| Event ID | uint32 | Event identification number. | | |
| Event Second | uint32 | UNIX timestamp (seconds since 01/01/1970) of the event's detection. | | |
| Event Microsecond | uint32 | Microsecond (one millionth of a second) increment of the timestamp of the event's detection. | | |
| Rule ID (Signature ID) | uint32 | Rule identification number that corresponds with the event. | | |
| Generator ID | uint32 | Identification number of the Firepower System preprocessor that generated the event. | | |
| Rule Revision | uint32 | Rule revision number. | | |
| Classification ID | uint32 | Identification number of the event classification message. | | |
| Priority ID | uint32 | Identification number of the priority associated with the event. | | |
| Source IP Address | uint8[16] | Source IPv4 or IPv6 address used in the event. | | |
| Destination IP Address | uint8[16] | Destination IPv4 or IPv6 address used in the event. | | |
| Source Port or ICMP Type | uint16 | The source port number if the event protocol type is TCP or UDP, or the ICMP type if the event is caused by ICMP traffic. | | |
| Destination Port or ICMP Code | uint16 | The destination port number if the event protocol type is TCP or UDP, or the ICMP code if the event is caused by ICMP traffic. | | |
| IP Protocol Number | uint8 | IANA-specified protocol number. For example: • 0 — IP • 1 — ICMP • 6 — TCP | | |
| | | • 17 — UDP | | |

Table B-3 Intrusion Event Record 5.2.x Fields (continued)

| Field | Data Type | Description |
|--------------|-----------|---------------------------------------------------------------------------------------------------------------------------------------------------------------------------------------------------------------------------------|
| Impact Flags | bits[8] | Impact flag value of the event. The low-order eight bits indicate the impact level. Values are: |
| | | • 0x01 (bit 0) — Source or destination host is in a network monitored by the system. |
| | | • 0x02 (bit 1) — Source or destination host exists in the network map. |
| | | • 0x04 (bit 2) — Source or destination host is running a server on the port in the event (if TCP or UDP) or uses the IP protocol. |
| | | • 0x08 (bit 3) — There is a vulnerability mapped to the operating system of the source or destination host in the event. |
| | | • 0x10 (bit 4) — There is a vulnerability mapped to the server detected in the event. |
| | | • 0x20 (bit 5) — The event caused the managed device to drop the session (used only when the device is running in inline, switched, or routed deployment). Corresponds to blocked status in the Firepower System web interface. |
| | | • 0x40 (bit 6) — The rule that generated this event contains rule metadata setting the impact flag to red. The source or destination host is potentially compromised by a virus, trojan, or other piece of malicious software. |
| | | • 0x80 (bit 7) — There is a vulnerability mapped to the client detected in the event. (version 5.0+ only) |
| | | The following impact level values map to specific priorities on the Defense Center. An x indicates the value can be 0 or 1: |
| | | • (0, unknown): 00x00000 |
| | | • red (1, vulnerable): xxxx1xxx, xxx1xxxx, x1xxxxxx, 1xxxxxxx (version 5.0+ only) |
| | | • orange (2, potentially vulnerable): 00x0011x |
| | | • yellow (3, currently not vulnerable): 00x0001x |
| | | • blue (4, unknown target): 00x00001 |
| Impact | uint8 | Impact flag value of the event. Values are: |
| | | • 1 — Red (vulnerable) |
| | | • 2 — Orange (potentially vulnerable) |
| | | • 3 — Yellow (currently not vulnerable) |
| | | • 4 — Blue (unknown target) |
| | | • 5 — (unknown impact) |
| Blocked | uint8 | Value indicating whether the event was blocked. |
| | | • 0 — Not blocked |
| | | • 1 — Blocked |
| | | • 2 — Would be blocked (but not permitted by configuration) |

Table B-3 Intrusion Event Record 5.2.x Fields (continued)

| Field | Data Type | Description | | |
|-------------------------------|-----------|--------------------------------------------------------------------------------------------------------|--|--|
| MPLS Label | uint32 | MPLS label. | | |
| VLAN ID | uint16 | Indicates the ID of the VLAN where the packet originated. | | |
| Pad | uint16 | Reserved for future use. | | |
| Policy UUID | uint8[16] | A policy ID number that acts as a unique identifier for the intrusion policy. | | |
| User ID | uint32 | The internal identification number for the user, if applicable. | | |
| Web Application ID | uint32 | The internal identification number for the web application, if applicable. | | |
| Client Application ID | uint32 | The internal identification number for the client application, if applicable. | | |
| Application Protocol ID | uint32 | The internal identification number for the application protocol, if applicable. | | |
| Access Control Rule ID | uint32 | A rule ID number that acts as a unique identifier for the access control rule. | | |
| Access Control Policy UUID | uint8[16] | A policy ID number that acts as a unique identifier for the access control policy. | | |
| Ingress Interface UUID | uint8[16] | An interface ID number that acts as a unique identifier for the ingress interface. | | |
| Egress Interface UUID | uint8[16] | An interface ID number that acts as a unique identifier for the egress interface. | | |
| Ingress Security Zone UUID | uint8[16] | A zone ID number that acts as a unique identifier for the ingress security zone. | | |
| Egress Security Zone UUID | uint8[16] | A zone ID number that acts as a unique identifier for the egress security zone. | | |
| Connection Timestamp | uint32 | UNIX timestamp (seconds since 01/01/1970) of the connection event associated with the intrusion event. | | |
| Connection Instance ID | uint16 | Numerical ID of the Snort instance on the managed device that generated the connection event. | | |
| Connection Counter | uint16 | Value used to distinguish between connection events that happen during the same second. | | |
| Source Country | uint16 | Code for the country of the source host. | | |
| Destination Country | uint 16 | Code for the country of the destination host. | | |

Intrusion Event Record 5.3

The fields in the intrusion event record are shaded in the following graphic. The record type is 400 and the block type is 41 in the series 2 set of data blocks.

You can request 5.3 intrusion events from eStreamer only by extended request, for which you request event type code 12 and version code 6 in the Stream Request message (see Submitting Extended Requests, page 2-4 for information about submitting extended requests).

For version 5.3 intrusion events, the event ID, the managed device ID, and the event second form a unique identifier. The connection second, connection instance, and connection counter together form a unique identifier for the connection event associated with the intrusion event.

| Byte | 0 | 1 | 2 | 3 | | | |
|------|------------------------------|-------------------------|------------------------------------|------------------------------------|--|--|--|
| Bit | 0 1 2 3 4 5 6 7 | 8 9 1 1 1 1 1 1 1 1 5 | 1 1 1 1 2 2 2 2 6 7 8 9 0 1 2 3 | 2 2 2 2 2 2 3 3 4 5 6 7 8 9 0 1 | | | |
| | Header V | ersion (1) | Message | Type (4) | | | |
| | | Message Length | | | | | |
| | Netm | ap ID | Record Ty | ype (400) | | | |
| | | Record I | Length | | | | |
| | eStrean | ner Server Timestamp (i | n events, only if bit 23 | 3 is set) | | | |
| | Rese | rved for Future Use (in | events, only if bit 23 is | s set) | | | |
| | | Block Ty | pe (41) | | | | |
| | | Block L | ength | | | | |
| | Device ID | | | | | | |
| | Event ID | | | | | | |
| | Event Second | | | | | | |
| | Event Microsecond | | | | | | |
| | Rule ID (Signature ID) | | | | | | |
| | Generator ID | | | | | | |
| | | Rule Re | vision | | | | |
| | Classification ID | | | | | | |
| | Priority ID | | | | | | |
| | Source IP Address | | | | | | |
| | Source IP Address, continued | | | | | | |
| | | Source IP Addre | | | | | |
| | | Source IP Addre | ess, continued | | | | |

| Byte | 0 | 1 | l | | 2 | | | 3 | |
|------|----------------------------------------------------------------------|------------------------|------------------------------------------------------------|-----------|------------|-----------|-------------|--------------------------------------------------------------------|---------|
| Bit | 0 1 2 3 4 5 6 7 | 8 9 1 1 | $\begin{array}{c cccc} 1 & 1 & 1 \\ 2 & 3 & 4 \end{array}$ | 1 1 5 6 7 | | | 2 2 2 4 5 6 | $\begin{array}{c cccc} 2 & 2 & 2 & 2 \\ 5 & 7 & 8 & 9 \end{array}$ | 3 3 0 1 |
| | Destination IP Address | | | | | | | | |
| | | Destin | nation IP | Addres | s, contin | ued | | | |
| | | | nation IP | | | | | | |
| | | Destir | nation IP | Addres | ss, contin | ued | | | |
| | Source Port o | r ICMP Ty _l | pe | | Destin | ation Por | t or ICM | IP Code | |
| | IP Protocol ID | Impact | t Flags | | Impa | et | I | Blocked | |
| | | | MPl | LS Lab | el | | | | |
| | VLA | N ID | | | | Pa | ad | | |
| | | | Poli | ey UUI | D | | | | |
| | | P | Policy UU | JID, co | ntinued | | | | |
| | | P | Policy UU | JID, co | ntinued | | | | |
| | | Policy UUID, continued | | | | | | | |
| | User ID | | | | | | | | |
| | Web Application ID | | | | | | | | |
| | Client Application ID | | | | | | | | |
| | Application Protocol ID | | | | | | | | |
| | | | Access Co | | | | | | |
| | | | cess Cont | | | | | | |
| | | Access C | | | | | | | |
| | | Access C | | | | | | | |
| | Access Control Policy UUID, continued | | | | | | | | |
| | Interface Ingress UUID | | | | | | | | |
| | Interface Ingress UUID, continued Interface Ingress UUID, continued | | | | | | | | |
| | Interface Ingress UUID, continued | | | | | | | | |
| | | | Interface | | | ucu | | | |
| | | | incriace | LEICSS | | | | | |

| Byte | 0 1 | | 2 3 | | | | | |
|------|-------------------------------------------|----------------------------------|------------------------------------|------------------------------------|--|--|--|--|
| Bit | 0 1 2 3 4 5 6 7 | 8 9 1 1 1 1 1 1 1 5 | 1 1 1 1 2 2 2 2 6 7 8 9 0 1 2 3 | 2 2 2 2 2 2 3 3 4 5 6 7 8 9 0 1 | | | | |
| | Interface Egress UUID, continued | | | | | | | |
| | | Interface Egress UUID, continued | | | | | | |
| | | Interface Egress | UUID, continued | | | | | |
| | | Security Zone | Ingress UUID | | | | | |
| | | Security Zone Ingre | ss UUID, continued | | | | | |
| | Security Zone Ingress UUID, continued | | | | | | | |
| | Security Zone Ingress UUID, continued | | | | | | | |
| | Security Zone Egress UUID | | | | | | | |
| | Security Zone Egress UUID, continued | | | | | | | |
| | Security Zone Egress UUID, continued | | | | | | | |
| | Security Zone Egress UUID, continued | | | | | | | |
| | Connection Timestamp | | | | | | | |
| | Connection Instance ID Connection Counter | | | | | | | |
| | Source Country Destination Country | | | | | | | |
| | IOC Nu | ımber | | | | | | |

Table B-4 Intrusion Event Record 5.3 Fields

| Field | Data Type | Description | | |
|----------------------|-----------|-----------------------------------------------------------------------------------------------------------------------------------------------------------------------------------------------------------------------|--|--|
| Block Type | unint32 | Initiates an Intrusion Event data block. This value is always 34. | | |
| Block Length | unint32 | Total number of bytes in the Intrusion Event data block, including eight bytes for the Intrusion Event block type and length fields, plus the number of bytes of data that follows. | | |
| Device ID | unit32 | Contains the identification number of the detecting managed device. You can obtain the managed device name by requesting Version 3 or 4 metadata. See Managed Device Record Metadata, page 3-34 for more information. | | |
| Event ID | uint32 | Event identification number. | | |
| Event Second | uint32 | UNIX timestamp (seconds since 01/01/1970) of the event's detection. | | |
| Event Microsecond | uint32 | Microsecond (one millionth of a second) increment of the timestamp of the event's detection. | | |

Table B-4 Intrusion Event Record 5.3 Fields (continued)

| Field | Data Type | Description | | |
|-------------------------------|-----------|--------------------------------------------------------------------------------------------------------------------------------|--|--|
| Rule ID (Signature ID) | uint32 | Rule identification number that corresponds with the event. | | |
| Generator ID | uint32 | Identification number of the Firepower System preprocessor that generated the event. | | |
| Rule Revision | uint32 | Rule revision number. | | |
| Classification ID | uint32 | Identification number of the event classification message. | | |
| Priority ID | uint32 | Identification number of the priority associated with the event. | | |
| Source IP Address | uint8[16] | Source IPv4 or IPv6 address used in the event. | | |
| Destination IP Address | uint8[16] | Destination IPv4 or IPv6 address used in the event. | | |
| Source Port or ICMP Type | uint16 | The source port number if the event protocol type is TCP or UDP, or the ICMP type if the event is caused by ICMP traffic. | | |
| Destination Port or ICMP Code | uint16 | The destination port number if the event protocol type is TCP or UDP, or the ICMP code if the event is caused by ICMP traffic. | | |
| IP Protocol Number | uint8 | IANA-specified protocol number. For example: • 0 — IP • 1 — ICMP • 6 — TCP • 17 — UDP | | |

Table B-4 Intrusion Event Record 5.3 Fields (continued)

| Field | Data Type | Description |
|--------------|-----------|---------------------------------------------------------------------------------------------------------------------------------------------------------------------------------------------------------------------------------|
| Impact Flags | bits[8] | Impact flag value of the event. The low-order eight bits indicate the impact level. Values are: |
| | | • 0x01 (bit 0) — Source or destination host is in a network monitored by the system. |
| | | • 0x02 (bit 1) — Source or destination host exists in the network map. |
| | | • 0x04 (bit 2) — Source or destination host is running a server on the port in the event (if TCP or UDP) or uses the IP protocol. |
| | | • 0x08 (bit 3) — There is a vulnerability mapped to the operating system of the source or destination host in the event. |
| | | • 0x10 (bit 4) — There is a vulnerability mapped to the server detected in the event. |
| | | • 0x20 (bit 5) — The event caused the managed device to drop the session (used only when the device is running in inline, switched, or routed deployment). Corresponds to blocked status in the Firepower System web interface. |
| | | • 0x40 (bit 6) — The rule that generated this event contains rule metadata setting the impact flag to red. The source or destination host is potentially compromised by a virus, trojan, or other piece of malicious software. |
| | | • 0x80 (bit 7) — There is a vulnerability mapped to the client detected in the event. (version 5.0+ only) |
| | | The following impact level values map to specific priorities on the Defense Center. An x indicates the value can be 0 or 1: |
| | | • (0, unknown): 00x00000 |
| | | • red (1, vulnerable): xxxx1xxx, xxx1xxxx, x1xxxxxx, 1xxxxxxx (version 5.0+ only) |
| | | • orange (2, potentially vulnerable): 00x0011x |
| | | • yellow (3, currently not vulnerable): 00x0001x |
| | | • blue (4, unknown target): 00x00001 |
| Impact | uint8 | Impact flag value of the event. Values are: |
| | | • 1 — Red (vulnerable) |
| | | • 2 — Orange (potentially vulnerable) |
| | | • 3 — Yellow (currently not vulnerable) |
| | | • 4 — Blue (unknown target) |
| | | • 5 — (unknown impact) |
| Blocked | uint8 | Value indicating whether the event was blocked. |
| | | • 0 — Not blocked |
| | | • 1 — Blocked |
| | | • 2 — Would be blocked (but not permitted by configuration) |

Table B-4 Intrusion Event Record 5.3 Fields (continued)

| Field | Data Type | Description |
|-------------------------------|-----------|--------------------------------------------------------------------------------------------------------|
| MPLS Label | uint32 | MPLS label. |
| VLAN ID | uint16 | Indicates the ID of the VLAN where the packet originated. |
| Pad | uint16 | Reserved for future use. |
| Policy UUID | uint8[16] | A policy ID number that acts as a unique identifier for the intrusion policy. |
| User ID | uint32 | The internal identification number for the user, if applicable. |
| Web Application ID | uint32 | The internal identification number for the web application, if applicable. |
| Client Application ID | uint32 | The internal identification number for the client application, if applicable. |
| Application Protocol ID | uint32 | The internal identification number for the application protocol, if applicable. |
| Access Control Rule ID | uint32 | A rule ID number that acts as a unique identifier for the access control rule. |
| Access Control Policy UUID | uint8[16] | A policy ID number that acts as a unique identifier for the access control policy. |
| Ingress Interface UUID | uint8[16] | An interface ID number that acts as a unique identifier for the ingress interface. |
| Egress Interface UUID | uint8[16] | An interface ID number that acts as a unique identifier for the egress interface. |
| Ingress Security Zone UUID | uint8[16] | A zone ID number that acts as a unique identifier for the ingress security zone. |
| Egress Security Zone UUID | uint8[16] | A zone ID number that acts as a unique identifier for the egress security zone. |
| Connection Timestamp | uint32 | UNIX timestamp (seconds since 01/01/1970) of the connection event associated with the intrusion event. |
| Connection Instance ID | uint16 | Numerical ID of the Snort instance on the managed device that generated the connection event. |
| Connection Counter | uint16 | Value used to distinguish between connection events that happen during the same second. |
| Source Country | uint16 | Code for the country of the source host. |
| Destination Country | uint 16 | Code for the country of the destination host. |
| IOC Number | uint16 | ID Number of the compromise associated with this event. |

Intrusion Event Record 5.1.1.x

The fields in the intrusion event record are shaded in the following graphic. The record type is 400 and the block type is 25.

You can request 5.1.1.x intrusion events from eStreamer only by extended request, for which you request event type code 12 and version code 4 in the Stream Request message (see Submitting Extended Requests, page 2-4 for information about submitting extended requests).

For version 5.1.1.x intrusion events, the event ID, the managed device ID, and the event second form a unique identifier. The connection second, connection instance, and connection counter together form a unique identifier for the connection event associated with the intrusion event.

| By te | 0 | 1 | 2 | 3 | | | | | | |
|----------|-----------------------------|------------------------|-----------------------------------------------------------------------------------------------------|------------------------------------|--|--|--|--|--|--|
| Bit | 0 1 2 3 4 5 6 7 | 8 9 1 1 1 1 1 1 1 1 5 | 1 1 1 1 2 2 2 2 2 6 7 8 9 0 1 2 3 | 2 2 2 2 2 2 3 3 4 5 6 7 8 9 0 1 | | | | | | |
| | Header V | ersion (1) | Message | Type (4) | | | | | | |
| | | Message | Length | | | | | | | |
| | Netmap ID Record Type (400) | | | | | | | | | |
| | | Record | Length | | | | | | | |
| | eStream | ner Server Timestamp (| in events, only if bit 2 | 3 is set) | | | | | | |
| | Resei | ved for Future Use (in | events, only if bit 23 i | s set) | | | | | | |
| | | Block Ty | vpe (25) | | | | | | | |
| | | Block I | ength | | | | | | | |
| | | Devic | e ID | | | | | | | |
| | | Even | t ID | | | | | | | |
| | | Event S | econd | | | | | | | |
| | | Event Mic | rosecond | | | | | | | |
| | | Rule ID (Sig | gnature ID) | | | | | | | |
| | | Genera | tor ID | | | | | | | |
| | | Rule Re | evision | | | | | | | |
| | | Classific | ation ID | | | | | | | |
| | | Priori | ty ID | | | | | | | |
| | | Source IP | Address | | | | | | | |
| | | Source IP Addr | ess, continued | | | | | | | |
| | | Source IP Addr | ess, continued | | | | | | | |
| | | Source IP Addr | ess, continued | | | | | | | |

By te

Bit

| 0 | 1 | 2 | 3 | | | | | | | | |
|-----------------------------------|----------------------|--------------------------------------|------------------------------------|--|--|--|--|--|--|--|--|
| 0 1 2 3 4 5 6 7 | 8 9 1 1 1 1 1 1 1 5 | 1 1 1 1 2 2 2 2 2 6 7 8 9 0 1 2 3 | 2 2 2 2 2 2 3 3 4 5 6 7 8 9 0 1 | | | | | | | | |
| | Destination 1 | IP Address | | | | | | | | | |
| Destination IP Address, continued | | | | | | | | | | | |
| Destination IP Address, continued | | | | | | | | | | | |
| Destination IP Address, continued | | | | | | | | | | | |
| Source Port/I | CMP Type | Destination Po | rt/ICMP Code | | | | | | | | |
| IP Protocol ID | Impact Flags | Impact | Blocked | | | | | | | | |
| | MPLS | Label | | | | | | | | | |
| VLAN | N ID | Pa | d | | | | | | | | |
| | Policy 1 | UUID | | | | | | | | | |
| | Policy UUID | , continued | | | | | | | | | |
| | Policy UUID | , continued | | | | | | | | | |
| | Policy UUID |), continued | | | | | | | | | |
| | User | ID | | | | | | | | | |
| | Web Appli | cation ID | | | | | | | | | |
| | Client Appl | ication ID | | | | | | | | | |
| | Application l | Protocol ID | | | | | | | | | |
| | Access Contr | | | | | | | | | | |
| | Access Control | | | | | | | | | | |
| | Access Control Polic | | | | | | | | | | |
| | Access Control Polic | | | | | | | | | | |
| | Access Control Polic | | | | | | | | | | |
| | Interface Ing | | | | | | | | | | |
| | Interface Ingress U | | | | | | | | | | |
| | Interface Ingress U | | | | | | | | | | |
| | Interface Ingress U | JUID, continued | | | | | | | | | |

| By te | 0 | 1 | | 2 | 3 | | | | | | |
|----------|-----------------|---------------------|-----------------|------------------------|------------------------------------|--|--|--|--|--|--|
| Bit | 0 1 2 3 4 5 6 7 | 8 9 1 1 1 1 1 1 1 4 | 1 1 1 1 5 6 7 8 | 1 2 2 2 2 9 0 1 2 3 | 2 2 2 2 2 2 3 3 4 5 6 7 8 9 0 1 | | | | | | |
| | | Interface I | Egress UUI | D | | | | | | | |
| | | Interface Egress | UUID, con | ntinued | | | | | | | |
| | | Interface Egress | UUID, con | ntinued | | | | | | | |
| | | Interface Egress | UUID, con | ntinued | | | | | | | |
| | | Security Zone | Ingress U | UID | | | | | | | |
| | | Security Zone Ingr | ess UUID, | continued | | | | | | | |
| | | Security Zone Ingr | ess UUID, | continued | | | | | | | |
| | | Security Zone Ingr | ess UUID, | continued | | | | | | | |
| | | Security Zon | e Egress U | UID | | | | | | | |
| | | Security Zone Egr | ess UUID, | continued | | | | | | | |
| | | Security Zone Egr | ess UUID, | continued | | | | | | | |
| | | Security Zone Egr | ess UUID, | continued | | | | | | | |
| | | Connection | n Timestam | ıp | | | | | | | |
| | Connection | Instance ID | | Connection | n Counter | | | | | | |

Table B-5 Intrusion Event Record 5.1.1 Fields

| Field | Data Type | Description |
|----------------------|-----------|-----------------------------------------------------------------------------------------------------------------------------------------------------------------------------------------------------------------------|
| Block Type | unint32 | Initiates an Intrusion Event data block. This value is always 25. |
| Block Length | unint32 | Total number of bytes in the Intrusion Event data block, including eight bytes for the Intrusion Event block type and length fields, plus the number of bytes of data that follows. |
| Device ID | unit32 | Contains the identification number of the detecting managed device. You can obtain the managed device name by requesting Version 3 or 4 metadata. See Managed Device Record Metadata, page 3-34 for more information. |
| Event ID | uint32 | Event identification number. |
| Event Second | uint32 | UNIX timestamp (seconds since 01/01/1970) of the event's detection. |
| Event Microsecond | uint32 | Microsecond (one millionth of a second) increment of the timestamp of the event's detection. |

Table B-5 Intrusion Event Record 5.1.1 Fields (continued)

| Field | Data Type | Description |
|----------------------------------|-----------|--------------------------------------------------------------------------------------------------------------------------------|
| Rule ID (Signature ID) | uint32 | Rule identification number that corresponds with the event. |
| Generator ID | uint32 | Identification number of the Firepower System preprocessor that generated the event. |
| Rule Revision | uint32 | Rule revision number. |
| Classification ID | uint32 | Identification number of the event classification message. |
| Priority ID | uint32 | Identification number of the priority associated with the event. |
| Source IP Address | uint8[16] | Source IPv4 or IPv6 address used in the event. |
| Destination IP Address | uint8[16] | Destination IPv4 or IPv6 address used in the event. |
| Source Port/ICMP Type | uint16 | The source port number if the event protocol type is TCP or UDP, or the ICMP type if the event is caused by ICMP traffic. |
| Destination Port/ICMP Code | uint16 | The destination port number if the event protocol type is TCP or UDP, or the ICMP code if the event is caused by ICMP traffic. |
| IP Protocol Number | uint8 | IANA-specified protocol number. For example: • 0 — IP • 1 — ICMP • 6 — TCP • 17 — UDP |

Table B-5 Intrusion Event Record 5.1.1 Fields (continued)

| Field | Data Type | Description |
|--------------|-----------|---------------------------------------------------------------------------------------------------------------------------------------------------------------------------------------------------------------------------------|
| Impact Flags | bits[8] | Impact flag value of the event. The low-order eight bits indicate the impact level. Values are: |
| | | • 0x01 (bit 0) — Source or destination host is in a network monitored by the system. |
| | | • 0x02 (bit 1) — Source or destination host exists in the network map. |
| | | • 0x04 (bit 2) — Source or destination host is running a server on the port in the event (if TCP or UDP) or uses the IP protocol. |
| | | • 0x08 (bit 3) — There is a vulnerability mapped to the operating system of the source or destination host in the event. |
| | | • 0x10 (bit 4) — There is a vulnerability mapped to the server detected in the event. |
| | | • 0x20 (bit 5) — The event caused the managed device to drop the session (used only when the device is running in inline, switched, or routed deployment). Corresponds to blocked status in the Firepower System web interface. |
| | | • 0x40 (bit 6) — The rule that generated this event contains rule metadata setting the impact flag to red. The source or destination host is potentially compromised by a virus, trojan, or other piece of malicious software. |
| | | • 0x80 (bit 7) — There is a vulnerability mapped to the client detected in the event. |
| | | The following impact level values map to specific priorities on the Defense Center. An x indicates the value can be 0 or 1: |
| | | • (0, unknown): 00x00000 |
| | | • red (1, vulnerable): xxxx1xxx, xxx1xxxx, x1xxxxxx, 1xxxxxxx |
| | | • orange (2, potentially vulnerable): 00x00111 |
| | | • yellow (3, currently not vulnerable): 00x00011 |
| | | • blue (4, unknown target): 00x00001 |
| Impact | uint8 | Impact flag value of the event. Values are: |
| | | • 1 — Red (vulnerable) |
| | | • 2 — Orange (potentially vulnerable) |
| | | • 3 — Yellow (currently not vulnerable) |
| | | • 4 — Blue (unknown target) |
| | | • 5 — (unknown impact) |
| Blocked | uint8 | Value indicating whether the event was blocked. |
| | | • 0 — Not blocked |
| | | • 1 — Blocked |
| | | • 2 — Would be blocked (but not permitted by configuration) |

Table B-5 Intrusion Event Record 5.1.1 Fields (continued)

| Field | Data Type | Description |
|-------------------------------|-----------|--------------------------------------------------------------------------------------------------------|
| MPLS Label | uint32 | MPLS label. |
| VLAN ID | uint16 | Indicates the ID of the VLAN where the packet originated. |
| Pad | uint16 | Reserved for future use. |
| Policy UUID | uint8[16] | A policy ID number that acts as a unique identifier for the intrusion policy. |
| User ID | uint32 | The internal identification number for the user, if applicable. |
| Web Application ID | uint32 | The internal identification number for the web application, if applicable. |
| Client Application ID | uint32 | The internal identification number for the client application, if applicable. |
| Application Protocol ID | uint32 | The internal identification number for the application protocol, if applicable. |
| Access Control Rule ID | uint32 | A rule ID number that acts as a unique identifier for the access control rule. |
| Access Control Policy UUID | uint8[16] | A policy ID number that acts as a unique identifier for the access control policy. |
| Ingress Interface UUID | uint8[16] | An interface ID number that acts as a unique identifier for the ingress interface. |
| Egress Interface UUID | uint8[16] | An interface ID number that acts as a unique identifier for the egress interface. |
| Ingress Security Zone UUID | uint8[16] | A zone ID number that acts as a unique identifier for the ingress security zone. |
| Egress Security Zone UUID | uint8[16] | A zone ID number that acts as a unique identifier for the egress security zone. |
| Connection Timestamp | uint32 | UNIX timestamp (seconds since 01/01/1970) of the connection event associated with the intrusion event. |
| Connection Instance ID | uint16 | Numerical ID of the Snort instance on the managed device that generated the connection event. |
| Connection Counter | uint16 | Value used to distinguish between connection events that happen during the same second. |

Intrusion Event Record 5.3.1

The fields in the intrusion event record are shaded in the following graphic. The record type is 400 and the block type is 42 in the series 2 set of data blocks.

You can request 5.3.1 intrusion events from eStreamer only by extended request, for which you request event type code 12 and version code 7 in the Stream Request message (see Submitting Extended Requests, page 2-4 for information about submitting extended requests).

For version 5.3.1 intrusion events, the event ID, the managed device ID, and the event second form a unique identifier. The connection second, connection instance, and connection counter together form a unique identifier for the connection event associated with the intrusion event.

| Byte | | | | | 1 | | | | | | | | 2 | | | | | | | 3 | | | | | | | | | | |
|------|---------------------------------------------------------------|-----|---|-----|---|------|----|---|---------------|--------|---|---------------|--------|-----|-----|----------|-----|----|------------|-----|-----|-----|-----|-----|--------|--------|---|-------|---|---|
| Bit | 0 1 | 1 2 | 3 | 4 5 | | 6 7 | 8 | ç | $\frac{1}{0}$ | 1 1 | | 1 1 2 3 | 1 4 | 1 5 | 1 | 1 5 7 | 1 8 | 3 | 1 2 | 2 | 2 2 | 2 3 | 2 4 | 2 5 | 2 6 | 2 7 | 2 | 2 2 9 | 3 | 3 |
| | Header Version (1) Message Type (4) | | | | | | | | | | | | | | | | | | | | | | | | | | | | | |
| | Message Length | | | | | | | | | | | | | | | | | | | | | | | | | | | | | |
| | | | | | N | letm | ap | Η |) | | | | | | | | | | F | Rec | orc | l T | ype | e (| 400 |) | | | | |
| | Record Length | | | | | | | | | | | | | | | | | | | | | | | | | | | | | |
| | eStreamer Server Timestamp (in events, only if bit 23 is set) | | | | | | | | | | | | | | | | | | | | | | | | | | | | | |
| | Reserved for Future Use (in events, only if bit 23 is set) | | | | | | | | | | | | | | | | | | | | | | | | | | | | | |
| | Block Type (42) | | | | | | | | | | | | | | | | | | | | | | | | | | | | | |
| | Block Length | | | | | | | | | | | | | | | | | | | | | | | | | | | | | |
| | Device ID | | | | | | | | | | | | | | | | | | | | | | | | | | | | | |
| | Event ID | | | | | | | | | | | | | | | | | | | | | | | | | | | | | |
| | | | | | | | | | | | | I | Eve | nt | Se | con | d | | | | | | | | | | | | | |
| | | | | | | | | | | | | Eve | nt l | Mi | icr | oseo | cor | nd | | | | | | | | | | | | |
| | | | | | | | | | | | R | ule | ID | (S | igı | natu | re | ID |)) | | | | | | | | | | | |
| | | | | | | | | | | | | | | | | or II | | | | | | | | | | | | | | |
| | | | | | | | | | | | | | | | | isic | | | | | | | | | | | | | | |
| | | | | | | | | | | | | Cl | | | | tion | |) | | | | | | | | | | | | |
| | | | | | | | | | | | | | | | | ID | | | | | | | | | | | | | | |
| | | | | | | | | | | Cor | | | | | | Add | | | | 1 | | | | | | | | | | |
| | | | | | | | | | | | | ce I | | | | | | | | | | | | | | | | | | |
| | | | | | | | | | | | | ce I | | | | | | | | | | | | | | | | | | |
| | | | | | | | | | | | _ | | | | | | | | | | | | | | | | | | | |
| | | | | | | | | | De | | | esti atior | | | | | | | | ıad | | | | | | | | | | |
| | | | | | | | | | | | | atior | | | | | | | | | | | | | | | | | | |
| | | | | | | | | | | | | ation | | | | | | | | | | | | | | | | | | |
| | | | | | | | | | | | | | | | | | | | | | | | | | | | | | | |

| Byte | 0 | 1 | 2 | 3 | | | | | | | | |
|------|------------------------|-----------------------|--------------------------------------|------------------------------------|--|--|--|--|--|--|--|--|
| Bit | 0 1 2 3 4 5 6 7 | 8 9 1 1 1 1 1 1 1 5 | 1 1 1 1 2 2 2 2 2 6 7 8 9 0 1 2 3 | 2 2 2 2 2 2 3 3 4 5 6 7 8 9 0 1 | | | | | | | | |
| | Source Port of | r ICMP Type | Destination Port or ICMP Code | | | | | | | | | |
| | IP Protocol ID | Impact Flags | Impact | Blocked | | | | | | | | |
| | | MPLS | Label | | | | | | | | | |
| | VLA | N ID | Pa | ıd | | | | | | | | |
| | | Policy | UUID | | | | | | | | | |
| | | Policy UUII |), continued | | | | | | | | | |
| | Policy UUID, continued | | | | | | | | | | | |
| | | Policy UUII |), continued | | | | | | | | | |
| | | User | · ID | | | | | | | | | |
| | | Web Appl | ication ID | | | | | | | | | |
| | | Client App | lication ID | | | | | | | | | |
| | | Application | Protocol ID | | | | | | | | | |
| | | Access Cont | rol Rule ID | | | | | | | | | |
| | | Access Control | Policy UUID | | | | | | | | | |
| | | Access Control Police | cy UUID, continued | | | | | | | | | |
| | | Access Control Police | cy UUID, continued | | | | | | | | | |
| | | Access Control Police | cy UUID, continued | | | | | | | | | |
| | | Interface Ing | gress UUID | | | | | | | | | |
| | | Interface Ingress | UUID, continued | | | | | | | | | |
| | | Interface Ingress | UUID, continued | | | | | | | | | |
| | | Interface Ingress | UUID, continued | | | | | | | | | |
| | | Interface Eg | gress UUID | | | | | | | | | |
| | | Interface Egress V | JUID, continued | | | | | | | | | |
| | | Interface Egress V | JUID, continued | | | | | | | | | |
| | | Interface Egress V | JUID, continued | | | | | | | | | |
| | | Security Zone | Ingress UUID | | | | | | | | | |

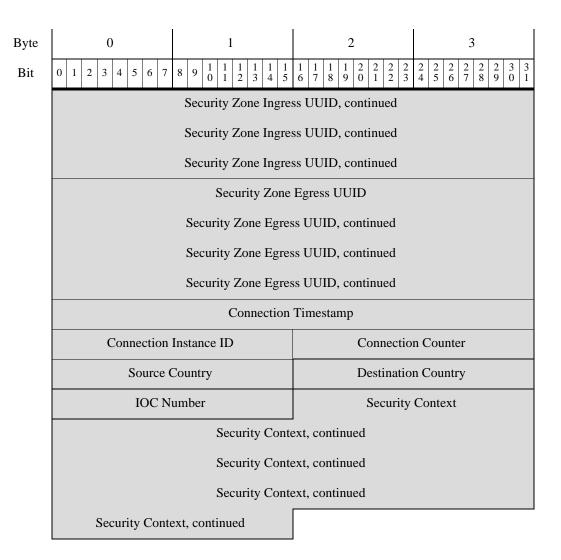


Table B-6 Intrusion Event Record 5.3.1 Fields

| Field | Data Type | Description |
|----------------------|-----------|-----------------------------------------------------------------------------------------------------------------------------------------------------------------------------------------------------------------------|
| Block Type | unint32 | Initiates an Intrusion Event data block. This value is always 42. |
| Block Length | unint32 | Total number of bytes in the Intrusion Event data block, including eight bytes for the Intrusion Event block type and length fields, plus the number of bytes of data that follows. |
| Device ID | unit32 | Contains the identification number of the detecting managed device. You can obtain the managed device name by requesting Version 3 or 4 metadata. See Managed Device Record Metadata, page 3-34 for more information. |
| Event ID | uint32 | Event identification number. |
| Event Second | uint32 | UNIX timestamp (seconds since 01/01/1970) of the event's detection. |
| Event Microsecond | uint32 | Microsecond (one millionth of a second) increment of the timestamp of the event's detection. |

Table B-6 Intrusion Event Record 5.3.1 Fields (continued)

| Field | Data Type | Description | | | | | |
|-------------------------------|-----------|--------------------------------------------------------------------------------------------------------------------------------|--|--|--|--|--|
| Rule ID (Signature ID) | uint32 | Rule identification number that corresponds with the event. | | | | | |
| Generator ID | uint32 | Identification number of the Firepower System preprocessor that generated the event. | | | | | |
| Rule Revision | uint32 | Rule revision number. | | | | | |
| Classification ID | uint32 | Identification number of the event classification message. | | | | | |
| Priority ID | uint32 | Identification number of the priority associated with the event. | | | | | |
| Source IP Address | uint8[16] | Source IPv4 or IPv6 address used in the event. | | | | | |
| Destination IP Address | uint8[16] | Destination IPv4 or IPv6 address used in the event. | | | | | |
| Source Port or ICMP Type | uint16 | The source port number if the event protocol type is TCP or UDP, or the ICMP type if the event is caused by ICMP traffic. | | | | | |
| Destination Port or ICMP Code | uint16 | The destination port number if the event protocol type is TCP or UDP, or the ICMP code if the event is caused by ICMP traffic. | | | | | |
| IP Protocol Number | uint8 | IANA-specified protocol number. For example: • 0 — IP | | | | | |
| | | • 1 — ICMP | | | | | |
| | | • 6—TCP | | | | | |
| | | • 17 — UDP | | | | | |

Table B-6 Intrusion Event Record 5.3.1 Fields (continued)

| Field | Description | | | |
|--------------|-------------|---------------------------------------------------------------------------------------------------------------------------------------------------------------------------------------------------------------------------------|--|--|
| Impact Flags | bits[8] | Impact flag value of the event. The low-order eight bits indicate the impact level. Values are: | | |
| | | • 0x01 (bit 0) — Source or destination host is in a network monitored by the system. | | |
| | | • 0x02 (bit 1) — Source or destination host exists in the network map. | | |
| | | • 0x04 (bit 2) — Source or destination host is running a server on the port in the event (if TCP or UDP) or uses the IP protocol. | | |
| | | • 0x08 (bit 3) — There is a vulnerability mapped to the operating system of the source or destination host in the event. | | |
| | | • 0x10 (bit 4) — There is a vulnerability mapped to the server detected in the event. | | |
| | | • 0x20 (bit 5) — The event caused the managed device to drop the session (used only when the device is running in inline, switched, or routed deployment). Corresponds to blocked status in the Firepower System web interface. | | |
| | | • 0x40 (bit 6) — The rule that generated this event contains rule metadata setting the impact flag to red. The source or destination host is potentially compromised by a virus, trojan, or other piece of malicious software. | | |
| | | • 0x80 (bit 7) — There is a vulnerability mapped to the client detected in the event. (version 5.0+ only) | | |
| | | The following impact level values map to specific priorities on the Defense Center. An x indicates the value can be 0 or 1: | | |
| | | • (0, unknown): 00x00000 | | |
| | | • red (1, vulnerable): xxxx1xxx, xxx1xxxx, x1xxxxxx, 1xxxxxxx (version 5.0+ only) | | |
| | | • orange (2, potentially vulnerable): 00x0011x | | |
| | | • yellow (3, currently not vulnerable): 00x0001x | | |
| | | • blue (4, unknown target): 00x00001 | | |
| Impact | uint8 | Impact flag value of the event. Values are: | | |
| | | • 1 — Red (vulnerable) | | |
| | | • 2 — Orange (potentially vulnerable) | | |
| | | • 3 — Yellow (currently not vulnerable) | | |
| | | • 4 — Blue (unknown target) | | |
| | | • 5 — (unknown impact) | | |
| Blocked | uint8 | Value indicating whether the event was blocked. | | |
| | | • 0 — Not blocked | | |
| | | • 1 — Blocked | | |
| | | • 2 — Would be blocked (but not permitted by configuration) | | |

Table B-6 Intrusion Event Record 5.3.1 Fields (continued)

| Field | Data Type | Description | | |
|-------------------------------|-----------|----------------------------------------------------------------------------------------------------------------------------------------------------------------------------------------|--|--|
| MPLS Label | uint32 | MPLS label. | | |
| VLAN ID | uint16 | Indicates the ID of the VLAN where the packet originated. | | |
| Pad | uint16 | Reserved for future use. | | |
| Policy UUID | uint8[16] | A policy ID number that acts as a unique identifier for the intrusion policy. | | |
| User ID | uint32 | The internal identification number for the user, if applicable. | | |
| Web Application ID | uint32 | The internal identification number for the web application, if applicable. | | |
| Client Application ID | uint32 | The internal identification number for the client application, if applicable. | | |
| Application Protocol ID | uint32 | The internal identification number for the application protocol, if applicable. | | |
| Access Control Rule ID | uint32 | A rule ID number that acts as a unique identifier for the access control rule. | | |
| Access Control Policy UUID | uint8[16] | A policy ID number that acts as a unique identifier for the access control policy. | | |
| Ingress Interface UUID | uint8[16] | An interface ID number that acts as a unique identifier for the ingress interface. | | |
| Egress Interface UUID | uint8[16] | An interface ID number that acts as a unique identifier for the egress interface. | | |
| Ingress Security Zone UUID | uint8[16] | A zone ID number that acts as a unique identifier for the ingress security zone. | | |
| Egress Security Zone UUID | uint8[16] | A zone ID number that acts as a unique identifier for the egress security zone. | | |
| Connection Timestamp | uint32 | UNIX timestamp (seconds since 01/01/1970) of the connection event associated with the intrusion event. | | |
| Connection Instance ID | uint16 | Numerical ID of the Snort instance on the managed device that generated the connection event. | | |
| Connection Counter | uint16 | Value used to distinguish between connection events that happen during the same second. | | |
| Source Country | uint16 | Code for the country of the source host. | | |
| Destination Country | uint 16 | Code for the country of the destination host. | | |
| IOC Number | uint16 | ID number of the compromise associated with this event. | | |
| Security Context | uint8(16) | ID number for the security context (virtual firewall) that the traffic passed through. Note that the system only populates this field for ASA FirePOWER devices in multi-context mode. | | |

Intrusion Event Record 5.4.x

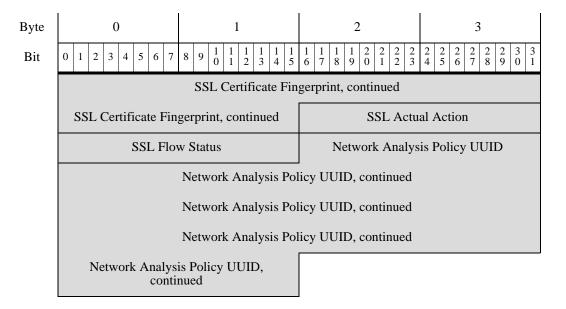
The fields in the intrusion event record are shaded in the following graphic. The record type is 400 and the block type is 45 in the series 2 set of data blocks. It supersedes block type 42, and is superseded by block type 60. Fields for SSL support and Network Analysis Policy have been added.

You can request 5.4.x intrusion events from eStreamer only by extended request, for which you request event type code 12 and version code 8 in the Stream Request message (see Submitting Extended Requests, page 2-4 for information about submitting extended requests).

| Byte | 0 | 1 | 2 | 3 | | | | |
|------|---------------------------------------------------------------|---------------------|------------------------------------|------------------------------------|--|--|--|--|
| Bit | 0 1 2 3 4 5 6 7 | 8 9 1 1 1 1 1 1 1 5 | 1 1 1 1 2 2 2 2 6 7 8 9 0 1 2 3 | 2 2 2 2 2 2 3 3 4 5 6 7 8 9 0 1 | | | | |
| | Header Ve | ersion (1) | Message | Type (4) | | | | |
| | Message Length | | | | | | | |
| | Netma | ap ID | Record Type (400) | | | | | |
| | Record Length | | | | | | | |
| | eStreamer Server Timestamp (in events, only if bit 23 is set) | | | | | | | |
| | Reserved for Future Use (in events, only if bit 23 is set) | | | | | | | |
| | Block Type (45) | | | | | | | |
| | Block Length | | | | | | | |
| | Device ID | | | | | | | |
| | Event ID | | | | | | | |
| | Event Second | | | | | | | |
| | Event Microsecond | | | | | | | |
| | Rule ID (Signature ID) | | | | | | | |
| | Generator ID | | | | | | | |
| | Rule Revision | | | | | | | |
| | Classification ID | | | | | | | |
| | Priority ID | | | | | | | |

| Byte | 0 | | | | | | 1 | | | | | 2 | | | | | 3 | | | | | | | | |
|------|---------------------------------------|------------------------------|------|------|-----|------------|-----|------------|------|-----|-------|--------|------|-------|-----|-------|-------|-----|----------|------------|-----|-----|-------|--|---|
| Bit | 0 1 2 3 4 | 5 | 6 | 7 8 | | 1 1 0 1 | | 1 1 2 3 | | 1 5 | | 1 7 | 1 8 | 1 2 | | 2 2 2 | 2 2 3 | 2 4 | <u>}</u> | 2 2 5 6 | | 2 2 | 2 2 9 | | 3 |
| | | | | | | | | Sou | urce | e I | P A | Addı | ess | | | | | | | | | | | | |
| | Source IP Address, continued | | | | | | | | | | | | | | | | | | | | | | | | |
| | Source IP Address, continued | | | | | | | | | | | | | | | | | | | | | | | | |
| | | Source IP Address, continued | | | | | | | | | | | | | | | | | | | | | | | |
| | | | | | | | D | esti | nati | ioi | n IF | Ac | ldre | ess | | | | | | | | | | | |
| | | | | | | | | | | | | | | ntin | | | | | | | | | | | |
| | | | | | | | | | | | | | | ntin | | | | | | | | | | | |
| | | | | | С | esti | na | atıor | ı IP | A | Add | ress | , cc | ntin | u | ed | | | | | | | | | |
| | Sour | ce l | Port | or I | CMI | РТу | pe | e | | | | | De | estin | at | ion | Por | t c | r I | ICM | ſΡ | Co | ode | | |
| | IP Protoco | ol I | D | | In | npac | t l | Flag | gs | | | | Iı | npa | ct | | | | | F | Blo | ck | ed | | |
| | MPLS Label VLAN ID Pad Policy UUID | | | | | | | | | | | | | | | | | | | | | | | | |
| | | | | | | | | | | | | | | | | | | | | | | | | | |
| | | | | | | | | | | | | | | | | | | | | | | | | | |
| | Policy UUID, continued | | | | | | | | | | | | | | | | | | | | | | | | |
| | | | | | | I | Po | olicy | / UI | UI | ID, | con | tinı | ied | | | | | | | | | | | |
| | Policy UUID, continued | | | | | | | | | | | | | | | | | | | | | | | | |
| | | | | | | | | | ι | Jse | er I | D | | | | | | | | | | | | | |
| | | | | | | | _ | Wel | b A | pp | olica | atio | n II |) | | | | | | | | | | | |
| | | | | | | | C | Clier | nt A | p | plic | atio | on I | D | | | | | | | | | | | |
| | | | | | | | Aı | ppli | cati | or | n Pr | oto | col | ID | | | | | | | | | | | |
| | | | | | | | | cces | | | | | | | | | | | | | | | | | |
| | Access Control Policy UUID | | | | | | | | | | | | | | | | | | | | | | | | |
| | Access Control Policy UUID, continued | | | | | | | | | | | | | | | | | | | | | | | | |
| | | | | | Acc | | | | | | - | | | | | | | | | | | | | | |
| | | | | | Acc | | | | | | | | | | nti | inue | d | | | | | | | | |
| | | | | | | | In | iterf | ace | Ir | ngre | ess | UU | ID | | | | | | | | | | | |

| Byte | 0 1 | 2 3 | | | | | | | |
|------|---------------------------------------------------------|-----------------------------------------------------------------------|--|--|--|--|--|--|--|
| Bit | 0 1 2 3 4 5 6 7 8 9 1 1 1 1 1 1 1 1 5 | 1 1 1 1 2 2 2 2 2 2 2 2 2 2 2 2 2 3 3 6 7 8 9 0 1 2 3 4 5 6 7 8 9 0 1 | | | | | | | |
| | Interface Ingress UUID, continued | | | | | | | | |
| | Interface Ingress UUID, continued | | | | | | | | |
| | Interface Ingress UUID, continued | | | | | | | | |
| | Interface Egress UUID | | | | | | | | |
| | Interface Egress UUID, continued | | | | | | | | |
| | Interface Egress UUID, continued | | | | | | | | |
| | Interface Egress UUID, continued | | | | | | | | |
| | Security Zone Ingress UUID | | | | | | | | |
| | Security Zone Ingress UUID, continued | | | | | | | | |
| | Security Zone Ingress UUID, continued | | | | | | | | |
| | Security Zone Ingress UUID, continued | | | | | | | | |
| | Security Zone Egress UUID | | | | | | | | |
| | Security Zone Egress UUID, continued | | | | | | | | |
| | Security Zone Egress UUID, continued | | | | | | | | |
| | Security Zone Egress UUID, continued | | | | | | | | |
| | Connection Timestamp | | | | | | | | |
| | Connection Instance ID | Connection Counter | | | | | | | |
| | Source Country | Destination Country | | | | | | | |
| | IOC Number | Security Context | | | | | | | |
| | Security Context, continued | | | | | | | | |
| | Security Context, continued | | | | | | | | |
| | Security Context, continued SSI Contificate Financiant | | | | | | | | |
| | Security Context, continued SSL Certificate Fingerprint | | | | | | | | |
| | SSL Certificate Fingerprint, continued | | | | | | | | |
| | SSL Certificate Fin | | | | | | | | |
| | SSL Certificate Fin | gerprint, continued | | | | | | | |



The following table describes each intrusion event record data field.

Table B-7 Intrusion Event Record 5.4.x Fields

| Field | Data Type | Description | | | |
|-------------------------------|-----------|-----------------------------------------------------------------------------------------------------------------------------------------------------------------------------------------------------------------------|--|--|--|
| Block Type unint32 | | Initiates an Intrusion Event data block. This value is always 45. | | | |
| Block Length unint32 | | Total number of bytes in the Intrusion Event data block, including eight bytes for the Intrusion Event block type and length fields, plus the number of bytes of data that follows. | | | |
| Device ID unit32 | | Contains the identification number of the detecting managed device. You can obtain the managed device name by requesting Version 3 or 4 metadata. See Managed Device Record Metadata, page 3-34 for more information. | | | |
| Event ID | uint32 | Event identification number. | | | |
| Event Second uint32 | | UNIX timestamp (seconds since 01/01/1970) of the event's detection. | | | |
| Event uint32 Microsecond | | Microsecond (one millionth of a second) increment of the timestamp of the event's detection. | | | |
| Rule ID uint32 (Signature ID) | | Rule identification number that corresponds with the event. | | | |
| Generator ID uint32 | | Identification number of the Firepower System preprocessor that generated the event. | | | |
| Rule Revision | uint32 | Rule revision number. | | | |
| Classification uint32 | | Identification number of the event classification message. | | | |
| Priority ID | uint32 | Identification number of the priority associated with the event. | | | |
| Source IP Address | uint8[16] | Source IPv4 or IPv6 address used in the event. | | | |
| Destination IP Address | uint8[16] | Destination IPv4 or IPv6 address used in the event. | | | |

Table B-7 Intrusion Event Record 5.4.x Fields (continued)

| Field | Data Type | Description |
|-------------------------------|-----------|---------------------------------------------------------------------------------------------------------------------------------------------------------------------------------------------------------------------------------|
| Source Port or ICMP Type | uint16 | The source port number if the event protocol type is TCP or UDP, or the ICMP type if the event is caused by ICMP traffic. |
| Destination Port or ICMP Code | uint16 | The destination port number if the event protocol type is TCP or UDP, or the ICMP code if the event is caused by ICMP traffic. |
| IP Protocol | uint8 | IANA-specified protocol number. For example: |
| Number | | • 0 — IP |
| | | • 1 — ICMP |
| | | • 6—TCP |
| | | • 17 — UDP |
| Impact Flags | bits[8] | Impact flag value of the event. The low-order eight bits indicate the impact level. Values are: |
| | | • 0x01 (bit 0) — Source or destination host is in a network monitored by the system. |
| | | • 0x02 (bit 1) — Source or destination host exists in the network map. |
| | | • 0x04 (bit 2) — Source or destination host is running a server on the port in the event (if TCP or UDP) or uses the IP protocol. |
| | | • 0x08 (bit 3) — There is a vulnerability mapped to the operating system of the source or destination host in the event. |
| | | • 0x10 (bit 4) — There is a vulnerability mapped to the server detected in the event. |
| | | • 0x20 (bit 5) — The event caused the managed device to drop the session (used only when the device is running in inline, switched, or routed deployment). Corresponds to blocked status in the Firepower System web interface. |
| | | • 0x40 (bit 6) — The rule that generated this event contains rule metadata setting the impact flag to red. The source or destination host is potentially compromised by a virus, trojan, or other piece of malicious software. |
| | | • 0x80 (bit 7) — There is a vulnerability mapped to the client detected in the event. (version 5.0+ only) |
| | | The following impact level values map to specific priorities on the Defense Center. An x indicates the value can be 0 or 1: |
| | | • gray (0, unknown): 00x00000 |
| | | • red (1, vulnerable): xxxx1xxx, xxx1xxxx, x1xxxxxx, 1xxxxxxx (version 5.0+ only) |
| | | • orange (2, potentially vulnerable): 00x0011x |
| | | • yellow (3, currently not vulnerable): 00x0001x |
| | | • blue (4, unknown target): 00x00001 |

Table B-7 Intrusion Event Record 5.4.x Fields (continued)

| Field | Data Type | Description |
|-------------------------------|-----------|--------------------------------------------------------------------------------------------------------|
| Impact | uint8 | Impact flag value of the event. Values are: |
| | | • 1 — Red (vulnerable) |
| | | • 2 — Orange (potentially vulnerable) |
| | | • 3 — Yellow (currently not vulnerable) |
| | | • 4 — Blue (unknown target) |
| | | • 5 — Gray (unknown impact) |
| Blocked | uint8 | Value indicating whether the event was blocked. |
| | | • 0 — Not blocked |
| | | • 1 — Blocked |
| | | • 2 — Would be blocked (but not permitted by configuration) |
| MPLS Label | uint32 | MPLS label. |
| VLAN ID | uint16 | Indicates the ID of the VLAN where the packet originated. |
| Pad | uint16 | Reserved for future use. |
| Policy UUID | uint8[16] | A policy ID number that acts as a unique identifier for the intrusion policy. |
| User ID | uint32 | The internal identification number for the user, if applicable. |
| Web Application ID | uint32 | The internal identification number for the web application, if applicable. |
| Client Application ID | uint32 | The internal identification number for the client application, if applicable. |
| Application Protocol ID | uint32 | The internal identification number for the application protocol, if applicable. |
| Access Control Rule ID | uint32 | A rule ID number that acts as a unique identifier for the access control rule. |
| Access Control Policy UUID | uint8[16] | A policy ID number that acts as a unique identifier for the access control policy. |
| Ingress Interface UUID | uint8[16] | An interface ID number that acts as a unique identifier for the ingress interface. |
| Egress Interface UUID | uint8[16] | An interface ID number that acts as a unique identifier for the egress interface. |
| Ingress Security Zone UUID | uint8[16] | A zone ID number that acts as a unique identifier for the ingress security zone. |
| Egress Security Zone UUID | uint8[16] | A zone ID number that acts as a unique identifier for the egress security zone. |
| Connection Timestamp | uint32 | UNIX timestamp (seconds since 01/01/1970) of the connection event associated with the intrusion event. |
| Connection Instance ID | uint16 | Numerical ID of the Snort instance on the managed device that generated the connection event. |

Table B-7 Intrusion Event Record 5.4.x Fields (continued)

| Field | Data Type | Description | | | |
|-----------------------------|-----------|--------------------------------------------------------------------------------------------------------------------------------------------------------------------------------------------|--|--|--|
| Connection Counter | uint16 | Value used to distinguish between connection events that happen during the same second. | | | |
| Source Country | uint16 | Code for the country of the source host. | | | |
| Destination Country | uint 16 | Code for the country of the destination host. | | | |
| IOC Number | uint16 | ID number of the compromise associated with this event. | | | |
| Security Context | uint8[16] | ID number for the security context (virtual firewall) that the traffic passed through. Note that the system only populates this field for ASA FirePOWER devices in multi-context mode. | | | |
| SSL Certificate Fingerprint | uint8[20] | SHA1 hash of the SSL Server certificate. | | | |
| SSL Actual Action | uint16 | The action performed on the connection based on the SSL Rule. This may differ from the expected action, as the action as specified in the rule may be impossible. Possible values include: | | | |
| | | • 0 — 'Unknown' | | | |
| | | • 1 — 'Do Not Decrypt' | | | |
| | | • 2 — 'Block' | | | |
| | | • 3 — 'Block With Reset' | | | |
| | | • 4 — 'Decrypt (Known Key)' | | | |
| | | • 5 — 'Decrypt (Replace Key)' | | | |
| | | • 6 — 'Decrypt (Resign)' | | | |

Table B-7 Intrusion Event Record 5.4.x Fields (continued)

| Field | Data Type | Description |
|------------------------------------|-----------|---------------------------------------------------------------------------|
| SSL Flow Status | uint16 | Status of the SSL Flow. These values describe the reason behind |
| | | the action taken or the error message seen. Possible values |
| | | include: |
| | | • 0 — 'Unknown' |
| | | • 1 — 'No Match' |
| | | • 2 — 'Success' |
| | | • 3 — 'Uncached Session' |
| | | • 4 — 'Unknown Cipher Suite' |
| | | • 5 — 'Unsupported Cipher Suite' |
| | | • 6 — 'Unsupported SSL Version' |
| | | • 7 — 'SSL Compression Used' |
| | | 8 — 'Session Undecryptable in Passive Mode' |
| | | • 9 — 'Handshake Error' |
| | | • 10 — 'Decryption Error' |
| | | • 11 — 'Pending Server Name Category Lookup' |
| | | • 12 — 'Pending Common Name Category Lookup' |
| | | • 13 — 'Internal Error' |
| | | • 14 — 'Network Parameters Unavailable' |
| | | • 15 — 'Invalid Server Certificate Handle' |
| | | • 16 — 'Server Certificate Fingerprint Unavailable' |
| | | • 17 — 'Cannot Cache Subject DN' |
| | | • 18 — 'Cannot Cache Issuer DN' |
| | | • 19 — 'Unknown SSL Version' |
| | | • 20 — 'External Certificate List Unavailable' |
| | | • 21 — 'External Certificate Fingerprint Unavailable' |
| | | • 22 — 'Internal Certificate List Invalid' |
| | | • 23 — 'Internal Certificate List Unavailable' |
| | | • 24 — 'Internal Certificate Unavailable' |
| | | • 25 — 'Internal Certificate Fingerprint Unavailable' |
| | | • 26 — 'Server Certificate Validation Unavailable' |
| | | • 27 — 'Server Certificate Validation Failure' |
| | | • 28 — 'Invalid Action' |
| Network Analysis Policy UUID | uint8[16] | The UUID of the Network Analysis Policy that created the intrusion event. |

Intrusion Impact Alert Data

The Intrusion Impact Alert event contains information about impact events. It is transmitted when an intrusion event is compared to the system network map data and the impact is determined. It uses the standard record header with a record type of 9, followed by an Intrusion Impact Alert data block with a data block type of 20 in the series 1 group of blocks. (The Impact Alert data block is a type of series 1 data block. For more information about series 1 data blocks, see Understanding Discovery (Series 1) Blocks, page 4-61.)

You can request that eStreamer only transmit intrusion impact events by setting bit 5 in the Flags field of the request message. See Event Stream Request Message Format, page 2-10 for more information about request messages. Version 1 of these alerts only handles IPv4. Version 2, introduced in 5.3, handles IPv6 events in addition to IPv4.

| Byte | 0 | 1 | 2 | 3 | | | | | |
|-----------------------|-------------------------------------|-----------------------|-----------------------------------------------------------------------------------------------|---------------------------------|--|--|--|--|--|
| Bit | 0 1 2 3 4 5 6 7 | 8 9 1 1 1 1 1 1 1 1 5 | 1 1 1 1 2 2 2 2 6 7 8 9 0 1 2 3 | 2 2 2 2 2 2 3 3 4 5 6 7 8 9 0 1 | | | | | |
| | Header V | ersion (1) | Message Type (4) | | | | | | |
| | | Message | Length | | | | | | |
| | Netma | ap ID | Record Type (9) | | | | | | |
| | | Record | Length | | | | | | |
| | | Intrusion Impact Ale | ert Block Type (20) | | | | | | |
| | Intrusion Impact Alert Block Length | | | | | | | | |
| | Event ID | | | | | | | | |
| | Device ID | | | | | | | | |
| | Event Second | | | | | | | | |
| | Impact | | | | | | | | |
| | Source IP Address | | | | | | | | |
| | Destination IP Address | | | | | | | | |
| Impact Description | String Block Type (0) | | | | | | | | |
| Description | String Block Length | | | | | | | | |
| | Description | | | | | | | | |
| | | | | | | | | | |

The following table describes each data field in an impact event.

Table B-8 Impact Event Data Fields

| Field | Data Type | Description |
|----------------------------------------|-----------|---------------------------------------------------------------------------------------------------------------------------------------------------------------------------------------------------------------------------------|
| Intrusion Impact Alert Block Type | uint32 | Indicates that an intrusion impact alert data block follows. This field will always have a value of 20. See Intrusion Event and Metadata Record Types, page 3-1. |
| Intrusion Impact Alert Block Length | uint32 | Indicates the length of the intrusion impact alert data block, including all data that follows and 8 bytes for the intrusion impact alert block type and length. |
| Event ID | uint32 | Indicates the event identification number. |
| Device ID | uint32 | Indicates the managed device identification number. |
| Event Second | uint32 | Indicates the second (from 01/01/1970) that the event was detected. |
| Impact | bits[8] | Impact flag value of the event. The low-order eight bits indicate the impact level. Values are: |
| | | • 0x01 (bit 0) — Source or destination host is in a network monitored by the system. |
| | | • 0x02 (bit 1) — Source or destination host exists in the network map. |
| | | • 0x04 (bit 2) — Source or destination host is running a server on the port in the event (if TCP or UDP) or uses the IP protocol. |
| | | • 0x08 (bit 3) — There is a vulnerability mapped to the operating system of the source or destination host in the event. |
| | | • 0x10 (bit 4) — There is a vulnerability mapped to the server detected in the event. |
| | | • 0x20 (bit 5) — The event caused the managed device to drop the session (used only when the device is running in inline, switched, or routed deployment). Corresponds to blocked status in the Firepower System web interface. |
| | | • 0x40 (bit 6) — The rule that generated this event contains rule metadata setting the impact flag to red. The source or destination host is potentially compromised by a virus, trojan, or other piece of malicious software. |
| | | • 0x80 (bit 7) — There is a vulnerability mapped to the client detected in the event. (version 5.0+ only) |
| | | The following impact level values map to specific priorities on the Defense Center. An x indicates the value can be 0 or 1: |
| | | • (0, unknown): 00x00000 |
| | | • red (1, vulnerable): xxxx1xxx, xxx1xxxx, x1xxxxxx, 1xxxxxxx (version 5.0+ only) |
| | | • orange (2, potentially vulnerable): 00x0011x |
| | | • yellow (3, currently not vulnerable): 00x0001x |
| | | • blue (4, unknown target): 00x00001 |

| Table B-8 Impact Event Data Fields (cont |
|------------------------------------------|
|------------------------------------------|

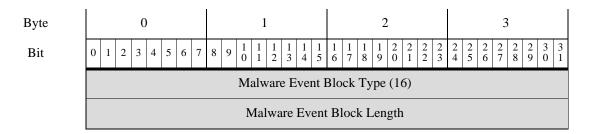
| Field | Data Type | Description | | | |
|---------------------------------|-----------|--------------------------------------------------------------------------------------------------------------------------------------------------------------------------------------------------------|--|--|--|
| Source IP Address uint8[4] | | IP address of the host associated with the impact event, in IP address octets. | | | |
| Destination IP uint8[4] Address | | IP address of the destination IP address associated with the impact event (if applicable), in IP address octets. This value is 0 if there is no destination IP address. | | | |
| String Block Type uint32 | | Initiates a string data block that contains the impact name. This value is always set to 0. For more information about string blocks, see String Data Block, page 4-70. | | | |
| String Block Length | uint32 | Number of bytes in the event description string block. This includes the four bytes for the string block type, the four bytes for the string block length, and the number of bytes in the description. | | | |
| Description | string | Description of the impact event. | | | |

Legacy Malware Event Data Structures

- Malware Event Data Block 5.1, page B-46
- Malware Event Data Block 5.1.1.x, page B-50
- Malware Event Data Block 5.2.x, page B-56
- Malware Event Data Block 5.3, page B-63
- Malware Event Data Block 5.3.1, page B-70
- Malware Event Data Block 5.4.x, page B-77

Malware Event Data Block 5.1

The eStreamer service uses the malware event data block to store information on malware events. These events contain information on malware detected or quarantined within a cloud, the detection method, and hosts and users affected by the malware. The malware event data block has a block type of 16 in the series 2 group of blocks. You request the event as part of the malware event record by setting the malware event flag—bit 30 in the request flags field—in the request message with an event version of 1 and an event code of 101.



| Byte | 0 | 1 | 2 | 3 | | | | | |
|-------------------|------------------------|---------------------|-----------------------------------------------------------------------------------------------|------------------------------------|--|--|--|--|--|
| Bit | 0 1 2 3 4 5 6 7 | 8 9 1 1 1 1 1 1 1 5 | 1 1 1 1 2 2 2 2 6 7 8 9 0 1 2 3 | 2 2 2 2 2 2 3 3 4 5 6 7 8 9 0 1 | | | | | |
| | Agent UUID | | | | | | | | |
| | Agent UUID, continued | | | | | | | | |
| | | Agent UUII |), continued | | | | | | |
| | | Agent UUII |), continued | | | | | | |
| | Cloud UUID | | | | | | | | |
| | | Cloud UUII |), continued | | | | | | |
| | | Cloud UUII |), continued | | | | | | |
| | | Cloud UUII |), continued | | | | | | |
| | | Times | stamp | | | | | | |
| Event Type ID | | | | | | | | | |
| | Event Subtype ID | | Host IP Address | | | | | | |
| Detection Name | Host IP Address, cont. | Detector ID | String Block Type (0) | | | | | | |
| | String Block T | Type (0), cont. | String Blo | ock Length | | | | | |
| | String Block | Length, cont. | Detection Name | | | | | | |
| User | | String Bloc | k Type (0) | | | | | | |
| | String Block Length | | | | | | | | |
| | User | | | | | | | | |
| File Name | | String Bloc | k Type (0) | | | | | | |
| | String Block Length | | | | | | | | |
| | File Name | | | | | | | | |
| File Path | String Block Type (0) | | | | | | | | |
| | | String Blo | ck Length | | | | | | |
| | | File P | ath | | | | | | |

| Byte | 0 | 1 | 2 | 3 | |
|-------------------------|-------------------------------|-----------------------|-----------------------------------------------------------------------------------------------|----------------------------------|--|
| Bit | 0 1 2 3 4 5 6 7 | 8 9 1 1 1 1 1 1 1 5 | 1 1 1 1 2 2 2 2 6 7 8 9 0 1 2 3 | 2 2 2 2 2 3 3 4 5 6 7 8 9 0 1 | |
| File SHA Hash | | String Block | k Type (0) | | |
| 114511 | | String Bloo | ck Length | | |
| | | File SHA | Hash | | |
| | | File S | Size | | |
| | File Type | | File Timestamp | | |
| Parent File Name | File Timestamp, cont. | String Block Type (0) | | | |
| | String Block Type (0), cont. | String Block Length | | | |
| | String Block Length, cont. | | Parent File Name | | |
| Parent File SHA Hash | String Block Type (0) | | | | |
| Sirrinasir | String Block Length | | | | |
| | Parent File SHA Hash | | | | |
| Event Description | | | | | |
| | String Block Length | | | | |
| | | Event Desc | cription | | |

Table B-9 Malware Event Data Block Fields

| Field | Data Type | Description |
|-------------------------------|-----------|---------------------------------------------------------------------------------------------------------------------------------------------------------------------------------|
| Malware Event Block Type | uint32 | Initiates a malware event data block. This value is always 16. |
| Malware Event Block Length | uint32 | Total number of bytes in the malware event data block, including eight bytes for the malware event block type and length fields, plus the number of bytes of data that follows. |
| Agent UUID | uint8[16] | The internal unique ID of the AMP for Endpoints agent reporting the malware event. |
| Cloud UUID | uint8[16] | The internal unique ID of the malware awareness network from which the malware event originated. |
| Timestamp | uint32 | The malware event generation timestamp. |
| Event Type ID | uint32 | The internal ID of the malware event type. |

Table B-9 Malware Event Data Block Fields (continued)

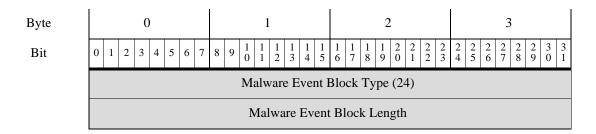
| Field | Data Type | Description |
|---------------------|-----------|----------------------------------------------------------------------------------------------------------------------------------------------------------------------------------------|
| Event Subtype ID | uint8 | The internal ID of the action that led to malware detection. |
| Host IP Address | uint32 | The host IP address associated with the malware event. |
| Detector ID | uint8 | The internal ID of the detection technology that detected the malware. |
| String Block Type | uint32 | Initiates a String data block containing the detection name. This value is always 0. |
| String Block Length | uint32 | The number of bytes included in the Detection Name String data block, including eight bytes for the block type and header fields plus the number of bytes in the Detection Name field. |
| Detection Name | string | The name of the detected or quarantined malware. |
| String Block Type | uint32 | Initiates a String data block containing the username. This value is always 0. |
| String Block Length | uint32 | The number of bytes included in the User String data block, including eight bytes for the block type and header fields plus the number of bytes in the User field. |
| User | string | The user of the computer where the Cisco Agent is installed and where the malware event occurred. Note that these users are not tied to user discovery. |
| String Block Type | uint32 | Initiates a String data block containing the file name. This value is always 0. |
| String Block Length | uint32 | The number of bytes included in the File Name String data block, including eight bytes for the block type and header fields plus the number of bytes in the File Name field. |
| File Name | string | The name of the detected or quarantined file. |
| String Block Type | uint32 | Initiates a String data block containing the file path. This value is always 0. |
| String Block Length | uint32 | The number of bytes included in the File Path String data block, including eight bytes for the block type and header fields plus the number of bytes in the File Path field. |
| File Path | string | The file path, not including the file name, of the detected or quarantined file. |
| String Block Type | uint32 | Initiates a String data block containing the file SHA hash. This value is always 0. |
| String Block Length | uint32 | The number of bytes included in the File SHA Hash String data block, including eight bytes for the block type and header fields plus the number of bytes in the File SHA Hash field. |
| File SHA Hash | string | The SHA-256 hash value of the detected or quarantined file. |
| File Size | uint32 | The size in bytes of the detected or quarantined file. |
| File Type | uint8 | The file type of the detected or quarantined file. |
| File Timestamp | uint32 | The creation timestamp of the detected or quarantined file. |

| Table B-9 | Malwara | Event Data | Block | Fielde | (continued) |
|------------|-----------|-------------------|-------|--------|-------------|
| i abie D-9 | iviaiware | Event Data | DIOCK | rieias | (continuea) |

| Field | Data Type | Description |
|----------------------|-----------|----------------------------------------------------------------------------------------------------------------------------------------------------------------------------------------------------|
| String Block Type | uint32 | Initiates a String data block containing the parent file name. This value is always 0. |
| String Block Length | uint32 | The number of bytes included in the Parent File Name String data block, including eight bytes for the block type and header fields plus the number of bytes in the Parent File Name field. |
| Parent File Name | string | The name of the file accessing the detected or quarantined file when detection occurred. |
| String Block Type | uint32 | Initiates a String data block containing the parent file SHA hash. This value is always 0. |
| String Block Length | uint32 | The number of bytes included in the Parent File SHA Hash String data block, including eight bytes for the block type and header fields plus the number of bytes in the Parent File SHA Hash field. |
| Parent File SHA Hash | string | The SHA-256 hash value of the parent file accessing the detected or quarantined file when detection occurred. |
| String Block Type | uint32 | Initiates a String data block containing the event description. This value is always 0. |
| String Block Length | uint32 | The number of bytes included in the Event Description String data block, including eight bytes for the block type and header fields plus the number of bytes in the Event Description field. |
| Event Description | string | The additional event information associated with the event type. |

Malware Event Data Block 5.1.1.x

The eStreamer service uses the malware event data block to store information on malware events. These events contain information on malware detected or quarantined within a cloud, the detection method, and hosts and users affected by the malware. The malware event data block has a block type of 24 in the series 2 group of blocks. You request the event as part of the malware event record by setting the malware event flag—bit 30 in the request flags field—in the request message with an event version of 2 and an event code of 101.



| Byte | 0 | 1 | 2 | 3 | |
|---------------------|------------------------------|---------------------|--------------------------------------|------------------------------------|--|
| Bit | 0 1 2 3 4 5 6 7 | 8 9 1 1 1 1 1 1 1 5 | 1 1 1 1 2 2 2 2 2 6 7 8 9 0 1 2 3 | 2 2 2 2 2 2 3 3 4 5 6 7 8 9 0 1 | |
| | Agent UUID | | | | |
| | Agent UUID, continued | | | | |
| | Agent UUID, continued | | | | |
| | Agent UUID, continued | | | | |
| | | Cloud | UUID | | |
| | | Cloud UUIE |), continued | | |
| | | Cloud UUID |), continued | | |
| | | Cloud UUID |), continued | | |
| | | Malware Ever | nt Timestamp | | |
| | Event Type ID | | | | |
| | Event Subtype ID | | Host IP Address | | |
| Detection Name | Host IP Address, cont. | Detector ID | String Blo | ck Type (0) | |
| | String Block Type (0), cont. | | String Blo | ock Length | |
| | String Block | Length, cont. | Detectio | n Name | |
| User | | String Bloc | k Type (0) | | |
| | | String Blo | ck Length | | |
| | | Use | r | | |
| File Name | | String Bloc | k Type (0) | | |
| | | String Blo | ck Length | | |
| | | File N | ame | | |
| File Path | String Block Type (0) | | | | |
| String Block Length | | | | | |
| | | File P | ath | | |

| Byte | 0 | 1 | 2 3 |
|-------------------------|----------------------------------------------------------------------|---------------------|-----------------------------------------------------------------|
| Bit | 0 1 2 3 4 5 6 7 | 8 9 1 1 1 1 1 1 1 5 | 1 1 1 1 2 2 2 2 2 2 2 2 2 2 2 3 6 7 8 9 0 1 2 3 4 5 6 7 8 9 0 0 |
| File SHA | String Block Type (0) | | |
| Hash | | String Blo | ck Length |
| | | File SHA | A Hash |
| | File Size | | |
| | File Type | | File Timestamp |
| Parent File Name | File Timestamp, cont. | | String Block Type (0) |
| | String Block Type (0), cont. | | String Block Length |
| | String Block Length, cont. | | Parent File Name |
| Parent File SHA Hash | String Block Type (0) | | |
| SIIIIII | String Block Length | | |
| | | Parent File S | SHA Hash |
| Event Description | | String Bloc | ek Type (0) |
| | | String Blo | ck Length |
| | | Event Des | cription |
| | | Devid | ce ID |
| | Connection | n Instance | Connection Counter |
| | | Connection Ev | ent Timestamp |
| | Direction | | Source IP Address |
| | | Source IP Add | |
| | Source IP Address, continued | | |
| | Source IP Address, continued | | |
| | Source IP, cont. Destination IP Address | | |
| | Destination IP Address, continued | | |
| | Destination IP Address, continued Destination IP Address, continued | | |
| | | Desunation IP A | udress, continued |

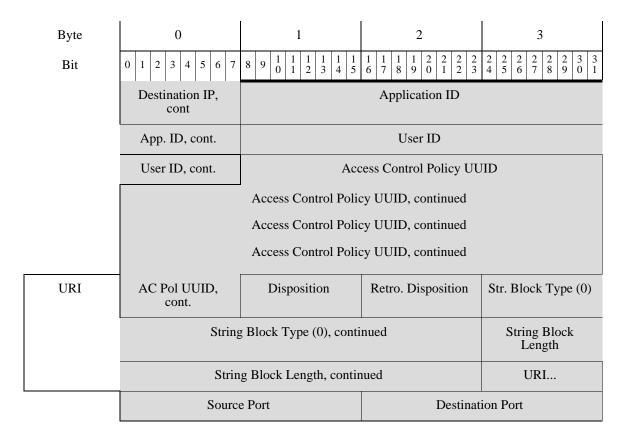


Table B-10 Malware Event Data Block for 5.1.1.x Fields

| Field | Data Type | Description |
|-------------------------------|-----------|---------------------------------------------------------------------------------------------------------------------------------------------------------------------------------|
| Malware Event Block Type | uint32 | Initiates a malware event data block. This value is always 24. |
| Malware Event Block Length | uint32 | Total number of bytes in the malware event data block, including eight bytes for the malware event block type and length fields, plus the number of bytes of data that follows. |
| Agent UUID | uint8[16] | The internal unique ID of the AMP for Endpoints agent reporting the malware event. |
| Cloud UUID | uint8[16] | The internal unique ID of the malware awareness network from which the malware event originated. |
| Malware Event Timestamp | uint32 | The malware event generation timestamp. |
| Event Type ID | uint32 | The internal ID of the malware event type. |
| Event Subtype ID | uint8 | The internal ID of the action that led to malware detection. |
| Host IP Address | uint32 | The host IP address associated with the malware event. |
| Detector ID | uint8 | The internal ID of the detection technology that detected the malware. |
| String Block Type | uint32 | Initiates a String data block containing the detection name. This value is always 0. |

Table B-10 Malware Event Data Block for 5.1.1.x Fields (continued)

| Field | Data Type | Description |
|---------------------|-----------|----------------------------------------------------------------------------------------------------------------------------------------------------------------------------------------|
| String Block Length | uint32 | The number of bytes included in the Detection Name String data block, including eight bytes for the block type and header fields plus the number of bytes in the Detection Name field. |
| Detection Name | string | The name of the detected or quarantined malware. |
| String Block Type | uint32 | Initiates a String data block containing the username. This value is always 0. |
| String Block Length | uint32 | The number of bytes included in the User String data block, including eight bytes for the block type and header fields plus the number of bytes in the User field. |
| User | string | The user of the computer where the Cisco Agent is installed and where the malware event occurred. Note that these users are not tied to user discovery. |
| String Block Type | uint32 | Initiates a String data block containing the file name. This value is always 0. |
| String Block Length | uint32 | The number of bytes included in the File Name String data block, including eight bytes for the block type and header fields plus the number of bytes in the File Name field. |
| File Name | string | The name of the detected or quarantined file. |
| String Block Type | uint32 | Initiates a String data block containing the file path. This value is always 0. |
| String Block Length | uint32 | The number of bytes included in the File Path String data block, including eight bytes for the block type and header fields plus the number of bytes in the File Path field. |
| File Path | string | The file path, not including the file name, of the detected or quarantined file. |
| String Block Type | uint32 | Initiates a String data block containing the file SHA hash. This value is always 0. |
| String Block Length | uint32 | The number of bytes included in the File SHA Hash String data block, including eight bytes for the block type and header fields plus the number of bytes in the File SHA Hash field. |
| File SHA Hash | string | The rendered string of the SHA-256 hash value of the detected or quarantined file. |
| File Size | uint32 | The size in bytes of the detected or quarantined file. |
| File Type | uint8 | The file type of the detected or quarantined file. |
| File Timestamp | uint32 | UNIX timestamp (seconds since 01/01/1970) of the creation of the detected or quarantined file. |
| String Block Type | uint32 | Initiates a String data block containing the parent file name. This value is always 0. |

Table B-10 Malware Event Data Block for 5.1.1.x Fields (continued)

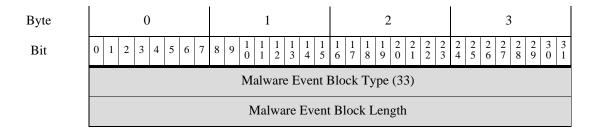
| Field | Data Type | Description | |
|-------------------------------|-----------|----------------------------------------------------------------------------------------------------------------------------------------------------------------------------------------------------|--|
| String Block Length | uint32 | The number of bytes included in the Parent File Name String data block, including eight bytes for the block type and header fields plus the number of bytes in the Parent File Name field. | |
| Parent File Name | string | The name of the file accessing the detected or quarantined file when detection occurred. | |
| String Block Type | uint32 | Initiates a String data block containing the parent file SHA hash. This value is always 0. | |
| String Block Length | uint32 | The number of bytes included in the Parent File SHA Hash String data block, including eight bytes for the block type and header fields plus the number of bytes in the Parent File SHA Hash field. | |
| Parent File SHA Hash | string | The SHA-256 hash value of the parent file accessing the detected or quarantined file when detection occurred. | |
| String Block Type | uint32 | Initiates a String data block containing the event description. This value is always 0. | |
| String Block Length | uint32 | The number of bytes included in the Event Description String data block, including eight bytes for the block type and header fields plus the number of bytes in the Event Description field. | |
| Event Description | string | The additional event information associated with the event type. | |
| Device ID | uint32 | ID for the device that generated the event. | |
| Connection Instance | uint16 | Snort instance on the device that generated the event. Used to link the event with a connection or IDS event. | |
| Connection Counter | uint16 | Value used to distinguish between connection events that happen during the same second. | |
| Connection Event Timestamp | uint32 | Timestamp of the connection event. | |
| Direction | uint8 | Indicates whether the file was uploaded or downloaded. Can have the following values: | |
| | | • 1 — Download | |
| | | • 2 — Upload | |
| | | Currently the value depends on the protocol (for example, if the connection is HTTP it is a download). | |
| Source IP Address | uint8[16] | IPv4 or IPv6 address for the source of the connection. | |
| Destination IP Address | uint8[16] | IPv4 or IPv6 address for the destination of the connection. | |
| Application ID | uint32 | ID number that maps to the application using the file transfer. | |
| User ID | uint32 | Identification number for the user logged into the destination host, as identified by the system. | |

Table B-10 Malware Event Data Block for 5.1.1.x Fields (continued)

| Field | Data Type | Description |
|-------------------------------|-----------|-------------------------------------------------------------------------------------------------------------------------------------------------------------------------------------------------------------------|
| Access Control Policy UUID | uint8[16] | Identification number that acts as a unique identifier for the access control policy that triggered the event. |
| Disposition | uint8 | The malware status of the file. Possible values include: |
| | | • 1 — CLEAN — The file is clean and does not contain malware. |
| | | • 2 — UNKNOWN — It is unknown whether the file contains malware. |
| | | • 3 — MALWARE — The file contains malware. |
| | | • 4 — CACHE_MISS — The software was unable to send a request to the Cisco cloud for a disposition. |
| | | • 5 — NO_CLOUD_RESP — The Cisco cloud services did not respond to the request. |
| Retrospective Disposition | uint8 | Disposition of the file if the disposition is updated. If the disposition is not updated, this field contains the same value as the Disposition field. The possible values are the same as the Disposition field. |
| String Block Type | uint32 | Initiates a String data block containing the URI. This value is always 0. |
| String Block Length | uint32 | The number of bytes included in the URI data block, including eight bytes for the block type and header fields plus the number of bytes in the URI field. |
| URI | string | URI of the connection. |
| Source Port | uint16 | Port number for the source of the connection. |
| Destination Port | uint16 | Port number for the destination of the connection. |

Malware Event Data Block 5.2.x

The eStreamer service uses the malware event data block to store information on malware events. These events contain information on malware detected or quarantined within a cloud, the detection method, and hosts and users affected by the malware. The malware event data block has a block type of 33 in the series 2 group of blocks. You request the event as part of the malware event record by setting the malware event flag—bit 30 in the request flags field—in the request message with an event version of 3 and an event code of 101.



| Byte | 0 | 1 | 2 | 3 | | |
|-------------------|---------------------------------------------------|---------------------|--------------------------------------|------------------------------------|--|--|
| Bit | 0 1 2 3 4 5 6 7 | 8 9 1 1 1 1 1 1 1 5 | 1 1 1 1 2 2 2 2 2 6 7 8 9 0 1 2 3 | 2 2 2 2 2 2 3 3 4 5 6 7 8 9 0 1 | | |
| | Agent UUID | | | | | |
| | Agent UUID, continued | | | | | |
| | Agent UUID, continued | | | | | |
| | Agent UUID, continued | | | | | |
| | | Cloud UUID | | | | |
| | | Cloud UUID |), continued | | | |
| | | Cloud UUID |), continued | | | |
| | | Cloud UUID |), continued | | | |
| | | Malware Ever | nt Timestamp | | | |
| | | Event T | ype ID | | | |
| Detection Name | Event Subtype ID | Detector ID | String Block Type (0) | | | |
| | String Block Type (0), cont. String Block Length | | | | | |
| | String Block | | Detection | n Name | | |
| User | String Block Type (0) | | | | | |
| | String Block Length | | | | | |
| EU M | | Use | | | | |
| File Name | String Block Type (0) | | | | | |
| | String Block Length File Name | | | | | |
| File Path | | | | | | |
| The Tath | String Block Type (0) String Block Length | | | | | |
| | File Path | | | | | |
| File SHA | String Block Type (0) | | | | | |
| Hash | | String Bloo | | | | |
| | | File SHA | | | | |
| | | File Size | | | | |
| | | | | | | |

| Byte | 0 | 1 | 2 3 | | | | | | | |
|-------------------------|-------------------------|-----------------------|-------------------------------------------------------|--|--|--|--|--|--|--|
| Bit | 0 1 2 3 4 5 6 7 | 8 9 1 1 1 1 1 1 1 1 5 | 1 1 1 1 1 2 2 2 2 2 2 2 2 2 2 2 2 2 3 3 5 6 7 8 9 0 1 | | | | | | | |
| | File Type | | | | | | | | | |
| | | File Timestamp | | | | | | | | |
| Parent File Name | String Block Type (0) | | | | | | | | | |
| Trume | | String Block Length | | | | | | | | |
| | Parent File Name | | | | | | | | | |
| Parent File SHA Hash | | String Block Type (0) | | | | | | | | |
| SILLITUSII | | String Blo | ock Length | | | | | | | |
| | | Parent File | SHA Hash | | | | | | | |
| Event Description | | String Block Type (0) | | | | | | | | |
| | String Block Length | | | | | | | | | |
| | Event Description | | | | | | | | | |
| | Device ID | | | | | | | | | |
| | Connection | n Instance | Connection Counter | | | | | | | |
| | | Connection Ev | vent Timestamp | | | | | | | |
| | Direction | | Source IP Address | | | | | | | |
| | | Source IP Add | dress, continued | | | | | | | |
| | | | dress, continued | | | | | | | |
| | | Source IP Add | dress, continued | | | | | | | |
| | Source IP, cont. | | Destination IP Address | | | | | | | |
| | | Destination IP A | Address, continued | | | | | | | |
| | | | Address, continued | | | | | | | |
| | | Destination IP A | Address, continued | | | | | | | |
| | Destination IP, cont | | Application ID | | | | | | | |
| | App. ID, cont. | | User ID | | | | | | | |
| | User ID, cont. | Ac | ccess Control Policy UUID | | | | | | | |

| Byte | 0 | 1 | 2 | 3 | | | | | | |
|------|---------------------------------------|-------------------------------------------------------|--------------------|---------------------|--|--|--|--|--|--|
| Bit | 0 1 2 3 4 5 6 7 | 2 2 2 2 2 2 3 3 4 5 6 7 8 9 0 1 | | | | | | | | |
| | Access Control Policy UUID, continued | | | | | | | | | |
| | | Access Control Police | cy UUID, continued | | | | | | | |
| | | Access Control Police | cy UUID, continued | | | | | | | |
| URI | AC Pol UUID, cont. | Disposition | Retro. Disposition | Str. Block Type (0) | | | | | | |
| | String | String Block Type (0), continued String Block Length | | | | | | | | |
| | Strin | g Block Length, contin | nued | URI | | | | | | |
| | Source | e Port | Destinat | ion Port | | | | | | |
| | Source (| Country | Destinatio | n Country | | | | | | |
| | | Web Application ID | | | | | | | | |
| | Client Application ID | | | | | | | | | |
| | Action | Protocol | | | | | | | | |

Table B-11 Malware Event Data Block for 5.2.x Fields

| Field | Data Type | Description |
|-------------------------------|-----------|---------------------------------------------------------------------------------------------------------------------------------------------------------------------------------|
| Malware Event Block Type | uint32 | Initiates a malware event data block. This value is always 33. |
| Malware Event Block Length | uint32 | Total number of bytes in the malware event data block, including eight bytes for the malware event block type and length fields, plus the number of bytes of data that follows. |
| Agent UUID | uint8[16] | The internal unique ID of the AMP for Endpoints agent reporting the malware event. |
| Cloud UUID | uint8[16] | The internal unique ID of the malware awareness network from which the malware event originated. |
| Malware Event Timestamp | uint32 | The malware event generation timestamp. |
| Event Type ID | uint32 | The internal ID of the malware event type. |
| Event Subtype ID | uint8 | The internal ID of the action that led to malware detection. |
| Detector ID | uint8 | The internal ID of the detection technology that detected the malware. |
| String Block Type | uint32 | Initiates a String data block containing the detection name. This value is always 0. |

Table B-11 Malware Event Data Block for 5.2.x Fields (continued)

| Field | Data Type | Description | | | | |
|---------------------|-----------|----------------------------------------------------------------------------------------------------------------------------------------------------------------------------------------|--|--|--|--|
| String Block Length | uint32 | The number of bytes included in the Detection Name String data block, including eight bytes for the block type and header fields plus the number of bytes in the Detection Name field. | | | | |
| Detection Name | string | The name of the detected or quarantined malware. | | | | |
| String Block Type | uint32 | Initiates a String data block containing the username. This value is always 0. | | | | |
| String Block Length | uint32 | The number of bytes included in the User String data block, including eight bytes for the block type and header fields plus the number of bytes in the User field. | | | | |
| User | string | The user of the computer where the Cisco Agent is installed and where the malware event occurred. Note that these users are not tied to user discovery. | | | | |
| String Block Type | uint32 | Initiates a String data block containing the file name. This value is always 0. | | | | |
| String Block Length | uint32 | The number of bytes included in the File Name String data block, including eight bytes for the block type and header fields plus the number of bytes in the File Name field. | | | | |
| File Name | string | The name of the detected or quarantined file. | | | | |
| String Block Type | | | | | | |
| String Block Length | uint32 | The number of bytes included in the File Path String data block, including eight bytes for the block type and header fields plus the number of bytes in the File Path field. | | | | |
| File Path | string | The file path, not including the file name, of the detected or quarantined file. | | | | |
| String Block Type | uint32 | Initiates a String data block containing the file SHA hash. This value is always 0. | | | | |
| String Block Length | uint32 | The number of bytes included in the File SHA Hash String data block, including eight bytes for the block type and header fields plus the number of bytes in the File SHA Hash field. | | | | |
| File SHA Hash | string | The rendered string of the SHA-256 hash value of the detected or quarantined file. | | | | |
| File Size | uint32 | The size in bytes of the detected or quarantined file. | | | | |
| File Type | uint8 | The file type of the detected or quarantined file. | | | | |
| File Timestamp | uint32 | UNIX timestamp (seconds since 01/01/1970) of the creation of the detected or quarantined file. | | | | |
| String Block Type | uint32 | Initiates a String data block containing the parent file name. This value is always 0. | | | | |

Table B-11 Malware Event Data Block for 5.2.x Fields (continued)

| Field | Data Type | Description | | | | | | |
|-------------------------------|-----------|----------------------------------------------------------------------------------------------------------------------------------------------------------------------------------------------------|--|--|--|--|--|--|
| String Block Length | uint32 | The number of bytes included in the Parent File Name String data block, including eight bytes for the block type and header fields plus the number of bytes in the Parent File Name field. | | | | | | |
| Parent File Name | string | The name of the file accessing the detected or quarantined file when detection occurred. | | | | | | |
| String Block Type | uint32 | Initiates a String data block containing the parent file SHA hash. This value is always 0. | | | | | | |
| String Block Length | uint32 | The number of bytes included in the Parent File SHA Hash String data block, including eight bytes for the block type and header fields plus the number of bytes in the Parent File SHA Hash field. | | | | | | |
| Parent File SHA Hash | string | The SHA-256 hash value of the parent file accessing the detected or quarantined file when detection occurred. | | | | | | |
| String Block Type | uint32 | Initiates a String data block containing the event description. This value is always 0. | | | | | | |
| String Block Length | uint32 | The number of bytes included in the Event Description String data block, including eight bytes for the block type and header fields plus the number of bytes in the Event Description field. | | | | | | |
| Event Description | string | The additional event information associated with the event type. | | | | | | |
| Device ID | uint32 | ID for the device that generated the event. | | | | | | |
| Connection Instance | uint16 | Snort instance on the device that generated the event. Used to link the event with a connection or IDS event. | | | | | | |
| Connection Counter | uint16 | Value used to distinguish between connection events that happen during the same second. | | | | | | |
| Connection Event Timestamp | uint32 | Timestamp of the connection event. | | | | | | |
| Direction | uint8 | Indicates whether the file was uploaded or downloaded. Can have the following values: | | | | | | |
| | | • 1 — Download | | | | | | |
| | | • 2 — Upload | | | | | | |
| | | Currently the value depends on the protocol (for example, if the connection is HTTP it is a download). | | | | | | |
| Source IP Address | uint8[16] | IPv4 or IPv6 address for the source of the connection. | | | | | | |
| Destination IP Address | uint8[16] | IPv4 or IPv6 address for the destination of the connection. | | | | | | |
| Application ID | uint32 | ID number that maps to the application using the file transfer. | | | | | | |
| User ID | uint32 | Identification number for the user logged into the destination host, as identified by the system. | | | | | | |

Table B-11 Malware Event Data Block for 5.2.x Fields (continued)

| Field | Data Type | Description |
|-------------------------------|-----------|-------------------------------------------------------------------------------------------------------------------------------------------------------------------------------------------------------------------|
| Access Control Policy UUID | uint8[16] | Identification number that acts as a unique identifier for the access control policy that triggered the event. |
| Disposition | uint8 | The malware status of the file. Possible values include: |
| | | • 1 — CLEAN — The file is clean and does not contain malware. |
| | | • 2 — NEUTRAL — It is unknown whether the file contains malware. |
| | | • 3 — MALWARE — The file contains malware. |
| | | • 4 — CACHE_MISS — The software was unable to send a request to the Cisco cloud for a disposition, or the Cisco cloud services did not respond to the request. |
| Retrospective Disposition | uint8 | Disposition of the file if the disposition is updated. If the disposition is not updated, this field contains the same value as the Disposition field. The possible values are the same as the Disposition field. |
| String Block Type | uint32 | Initiates a String data block containing the URI. This value is always 0. |
| String Block Length | uint32 | The number of bytes included in the URI data block, including eight bytes for the block type and header fields plus the number of bytes in the URI field. |
| URI | string | URI of the connection. |
| Source Port | uint16 | Port number for the source of the connection. |
| Destination Port | uint16 | Port number for the destination of the connection. |
| Source Country | uint16 | Code for the country of the source host. |
| Destination Country | uint 16 | Code for the country of the destination host. |
| Web Application ID | uint32 | The internal identification number of the detected web application, if applicable. |
| Client Application ID | uint32 | The internal identification number of the detected client application, if applicable. |

Table B-11 Malware Event Data Block for 5.2.x Fields (continued)

| Field | Data Type | Description |
|----------|-----------|-------------------------------------------------------------------------------------|
| Action | uint8 | The action taken on the file based on the file type. Can have the following values: |
| | | • 1 — Detect |
| | | • 2 — Block |
| | | • 3 — Malware Cloud Lookup |
| | | • 4 — Malware Block |
| | | • 5 — Malware Allow List |
| Protocol | uint8 | IANA protocol number specified by the user. For example: |
| | | • 1 — ICMP |
| | | • 4 — IP |
| | | • 6 — TCP |
| | | • 17 — UDP |
| | | This is currently only TCP. |

Malware Event Data Block 5.3

The eStreamer service uses the malware event data block to store information on malware events. These events contain information on malware detected or quarantined within a cloud, the detection method, and hosts and users affected by the malware. The malware event data block has a block type of 35 in the series 2 group of blocks. You request the event as part of the malware event record by setting the malware event flag—bit 30 in the request flags field—in the request message with an event version of 4 and an event code of 101.

| Byte | 0 | | | | | | | 1 | | | | | | 2 | | | | | | | 3 | | | | | | | | | | |
|------|---|-------------------------------|---|---|---|---|---|---|---|---------------------------------------------------------------|---|-----|----|------|-----|------|-------|-----|------|-----|--------|--------|-----|---|------------|--|--|--|--|--|--|
| Bit | 0 | 1 | 2 | 3 | 4 | 5 | 6 | 7 | 8 | 8 9 1 1 1 1 1 1 1 1 1 1 1 1 1 2 2 2 2 2 3 4 5 6 7 8 9 0 1 2 3 | | | | | | | | 2 3 | 2 4 | 2 5 | 2 6 | 2 7 | 2 8 | 2 | 3 3 0 1 | | | | | | |
| | | Malware Event Block Type (35) | | | | | | | | | | | | | | | | | | | | | | | | | | | | | |
| | | | | | | | | | | | N | Ial | wa | re I | Eve | ent | Blo | oc] | k L | en | gth | ı | | | | | | | | | |
| | | Agent UUID | | | | | | | | | | | | | | | | | | | | | | | | | | | | | |
| | | Agent UUID, continued | | | | | | | | | | | | | | | | | | | | | | | | | | | | | |
| | | Agent UUID, continued | | | | | | | | | | | | | | | | | | | | | | | | | | | | | |
| | | Agent UUID, continued | | | | | | | | | | | | | | | | | | | | | | | | | | | | | |
| | | | | | | | | | | | | | | C | loı | ıd l | UU | ID |) | | | | | | | | | | | | |
| | | | | | | | | | | | | C | lo | ud I | JU | JID |), co | ont | tinı | ied | l | | | | | | | | | | |

| Byte | 0 | 1 | 2 | 3 | | | | | | | |
|-------------------|-------------------------------|-----------------------|---------------------------------------------------------------------------------------------------------------------------------------------------------------------------------------------------------------------------------------------------------------------------------------------------------------------------------------------------------------------------------------------------------------------------------------------------------------------------------------------------------------------------------------------------------------------------------------------------------------------------------------------------------------------------------------------------------------------------------------------------------------------------------------------------------------------------------------------|---|--|--|--|--|--|--|--|
| Bit | 0 1 2 3 4 5 6 7 | 8 9 1 1 1 1 1 1 1 1 5 | 1 1 1 1 1 1 1 1 1 1 1 1 1 1 1 1 1 1 1 1 1 1 1 1 1 2 2 2 2 2 2 2 2 2 2 2 2 2 2 2 2 2 2 2 2 2 2 2 2 2 2 2 2 2 2 2 2 2 2 2 2 2 2 2 2 2 2 2 2 2 2 2 2 2 2 2 2 2 2 2 2 2 2 2 2 2 2 2 2 2 2 2 2 2 2 2 2 2 2 2 2 2 2 2 2 2 2 2 2 2 2 2 2 2 2 2 2 2 2 2 2 2 2 2 2 2 2 2 2 2 2 2 2 2 2 2 | | | | | | | | |
| | Cloud UUID, continued | | | | | | | | | | |
| | Cloud UUID, continued | | | | | | | | | | |
| | | Malware Eve | ent Timestamp | | | | | | | | |
| | | Event 7 | Гуре ID | | | | | | | | |
| | | Event Su | ibtype ID | | | | | | | | |
| Detection Name | Detector ID | | String Block Type (0) | | | | | | | | |
| | String Block Type (0), cont. | | String Block Length | | | | | | | | |
| | String Block Length, cont. | | Detection Name | | | | | | | | |
| User | | String Blo | ck Type (0) | | | | | | | | |
| | | String Blo | ock Length | | | | | | | | |
| | | User | | | | | | | | | |
| File Name | | String Blo | ck Type (0) | | | | | | | | |
| | | String Blo | ock Length | | | | | | | | |
| | | File N | Jame | | | | | | | | |
| File Path | | String Blo | ck Type (0) | | | | | | | | |
| | | String Blo | ock Length | | | | | | | | |
| | | File 1 | Path | | | | | | | | |
| File SHA Hash | | String Blo | ck Type (0) | | | | | | | | |
| | | String Blo | ock Length | | | | | | | | |
| | | File SH | A Hash | | | | | | | | |
| | | File | Size | | | | | | | | |
| | | File | Туре | | | | | | | | |
| | | File Tir | mestamp | | | | | | | | |

| Byte | 0 | 1 | 2 | 3 | | | | | | |
|-------------------------|-------------------------|-----------------------|--------------------------------------|--------------------------------------|--|--|--|--|--|--|
| Bit | 0 1 2 3 4 5 6 7 | 8 9 1 1 1 1 1 1 1 1 5 | 1 1 1 1 2 2 2 2 2 6 7 8 9 0 1 2 3 | 2 2 2 2 2 2 3 3 3 4 5 6 7 8 9 0 1 | | | | | | |
| Parent File Name | String Block Type (0) | | | | | | | | | |
| rvanic | | String Block Length | | | | | | | | |
| | | Parent File Name | | | | | | | | |
| Parent File SHA Hash | | String Bloo | ck Type (0) | | | | | | | |
| | | String Blo | ock Length | | | | | | | |
| | | Parent File | SHA Hash | | | | | | | |
| Event Description | | String Bloo | ck Type (0) | | | | | | | |
| 2 computer | | String Blo | ock Length | | | | | | | |
| | | Event Des | scription | | | | | | | |
| | Device ID | | | | | | | | | |
| | Connectio | n Instance | Connecti | on Counter | | | | | | |
| | | Connection Ev | ent Timestamp | | | | | | | |
| | Direction | | Source IP Address | | | | | | | |
| | | Source IP Add | ress, continued | | | | | | | |
| | | Source IP Add | ress, continued | | | | | | | |
| | | Source IP Add | ress, continued | | | | | | | |
| | Source IP, cont. | | Destination IP Addres | s | | | | | | |
| | | Destination IP A | ddress, continued | | | | | | | |
| | | Destination IP A | ddress, continued | | | | | | | |
| | | Destination IP A | ddress, continued | | | | | | | |
| | Destination IP, cont | | Application ID | | | | | | | |
| | App. ID, cont. | | User ID | | | | | | | |
| | User ID, cont. | Ac | cess Control Policy U | UID | | | | | | |

| Byte | 0 | 1 | 2 | 3 | | | | | | |
|------|--------------------|-------------------------------------------------------|------------------------------------|------------------------------------|--|--|--|--|--|--|
| Bit | 0 1 2 3 4 5 6 7 | 8 9 1 1 1 1 1 1 1 5 | 1 1 1 1 2 2 2 2 6 7 8 9 0 1 2 3 | 2 2 2 2 2 2 3 3 4 5 6 7 8 9 0 1 | | | | | | |
| | | Access Control Policy UUID, continued | | | | | | | | |
| | | Access Control Police | cy UUID, continued | | | | | | | |
| | | Access Control Police | cy UUID, continued | | | | | | | |
| URI | AC Pol UUID, cont. | Disposition | Retro. Disposition | Str. Block Type (0) | | | | | | |
| | String | String Block Type (0), continued String Block Length | | | | | | | | |
| | Strin | g Block Length, contin | nued | URI | | | | | | |
| | Source | e Port | Destinat | ion Port | | | | | | |
| | Source C | Country | Destination | n Country | | | | | | |
| | | Web Application ID | | | | | | | | |
| | | Client Application ID | | | | | | | | |
| | Action | Action Protocol Threat Score IOC Number | | | | | | | | |
| | IOC Number, cont. | | | | | | | | | |

Table B-12 Malware Event Data Block for 5.3 Fields

| Field | Data Type | Description |
|-------------------------------|-----------|---------------------------------------------------------------------------------------------------------------------------------------------------------------------------------|
| Malware Event Block Type | uint32 | Initiates a malware event data block. This value is always 35. |
| Malware Event Block Length | uint32 | Total number of bytes in the malware event data block, including eight bytes for the malware event block type and length fields, plus the number of bytes of data that follows. |
| Agent UUID | uint8[16] | The internal unique ID of the AMP for Endpoints agent reporting the malware event. |
| Cloud UUID | uint8[16] | The internal unique ID of the malware awareness network from which the malware event originated. |
| Malware Event Timestamp | uint32 | The malware event generation timestamp. |
| Event Type ID | uint32 | The internal ID of the malware event type. |
| Event Subtype ID | uint32 | The internal ID of the action that led to malware detection. |
| Detector ID | uint8 | The internal ID of the detection technology that detected the malware. |

Table B-12 Malware Event Data Block for 5.3 Fields (continued)

| Field | Data Type | Description | | |
|---------------------|-----------|--------------------------------------------------------------------------------------------------------------------------------------------------------------------------------------------------------|--|--|
| String Block Type | uint32 | Initiates a String data block containing the detection name. This value is always 0. | | |
| String Block Length | uint32 | The number of bytes included in the Detection Name String data block, including eight bytes for the block type and header fields plus the number of bytes in the Detection Name field. | | |
| Detection Name | string | The name of the detected or quarantined malware. | | |
| String Block Type | uint32 | Initiates a String data block containing the username. This value is always 0. | | |
| String Block Length | uint32 | The number of bytes included in the User String data block, including eight bytes for the block type and header fields plus the number of bytes in the User field. | | |
| User | string | The user of the computer where the Cisco Agent is installed and where the malware event occurred. Note that these users are not tied to user discovery. | | |
| String Block Type | uint32 | Initiates a String data block containing the file name. This value is always 0. | | |
| String Block Length | uint32 | The number of bytes included in the File Name String da block, including eight bytes for the block type and header fields plus the number of bytes in the File Name field. | | |
| File Name | string | The name of the detected or quarantined file. | | |
| String Block Type | uint32 | Initiates a String data block containing the file path. This value is always 0. | | |
| String Block Length | uint32 | The number of bytes included in the File Path String data block, including eight bytes for the block type and header fields plus the number of bytes in the File Path field. | | |
| File Path | string | The file path, not including the file name, of the detected or quarantined file. | | |
| String Block Type | uint32 | Initiates a String data block containing the file SHA hash. This value is always 0. | | |
| String Block Length | uint32 | The number of bytes included in the File SHA Hash Strin data block, including eight bytes for the block type and header fields plus the number of bytes in the File SHA Has field. | | |
| File SHA Hash | string | The rendered string of the SHA-256 hash value of the detected or quarantined file. | | |
| File Size | uint32 | The size in bytes of the detected or quarantined file. | | |
| File Type | uint8 | The file type of the detected or quarantined file. The meaning of this field is transmitted in the metadata with this event. See AMP for Endpoints File Type Metadata, page 3-39 for more information. | | |
| File Timestamp | uint32 | UNIX timestamp (seconds since 01/01/1970) of the creation of the detected or quarantined file. | | |

Table B-12 Malware Event Data Block for 5.3 Fields (continued)

| Field | Data Type | Description | | |
|-------------------------------|-----------|----------------------------------------------------------------------------------------------------------------------------------------------------------------------------------------------------|--|--|
| String Block Type | uint32 | Initiates a String data block containing the parent file name. This value is always 0. | | |
| String Block Length | uint32 | The number of bytes included in the Parent File Name String data block, including eight bytes for the block type and header fields plus the number of bytes in the Parent File Name field. | | |
| Parent File Name | string | The name of the file accessing the detected or quarantined file when detection occurred. | | |
| String Block Type | uint32 | Initiates a String data block containing the parent file SHA hash. This value is always 0. | | |
| String Block Length | uint32 | The number of bytes included in the Parent File SHA Hash String data block, including eight bytes for the block type and header fields plus the number of bytes in the Parent File SHA Hash field. | | |
| Parent File SHA Hash | string | The SHA-256 hash value of the parent file accessing the detected or quarantined file when detection occurred. | | |
| String Block Type | uint32 | Initiates a String data block containing the event description. This value is always 0. | | |
| String Block Length | uint32 | The number of bytes included in the Event Description String data block, including eight bytes for the block type and header fields plus the number of bytes in the Event Description field. | | |
| Event Description | string | The additional event information associated with the event type. | | |
| Device ID | uint32 | ID for the device that generated the event. | | |
| Connection Instance | uint16 | Snort instance on the device that generated the event. Used to link the event with a connection or IDS event. | | |
| Connection Counter | uint16 | Value used to distinguish between connection events that happen during the same second. | | |
| Connection Event Timestamp | uint32 | Timestamp of the connection event. | | |
| Direction | uint8 | Indicates whether the file was uploaded or downloaded. Can have the following values: 1 — Download 2 — Upload | | |
| | | Currently the value depends on the protocol (for example, if the connection is HTTP it is a download). | | |
| Source IP Address | uint8[16] | IPv4 or IPv6 address for the source of the connection. | | |
| Destination IP Address | uint8[16] | IPv4 or IPv6 address for the destination of the connection. | | |
| Application ID | uint32 | ID number that maps to the application using the file transfer. | | |

Table B-12 Malware Event Data Block for 5.3 Fields (continued)

| Field | Data Type | Description | | |
|-------------------------------|-----------|-------------------------------------------------------------------------------------------------------------------------------------------------------------------------------------------------------------------|--|--|
| User ID | uint32 | Identification number for the user logged into the destination host, as identified by the system. | | |
| Access Control Policy UUID | uint8[16] | Identification number that acts as a unique identifier for the access control policy that triggered the event. | | |
| Disposition | uint8 | The malware status of the file. Possible values include: | | |
| | | • 1 — CLEAN The file is clean and does not contain malware. | | |
| | | • 2 — UNKNOWN It is unknown whether the file contains malware. | | |
| | | • 3 — MALWARE The file contains malware. | | |
| | | UNAVAILABLE The software was unable to send a request to the Cisco cloud for a disposition, or the Cisco cloud services did not respond to the request. | | |
| | | • 5 — CUSTOM SIGNATURE The file matches a user-defined hash, and is treated in a fashion designated by the user. | | |
| Retrospective Disposition | uint8 | Disposition of the file if the disposition is updated. If the disposition is not updated, this field contains the same value as the Disposition field. The possible values are the same as the Disposition field. | | |
| String Block Type | uint32 | Initiates a String data block containing the URI. This value is always 0. | | |
| String Block Length | uint32 | The number of bytes included in the URI data block, including eight bytes for the block type and header fields plus the number of bytes in the URI field. | | |
| URI | string | URI of the connection. | | |
| Source Port | uint16 | Port number for the source of the connection. | | |
| Destination Port | uint16 | Port number for the destination of the connection. | | |
| Source Country | uint16 | Code for the country of the source host. | | |
| Destination Country | uint 16 | Code for the country of the destination host. | | |
| Web Application ID | uint32 | The internal identification number of the detected web application, if applicable. | | |
| Client Application ID | uint32 | The internal identification number of the detected client application, if applicable. | | |

Table B-12 Malware Event Data Block for 5.3 Fields (continued)

| Field | Data Type | Description | | |
|--------------|-----------|--------------------------------------------------------------------------------------------------------------|--|--|
| Action | uint8 | The action taken on the file based on the file type. Can have the following values: | | |
| | | • 1 — Detect | | |
| | | • 2 — Block | | |
| | | • 3 — Malware Cloud Lookup | | |
| | | • 4 — Malware Block | | |
| | | • 5 — Malware Allow List | | |
| Protocol | uint8 | IANA protocol number specified by the user. For example: | | |
| | | • 1 — ICMP | | |
| | | • 4 — IP | | |
| | | • 6 — TCP | | |
| | | • 17 — UDP | | |
| | | This is currently only TCP. | | |
| Threat Score | uint8 | A numeric value from 0 to 100 based on the potentially malicious behaviors observed during dynamic analysis. | | |
| IOC Number | uint16 | ID Number of the compromise associated with this event. | | |

Malware Event Data Block 5.3.1

The eStreamer service uses the malware event data block to store information on malware events. These events contain information on malware detected or quarantined within a cloud, the detection method, and hosts and users affected by the malware. The malware event data block has a block type of 44 in the series 2 group of blocks. It supersedes block 35. You request the event as part of the malware event record by setting the malware event flag—bit 30 in the request flags field—in the request message with an event version of 5 and an event code of 101.

| Byte | 0 1 2 3 | | | | |
|------|-----------------------------------------------------------|--|--|--|--|
| Bit | 0 1 2 3 4 5 6 7 8 9 1 1 1 1 1 1 1 1 1 1 1 1 1 2 2 2 2 2 2 | | | | |
| | Malware Event Block Type (44) | | | | |
| | Malware Event Block Length | | | | |
| | Agent UUID | | | | |
| | Agent UUID, continued | | | | |
| | Agent UUID, continued | | | | |
| | Agent UUID, continued | | | | |

| Byte | 0 | 1 | 2 | 3 |
|-------------------|-------------------------------|---------------------|-----------------------------------------------------------------------------------------------------|------------------------------------|
| Bit | 0 1 2 3 4 5 6 7 | 8 9 1 1 1 1 1 1 1 5 | 1 1 1 1 1 2 2 2 2 6 7 8 9 0 1 2 3 | 2 2 2 2 2 2 3 3 4 5 6 7 8 9 0 1 |
| | Cloud UUID | | | |
| | Cloud UUID, continued | | | |
| | Cloud UUID, continued | | | |
| | Cloud UUID, continued | | | |
| | Malware Event Timestamp | | | |
| | Event Type ID | | | |
| | Event Subtype ID | | | |
| Detection Name | Detector ID | | String Block Type (0) | |
| | String Block Type (0), cont. | String Block Length | | |
| | String Block Length, cont. | Detection Name | | |
| User | | String Bloc | ck Type (0) | |
| | String Block Length User | | | |
| | | | | |
| File Name | | String Bloc | ck Type (0) | |
| | String Block Length | | | |
| | File Name | | | |
| File Path | | String Bloc | ck Type (0) | |
| | String Block Length | | | |
| | File Path | | | |
| File SHA Hash | String Block Type (0) | | | |
| | String Block Length | | | |
| | File SHA Hash | | | |
| | File Size | | | |
| | File Type | | | |
| | File Timestamp | | | |

| Byte | 0 | 1 | 2 | 3 |
|-------------------------|-------------------------------------------|-----------------------|------------------------------------|------------------------------------|
| Bit | 0 1 2 3 4 5 6 7 | 8 9 1 1 1 1 1 1 1 1 5 | 1 1 1 1 2 2 2 2 6 7 8 9 0 1 2 3 | 2 2 2 2 2 2 3 3 4 5 6 7 8 9 0 1 |
| Parent File | String Block Type (0) | | | |
| Name | String Block Length | | | |
| | Parent File Name | | | |
| Parent File SHA Hash | String Block Type (0) | | | |
| SHA Hash | String Block Length | | | |
| | Parent File SHA Hash | | | |
| Event Description | | String Bloo | ck Type (0) | |
| Bescription | | String Blo | ock Length | |
| | Event Description | | | |
| | Device ID | | | |
| | Connection Instance Connection Counter | | | on Counter |
| | Connection Event Timestamp | | | |
| | Direction Source IP Address | | | |
| | Source IP Address, continued | | | |
| | | Source IP Add | ress, continued | |
| | Source IP Address, continued | | | |
| | Source IP, cont. Destination IP Address | | | s |
| | Destination IP Address, continued | | | |
| | Destination IP Address, continued | | | |
| | Destination IP Address, continued | | | |
| | Destination IP, cont Application ID | | | |
| | App. ID, cont. | | User ID | |
| | User ID, cont. Access Control Policy UUID | | | |

| Byte | 0 | 1 | 2 | 3 | | | | | | | |
|------|-------------------------------------------------------|------------------------|--------------------------------------|----------------------------------|--|--|--|--|--|--|--|
| Bit | 0 1 2 3 4 5 6 7 | 8 9 1 1 1 1 1 1 1 1 5 | 1 1 1 1 2 2 2 2 2 6 7 8 9 0 1 2 3 | 2 2 2 2 2 3 3 4 5 6 7 8 9 0 1 | | | | | | | |
| | Access Control Policy UUID, continued | | | | | | | | | | |
| | | Access Control Police | cy UUID, continued | | | | | | | | |
| | | Access Control Police | cy UUID, continued | | | | | | | | |
| URI | AC Pol UUID, cont. | Disposition | Retro. Disposition | Str. Block Type (0) | | | | | | | |
| | String Block Type (0), continued String Block Length | | | | | | | | | | |
| | Strin | g Block Length, contin | nued | URI | | | | | | | |
| | Source | e Port | Destinat | ion Port | | | | | | | |
| | Source (| Country | Destinatio | n Country | | | | | | | |
| | | Web Appl | ication ID | | | | | | | | |
| | | Client App | lication ID | | | | | | | | |
| | Action | Protocol | Threat Score | IOC Number | | | | | | | |
| | IOC Number, cont. Security Context | | | | | | | | | | |
| | Security Context, continued | | | | | | | | | | |
| | Security Context, continued | | | | | | | | | | |
| | | Security Conte | ext, continued | | | | | | | | |
| | Security Cont., cont. | | | | | | | | | | |

The following table describes the fields in the malware event data block.

Table B-13 Malware Event Data Block for 5.3.1 Fields

| Field | Data Type | Description | | | | |
|-------------------------------|-----------|---------------------------------------------------------------------------------------------------------------------------------------------------------------------------------|--|--|--|--|
| Malware Event Block Type | uint32 | Initiates a malware event data block. This value is always 44. | | | | |
| Malware Event Block Length | uint32 | Total number of bytes in the malware event data block, including eight bytes for the malware event block type and length fields, plus the number of bytes of data that follows. | | | | |
| Agent UUID | uint8[16] | The internal unique ID of the AMP for Endpoints agent reporting the malware event. | | | | |
| Cloud UUID | uint8[16] | The internal unique ID of the Cisco Advanced Malware Protection cloud from which the malware event originated. | | | | |

Table B-13 Malware Event Data Block for 5.3.1 Fields (continued)

| Field | Data Type | Description |
|----------------------------|-----------|----------------------------------------------------------------------------------------------------------------------------------------------------------------------------------------|
| Malware Event Timestamp | uint32 | The malware event generation timestamp. |
| Event Type ID | uint32 | The internal ID of the malware event type. |
| Event Subtype ID | uint32 | The internal ID of the action that led to malware detection. |
| Detector ID | uint8 | The internal ID of the detection technology that detected the malware. |
| String Block Type | uint32 | Initiates a String data block containing the detection name. This value is always 0. |
| String Block Length | uint32 | The number of bytes included in the Detection Name String data block, including eight bytes for the block type and header fields plus the number of bytes in the Detection Name field. |
| Detection Name | string | The name of the detected or quarantined malware. |
| String Block Type | uint32 | Initiates a String data block containing the username. This value is always 0. |
| String Block Length | uint32 | The number of bytes included in the User String data block, including eight bytes for the block type and header fields plus the number of bytes in the User field. |
| User | string | The user of the computer where the Cisco Agent is installed and where the malware event occurred. Note that these users are not tied to user discovery. |
| String Block Type | uint32 | Initiates a String data block containing the file name. This value is always 0. |
| String Block Length | uint32 | The number of bytes included in the File Name String data block, including eight bytes for the block type and header fields plus the number of bytes in the File Name field. |
| File Name | string | The name of the detected or quarantined file. |
| String Block Type | uint32 | Initiates a String data block containing the file path. This value is always 0. |
| String Block Length | uint32 | The number of bytes included in the File Path String data block, including eight bytes for the block type and header fields plus the number of bytes in the File Path field. |
| File Path | string | The file path, not including the file name, of the detected or quarantined file. |
| String Block Type | uint32 | Initiates a String data block containing the file SHA hash. This value is always 0. |
| String Block Length | uint32 | The number of bytes included in the File SHA Hash String data block, including eight bytes for the block type and header fields plus the number of bytes in the File SHA Hash field. |
| File SHA Hash | string | The rendered string of the SHA-256 hash value of the detected or quarantined file. |

Table B-13 Malware Event Data Block for 5.3.1 Fields (continued)

| Field | Data Type | Description | | | |
|-------------------------------|-----------|--------------------------------------------------------------------------------------------------------------------------------------------------------------------------------------------------------|--|--|--|
| File Size | uint32 | The size in bytes of the detected or quarantined file. | | | |
| File Type | uint8 | The file type of the detected or quarantined file. The meaning of this field is transmitted in the metadata with this event. See AMP for Endpoints File Type Metadata, page 3-39 for more information. | | | |
| File Timestamp | uint32 | UNIX timestamp (seconds since 01/01/1970) of the creation of the detected or quarantined file. | | | |
| String Block Type | uint32 | Initiates a String data block containing the parent file name. This value is always 0. | | | |
| String Block Length | uint32 | The number of bytes included in the Parent File Name String data block, including eight bytes for the block type and header fields plus the number of bytes in the Parent File Name field. | | | |
| Parent File Name | string | The name of the file accessing the detected or quarantined file when detection occurred. | | | |
| String Block Type | uint32 | Initiates a String data block containing the parent file SHA hash. This value is always 0. | | | |
| String Block Length | uint32 | The number of bytes included in the Parent File SHA Hash String data block, including eight bytes for the block type and header fields plus the number of bytes in the Parent File SHA Hash field. | | | |
| Parent File SHA Hash | string | The SHA-256 hash value of the parent file accessing the detected or quarantined file when detection occurred. | | | |
| String Block Type | uint32 | Initiates a String data block containing the event description. This value is always 0. | | | |
| String Block Length | uint32 | The number of bytes included in the Event Description String data block, including eight bytes for the block type and header fields plus the number of bytes in the Event Description field. | | | |
| Event Description | string | The additional event information associated with the event type. | | | |
| Device ID | uint32 | ID for the device that generated the event. | | | |
| Connection Instance | uint16 | Snort instance on the device that generated the event. Use to link the event with a connection or IDS event. | | | |
| Connection Counter | uint16 | Value used to distinguish between connection events that happen during the same second. | | | |
| Connection Event Timestamp | uint32 | Timestamp of the connection event. | | | |

Table B-13 Malware Event Data Block for 5.3.1 Fields (continued)

| Field | Data Type | Description |
|-------------------------------|-----------|-------------------------------------------------------------------------------------------------------------------------------------------------------------------------------------------------------------------|
| Direction | uint8 | Indicates whether the file was uploaded or downloaded. Can have the following values: |
| | | • 1 — Download |
| | | • 2 — Upload |
| | | Currently the value depends on the protocol (for example, if the connection is HTTP it is a download). |
| Source IP Address | uint8[16] | IPv4 or IPv6 address for the source of the connection. |
| Destination IP Address | uint8[16] | IPv4 or IPv6 address for the destination of the connection. |
| Application ID | uint32 | ID number that maps to the application using the file transfer. |
| User ID | uint32 | Identification number for the user logged into the destination host, as identified by the system. |
| Access Control Policy UUID | uint8[16] | Identification number that acts as a unique identifier for the access control policy that triggered the event. |
| Disposition | uint8 | The malware status of the file. Possible values include: |
| | | • 1 — CLEAN The file is clean and does not contain malware. |
| | | • 2 — UNKNOWN It is unknown whether the file contains malware. |
| | | • 3 — MALWARE The file contains malware. |
| | | • 4 — UNAVAILABLE The software was unable to send a request to the Cisco cloud for a disposition, or the Cisco cloud services did not respond to the request. |
| | | • 5 — CUSTOM SIGNATURE The file matches a user-defined hash, and is treated in a fashion designated by the user. |
| Retrospective Disposition | uint8 | Disposition of the file if the disposition is updated. If the disposition is not updated, this field contains the same value as the Disposition field. The possible values are the same as the Disposition field. |
| String Block Type | uint32 | Initiates a String data block containing the URI. This value is always 0. |
| String Block Length | uint32 | The number of bytes included in the URI data block, including eight bytes for the block type and header fields plus the number of bytes in the URI field. |
| URI | string | URI of the connection. |
| Source Port | uint16 | Port number for the source of the connection. |
| Destination Port | uint16 | Port number for the destination of the connection. |
| Source Country | uint16 | Code for the country of the source host. |
| Destination Country | uint 16 | Code for the country of the destination host. |

Table B-13 Malware Event Data Block for 5.3.1 Fields (continued)

| Field | Data Type | Description | | |
|-----------------------|-----------------------------------------------------------------------------------------------------------------------------------|--------------------------------------------------------------------------------------------------------------|--|--|
| Web Application ID | uint32 | The internal identification number of the detected web application, if applicable. | | |
| Client Application ID | uint32 | The internal identification number of the detected client application, if applicable. | | |
| Action | uint8 | The action taken on the file based on the file type. Can have the following values: | | |
| | | • 1 — Detect | | |
| | | • 2 — Block | | |
| | | • 3 — Malware Cloud Lookup | | |
| | | • 4 — Malware Block | | |
| | | • 5 — Malware Allow List | | |
| Protocol | uint8 | IANA protocol number specified by the user. For example: | | |
| | | • 1 — ICMP | | |
| | | • 4 — IP | | |
| | | • 6 — TCP | | |
| | | • 17 — UDP | | |
| | | This is currently only TCP. | | |
| Threat Score | uint8 | A numeric value from 0 to 100 based on the potentially malicious behaviors observed during dynamic analysis. | | |
| IOC Number | uint16 | ID number of the compromise associated with this event. | | |
| Security Context | rity Context uint8(16) ID number for the security context traffic passed through. Note that this field for ASA FirePOWER do mode. | | | |

Malware Event Data Block 5.4.x

The eStreamer service uses the malware event data block to store information on malware events. These events contain information on malware detected or quarantined within a cloud, the detection method, and hosts and users affected by the malware. The malware event data block has a block type of 47 in the series 2 group of blocks. It supersedes block 44 and is superseded by block . Fields for SSL and file archive support have been added.

You request the event as part of the malware event record by setting the malware event flag—bit 30 in the request flags field—in the request message with an event version of 6 and an event code of 101.

The following graphic shows the structure of the malware event data block:

| Byte | 0 | 1 | 3 | | | | | | | | |
|-------------------|---------------------------------------------------------------------------------------------|--------------|-----------------------|--|--|--|--|--|--|--|--|
| Bit | 0 1 2 3 4 5 6 7 8 9 1 1 1 1 1 1 1 1 1 1 1 1 1 1 1 1 2 3 4 5 6 7 8 9 0 1 2 3 4 5 6 7 8 9 0 1 | | | | | | | | | | |
| | Malware Event Block Type (47) | | | | | | | | | | |
| | Malware Event Block Length | | | | | | | | | | |
| | | Agent l | UUID | | | | | | | | |
| | | Agent UUID |), continued | | | | | | | | |
| | | Agent UUID |), continued | | | | | | | | |
| | | Agent UUID |), continued | | | | | | | | |
| | | Cloud | UUID | | | | | | | | |
| | | Cloud UUID |), continued | | | | | | | | |
| | | Cloud UUID |), continued | | | | | | | | |
| | | Cloud UUID |), continued | | | | | | | | |
| | | Malware Even | nt Timestamp | | | | | | | | |
| | | Event T | Type ID | | | | | | | | |
| Γ | | Event Sub | | | | | | | | | |
| Detection Name | Detector ID | | String Block Type (0) | | | | | | | | |
| | String Block Type (0), cont. | | String Block Length | | | | | | | | |
| | String Block Length, cont. | | Detection Name | | | | | | | | |
| User | | String Block | k Type (0) | | | | | | | | |
| | | String Bloo | ck Length | | | | | | | | |
| | | Use | r | | | | | | | | |
| File Name | | String Block | k Type (0) | | | | | | | | |
| | | String Bloo | ck Length | | | | | | | | |
| | | File Na | ame | | | | | | | | |

| Byte | 0 | 1 | 2 3 | | | | | | | | |
|-------------------------|-----------------------------------------------------------|------------------------------------------------------------|------------------------|--|--|--|--|--|--|--|--|
| Bit | 0 1 2 3 4 5 6 7 8 9 1 1 1 1 1 1 1 1 1 1 1 1 2 2 2 2 2 2 2 | | | | | | | | | | |
| File Path | String Block Type (0) | | | | | | | | | | |
| | | String Block Length | | | | | | | | | |
| | | File l | Path | | | | | | | | |
| File SHA Hash | | String Blo | ck Type (0) | | | | | | | | |
| 114011 | | String Blo | ock Length | | | | | | | | |
| | | File SH | A Hash | | | | | | | | |
| | | File | Size | | | | | | | | |
| | | File | Туре | | | | | | | | |
| | | File Tir | mestamp | | | | | | | | |
| Parent File Name | | String Blo | ck Type (0) | | | | | | | | |
| | | String Blo | ock Length | | | | | | | | |
| | | Parent Fi | le Name | | | | | | | | |
| Parent File SHA Hash | | String Blo | ck Type (0) | | | | | | | | |
| | | | ock Length | | | | | | | | |
| | | | SHA Hash | | | | | | | | |
| Event Description | | | ck Type (0) | | | | | | | | |
| | | | ock Length | | | | | | | | |
| | | | scription | | | | | | | | |
| | | | ice ID | | | | | | | | |
| | Connectio | on Instance | Connection Counter | | | | | | | | |
| | D' ' | Connection Ev | vent Timestamp | | | | | | | | |
| | Direction | Direction Source IP Address | | | | | | | | | |
| | | Source IP Address, continued | | | | | | | | | |
| | | Source IP Address, continued Source IP Address, continued | | | | | | | | | |
| | Source IP, cont. | | Destination IP Address | | | | | | | | |

| Byte | | 1 | | | | | | | | 2 | | | | | | | | 3 | | | | | | | | | | |
|------|----------------------------------------------------------|---------------------------------------------------|-------|-------|------|-----|------|-----|------|-------|------|------|--------|--------------------|------|----------|------------|------|------|------|--------|--------|--------|------------|----|------|-----|---|
| Bit | 0 1 2 | 3 | 7 | 8 | 9 | 10 | 1 | 1 2 | 1 3 | 1 4 | | 1 6 | 1 7 | 1 1 8 9 | , | 2 0 1 | 2 2 | 2 | 2 4 | 2 5 | 2 6 | 2 7 | 2 8 | 2 9 | 3 | 3 | | |
| | Destination IP Address, continued | | | | | | | | | | | | | | | | | | | | | | | | | | | |
| | | Destination IP Address, continued | | | | | | | | | | | | | | | | | | | | | | | | | | |
| | | Destination IP Address, continued | | | | | | | | | | | | | | | | | | | | | | | | | | |
| | Dest | tina co | | IP, | | | | | | | | | | | Ap | plic | ati | ion | ID | | | | | | | | | |
| | App |). II |), c | ont. | | | | | | | | | | | | Use | er | ID | | | | | | | | | | |
| | Use | r IE |), co | ont. | | | | | | | | A | cce | ess | Co | ontro | ol | Pol | су | UI | UIE |) | | | | | | |
| | | | | | | 1 | Acc | ces | ss C | Cont | rol | l Po | olic | y L | JU: | ID, | со | ntin | uec | i | | | | | | | | |
| | | | | | | 1 | Acc | ces | ss C | Cont | rol | l Po | olic | y L | JU | ID, | со | ntin | uec | l | | | | | | | | |
| | | | | | | 1 | Acc | ces | ss C | Cont | rol | l Po | olic | y L | JU | ID, | со | ntin | uec | i | | | | | | | | |
| URI | AC | Pol coi | | JID, | | |] | Di | ispo | siti | on | | | Retro. Disposition | | | | | | | S | tr. | Bl | ock | T | ype | (0) |) |
| | | | | St | rinş | g B | loc | k | Тур | pe (| 0), | co | ntir | nue | ed | | | | | | | S | | ing Len | | | | |
| | | | | S | trin | g I | Blo | ck | . Le | ngt | h, o | con | tin | uec | d | | | | | | | | | UR | I | , | | |
| | | | | So | urc | e P | ort | | | | | | | | | | | D | esti | na | tio | ı Po | ort | | | | | |
| | | | | Sour | ce (| Coi | ıntı | ry | | | | | | | | |] | Des | tina | atio | on (| Cou | ınt | ry | | | | |
| | | | | | | | | | | W | eb | Ap | pli | cati | ion | ID | | | | | | | | | | | | |
| | | | | | | | | | | Cli | ent | t A | ppl | ica | tio | n ID |) | | | | | | | | | | | |
| | | Act | ion | | | | | P | Prot | oco | 1 | | | | T | hrea | t S | Scoi | e | | | I | OC | CN | um | ıbeı | r | |
| | IOC N | lum | ber | , con | t. | | | | | | | | | S | Sec | urity | <i>y</i> (| Con | ext | | | | | | | | | |
| | | | | | | | | | Sec | curi | ty | Co | nte | xt, | co | ntin | ue | d | | | | | | | | | | |
| | Security Context, continued Security Context, continued | | | | | | | | | | | | | | | | | | | | | | | | | | | |
| | | | | | | | | | | | | | | | | | | | | | | | | | | | | |
| | Secu | Security Cont., SSL Certificate Fingerprint cont. | | | | | | | | | | | | | | | | | | | | | | | | | | |
| | | | | | | | SS | L | Cei | rtifi | cat | te F | ing | gerp | prii | nt, c | on | tinı | ied | | | | | | | | | |
| | | | | | | | SS | L | Cei | rtifi | cat | te F | ing | gerp | prii | nt, c | on | tinu | ied | | | | | | | | | |

| Byte | 0 | 1 2 | 3 | | | | | | | | | |
|--------------|--------------------------|-------------------------------------------------------|-----------------|--|--|--|--|--|--|--|--|--|
| Bit | 0 1 2 3 4 5 6 7 8 9 1 1 | 2 3 4 5 6 7 8 9 1 1 1 1 1 1 1 1 1 1 1 2 2 2 2 2 2 2 2 | | | | | | | | | | |
| | SSL Ce | rtificate Fingerprint, continued | | | | | | | | | | |
| | SSL Ce | rtificate Fingerprint, continued | | | | | | | | | | |
| | SSL Cert Fpt, cont. | SSL Actual Action | SSL Flow Status | | | | | | | | | |
| Archive SHA | SSL Flow Stat., cont. | String Block Type (0) | | | | | | | | | | |
| | Str. Blk Type, cont. | String Block Type (0) | | | | | | | | | | |
| | Str. Length, cont. | Archive SHA | | | | | | | | | | |
| Archive Name | | String Block Type (0) | | | | | | | | | | |
| | String Block Length | | | | | | | | | | | |
| | Archive Name | | | | | | | | | | | |
| | Archive Depth | | | | | | | | | | | |

The following table describes the fields in the malware event data block.

Table B-14 Malware Event Data Block for 5.4.x Fields

| Field | Data Type | Description |
|-------------------------------|--------------------------------------------------------------------------------------|---------------------------------------------------------------------------------------------------------------------------------------------------------------------------------|
| Malware Event Block Type | uint32 | Initiates a malware event data block. This value is always 47. |
| Malware Event Block Length | uint32 | Total number of bytes in the malware event data block, including eight bytes for the malware event block type and length fields, plus the number of bytes of data that follows. |
| Agent UUID | uint8[16] | The internal unique ID of the AMP for Endpoints agent reporting the malware event. |
| Cloud UUID | uint8[16] | The internal unique ID of the Cisco Advanced Malware Protection cloud from which the malware event originated. |
| Malware Event Timestamp | uint32 | The malware event generation timestamp. |
| Event Type ID | uint32 | The internal ID of the malware event type. |
| Event Subtype ID | uint32 | The internal ID of the action that led to malware detection. |
| Detector ID | uint8 | The internal ID of the detection technology that detected the malware. |
| String Block Type | Initiates a String data block containing the detection name. This value is always 0. | |

Table B-14 Malware Event Data Block for 5.4.x Fields (continued)

| Field | Data Type | Description | | | |
|---------------------|-----------|--------------------------------------------------------------------------------------------------------------------------------------------------------------------------------------------------------|--|--|--|
| String Block Length | uint32 | The number of bytes included in the Detection Name String data block, including eight bytes for the block type and header fields plus the number of bytes in the Detection Name field. | | | |
| Detection Name | string | The name of the detected or quarantined malware. | | | |
| String Block Type | uint32 | Initiates a String data block containing the username. This value is always 0. | | | |
| String Block Length | uint32 | The number of bytes included in the User String data block, including eight bytes for the block type and header fields plus the number of bytes in the User field. | | | |
| User | string | The user of the computer where the Cisco Agent is installed and where the malware event occurred. Note that these users are not tied to user discovery. | | | |
| String Block Type | uint32 | Initiates a String data block containing the file name. This value is always 0. | | | |
| String Block Length | uint32 | The number of bytes included in the File Name String data block, including eight bytes for the block type and header fields plus the number of bytes in the File Name field. | | | |
| File Name | string | The name of the detected or quarantined file. | | | |
| String Block Type | uint32 | Initiates a String data block containing the file path. This value is always 0. | | | |
| String Block Length | uint32 | The number of bytes included in the File Path String data block, including eight bytes for the block type and header fields plus the number of bytes in the File Path field. | | | |
| File Path | string | The file path, not including the file name, of the detected or quarantined file. | | | |
| String Block Type | uint32 | Initiates a String data block containing the file SHA hash. This value is always 0. | | | |
| String Block Length | uint32 | The number of bytes included in the File SHA Hash String data block, including eight bytes for the block type and header fields plus the number of bytes in the File SHA Hash field. | | | |
| File SHA Hash | string | The rendered string of the SHA-256 hash value of the detected or quarantined file. | | | |
| File Size | uint32 | The size in bytes of the detected or quarantined file. | | | |
| File Type | uint8 | The file type of the detected or quarantined file. The meaning of this field is transmitted in the metadata with this event. See AMP for Endpoints File Type Metadata, page 3-39 for more information. | | | |
| File Timestamp | uint32 | UNIX timestamp (seconds since 01/01/1970) of the creation of the detected or quarantined file. | | | |
| String Block Type | uint32 | Initiates a String data block containing the parent file name. This value is always 0. | | | |

Table B-14 Malware Event Data Block for 5.4.x Fields (continued)

| Field | Data Type | Description | | | |
|-------------------------------|-----------|----------------------------------------------------------------------------------------------------------------------------------------------------------------------------------------------------|--|--|--|
| String Block Length | uint32 | The number of bytes included in the Parent File Name String data block, including eight bytes for the block type and header fields plus the number of bytes in the Parent File Name field. | | | |
| Parent File Name | string | The name of the file accessing the detected or quarantined file when detection occurred. | | | |
| String Block Type | uint32 | Initiates a String data block containing the parent file SHA hash. This value is always 0. | | | |
| String Block Length | uint32 | The number of bytes included in the Parent File SHA Hash String data block, including eight bytes for the block type and header fields plus the number of bytes in the Parent File SHA Hash field. | | | |
| Parent File SHA Hash | string | The SHA-256 hash value of the parent file accessing the detected or quarantined file when detection occurred. | | | |
| String Block Type | uint32 | Initiates a String data block containing the event description. This value is always 0. | | | |
| String Block Length | uint32 | The number of bytes included in the Event Description String data block, including eight bytes for the block type and header fields plus the number of bytes in the Event Description field. | | | |
| Event Description | string | The additional event information associated with the event type. | | | |
| Device ID | uint32 | ID for the device that generated the event. | | | |
| Connection Instance | uint16 | Snort instance on the device that generated the event. Used to link the event with a connection or IDS event. | | | |
| Connection Counter | uint16 | Value used to distinguish between connection events that happen during the same second. | | | |
| Connection Event Timestamp | uint32 | Timestamp of the connection event. | | | |
| Direction | uint8 | Indicates whether the file was uploaded or downloaded. Can have the following values: | | | |
| | | • 1 — Download | | | |
| | | • 2 — Upload | | | |
| | | Currently the value depends on the protocol (for example, if the connection is HTTP it is a download). | | | |
| Source IP Address | uint8[16] | IPv4 or IPv6 address for the source of the connection. | | | |
| Destination IP Address | uint8[16] | IPv4 or IPv6 address for the destination of the connection. | | | |
| Application ID | uint32 | ID number that maps to the application using the file transfer. | | | |
| User ID | uint32 | Identification number for the user logged into the destination host, as identified by the system. | | | |

Table B-14 Malware Event Data Block for 5.4.x Fields (continued)

| Field | Data Type | Description | | |
|-------------------------------|-----------|-------------------------------------------------------------------------------------------------------------------------------------------------------------------------------------------------------------------|--|--|
| Access Control Policy UUID | uint8[16] | Identification number that acts as a unique identifier for the access control policy that triggered the event. | | |
| Disposition | uint8 | The malware status of the file. Possible values include: | | |
| | | • 1 — CLEAN The file is clean and does not contain malware. | | |
| | | • 2 — UNKNOWN It is unknown whether the file contains malware. | | |
| | | • 3 — MALWARE The file contains malware. | | |
| | | UNAVAILABLE The software was unable to send a request to the Cisco cloud for a disposition, or the Cisco cloud services did not respond to the request. | | |
| | | • 5 — CUSTOM SIGNATURE The file matches a user-defined hash, and is treated in a fashion designated by the user. | | |
| Retrospective Disposition | uint8 | Disposition of the file if the disposition is updated. If the disposition is not updated, this field contains the same value as the Disposition field. The possible values are the same as the Disposition field. | | |
| String Block Type | uint32 | Initiates a String data block containing the URI. This value is always 0. | | |
| String Block Length | uint32 | The number of bytes included in the URI data block, including eight bytes for the block type and header fields plus the number of bytes in the URI field. | | |
| URI | string | URI of the connection. | | |
| Source Port | uint16 | Port number for the source of the connection. | | |
| Destination Port | uint16 | Port number for the destination of the connection. | | |
| Source Country | uint16 | Code for the country of the source host. | | |
| Destination Country | uint 16 | Code for the country of the destination host. | | |
| Web Application ID | uint32 | The internal identification number of the detected web application, if applicable. | | |
| Client Application ID | uint32 | The internal identification number of the detected client application, if applicable. | | |

Table B-14 Malware Event Data Block for 5.4.x Fields (continued)

| Field | Data Type | Description | | | |
|--------------------------------|-----------|----------------------------------------------------------------------------------------------------------------------------------------------------------------------------------------|--|--|--|
| Action | uint8 | The action taken on the file based on the file type. Can have the following values: | | | |
| | | • 1 — Detect | | | |
| | | • 2 — Block | | | |
| | | • 3 — Malware Cloud Lookup | | | |
| | | • 4 — Malware Block | | | |
| | | • 5 — Malware Allow List | | | |
| | | • 6 — Cloud Lookup Timeout | | | |
| | | • 7 — Custom Detection | | | |
| | | 8 — Custom Detection Block | | | |
| | | • 9 — Archive Block (Depth Exceeded) | | | |
| | | • 10 — Archive Block (Encrypted) | | | |
| | | • 11 — Archive Block (Failed to Inspect) | | | |
| Protocol | uint8 | IANA protocol number specified by the user. For example: | | | |
| | | • 1 — ICMP | | | |
| | | • 4 — IP | | | |
| | | • 6 — TCP | | | |
| | | • 17 — UDP | | | |
| | | This is currently only TCP. | | | |
| Threat Score | uint8 | A numeric value from 0 to 100 based on the potentially malicious behaviors observed during dynamic analysis. | | | |
| IOC Number | uint16 | ID number of the compromise associated with this event. | | | |
| Security Context | uint8(16) | ID number for the security context (virtual firewall) that the traffic passed through. Note that the system only populates this field for ASA FirePOWER devices in multi-context mode. | | | |
| SSL Certificate Fingerprint | uint8[20] | SHA1 hash of the SSL Server certificate. | | | |

Table B-14 Malware Event Data Block for 5.4.x Fields (continued)

| Field | Data Type | Description |
|-------------------|-----------|--------------------------------------------------------------------------------------------------------------------------------------------------------------------------------------------|
| SSL Actual Action | uint16 | The action performed on the connection based on the SSL Rule. This may differ from the expected action, as the action as specified in the rule may be impossible. Possible values include: |
| | | • 0 — 'Unknown' |
| | | • 1 — 'Do Not Decrypt' |
| | | • 2 — 'Block' |
| | | • 3 — 'Block With Reset' |
| | | • 4 — 'Decrypt (Known Key)' |
| | | • 5 — 'Decrypt (Replace Key)' |
| | | • 6 — 'Decrypt (Resign)' |

Table B-14 Malware Event Data Block for 5.4.x Fields (continued)

| Field | Data Type | Description |
|-------------------|-----------|-----------------------------------------------------------------------------------|
| SSL Flow Status | uint16 | Status of the SSL Flow. These values describe the reason |
| | | behind the action taken or the error message seen. |
| | | Possible values include: |
| | | |
| | | 26 — 'Server Certificate Validation Unavailable' |
| | | • 27 — 'Server Certificate Validation Failure' |
| | | • 28 — 'Invalid Action' |
| String Block Type | uint32 | Initiates a String data block containing the Archive SHA. This value is always 0. |

Field **Data Type Description** String Block Length uint32 The number of bytes included in the Archive SHA String data block, including eight bytes for the block type and header fields plus the number of bytes in the intrusion policy name. Archive SHA string SHA1 hash of the parent archive in which the file is contained. String Block Type uint32 Initiates a String data block containing the Archive Name. This value is always 0. String Block Length uint32 The number of bytes included in the Archive Name String data block, including eight bytes for the block type and header fields plus the number of bytes in the intrusion policy name. Archive Name Name of the parent archive. string Archive Depth uint8 Number of layers in which the file is nested. For example, if a text file is in a zip archive, this has a value of 1.

Table B-14 Malware Event Data Block for 5.4.x Fields (continued)

Legacy Discovery Data Structures

- Legacy Discovery Event Header, page B-88
- Legacy Server Data Blocks, page B-90
- Legacy Client Application Data Blocks, page B-91
- Legacy Scan Result Data Blocks, page B-92
- Legacy Host Profile Data Blocks, page B-117
- Legacy OS Fingerprint Data Blocks, page B-124

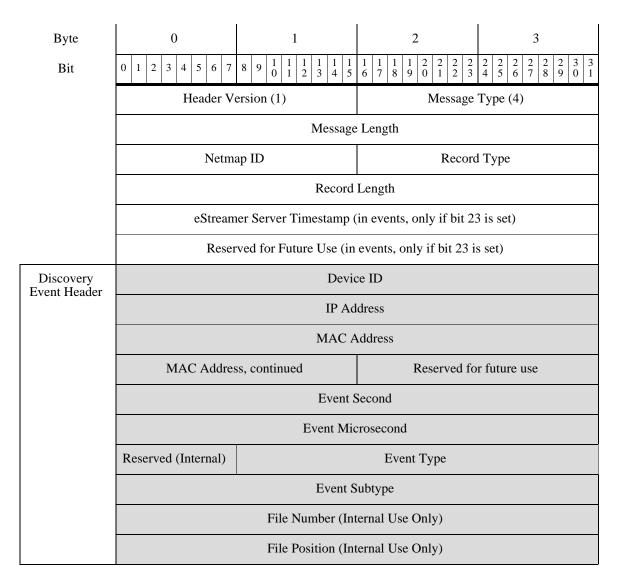
Legacy Discovery Event Header

Discovery Event Header 5.0 - 5.1.1.x

Discovery and connection event messages contain a discovery event header. It conveys the type and subtype of the event, the time the event occurred, the device on which the event occurred, and the structure of the event data in the message. This header is followed by the actual host discovery, user, or connection event data. The structures associated with the different event type/subtype values are described in Host Discovery Structures by Event Type, page 4-43.

The event type and event subtype fields of the discovery event header identify the structure of the transmitted event message. Once the structure of the event data block is determined, your program can parse the message appropriately.

The shaded rows in the following diagram illustrate the format of the discovery event header.



The following table describes the discovery event header.

Table B-15 Discovery Event Header Fields

| Field | Data Types | Description | |
|-------------------------|------------|--------------------------------------------------------------------------------------------------------------------------------------------------------------------------------------------------------------------|--|
| Device ID | uint32 | ID number of the device that generated the discovery event. You can obtain the metadata for the device by requesting Version 3 and 4 metadata. See Managed Device Record Metadata, page 3-34 for more information. | |
| IP Address | uint32 | P address of the host involved in the event. | |
| MAC Address | uint8[6] | AAC address of the host involved in the event. | |
| Reserved for future use | byte[2] | Two bytes of padding with values set to 0. | |
| Event Second | uint32 | UNIX timestamp (seconds since 01/01/1970) that the system generated the event. | |

Table B-15 Discovery Event Header Fields (continued)

| Field | Data Types | Description |
|----------------------|------------|---------------------------------------------------------------------------------------------------------------------------------------------------------------------------------------------------------------|
| Event Microsecond | uint32 | Microsecond (one millionth of a second) increment that the system generated the event. |
| Reserved (Internal) | byte | Internal data from Cisco and can be disregarded. |
| Event Type | uint32 | Event type (1000 for new events, 1001 for change events, 1002 for user input events, 1050 for full host profile). See Host Discovery Structures by Event Type, page 4-43 for a list of available event types. |
| Event Subtype | uint32 | Event subtype. See Host Discovery Structures by Event Type, page 4-43 for a list of available event subtypes. |
| File Number | byte[4] | Serial file number. This field is for Cisco internal use and can be disregarded. |
| File Position | byte[4] | Event's position in the serial file. This field is for Cisco internal use and can be disregarded. |

Legacy Server Data Blocks

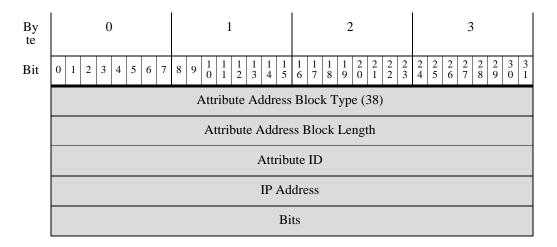
For more information, see the following sections:

• Attribute Address Data Block for 5.0 - 5.1.1.x, page B-90

Attribute Address Data Block for 5.0 - 5.1.1.x

The Attribute Address data block contains an attribute list item and is used within an Attribute Definition data block. It has a block type of 38.

The following diagram shows the basic structure of an Attribute Address data block:



The following table describes the fields of the Attribute Address data block.

Table B-16 Attribute Address Data Block Fields

| Field | Data Type | Description |
|--------------------------------------|-----------|--------------------------------------------------------------------------------------------------------------------------------------------------------------------------------------------------|
| Attribute Address Block Type | uint32 | Initiates an Attribute Address data block. This value is always 38. |
| Attribute Address Block Length | uint32 | Number of bytes in the Attribute Address data block, including eight bytes for the attribute address block type and length, plus the number of bytes in the attribute address data that follows. |
| Attribute ID | uint32 | Identification number of the affected attribute, if applicable. |
| IP Address | uint8[4] | IP address of the host, if the address was automatically assigned, in IP address octets. |
| Bits | uint32 | Contains the significant bits used to calculate the netmask if an IP address was automatically assigned. |

Legacy Client Application Data Blocks

For more information, see the following sections:

• User Client Application Data Block for 5.0 - 5.1, page B-91

User Client Application Data Block for 5.0 - 5.1

The User Client Application data block contains information about the source of the client application data, the identification number for the user who added the data, and the lists of IP address range data blocks. The User Client Application data block has a block type of 59.

The following diagram shows the basic structure of a User Client Application data block:

| Byte | 0 | 1 | 2 | 3 | | |
|---------------------------|-------------------------------------|-----------------------------------------|--------------------------------------|------------------------------------|--|--|
| Bit | 0 1 2 3 4 5 6 7 | 8 9 1 1 1 1 1 1 1 5 | 1 1 1 1 2 2 2 2 2 6 7 8 9 0 1 2 3 | 2 2 2 2 2 2 3 3 4 5 6 7 8 9 0 1 | | |
| | | User Client Application Block Type (59) | | | | |
| | | User Client Applica | ation Block Length | | | |
| IP Address Ranges | Generic List Block Type (31) | | | | | |
| Generic List Block Length | | | | | | |
| | IP Range Specification Data Blocks* | | | | | |
| | Application Protocol ID | | | | | |
| | Client Application ID | | | | | |

| Version | String Block Type (0) |
|---------|-----------------------|
| | String Block Length |
| | Version |

The following table describes the fields of the User Client Application data block.

Table B-17 User Client Application Data Block Fields

| Field | Number of Bytes | Description | |
|--------------------------------------------|--------------------|-----------------------------------------------------------------------------------------------------------------------------------------------------------------------------------------------------------------------------|--|
| User Client Application Block Type | uint32 | Initiates a User Client Application data block. This value is always. | |
| User Client Application Block Length | uint32 | Total number of bytes in the User Client Application data block, including eight bytes for the user client application block type and length fields, plus the number of bytes of user client application data that follows. | |
| Generic List Block Type | uint32 | Initiates a Generic List data block comprising IP Range Specification data blocks conveying IP address range data. This value is always 31. | |
| Generic List Block Length | uint32 | Number of bytes in the Generic List data block, including the list header and all encapsulated IP Range Specification data blocks. | |
| IP Range Specification Data Blocks * | variable | IP Range Specification data blocks containing information about the IP address ranges for the user input. See Table 4-58User Server Data Block Fields, page 4-101 for a description of this data block. | |
| Application Protocol ID | uint32 | The internal identification number for the application protocol, if applicable. | |
| Client Application ID | uint32 | The internal identification number of the detected client application, if applicable. | |
| String Block Type | uint32 | Initiates a String data block that contains the client application version. This value is always 0. | |
| String Block Length | uint32 | Number of bytes in the client application version String data block, including the string block type and length fields, plus the number of bytes in the version. | |
| Version | string | Client application version. | |

Legacy Scan Result Data Blocks

For more information, see the following sections:

- Scan Result Data Block 5.0 5.1.1.x, page B-93
- User Product Data Block for 5.0.x, page B-95
- User Information Data Block for 5.x, page B-115

Scan Result Data Block 5.0 - 5.1.1.x

The Scan Result data block describes a vulnerability and is used within Add Scan Result events (event type 1002, subtype 11). The Scan Result data block has a block type of 102.

The following diagram shows the format of a Scan Result data block:

| Byte | 0 1 | | 2 | 3 | |
|-----------------------|---------------------------------------------------------------------|-------------------|-----------------------------------------------------------------------------------------------|------------------------------------|------------------------------|
| Bit | 0 1 2 3 4 5 6 7 8 9 1 1 1 2 3 | 1 1 1 5 | 1 1 1 1 2 2 2 2 6 7 8 9 0 1 2 3 | 2 2 2 2 2 2 3 3 4 5 6 7 8 9 0 1 | |
| | Scan Re | | | | |
| | Scan F | Result I | Block Length | | |
| | | Use | r ID | | |
| | | Scan | Туре | | |
| | | IP Ad | ldress | | |
| | Port | | Proto | ocol | |
| | Flag | | List Block | Type (11) | Scan Vulnerability |
| | List Block Type (11) | List Block Length | | List | |
| Vulnerability List | List Block Length Scan Vulnerability Block Type (109) | | | | |
| 2350 | Scan Vulnerability Block Type (109) Scan Vulnerability Block Length | | | | |
| | Scan Vulnerability Block Length Vulnerability Data | | | | |
| | List Block Type (11) | | | | Generic Scan Results List |
| | List Block Length | | | | |
| Scan Results List | Generic Scan Results Block Type (108) | | | | |
| | Generic Scan Results Block Length | | | | |
| | Generic Scan Results | | | | |
| User Product List | Generic List Block Type (31) | | | | |
| 2 1 3 4 4 5 1 5 1 | Generic List Block Length | | | | |
| | User P | | | | |

The following table describes the fields of the Scan Result data block.

Table B-18 Scan Result Data Block Fields

| Field | Data Type | Description | | | |
|---------------------------------------|-----------|------------------------------------------------------------------------------------------------------------------------------------------------------------------------------------------------------------|--|--|--|
| Scan Result Block Type | uint32 | Initiates a Scan Result data block. This value is always 102. | | | |
| Scan Result Block Length | uint32 | Number of bytes in the Scan Vulnerability data block, including eight bytes for the scan vulnerability block type and length fields, plus the number of bytes of scan vulnerability data that follows. | | | |
| User ID | uint32 | Contains the user identification number for the user who imported the scan result or ran the scan that produced the scan result. | | | |
| Scan Type | uint32 | Indicates how the results were added to the system. | | | |
| IP Address | uint32 | IP address of the host affected by the vulnerabilities in the result, in IP address octets. | | | |
| Port | uint16 | Port used by the sub-server affected by the vulnerabilities in the results. | | | |
| Protocol | uint16 | IANA protocol number. For example: • 1 — ICMP • 4 — IP • 6 — TCP • 17 — UDP | | | |
| Flag | uint16 | Reserved | | | |
| List Block Type | uint32 | Initiates a List data block comprising Scan Vulnerability data blocks conveying transport Scan Vulnerability data. This value is always 11. | | | |
| List Block Length | uint32 | Number of bytes in the list. This number includes the eight bytes of the list block type and length fields, plus all encapsulated Scan Vulnerability data blocks. | | | |
| | | This field is followed by zero or more Scan Vulnerability data blocks. | | | |
| Scan Vulnerability Block Type | uint32 | Initiates a Scan Vulnerability data block describing a vulnerability detected during a scan. This value is always 109. | | | |
| Scan Vulnerability Block Length | uint32 | Number of bytes in the Scan Vulnerability data block, including eight bytes for the scan vulnerability block type and length fields, plus the number of bytes in the scan vulnerability data that follows. | | | |
| Vulnerability Data | string | Information relating to each vulnerability. | | | |
| List Block Type | uint32 | Initiates a List data block comprising Scan Vulnerability data blocks conveying transport Scan Vulnerability data. This value is always 11. | | | |
| List Block Length | uint32 | Number of bytes in the list. This number includes the eight bytes of list block type and length fields, plus all encapsulated Scan Vulnerability data blocks. | | | |
| | | This field is followed by zero or more Scan Vulnerability data blocks. | | | |
| Generic Scan Results Block Type | uint32 | Initiates a Generic Scan Results data block describing server and operating system data detected during a scan. This value is always 108. | | | |

Table B-18 Scan Result Data Block Fields (continued)

| Field | Data Type | Description |
|-----------------------------------------|-----------|---------------------------------------------------------------------------------------------------------------------------------------------------------------------------------------------------------|
| Generic Scan Results Block Length | uint32 | Number of bytes in the Generic Scan Results data block, including eight bytes for the generic scan results block type and length fields, plus the number of bytes in the scan result data that follows. |
| Generic Scan Results Data | string | Information relating to each scan result. |
| Generic List Block Type | uint32 | Initiates a Generic List data block comprising User Product data blocks conveying host input data from a third party application. This value is always 31. |
| Generic List Block Length | uint32 | Number of bytes in the Generic List data block, including the list header and all encapsulated User Product data blocks. |
| User Product Data Blocks * | variable | User Product data blocks containing host input data. See User Product Data Block 5.1+, page 4-167 for a description of this data block. |

User Product Data Block for 5.0.x

The User Product data block conveys host input data imported from a third party application, including third party application string mappings. This data block is used in Connection Statistics Data Block 6.0.x, page B-191 and User Server and Operating System Messages, page 4-56. The User Product data block has a block type of 65 for 4.10.x, and a block type of 118 for 5.0 - 5.0.x. The block types have the same structure.



An asterisk(*) next to a data block name in the following diagram indicates that multiple instances of the data block may occur.

The following diagram shows the format of the User Product data block:

| Byte | | 0 | | | 1 | | | | | 2 | | | | | | | 3 | | | | | | | | | | | | | |
|----------------------|---|-----------------------------------------|---|---|---|---|---|---|---|----|-----|-----|------|-----|------|--------|--------|--------|------|--------|-----|----|-----|-----|-----|-----|---|-----|-----|------------|
| Bit | 0 | 1 | 2 | 3 | 4 | 5 | 6 | 7 | 8 | 9 | 1 0 | 1 | 1 2 | 1 3 | 1 4 | 1 5 | 1 6 | 1 7 | 1 8 | 1 9 | 2 | 2 | 2 2 | 2 3 | 2 4 | 2 5 | 2 | 2 7 | 2 8 | 3 3 0 1 |
| | | User Product Data Block Type (65 118) | | | | | | | | | | | | | | | | | | | | | | | | | | | | |
| | | | | | | | | | | | | Us | er | Pro | odu | et l | Blo | ck | Le | eng | th | | | | | | | | | |
| | | Source ID | | | | | | | | | | | | | | | | | | | | | | | | | | | | |
| | | Source Type | | | | | | | | | | | | | | | | | | | | | | | | | | | | |
| IP Address Ranges | | Generic List Block Type (31) | | | | | | | | | | | | | | | | | | | | | | | | | | | | |
| Runges | | Generic List Block Length | | | | | | | | | | | | | | | | | | | | | | | | | | | | |
| | | | | | | | | | | ΙP | R | ang | ge S | Spe | ecif | ica | tio | n I | Data | a B | loc | ks | * | | | | | | | |

| Byte | 0 | 1 | 2 | 3 | | | | |
|--------------------------|-----------------|-----------------------|--------------------------------------|------------------------------------|--|--|--|--|
| Bit | 0 1 2 3 4 5 6 7 | 8 9 1 1 1 1 1 1 1 1 5 | 1 1 1 1 2 2 2 2 2 6 7 8 9 0 1 2 3 | 2 2 2 2 2 2 3 3 4 5 6 7 8 9 0 1 | | | | |
| | Po | ort | Prot | ocol | | | | |
| | | Drop User | r Product | | | | | |
| Custom Vendor String | | String Bloc | k Type (0) | | | | | |
| vendor string | | String Bloo | ck Length | | | | | |
| | | Custom Ven | dor String | | | | | |
| Custom Product String | | String Bloc | k Type (0) | | | | | |
| Troduct String | | String Bloo | ck Length | | | | | |
| | | Custom Prod | uct String | | | | | |
| Custom Version String | | String Bloc | k Type (0) | | | | | |
| Version sumg | | String Block Length | | | | | | |
| | | Custom Vers | ion String | | | | | |
| | | Softwa | are ID | | | | | |
| | | Serve | er ID | | | | | |
| | | Vendo | or ID | | | | | |
| | | Produ | ct ID | | | | | |
| Major Version String | | String Bloc | k Type (0) | | | | | |
| | | String Bloo | ck Length | | | | | |
| | | Major Versi | on String | | | | | |
| Minor Version String | | String Bloc | k Type (0) | | | | | |
| | | String Block Length | | | | | | |
| | | Minor Version String | | | | | | |
| Revision String | | String Block Type (0) | | | | | | |
| | | String Bloo | ck Length | | | | | |
| | | Revision | String | | | | | |

| Byte | 0 1 2 3 | | | | | |
|-----------------------|-----------------------------------------------------------|--|--|--|--|--|
| Bit | 0 1 2 3 4 5 6 7 8 9 1 1 1 1 1 1 1 1 1 1 1 1 1 1 2 2 2 2 2 | | | | | |
| To Major String | String Block Type (0) | | | | | |
| Sumg | String Block Length | | | | | |
| | To Major Version String | | | | | |
| To Minor String | String Block Type (0) | | | | | |
| String | String Block Length | | | | | |
| | To Minor Version String | | | | | |
| To Revision String | String Block Type (0) | | | | | |
| Sumg | String Block Length | | | | | |
| | To Revision String | | | | | |
| Build String | String Block Type (0) | | | | | |
| | String Block Length | | | | | |
| | Build String | | | | | |
| Patch String | String Block Type (0) | | | | | |
| | String Block Length | | | | | |
| | Patch String | | | | | |
| Extension String | String Block Type (0) | | | | | |
| 28 | String Block Length | | | | | |
| | Extension String | | | | | |
| OS UUID | Operating System UUID | | | | | |
| | Operating System UUID cont. | | | | | |
| | Operating System UUID cont. | | | | | |
| | Operating System UUID cont. | | | | | |
| List of Fixes | Generic List Block Type (31) | | | | | |
| | Generic List Block Length | | | | | |
| | Fix List Data Blocks* | | | | | |

The following table describes the components of the User Product data block.

Table B-19 User Product Data Block Fields for 4.10.x, 5.0-5.0.x

| Field | Data Type | Description | | | |
|--------------------------------------------|-----------|-----------------------------------------------------------------------------------------------------------------------------------------------------------------------------------------------------|--|--|--|
| User Product Data Block Type | uint32 | Initiates a User Product data block. This value is 65 for version 4.10.x and 118 for version 5.0 - 5.0.x. | | | |
| User Product Block Length | uint32 | Total number of bytes in the User Product data block, including eight bytes for the user product block type and length fields, plus the number of bytes in the user product data that follows. | | | |
| Source ID | uint32 | Identification number of the source that imported the data. | | | |
| Source Type | uint32 | The source type of the source that supplied the data. | | | |
| Generic List Block Type | uint32 | Initiates a Generic List data block comprising IP Range Specification data blocks conveying IP address range data. This value is always 31. | | | |
| Generic List Block Length | uint32 | Number of bytes in the Generic List data block, including the list header and all encapsulated IP Range Specification data blocks. | | | |
| IP Range Specification Data Blocks * | variable | IP Range Specification data blocks containing information about the IP address ranges for the user input. See IP Address Range Data Block for 5.2+, page 4-93 for a description of this data block. | | | |
| Port | uint16 | Port specified by the user. | | | |
| Protocol | uint16 | IANA protocol number specified by the user. For example: | | | |
| | | • 1 — ICMP | | | |
| | | • 4 — IP | | | |
| | | • 6 — TCP | | | |
| | | • 17 — UDP | | | |
| Drop User | uint32 | Indicates whether the user OS definition was deleted from the host: | | | |
| Product | | • 0 — No | | | |
| | | • 1 — Yes | | | |
| String Block Type | uint32 | Initiates a String data block containing the custom vendor name specified in the user input. This value is always 0. | | | |
| String Block Length | uint32 | Number of bytes in the custom vendor String data block, including eight bytes for the block type and length fields, plus the number of bytes in the vendor name. | | | |
| Custom Vendor Name | string | The custom vendor name specified in the user input. | | | |
| String Block Type | uint32 | Initiates a String data block containing the custom product name specified in the user input. This value is always 0. | | | |
| String Block Length | uint32 | Number of bytes in the custom product String data block, including eight bytes for the block type and length fields, plus the number of bytes in the product name. | | | |
| Custom Product Name | string | The custom product name specified in the user input. | | | |
| String Block Type | uint32 | Initiates a String data block containing the custom version specified in the user input. This value is always 0. | | | |

Table B-19 User Product Data Block Fields for 4.10.x, 5.0-5.0.x (continued)

| Field | Data Type | Description |
|------------------------|-----------|------------------------------------------------------------------------------------------------------------------------------------------------------------------------------------------------------------------|
| String Block Length | uint32 | Number of bytes in the custom version String data block, including eight bytes for the block type and length fields, plus the number of bytes in the version. |
| Custom Version | string | The custom version specified in the user input. |
| Software ID | uint32 | The identifier for a specific revision of a server or operating system in the Cisco database. |
| Server ID | uint32 | The Cisco application identifier for the application protocol on the host server specified in user input. |
| Vendor ID | uint32 | The identifier for the vendor of a third party operating system specified when the third party operating system is mapped to a Cisco 3D operating system definition. |
| Product ID | uint32 | The product identification string of a third party operating system string specified when the third party operating system string is mapped to a Cisco 3D operating system definition. |
| String Block Type | uint32 | Initiates a String data block containing the major version number of the Cisco 3D operating system definition that a third party operating system string in the user input is mapped to. This value is always 0. |
| String Block Length | uint32 | Number of bytes in the major String data block, including eight bytes for the block type and length fields, plus the number of bytes in the version. |
| Major Version | string | Major version of the Cisco 3D operating system definition that a third party operating system string is mapped to. |
| String Block Type | uint32 | Initiates a String data block containing the minor version number of the Cisco 3D operating system definition that a third party operating system string is mapped to. This value is always 0. |
| String Block Length | uint32 | Number of bytes in the minor String data block, including eight bytes for the block type and length fields, plus the number of bytes in the version. |
| Minor Version | string | Minor version number of the Cisco 3D operating system definition that a third party operating system string in the user input is mapped to. |
| String Block Type | uint32 | Initiates a String data block containing the revision number of the Cisco operating system definition that a third party operating system string in the user input is mapped to. This value is always 0. |
| String Block Length | uint32 | Number of bytes in the revision String data block, including eight bytes for the block type and length fields, plus the number of bytes in the revision number. |
| Revision | string | Revision number of the Cisco 3D operating system definition that a third party operating system string in the user input is mapped to. |
| String Block Type | uint32 | Initiates a String data block containing the last major version of the Cisco 3D operating system definition that a third party operating system string is mapped to. This value is always 0. |

Table B-19 User Product Data Block Fields for 4.10.x, 5.0-5.0.x (continued)

| Field | Data Type | Description | | |
|------------------------|-----------|------------------------------------------------------------------------------------------------------------------------------------------------------------------------------------------------|--|--|
| String Block Length | uint32 | Number of bytes in the To Major String data block, including eight bytes for the block type and length fields, plus the number of bytes in the version. | | |
| To Major | string | Last version number in a range of major version numbers of the Cisco 3D operating system definition that a third party operating system string in the user input is mapped to. | | |
| String Block Type | uint32 | Initiates a String data block containing the last minor version of the Cisco 3D operating system definition that a third party operating system string is mapped to. This value is always 0. | | |
| String Block Length | uint32 | Number of bytes in the To Minor String data block, including eight bytes for the block type and length fields, plus the number of bytes in the version. | | |
| To Minor | string | Last version number in a range of minor version numbers of the Cisco 3D operating system definition that a third party operating system string in the user input is mapped to. | | |
| String Block Type | uint32 | Initiates a String data block containing the Last revision number of the Cisco 3D operating system definition that a third party operating system string is mapped to. This value is always 0. | | |
| String Block Length | uint32 | Number of bytes in the To Revision String data block, including eight bytes for the block type and length fields, plus the number of bytes in the revision number. | | |
| To Revision | string | Last revision number in a range of revision numbers of the Cisco 3D operating system definitions that a third party operating system string in the user input is mapped to. | | |
| String Block Type | uint32 | Initiates a String data block containing the build number of the Cisco 3D operating system that the third party operating system string is mapped. This value is always 0. | | |
| String Block Length | uint32 | Number of bytes in the build String data block, including eight bytes for the block type and length fields, plus the number of bytes in the build number. | | |
| Build | string | Build number of the Cisco 3D operating system that the third party operating system string in the user input is mapped to. | | |
| String Block Type | uint32 | Initiates a String data block containing the patch number of the Cisco 3D operating system that the third party operating system string is mapped to. This value is always 0. | | |
| String Block Length | uint32 | Number of bytes in the patch String data block, including eight bytes for the block type and length fields, plus the number of bytes in the patch number. | | |
| Patch | string | Patch number of the Cisco 3D operating system that the third party operating system string in the user input is mapped to. | | |
| String Block Type | uint32 | Initiates a String data block containing the extension number of the Cisco 3D operating system that the third party operating system string is mapped. This value is always 0. | | |

| Field | Data Type | Description | | | | | |
|---------------------------------|-------------|------------------------------------------------------------------------------------------------------------------------------------------------------------------------------------------------------------|--|--|--|--|--|
| String Block Length | uint32 | Number of bytes in the extension String data block, including eight bytes for the block type and length fields, plus the number of bytes in the extension number. | | | | | |
| Extension | string | Extension number of the Cisco 3D operating system that the third party operating system string in the user input is mapped to. | | | | | |
| UUID | uint8 [x16] | Contains the unique identification number for the operating system. | | | | | |
| Generic List Block Type | uint32 | Initiates a Generic List data block comprising Fix List data blocks conveying user input data regarding what fixes have been applied to hosts in the specified IP address ranges. This value is always 31. | | | | | |
| Generic List Block Length | uint32 | Number of bytes in the Generic List data block, including the list header and all encapsulated Fix List data blocks. | | | | | |
| Fix List Data variable Blocks * | | Fix List data blocks containing information about fixes applied to the hosts. See Fix List Data Block, page 4-100 for a description of this data block. | | | | | |

Table B-19 User Product Data Block Fields for 4.10.x, 5.0-5.0.x (continued)

Legacy User Login Data Blocks

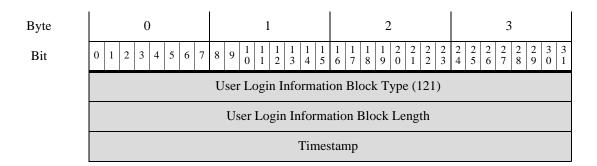
See the following sections for more information:

- User Login Information Data Block for 5.0 5.0.2, page B-101
- User Login Information Data Block 5.1-5.4.x, page B-103
- User Login Information Data Block 6.0.x, page B-105
- User Login Information Data Block 6.1.x, page B-108
- User Information Data Block for 5.x, page B-115

User Login Information Data Block for 5.0 - 5.0.2

The User Login Information data block is used in User Information Update messages and conveys changes in login information for a detected user. For more information, see User Information Update Message Block, page 4-61.

The User Login Information data block has a block type of 121 for version 5.0 - 5.0.2.



| Byte | 0 | 1 | 2 | 3 | | | | |
|--------------|-----------------------|---------------------|------------------------------------|------------------------------------|--|--|--|--|
| Bit | 0 1 2 3 4 5 6 7 | 8 9 1 1 1 1 1 1 1 5 | 1 1 1 1 2 2 2 2 6 7 8 9 0 1 2 3 | 2 2 2 2 2 2 3 3 4 5 6 7 8 9 0 1 | | | | |
| | | IP Ad | dress | | | | | |
| User Name | | String Bloc | k Type (0) | | | | | |
| T varie | | String Block Length | | | | | | |
| | User Name | | | | | | | |
| | | User ID | | | | | | |
| | | Application ID | | | | | | |
| Email | String Block Type (0) | | | | | | | |
| | String Block Length | | | | | | | |
| | | Ema | il | | | | | |

The following table describes the components of the User Login Information data block.

Table B-20 User Login Information Data Block Fields 5.0 - 5.0.2

| Field | Data Type | Description | | |
|-------------------------------------------|-----------|------------------------------------------------------------------------------------------------------------------------------------------------------------------------------------------------------------------------------|--|--|
| User Login Information Block Type | uint32 | Initiates a User Login Information data block. This value is 121 for version 5.0 - 5.0.2. | | |
| User Login Information Block Length | uint32 | Total number of bytes in the User Login Information data block, including eight bytes for the user login information block type and length fields, plus the number of bytes in the user login information data that follows. | | |
| Timestamp | uint32 | Timestamp of the event. | | |
| IP Address | uint8[4] | IP address from the host where the user was detected logging in, in IP address octets. | | |
| String Block Type | uint32 | Initiates a String data block containing the username for the user. This value is always 0. | | |
| String Block Length | uint32 | Number of bytes in the username String data block, including eight bytes for the block type and length fields, plus the number of bytes in the username. | | |
| Username | string | The user name for the user. | | |
| User ID | uint32 | Identification number of the user. | | |
| Application ID | uint32 | The application ID for the application protocol used in the connection that the login information was derived from. | | |
| String Block Type | uint32 | Initiates a String data block containing the email address for the user. This value is always 0. | | |

Table B-20 User Login Information Data Block Fields 5.0 - 5.0.2 (continued)

| Field | Data Type | Description |
|------------------------|-----------|--------------------------------------------------------------------------------------------------------------------------------------------------------------------|
| String Block Length | uint32 | Number of bytes in the email address String data block, including eight bytes for the block type and length fields, plus the number of bytes in the email address. |
| Email | string | The email address for the user. |

User Login Information Data Block 5.1-5.4.x

The User Login Information data block is used in User Information Update messages and conveys changes in login information for a detected user. For more information, see User Account Update Message Data Block, page 4-175.

The User Login Information data block has a block type of 73 for version 4.7 - 4.10.x, a block type of 121 in the series 1 group of blocks for version 5.0 - 5.0.2, and a block type of 127 in the series 1 group of blocks for version 5.1-5.4.x.

| Byte | 0 | 1 | 2 | 3 |
|--------------|---------------------|----------------------|--------------------------------------|------------------------------------|
| Bit | 0 1 2 3 4 5 6 7 | 8 9 1 1 1 1 1 1 1 5 | 1 1 1 1 2 2 2 2 2 6 7 8 9 0 1 2 3 | 2 2 2 2 2 2 3 3 4 5 6 7 8 9 0 1 |
| | | User Login Informati | on Block Type (127) | |
| | | User Login Informa | ation Block Length | |
| | | Times | stamp | |
| | | IPv4 A | ddress | |
| User Name | | String Bloc | k Type (0) | |
| Tvarice | String Block Length | | | |
| | | User N | lame | |
| | | User | r ID | |
| | | Applica | tion ID | |
| Email | | String Bloc | k Type (0) | |
| | String Block Length | | | |
| | Email | | | |
| | | IPv6 A | ddress | |
| | | IPv6 Addres | s, continued | |
| | | IPv6 Addres | s, continued | |

| Byte | 0 | 1 | 2 | 3 |
|-------------|------------------------------|---------------------|-----------------------------------------------------------------------------------------------------|------------------------------------|
| Bit | 0 1 2 3 4 5 6 7 | 8 9 1 1 1 1 1 1 1 5 | 1 1 1 1 1 2 2 2 2 6 7 8 9 0 1 2 3 | 2 2 2 2 2 2 3 3 4 5 6 7 8 9 0 1 |
| | | IPv6 Addres | s, continued | |
| Reported By | Login Type | | String Block Type (0) | |
| | String Block Type (0), cont. | | String Block Length | |
| | String Block Length | | Reported By | |

The following table describes the components of the User Login Information data block.

Table B-21 User Login Information Data Block Fields

| Field | Data Type | Description |
|-------------------------------------------|-----------|------------------------------------------------------------------------------------------------------------------------------------------------------------------------------------------------------------------------------|
| User Login Information Block Type | uint32 | Initiates a User Login Information data block. This value is 127 for version 5.1+. |
| User Login Information Block Length | uint32 | Total number of bytes in the User Login Information data block, including eight bytes for the user login information block type and length fields, plus the number of bytes in the user login information data that follows. |
| Timestamp | uint32 | Timestamp of the event. |
| IPv4 Address | uint32 | This field is reserved but no longer populated. The IPv4 address is stored in the IPv6 Address field. See IP Addresses, page 1-5 for more information. |
| String Block Type | uint32 | Initiates a String data block containing the username for the user. This value is always 0. |
| String Block Length | uint32 | Number of bytes in the username String data block, including eight bytes for the block type and length fields, plus the number of bytes in the username. |
| Username | string | The user name for the user. |
| User ID | uint32 | Identification number of the user. |
| Application ID | uint32 | The application ID for the application protocol used in the connection that the login information was derived from. |
| String Block Type | uint32 | Initiates a String data block containing the email address for the user. This value is always 0. |
| String Block Length | uint32 | Number of bytes in the email address String data block, including eight bytes for the block type and length fields, plus the number of bytes in the email address. |
| Email | string | The email address for the user. |
| IPv6 Address | uint8[16] | IPv6 address from the host where the user was detected logging in, in IP address octets. |

| Field | Data Type | Description |
|---------------------|-----------|----------------------------------------------------------------------------------------------------------------------------------------------------------------------|
| Login Type | uint8 | The type of user login detected. |
| String Block Type | uint32 | Initiates a String data block containing the Reported By value. This value is always 0. |
| String Block Length | uint32 | Number of bytes in the Reported By String data block, including eight bytes for the block type and length fields, plus the number of bytes in the Reported By field. |
| Reported By | string | The name of the Active Directory server reporting a login. |

User Login Information Data Block 6.0.x

The User Login Information data block is used in User Information Update messages and conveys changes in login information for a detected user. For more information, see User Account Update Message Data Block, page 4-175.

he User Login Information data block has a block type of 159 for version 6.0.x. It has new ISE integration endpoint profile, Security Intelligence fields.

The User Login Information data block has a block type of 73 for version 4.7 - 4.10.x, a block type of 121 in the series 1 group of blocks for version 5.0 - 5.0.2, and a block type of 127 in the series 1 group of blocks for version 5.1+. See User Login Information Data Block 5.1-5.4.x, page B-103 for more information.

| Byte | 0 1 | 2 | 3 |
|--------------|-------------------------------|--------------------------------------------|------------------------------------|
| Bit | 0 1 2 3 4 5 6 7 8 9 1 1 1 1 3 | 1 1 1 1 1 1 2 2 2 2 4 5 6 7 8 9 0 1 2 3 | 2 2 2 2 2 2 3 3 4 5 6 7 8 9 0 1 |
| | User Login Infor | mation Block Type (159) | |
| | User Login Inf | ormation Block Length | |
| | Т | imestamp | |
| | IP | v4 Address | |
| User Name | String | Block Type (0) | |
| Tame | String | Block Length | |
| | Us | ser Name | |
| Domain | String | Block Type (0) | |
| | String | Block Length | |
| | 1 | Oomain | |
| | | User ID | |

| Byte | 0 | 1 | 2 | 3 |
|-------------|----------------------------------|---------------------|-----------------------------------------------------------------------------------------------------|------------------------------------|
| Bit | 0 1 2 3 4 5 6 7 | 8 9 1 1 1 1 1 1 1 5 | 1 1 1 1 2 2 2 2 2 6 7 8 9 0 1 2 3 | 2 2 2 2 2 2 3 3 4 5 6 7 8 9 0 1 |
| | | Reali | n ID | |
| | | Endpoint 1 | Profile ID | |
| | | Security (| Group ID | |
| | | Prote | ocol | |
| Email | | String Bloc | k Type (0) | |
| | | String Blo | ck Length | |
| | | Ema | ıil | |
| | IPv6 Address | | | |
| | | IPv6 Addres | s, continued | |
| | | IPv6 Addres | s, continued | |
| | IPv6 Address, continued | | | |
| | Location IPv6 Address | | | |
| | Location IPv6 Address, continued | | | |
| | Location IPv6 Address, continued | | | |
| | Location IPv6 Address, continued | | | |
| Reported By | Login Type | Auth. Type | String Bloo | ck Type (0) |
| | String Block T | Type (0), cont. | String Blo | ock Length |
| | String Block I | Length, cont. | Report | ed By |

The following table describes the components of the User Login Information data block.

Table B-22 User Login Information Data Block Fields

| Field | Data Type | Description |
|-------------------------------------------|-----------|------------------------------------------------------------------------------------------------------------------------------------------------------------------------------------------------------------------------------|
| User Login Information Block Type | uint32 | Initiates a User Login Information data block. This value is 159 for version 6.0.x. |
| User Login Information Block Length | uint32 | Total number of bytes in the User Login Information data block, including eight bytes for the user login information block type and length fields, plus the number of bytes in the user login information data that follows. |
| Timestamp | uint32 | Timestamp of the event. |

Table B-22 User Login Information Data Block Fields (continued)

| Field | Data Type | Description | |
|-----------------------------|-----------|----------------------------------------------------------------------------------------------------------------------------------------------------------------------------------------------------------------------------------------------------------------------------------------------|--|
| IPv4 Address | uint32 | This field is reserved but no longer populated. The IPv4 address is stored in the IPv6 Address field. See IP Addresses, page 1-5 for more information. | |
| String Block Type | uint32 | Initiates a String data block containing the username for the user. This value is always 0. | |
| String Block Length | uint32 | Number of bytes in the username String data block, including eight bytes for the block type and length fields, plus the number of bytes in the username. | |
| Username | string | The user name for the user. | |
| String Block Type | uint32 | Initiates a String data block containing the domain. This value is always 0. | |
| String Block Length | uint32 | Number of bytes in the username String data block, including eight bytes for the block type and length fields, plus the number of bytes in the domain. | |
| Domain | string | Domain in which the user logged in. | |
| User ID | uint32 | Identification number of the user. | |
| Realm ID | uint32 | Integer ID which corresponds to an identity realm. | |
| Endpoint Profile ID | uint32 | ID number of the type of device used by the connection endpoint. This is unique for each DC and resolved in metadata. | |
| Security Group ID | uint32 | ID number of the network traffic group. | |
| Protocol String Block Type | uint32 | Protocol used to detect or report the user. Possible values are: • 165 - FTP • 426 - SIP • 547 - AOL Instant Messenger • 683 - IMAP • 710 - LDAP • 767 - NTP • 773 - Oracle Database • 788 - POP3 • 1755 - MDNS Initiates a String data block containing the email address for the | |
| | : | user. This value is always 0. | |
| String Block Length | uint32 | Number of bytes in the email address String data block, including eight bytes for the block type and length fields, plus the number of bytes in the email address. | |
| Email | string | The email address for the user. | |
| IPv6 Address | uint8[16] | IPv6 address from the host where the user was detected logging in, in IP address octets. | |
| Location IPv6 Address | uint8[16] | Most recent IP address on which the user logged in. Can be either an IPv4 or IPv6 address. | |

Table B-22 User Login Information Data Block Fields (continued)

| Field | Data Type | Description |
|---------------------|-----------|----------------------------------------------------------------------------------------------------------------------------------------------------------------------|
| Login Type | uint8 | The type of user login detected. |
| Authentication Type | uint8 | Type of authentication used by the user. Values may be: |
| | | • 0 - no authorization required |
| | | • 1 - passive authentication, AD agent, or ISE session |
| | | • 2 - captive portal successful authentication |
| | | • 3 - captive portal guest authentication |
| | | • 4 - captive portal failed authentication |
| String Block Type | uint32 | Initiates a String data block containing the Reported By value. This value is always 0. |
| String Block Length | uint32 | Number of bytes in the Reported By String data block, including eight bytes for the block type and length fields, plus the number of bytes in the Reported By field. |
| Reported By | string | The name of the Active Directory server reporting a login. |

User Login Information Data Block 6.1.x

The User Login Information data block has a block type of 165 in the series 1 group of blocks for version 6.1+. It has new port and tunneling fields. It supersedes block type 159. See User Login Information Data Block 6.0.x, page B-105 for more information. It is superseded by block type 167.

| Byte | 0 1 2 3 |
|--------------|-----------------------------------------------------------|
| Bit | 0 1 2 3 4 5 6 7 8 9 1 1 1 1 1 1 1 1 1 1 1 1 1 2 2 2 2 2 2 |
| | User Login Information Block Type (165) |
| | User Login Information Block Length |
| | Timestamp |
| | IPv4 Address |
| User Name | String Block Type (0) |
| Trume | String Block Length |
| | User Name |
| Domain | String Block Type (0) |
| | String Block Length |
| | Domain |

| Byte | 0 | 1 | 2 | 3 |
|-------------|----------------------------------|---------------------|-----------------------------------------------------------------------------------------------------|----------------------------------|
| Bit | 0 1 2 3 4 5 6 7 | 8 9 1 1 1 1 1 1 1 5 | 1 1 1 1 2 2 2 2 2 6 7 8 9 0 1 2 3 | 2 2 2 2 2 3 3 4 5 6 7 8 9 0 1 |
| | | Use | r ID | |
| | | Real | m ID | |
| | | Endpoint | Profile ID | |
| | | Security (| Group ID | |
| | | Prot | ocol | |
| | Po | ort | Range | e Start |
| | Start | Port | End | Port |
| Email | String Block Type (0) | | | |
| | String Block Length | | | |
| | Email | | | |
| | | IPv6 A | ddress | |
| | | IPv6 Addres | s, continued | |
| | | IPv6 Addres | s, continued | |
| | IPv6 Address, continued | | | |
| | Location IPv6 Address | | | |
| | Location IPv6 Address, continued | | | |
| | Location IPv6 Address, continued | | | |
| | Location IPv6 Address, continued | | | |
| Reported By | Login Type | Auth. Type | String Bloo | ck Type (0) |
| | String Block 7 | Гуре (0), cont. | String Blo | ock Length |
| | String Block | Length, cont. | Reporte | ed By |

The following table describes the components of the User Login Information data block.

Table B-23 User Login Information Data Block Fields

| Field | Data Type | Description |
|-------------------------------------------|-----------|------------------------------------------------------------------------------------------------------------------------------------------------------------------------------------------------------------------------------|
| User Login Information Block Type | uint32 | Initiates a User Login Information data block. This value is 165 for version 6.1+. |
| User Login Information Block Length | uint32 | Total number of bytes in the User Login Information data block, including eight bytes for the user login information block type and length fields, plus the number of bytes in the user login information data that follows. |
| Timestamp | uint32 | Timestamp of the event. |
| IPv4 Address | uint32 | This field is reserved but no longer populated. The IPv4 address is stored in the IPv6 Address field. See IP Addresses, page 1-5 for more information. |
| String Block Type | uint32 | Initiates a String data block containing the username for the user. This value is always 0. |
| String Block Length | uint32 | Number of bytes in the username String data block, including eight bytes for the block type and length fields, plus the number of bytes in the username. |
| Username | string | The user name for the user. |
| String Block Type | uint32 | Initiates a String data block containing the domain. This value is always 0. |
| String Block Length | uint32 | Number of bytes in the username String data block, including eight bytes for the block type and length fields, plus the number of bytes in the domain. |
| Domain | string | Domain in which the user logged in. |
| User ID | uint32 | Identification number of the user. |
| Realm ID | uint32 | Integer ID which corresponds to an identity realm. |
| Endpoint Profile ID | uint32 | ID number of the type of device used by the connection endpoint. This is unique for each DC and resolved in metadata. |
| Security Group ID | uint32 | ID number of the network traffic group. |
| Protocol | uint32 | Protocol used to detect or report the user. Possible values are: • 165 - FTP • 426 - SIP • 547 - AOL Instant Messenger • 683 - IMAP • 710 - LDAP • 767 - NTP • 773 - Oracle Database • 788 - POP3 • 1755 - MDNS |
| Port | uint16 | The port number on which the user was detected. |
| roit | umino | The port number on which the user was detected. |

Table B-23 User Login Information Data Block Fields (continued)

| Field | Data Type | Description | |
|--------------------------|-----------|----------------------------------------------------------------------------------------------------------------------------------------------------------------------|--|
| Range Start | uint16 | The start port in the port range used by the TS Agent. | |
| Start Port | uint16 | The start port in the range the TS Agent assigned to the individual user. | |
| End Port | uint16 | The end port in the range the TS Agent assigned to the individual user. | |
| String Block Type | uint32 | Initiates a String data block containing the email address for the user. This value is always 0. | |
| String Block Length | uint32 | Number of bytes in the email address String data block, including eight bytes for the block type and length fields, plus the number of bytes in the email address. | |
| Email | string | The email address for the user. | |
| IPv6 Address | uint8[16] | IPv6 address from the host where the user was detected logging in, in IP address octets. | |
| Location IPv6 Address | uint8[16] | Most recent IP address on which the user logged in. Can be either an IPv4 or IPv6 address. | |
| Login Type | uint8 | The type of user login detected. | |
| Authentication Type | uint8 | Type of authentication used by the user. Values may be: | |
| | | • 0 - no authorization required | |
| | | • 1 - passive authentication, AD agent, or ISE session | |
| | | • 2 - captive portal successful authentication | |
| | | • 3 - captive portal guest authentication | |
| | | • 4 - captive portal failed authentication | |
| String Block Type | uint32 | Initiates a String data block containing the Reported By value. This value is always 0. | |
| String Block Length | uint32 | Number of bytes in the Reported By String data block, including eight bytes for the block type and length fields, plus the number of bytes in the Reported By field. | |
| Reported By | string | The name of the Active Directory server reporting a login. | |

User Login Information Data Block 6.1.x

The User Login Information data block is used in User Information Update messages and conveys changes in login information for a detected user. For more information, see User Information Update Message Block, page 4-61.

The User Login Information data block has a block type of 165 in the series 1 group of blocks for version 6.1x. It has new port and tunneling fields. It supersedes block type 159. It is superseded by block type 167. See User Login Information Data Block 6.0.x, page B-105 for more information.

The graphic below shows the format of the User Login Information data block:

| Byte | 0 1 | 2 3 | | | |
|--------------|-----------------------------------------------------------|----------------|--|--|--|
| Bit | 0 1 2 3 4 5 6 7 8 9 1 1 1 1 1 1 1 1 1 1 1 1 2 2 2 2 2 2 2 | | | | |
| | User Login Information Block Type (165) | | | | |
| | User Login Information Block Length | | | | |
| | Time | estamp | | | |
| | IPv4 | Address | | | |
| User Name | String Blo | ock Type (0) | | | |
| | String Bl | ock Length | | | |
| | User l | Name | | | |
| Domain | String Blo | ock Type (0) | | | |
| | String Bl | ock Length | | | |
| | Don | nain | | | |
| | User ID | | | | |
| | Rea | lm ID | | | |
| | Endpoint Profile ID Security Group ID Protocol | | | | |
| | | | | | |
| | | | | | |
| | Port | Range Start | | | |
| | Start Port | End Port | | | |
| Email | String Blo | ock Type (0) | | | |
| | String Bl | ock Length | | | |
| | Em | nail | | | |
| | IPv6 | Address | | | |
| | IPv6 Addre | ess, continued | | | |
| | IPv6 Address, continued | | | | |
| | IPv6 Address, continued | | | | |
| | Location I | Pv6 Address | | | |

| Byte | 0 | 1 | 2 | 3 |
|-------------|--------------------------------------------------|---------------------|-----------------------------------------------------------------------------------------------------|------------------------------------|
| Bit | 0 1 2 3 4 5 6 7 | 8 9 1 1 1 1 1 1 1 5 | 1 1 1 1 1 2 2 2 2 6 7 8 9 0 1 2 3 | 2 2 2 2 2 2 3 3 4 5 6 7 8 9 0 1 |
| | | Location IPv6 Ac | ldress, continued | |
| | | Location IPv6 Ac | ddress, continued | |
| | | Location IPv6 Ac | ldress, continued | |
| Reported By | Login Type | Auth. Type | String Bloc | k Type (0) |
| | String Block Type (0), cont. String Block Length | | | ck Length |
| | String Block Length, cont. Reported By | | | ed By |
| Domain | String Block Type (0) | | | |
| | String Block Length | | | |
| | Description | | | |

The following table describes the components of the User Login Information data block.

Table B-24 User Login Information Data Block Fields

| Field | Data Type | Description |
|-------------------------------------------|-----------|------------------------------------------------------------------------------------------------------------------------------------------------------------------------------------------------------------------------------|
| User Login Information Block Type | uint32 | Initiates a User Login Information data block. This value is 165 for version 6.2+. |
| User Login Information Block Length | uint32 | Total number of bytes in the User Login Information data block, including eight bytes for the user login information block type and length fields, plus the number of bytes in the user login information data that follows. |
| Timestamp | uint32 | Timestamp of the event. |
| IPv4 Address | uint32 | This field is reserved but no longer populated. The IPv4 address is stored in the IPv6 Address field. See IP Addresses, page 1-5 for more information. |
| String Block Type | uint32 | Initiates a String data block containing the username for the user. This value is always 0. |
| String Block Length | uint32 | Number of bytes in the username String data block, including eight bytes for the block type and length fields, plus the number of bytes in the username. |
| Username | string | The user name for the user. |
| String Block Type | uint32 | Initiates a String data block containing the domain. This value is always 0. |
| String Block Length | uint32 | Number of bytes in the username String data block, including eight bytes for the block type and length fields, plus the number of bytes in the domain. |

Table B-24 User Login Information Data Block Fields (continued)

| Field | Data Type | Description | |
|--------------------------|-----------|-------------------------------------------------------------------------------------------------------------------------------------------------------------------------------------------------------------------------------------|--|
| Domain | string | Domain in which the user logged in. | |
| User ID | uint32 | Identification number of the user. | |
| Realm ID | uint32 | Integer ID which corresponds to an identity realm. | |
| Endpoint Profile ID | uint32 | ID number of the type of device used by the connection endpoint. This is unique for each DC and resolved in metadata. | |
| Security Group ID | uint32 | ID number of the network traffic group. | |
| Protocol | uint32 | Protocol used to detect or report the user. Possible values are: • 165 - FTP • 426 - SIP • 547 - AOL Instant Messenger • 683 - IMAP • 710 - LDAP • 767 - NTP • 773 - Oracle Database • 788 - POP3 • 1755 - MDNS | |
| Port | uint16 | The port number on which the user was detected. | |
| Range Start | uint16 | The start port in the port range used by the TS Agent. | |
| Start Port | uint16 | The start port in the range the TS Agent assigned to the individual user. | |
| End Port | uint16 | The end port in the range the TS Agent assigned to the individual user. | |
| String Block Type | uint32 | Initiates a String data block containing the email address for the user. This value is always 0. | |
| String Block Length | uint32 | Number of bytes in the email address String data block, including eight bytes for the block type and length fields, plus the number of bytes in the email address. | |
| Email | string | The email address for the user. | |
| IPv6 Address | uint8[16] | IPv6 address from the host where the user was detected logging in, in IP address octets. | |
| Location IPv6 Address | uint8[16] | Most recent IP address on which the user logged in. Can be either an IPv4 or IPv6 address. | |
| Login Type | uint8 | The type of user login detected. | |
| Authentication Type | uint8 | Type of authentication used by the user. Values may be: o - no authorization required 1 - passive authentication, AD agent, or ISE session 2 - captive portal successful authentication 3 - captive portal guest authentication | |
| | | • 4 - captive portal failed authentication | |

Table B-24 User Login Information Data Block Fields (continued)

| Field | Data Type | Description |
|---------------------|-----------|----------------------------------------------------------------------------------------------------------------------------------------------------------------------|
| String Block Type | uint32 | Initiates a String data block containing the Reported By value. This value is always 0. |
| String Block Length | uint32 | Number of bytes in the Reported By String data block, including eight bytes for the block type and length fields, plus the number of bytes in the Reported By field. |
| Reported By | string | The name of the Active Directory server reporting a login. |

User Information Data Block for 5.x

The User Information data block is used in User Modification messages and conveys information for a user detected, removed, or dropped. For more information, see User Modification Messages, page 4-60

The User Information data block has a block type of 75 in the series 1 group of blocks for version 4.7 - 4.10.x and a block type of 120 in the series 1 group of blocks for 5.x. The structures are the same for block types 75 and 120.

The following diagram shows the format of the User Information data block:

| Byte | 0 1 2 3 | | |
|---------------|---------------------------------------------------------|--|--|
| Bit | 0 1 2 3 4 5 6 7 8 9 1 1 1 1 1 1 1 1 1 1 1 1 1 1 1 1 1 1 | | |
| | User Information Block Type (75 120) | | |
| | User Information Block Length | | |
| | User ID | | |
| User Name | String Block Type (0) | | |
| 1 (will) | String Block Length | | |
| | User Name | | |
| | Protocol | | |
| First Name | String Block Type (0) | | |
| 1 (will) | String Block Length | | |
| | First Name | | |
| Last Name | String Block Type (0) | | |
| 1 (unit | String Block Length | | |
| | Last Name | | |

| Byte | 0 1 2 3 | | |
|------------|-----------------------------------------------------------|--|--|
| Bit | 0 1 2 3 4 5 6 7 8 9 1 1 1 1 1 1 1 1 1 1 1 1 1 2 2 2 2 2 2 | | |
| Email | String Block Type (0) | | |
| | String Block Length | | |
| | Email | | |
| Department | String Block Type (0) | | |
| | String Block Length | | |
| | Department | | |
| Phone | String Block Type (0) | | |
| | String Block Length | | |
| | Phone | | |

The following table describes the components of the User Information data block.

Table B-25 User Information Data Block Fields

| Field | Data Type | Description | |
|----------------------------------|-----------|-----------------------------------------------------------------------------------------------------------------------------------------------------------------------------------------------------------|--|
| User Information Block Type | uint32 | Initiates a User Information data block. This value is 75 for version 4.7 - 4.10.x and a value of 120 for 5.0+. | |
| User Information Block Length | uint32 | Total number of bytes in the User Information data block, including eight bytes for the user information block type and length fields plus the number of bytes in the user information data that follows. | |
| User ID | uint32 | Identification number of the user. | |
| String Block Type | uint32 | Initiates a String data block containing the username for the user. This value is always 0. | |
| String Block Length | uint32 | Number of bytes in the username String data block, including eight bytes for the block type and length fields plus the number of bytes in the username. | |
| Username | string | The username for the user. | |
| Protocol | uint32 | The protocol for the packet containing the user information. | |
| String Block Type | uint32 | Initiates a String data block containing the first name of the user. This value is always 0. | |
| String Block Length | uint32 | Number of bytes in the first name String data block, including eight bytes for the block type and length fields plus the number of bytes in the first name. | |
| First Name | string | The first name for the user. | |
| String Block Type | uint32 | Initiates a String data block containing the last name for the user. This value is always 0. | |

Table B-25 User Information Data Block Fields (continued)

| Field | Data Type | Description | |
|---------------------|-----------|--------------------------------------------------------------------------------------------------------------------------------------------------------------------|--|
| String Block Length | uint32 | Number of bytes in the user last name String data block, including eight bytes for the block type and length fields, plus the number of bytes in the last name. | |
| Last Name | string | The last name for the user. | |
| String Block Type | uint32 | Initiates a String data block containing the email address for the user. This value is always 0. | |
| String Block Length | uint32 | Number of bytes in the email address String data block, including eight bytes for the block type and length fields, plus the number of bytes in the email address. | |
| Email | string | The email address for the user. | |
| String Block Type | uint32 | Initiates a String data block containing the department for the user. This value is always 0. | |
| String Block Length | uint32 | Number of bytes in the department String data block, including eight bytes for the block type and length fields, plus the number of bytes in the department. | |
| Department | string | The department for the user. | |
| String Block Type | uint32 | Initiates a String data block containing the phone number for the user. This value is always 0. | |
| String Block Length | uint32 | Number of bytes in the phone number String data block, including eight bytes for the block type and length fields, plus the number of bytes in the phone number. | |
| Phone | string | The phone number for the user. | |

Legacy Host Profile Data Blocks

See the following sections for more information:

• Host Profile Data Block for 5.0 - 5.0.2, page B-117

Host Profile Data Block for 5.0 - 5.0.2

The following diagram shows the format of a Host Profile data block in versions 5.0 to 5.0.2. The Host Profile data block also does not include a host criticality value, but does include a VLAN presence indicator. In addition, a Host Profile data block can convey a NetBIOS name for the host. This Host Profile data block has a block type of 91.



An asterisk(*) next to a block type field in the following diagram indicates the message may contain zero or more instances of the series 1 data block.

| Byte | 0 | 1 | 2 | 3 | |
|------------------------|-----------------------------------------------------------|------------------------------|------------------|------------------------|------------------------|
| Bit | 0 1 2 3 4 5 6 7 8 9 1 1 1 1 1 1 1 1 1 1 1 1 2 2 2 2 2 2 2 | | | | |
| | | Host Profile Block Type (91) | | | |
| | | Host Profile | Block Length | | |
| | | IP Ad | ldress | | |
| Server Fingerprints | Hops | Primary/Secondary | Generic List B | lock Type (31) | |
| 1 339 | Generic List Bloc | k Type, continued | Generic List l | Block Length | |
| | Generic List Block | Length, continued | Server Fingerpri | nt Data Blocks* | |
| Client Fingerprints | | Generic List B | lock Type (31) | | |
| 1 339 | | Generic List | Block Length | | |
| | | Client Fingerpri | nt Data Blocks* | | |
| SMB Fingerprints | | Generic List B | lock Type (31) | | |
| <i>3</i> 1 | Generic List Block Length | | | | |
| | | SMB Fingerprii | nt Data Blocks* | | |
| DHCP Fingerprints | | Generic List B | lock Type (31) | | |
| <i>3</i> 1 | Generic List Block Length | | | | |
| | | DHCP Fingerpri | nt Data Blocks* | | |
| | | List Block | Type (11) | | List of TCP Servers |
| | List Block Length | | | | |
| TCP Server Block* | Server Block Type (36) | | | | |
| | Server Block Length | | | | |
| | TCP Server Data | | | | |
| | List Block Type (11) | | | List of UDP Servers | |
| | List Block Length | | | | |
| UDP Server Block* | Server Block Type (36)* | | | | |
| | Server Block Length | | | | |
| | | UDP Serv | ver Data | | |

| Byte | 0 1 2 3 | | | |
|-----------------------|----------------------------------------------|--------------------------------------|-----------------------------|--------------------------|
| Bit | 0 1 2 3 4 5 6 7 | | | |
| | List Block Type (11) | | | List of Network |
| | List Block Length | | | Protocols |
| Network Protocol | | Protocol Block Type (4 |)* | |
| Block* | | Protocol Block Lengtl | h | |
| | | Network Protocol Data | | |
| | | List Block Type (11) | | List of Transport |
| | | List Block Length | | Protocols |
| Transport Protocol | | Protocol Block Type (4 |)* | |
| Block* | | Protocol Block Lengtl | n | |
| | | Transport Protocol Data | ì | |
| | | List Block Type (11) | | List of MAC Addresses |
| | | List Block Length | | |
| MAC Address Block* | | MAC Address Block Type | (95)* | |
| | | MAC Address Block Ler | ngth | |
| | | MAC Address Data | | |
| | | Host Last Seen | | |
| | | Host Type | | |
| | VLAN Presence | VLAN ID | VLAN Type | |
| | VLAN Priority Generic List Block Type (31) | | List of Client Applications | |
| _ | Generic List Block Type, continued | | | |
| Client App Data | Generic List Block Length, continued | Client Application Block Type (112)* | | |
| | Client App Block Type (29)*, con't | | | |
| | Client Application Block Length, con't | Client Application Data | | |

| Byte | 0 | 1 | 2 | 3 |
|-----------------|------------------------------------------|---------------------|------------------------------------|------------------------------------|
| Bit | 0 1 2 3 4 5 6 7 | 8 9 1 1 1 1 1 1 1 5 | 1 1 1 1 2 2 2 2 6 7 8 9 0 1 2 3 | 2 2 2 2 2 2 3 3 4 5 6 7 8 9 0 1 |
| NetBIOS Name | String Block Type (0) | | | |
| Tame | String Block Length NetBIOS String Data | | | |
| | | | | |

The following table describes the fields of the host profile data block returned by version 4.9 to version 5.0.2.

Table B-26 Host Profile Data Block for 5.0 - 5.0.2 Fields

| Field | Data Type | Description | |
|-----------------------------------------------------------------|-----------|-----------------------------------------------------------------------------------------------------------------------------------------------------------------------------------------------------------------------------------------------------------|--|
| Host Profile Block Type | uint32 | Initiates the Host Profile data block for 4.9 to 5.0.2. This data block has a block type of 91. | |
| Host Profile Block Length | uint32 | Number of bytes in the Host Profile data block, including eight bytes for the host profile block type and length fields, plus the number of bytes included in the host profile data that follows. | |
| IP Address | uint8[4] | IP address of the host described in the profile, in IP address octets. | |
| Hops | uint8 | Number of hops from the host to the device. | |
| Primary/ Secondary | uint8 | Indicates whether the host is in the primary or secondary network of the device that detected it: | |
| | | • 0 — Host is in the primary network. | |
| | | • 1 — Host is in the secondary network. | |
| Generic List Block Type | uint32 | Initiates a Generic List data block comprising Operating System Fingerprint data blocks conveying fingerprint data identified using a server fingerprint. This value is always 31. | |
| Generic List Block Length | uint32 | Number of bytes in the Generic List data block, including the list header and all encapsulated Operating System Fingerprint data blocks. | |
| Operating System Fingerprint (Server Fingerprint) Data Blocks * | variable | Operating System Fingerprint data blocks containing information about the operating system on a host identified using a server fingerprint. See Operating System Fingerprint Data Block for 5.0 - 5.0.2, page B-124 for a description of this data block. | |
| Generic List Block Type | uint32 | Initiates a Generic List data block comprising Operating System Fingerprint data blocks conveying fingerprint data identified using a client fingerprint. This value is always 31. | |
| Generic List Block Length | uint32 | Number of bytes in the Generic List data block, including the list header and all encapsulated Operating System Fingerprint data blocks. | |

Table B-26 Host Profile Data Block for 5.0 - 5.0.2 Fields (continued)

| Field | Data Type | Description | |
|-----------------------------------------------------------------|-----------|-----------------------------------------------------------------------------------------------------------------------------------------------------------------------------------------------------------------------------------------------------------|--|
| Operating System Fingerprint (Client Fingerprint) Data Blocks * | variable | Operating System Fingerprint data blocks containing information about the operating system on a host identified using a client fingerprint. See Operating System Fingerprint Data Block for 5.0 - 5.0.2, page B-124 for a description of this data block. | |
| Generic List Block Type | uint32 | Initiates a Generic List data block comprising Operating System Fingerprint data blocks conveying fingerprint data identified using an SMB fingerprint. This value is always 31. | |
| Generic List Block Length | uint32 | Number of bytes in the Generic List data block, including the list header and all encapsulated Operating System Fingerprint data blocks. | |
| Operating System Fingerprint (SMB Fingerprint) Data Blocks * | variable | Operating System Fingerprint data blocks containing information about the operating system on a host identified using an SMB fingerprint. See Operating System Fingerprint Data Block for 5.0 - 5.0.2, page B-124 for a description of this data block. | |
| Generic List Block Type | uint32 | Initiates a Generic List data block comprising Operating System Fingerprint data blocks conveying fingerprint data identified using a DHCP fingerprint. This value is always 31. | |
| Generic List Block Length | uint32 | Number of bytes in the Generic List data block, including the list header and all encapsulated Operating System Fingerprint data blocks. | |
| Operating System Fingerprint (DHCP Fingerprint) Data Blocks * | variable | Operating System Fingerprint data blocks containing information about the operating system on a host identified using a DHCP fingerprint. See Operating System Fingerprint Data Block for 5.0 - 5.0.2, page B-124 for a description of this data block. | |
| List Block Type | uint32 | Initiates a List data block comprising Server data blocks conveying TCP server data. This value is always 11. | |
| List Block Length | uint32 | Number of bytes in the list. This number includes the eight bytes of the list block type and length fields, plus all encapsulated Server data blocks. | |
| | | This field is followed by zero or more Server data blocks. | |
| Server Block Type | uint32 | Initiates a Server data block. This value is always 89. | |
| Server Block Length | uint32 | Number of bytes in the Server data block, including eight bytes for the server block type and length fields, plus the number of bytes of TCP server data that follows. | |
| TCP Server Data | variable | Data fields describing a TCP server (as documented for earlier versions of the product). | |
| List Block Type | uint32 | Initiates a List data block comprising Server data blocks conveying UDP server data. This value is always 11. | |

Table B-26 Host Profile Data Block for 5.0 - 5.0.2 Fields (continued)

| Field | Data Type | Description | |
|----------------------------|-----------|------------------------------------------------------------------------------------------------------------------------------------------------------------------------------------|--|
| List Block Length | uint32 | Number of bytes in the list. This number includes the eight bytes of the list block type and length fields, plus all encapsulated Server data blocks. | |
| | | This field is followed by zero or more Server data blocks. | |
| Server Block Type | uint32 | Initiates a Server data block describing a UDP server. This value is always 89. | |
| Server Block Length | uint32 | Number of bytes in the Server data block, including eight bytes for the server block type and length fields, plus the number of bytes of UDP server data that follows. | |
| UDP Server Data | variable | Data fields describing a UDP server (as documented for earlier versions of the product). | |
| List Block Type | uint32 | Initiates a List data block comprising Protocol data blocks conveying network protocol data. This value is always 11. | |
| List Block Length | uint32 | Number of bytes in the list. This number includes the eight bytes of the list block type and length fields, plus all encapsulated Protocol data blocks. | |
| | | This field is followed by zero or more Protocol data blocks. | |
| Protocol Block Type | uint32 | Initiates a Protocol data block describing a network protocol. This value is always 4. | |
| Protocol Block Length | uint32 | Number of bytes in the Protocol data block, including eight bytes for the protocol block type and length fields, plus the number of bytes in the protocol data that follows. | |
| Network Protocol Data | uint16 | Data field containing a network protocol number, as documented in Protocol Data Block, page 4-74. | |
| List Block Type | uint32 | Initiates a List data block comprising Protocol data blocks conveying transport protocol data. This value is always 11. | |
| List Block Length | uint32 | Number of bytes in the list. This number includes the eight bytes of the list block type and length fields, plus all encapsulated Protocol data blocks. | |
| | | This field is followed by zero or more transport protocol data blocks. | |
| Protocol Block Type | uint32 | Initiates a Protocol data block describing a transport protocol. This value is always 4. | |
| Protocol Block Length | uint32 | Number of bytes in the protocol data block, including eight bytes for the protocol block type and length, plus the number of bytes in the protocol data that follows. | |
| Transport Protocol Data | variable | Data field containing a transport protocol number, as documented in Protocol Data Block, page 4-74. | |
| List Block Type | uint32 | Initiates a List data block comprising MAC Address data blocks. This value is always 11. | |
| List Block Length | uint32 | Number of bytes in the list, including the list header and all encapsulated MAC Address data blocks. | |

Table B-26 Host Profile Data Block for 5.0 - 5.0.2 Fields (continued)

| Field | Data Type | Description |
|---------------------------------------|-----------|-------------------------------------------------------------------------------------------------------------------------------------------------------------------------------------------------------|
| Host MAC Address Block Type | uint32 | Initiates a Host MAC Address data block. This value is always 95. |
| Host MAC Address Block Length | uint32 | Number of bytes in the Host MAC Address data block, including eight bytes for the Host MAC address block type and length fields, plus the number of bytes in the Host MAC address data that follows. |
| Host MAC Address Data | variable | Host MAC address data fields described in Host MAC Address 4.9+, page 4-113. |
| Host Last Seen | uint32 | UNIX timestamp that represents the last time the system detected host activity. |
| Host Type | uint32 | Indicates the host type. The following values may appear: |
| | | • 0 — Host |
| | | • 1 — Router |
| | | • 2 — Bridge |
| | | • 3 — NAT device |
| | | • 4 — LB (load balancer) |
| VLAN Presence | uint8 | Indicates whether a VLAN is present: |
| | | • 0 — Yes |
| | | • 1 — No |
| VLAN ID | uint16 | VLAN identification number that indicates which VLAN the host is a member of. |
| VLAN Type | uint8 | Type of packet encapsulated in the VLAN tag. |
| VLAN Priority | uint8 | Priority value included in the VLAN tag. |
| Generic List Block Type | uint32 | Initiates a Generic List data block comprising Client Application data blocks conveying client application data. This value is always 31. |
| Generic List Block Length | uint32 | Number of bytes in the Generic List data block, including the list header and all encapsulated client application data blocks. |
| Client Application Block Type | uint32 | Initiates a client application block. This value is always 5. |
| Client Application Block Length | uint32 | Number of bytes in the client application block, including eight bytes for the client application block type and length fields, plus the number of bytes in the client application data that follows. |
| Client Application Data | variable | Client application data fields describing a client application, as documented in Host Client Application Data Block for 5.0+, page 4-152. |
| String Block Type | uint32 | Initiates a string data block for the NetBIOS name. This value is set to 0 to indicate string data. |

Table B-26 Host Profile Data Block for 5.0 - 5.0.2 Fields (continued)

| Field | Data Type | Description |
|------------------------|-----------|-------------------------------------------------------------------------------------------------------------------------------------------------------------------------|
| String Block Length | uint32 | Indicates the number of bytes in the NetBIOS name data block, including eight bytes for the string block type and length, plus the number of bytes in the NetBIOS name. |
| NetBIOS String Data | Variable | Contains the NetBIOS name of the host described in the host profile. |

Legacy OS Fingerprint Data Blocks

See the following sections for more information:

• Operating System Fingerprint Data Block for 5.0 - 5.0.2, page B-124

Operating System Fingerprint Data Block for 5.0 - 5.0.2

The Operating System Fingerprint data block has a block type of 87. The block includes a fingerprint Universally Unique Identifier (UUID), as well as the fingerprint type, the fingerprint source type, and the fingerprint source ID. The following diagram shows the format of an Operating System Fingerprint data block for version 5.0 to version 5.0.2.

| Byte | 0 1 2 3 | | |
|-------------------|-----------------------------------------------------------|--|--|
| Bit | 0 1 2 3 4 5 6 7 8 9 1 1 1 1 1 1 1 1 1 1 1 1 2 2 2 2 2 2 2 | | |
| | Operating System Fingerprint Block Type (87) | | |
| | Operating System Fingerprint Block Length | | |
| OS Fingerprint | Fingerprint UUID | | |
| UUID | Fingerprint UUID, continued | | |
| | Fingerprint UUID, continued | | |
| | Fingerprint UUID, continued | | |
| | Fingerprint Type | | |
| | Fingerprint Source Type | | |
| | Fingerprint Source ID | | |
| | Last Seen Value for Fingerprint | | |
| | TTL Difference | | |

The following table describes the fields of the operating system fingerprint data block.

Table B-27 Operating System Fingerprint Data Block Fields

| Field | Data Type | Description |
|----------------------------------------------|-----------|----------------------------------------------------------------------------------------------------------------------------------------------------------------------------------------------------------------------------------------------------------------------------------------------------------------------------------------------------------------------------------------------------------|
| Operating System Fingerprint Data Block Type | uint32 | Initiates the operating system data block. This value is always 87. |
| Operating System Data Block Length | uint32 | Number of bytes in the Operating System Fingerprint data block. This value should always be 41: eight bytes for the data block type and length fields, sixteen bytes for the fingerprint UUID value, four bytes for the fingerprint type, four bytes for the fingerprint source type, four bytes for the fingerprint source ID, four bytes for the last seen value, and one byte for the TTL difference. |
| Fingerprint UUID | uint8[16] | Fingerprint identification number, in octets, that acts as a unique identifier for the operating system. The fingerprint UUID maps to the operating system name, vendor, and version in the vulnerability database (VDB). |
| Fingerprint Type | uint32 | Indicates the type of fingerprint. |
| Fingerprint Source Type | uint32 | Indicates the type (i.e., user or scanner) of the source that supplied the operating system fingerprint. |
| Fingerprint Source ID | uint32 | Indicates the ID of the source that supplied the operating system fingerprint. |
| Last Seen | uint32 | Indicates when the fingerprint was last seen in traffic. |
| TTL Difference | uint8 | Indicates the difference between the TTL value in the fingerprint and the TTL value seen in the packet used to fingerprint the host. |

Legacy Connection Data Structures

For more information, see the following sections:

- Connection Statistics Data Block 5.0 5.0.2, page B-126
- Connection Statistics Data Block 5.1, page B-130
- Connection Statistics Data Block 5.2.x, page B-136
- Connection Chunk Data Block for 5.0 5.1, page B-142
- Connection Chunk Data Block for 5.1.1-6.0.x, page B-143
- Connection Statistics Data Block 5.1.1.x, page B-145
- Connection Statistics Data Block 5.3, page B-151
- Connection Statistics Data Block 5.3.1, page B-158
- Connection Statistics Data Block 5.4, page B-165
- Connection Statistics Data Block 5.4.1, page B-178
- Connection Statistics Data Block 6.0.x, page B-191
- Connection Statistics Data Block 6.1.x, page B-206

Connection Statistics Data Block 5.0 - 5.0.2

The Connection Statistics data block is used in Connection Data messages. The Connection Statistics data block for version 5.0 - 5.0.2 has a block type of 115.

For more information on the Connection Statistics Data message, see Connection Statistics Data Message, page 4-52.

The following diagram shows the format of a Connection Statistics data block for 5.0 - 5.0.2:

| Byte | 0 | 1 | 2 | 3 | | | |
|------|------------------------------------------------------------------------------------------------------------------------------------------------------------------------------------------------------------------------------------------------------------------------------------------------------------------------------------------------------------------------------------------------------------------------------------------------------------------------------------------------------------------------------------------------------------------------------------------------------------------------------------------------------------------------------------------------------------------------------------------------------------------------------------------------------------------------------------------------|-----------------|------------------|---|--|--|--|
| Bit | 3it 0 1 2 3 4 5 6 7 8 9 1 1 1 1 1 1 1 1 1 1 1 1 1 1 1 1 1 1 1 1 1 1 1 1 1 1 1 1 1 1 1 1 1 1 1 1 1 1 1 1 1 1 1 1 1 1 1 1 1 1 1 1 1 1 1 1 1 1 1 1 1 1 1 1 1 1 1 1 1 1 1 1 1 1 1 1 1 1 1 1 1 1 1 1 1 1 1 1 1 1 1 1 1 1 1 1 1 1 1 1 1 1 1 1 1 1 1 1 1 1 1 1 1 1 1 1 1 1 1 1 1 1 1 1 1< | | | | | | |
| | Connection Data Block Type (115) | | | | | | |
| | Connection Data Block Length | | | | | | |
| | | Device ID | | | | | |
| | | Ingres | ss Zone | | | | |
| | | Ingress Zor | ne, continued | | | | |
| | | Ingress Zor | ne, continued | | | | |
| | | Ingress Zor | ne, continued | | | | |
| | | Egres | s Zone | | | | |
| | | Egress Zon | e, continued | | | | |
| | Egress Zone, continued | | | | | | |
| | Egress Zone, continued | | | | | | |
| | Ingress Interface | | | | | | |
| | Ingress Interface, continued | | | | | | |
| | | Ingress Interf | face, continued | | | | |
| | | Ingress Interf | ace, continued | | | | |
| | Egress Interface Egress Interface, continued | | | | | | |
| | | | | | | | |
| | Egress Interface, continued Egress Interface, continued | | | | | | |
| | | | | | | | |
| | | Initiator 1 | P Address | | | | |
| | | Initiator IP Ad | dress, continued | | | | |

| Byte | 0 1 | 2 | 3 | | | |
|------|--------------------------------------------------------------------------------------------------|-----------------------------------------------------------------------------------------------------|------------------------------------|--|--|--|
| Bit | 0 1 2 3 4 5 6 7 8 9 1 1 1 1 1 1 1 1 5 | 1 1 1 1 2 2 2 2 2 6 7 8 9 0 1 2 3 | 2 2 2 2 2 2 3 3 4 5 6 7 8 9 0 1 | | | |
| | Initiator IP Address, continued | | | | | |
| | Initiator IP Add | lress, continued | | | | |
| | Responder | IP Address | | | | |
| | Responder IP Address, continued | | | | | |
| | Responder IP Address, continued | | | | | |
| | Responder IP Address, continued | | | | | |
| | Policy F | Revision | | | | |
| | Policy Revisi | on, continued | | | | |
| | Policy Revisi | on, continued | | | | |
| | Policy Revisi | on, continued | | | | |
| | Rul | e ID | | | | |
| | Rule Action | | | | | |
| | Initiator Port Responder Port | | | | | |
| | TCP Flags Protocol NetFlow Source | | | | | |
| | NetFlow Source, continued | | | | | |
| | NetFlow Source, continued | | | | | |
| | NetFlow Source, continued | | | | | |
| | NetFlow Source, continu | | First Pkt Time | | | |
| | First Packet Timestamp, continued Last Pkt Time Last Packet Timestamp, continued Packets Sent | | | | | |
| | | | | | | |
| | Packets Sent, continued Packets Sent, continued Packets Revd | | | | | |
| | Packets Received, continued | | | | | |
| | Packets Received, continued Bytes Sent | | | | | |
| | | | | | | |
| | Bytes Sent, continued | | | | | |
| | Bytes Sent Packets Received, continu | | Bytes Rcvd | | | |

| Byte | 0 | 1 | 2 | 3 | | | | | |
|-----------------------|----------------------------|----------------------------|-----------------------------------------------------------------------------------------------------|-------------------------------|--|--|--|--|--|
| Bit | 0 1 2 3 4 5 6 7 | 8 9 1 1 1 1 1 1 1 1 5 | 1 1 1 1 2 2 2 2 2 6 7 8 9 0 1 2 3 | 2 2 2 2 2 3 3 4 5 6 7 8 9 0 1 | | | | | |
| | Bytes Received, continued | | | | | | | | |
| | В | User ID | | | | | | | |
| | | Application Protocol ID | | | | | | | |
| | Applio | URL Category | | | | | | | |
| | U | d | URL Reputation | | | | | | |
| | UI | ed | Client App ID | | | | | | |
| | Clier | Web App ID | | | | | | | |
| | Web | Application ID, contin | nued | String Block Type (0) | | | | | |
| Client App URL | Stri | ing Block Type, continu | ued | String Block Length | | | | | |
| | Strir | ng Block Length, contin | nued | Client Application URL | | | | | |
| NetBIOS Name | | String Bloc | k Type (0) | | | | | | |
| Tunie | | String Blo | ck Length | | | | | | |
| | | NetBIOS | Name | | | | | | |
| Client App Version | | String Bloc | k Type (0) | | | | | | |
| pp , staton | | String Bloo | ck Length | | | | | | |
| | Client Application Version | | | | | | | | |

The following table describes the fields of the Connection Statistics data block for 5.0 - 5.0.2.

Table B-28 Connection Statistics Data Block 5.0 - 5.0.2 Fields

| Field | Data Type | Description |
|-----------------------------------------------|-----------|----------------------------------------------------------------------------------------------------------------------------------------------------------------------------------------------------------|
| Connection Statistics Data Block Type | uint32 | Initiates a Connection Statistics data block for 5.0 to 5.0.2. The value is always 115. |
| Connection Statistics Data Block Length | uint32 | Number of bytes in the Connection Statistics data block, including eight bytes for the connection statistics block type and length fields, plus the number of bytes in the connection data that follows. |
| Device ID | uint32 | The device that detected the connection event. |
| Ingress Zone | uint8[16] | Ingress security zone in the event that triggered the policy violation. |

Table B-28 Connection Statistics Data Block 5.0 - 5.0.2 Fields (continued)

| Field | Data Type | Description |
|----------------------------|-----------|------------------------------------------------------------------------------------------------------------|
| Egress Zone | uint8[16] | Egress security zone in the event that triggered the policy violation. |
| Ingress Interface | uint8[16] | Interface for the inbound traffic. |
| Egress Interface | uint8[16] | Interface for the outbound traffic. |
| Initiator IP Address | uint8[16] | IP address of the host that initiated the session described in the connection event, in IP address octets. |
| Responder IP Address | uint8[16] | IP address of the host that responded to the initiating host, in IP address octets. |
| Policy Revision | uint8[16] | Revision number of the rule associated with the triggered correlation event, if applicable. |
| Rule ID | uint32 | Internal identifier for the rule that triggered the event, if applicable. |
| Rule Action | uint32 | The action selected in the user interface for that rule (allow, block, and so forth). |
| Initiator Port | uint16 | Port used by the initiating host. |
| Responder Port | uint16 | Port used by the responding host. |
| TCP Flags | uint16 | Indicates any TCP flags for the connection event. |
| Protocol | uint8 | The IANA-specified protocol number. |
| NetFlow Source | uint8[16] | IP address of the NetFlow-enabled device that exported the data for the connection |
| First Packet Timestamp | uint32 | UNIX timestamp of the date and time the first packet was exchanged in the session. |
| Last Packet Timestamp | uint32 | UNIX timestamp of the date and time the last packet was exchanged in the session. |
| Packets Sent | uint64 | Number of packets transmitted by the initiating host. |
| Packets Received | uint64 | Number of packets transmitted by the responding host. |
| Bytes Sent | uint64 | Number of bytes transmitted by the initiating host. |
| Bytes Received | uint64 | Number of bytes transmitted by the responding host. |
| User ID | uint32 | Internal identification number for the user who last logged into the host that generated the traffic. |
| Application Protocol ID | uint32 | Application ID of the application protocol. |
| URL Category | uint32 | The internal identification number of the URL category. |
| URL Reputation | uint32 | The internal identification number for the URL reputation. |
| Client Application ID | uint32 | The internal identification number of the detected client application, if applicable. |
| Web Application ID | uint32 | The internal identification number of the detected web application, if applicable. |
| String Block Type | uint32 | Initiates a String data block for the client application URL. This value is always 0. |

Table B-28 Connection Statistics Data Block 5.0 - 5.0.2 Fields (continued)

| Field | Data Type | Description |
|----------------------------------|-----------|----------------------------------------------------------------------------------------------------------------------------------------------------------------------------------------------------|
| String Block Length | uint32 | Number of bytes in the client application URL String data block, including eight bytes for the string block type and length fields, plus the number of bytes in the client application URL string. |
| Client Application URL | string | URL the client application accessed, if applicable (/files/index.html, for example). |
| String Block Type | uint32 | Initiates a String data block for the host NetBIOS name. This value is always 0. |
| String Block Length | uint32 | Number of bytes in the String data block, including eight bytes for the string block type and length fields, plus the number of bytes in the NetBIOS name string. |
| NetBIOS Name | string | Host NetBIOS name string. |
| String Block Type | uint32 | Initiates a String data block for the client application version. This value is always 0. |
| String Block Length | uint32 | Number of bytes in the String data block for the client application version, including eight bytes for the string block type and length, plus the number of bytes in the version. |
| Client Application Version | string | Client application version. |

Connection Statistics Data Block 5.1

The Connection Statistics data block is used in Connection Data messages. Changes to the Connection data block between 5.0.2 and 5.1 include the addition of new fields with configuration parameters introduced in 5.1 (rule action reason, monitor rules, Security Intelligence source/destination, Security Intelligence layer). The Connection Statistics data block for version 5.1 has a block type of 126.

For more information on the Connection Statistics Data message, see Connection Statistics Data Message, page 4-52.

The following diagram shows the format of a Connection Statistics data block for 5.1:

| Byte | | | | 0 |) | | | | | 1 | | | | | 2 | | | | | | 3 | | | | | | | | | | | |
|------|---|----------------------------------|---|---|---|---|---|---|---|---|-----|--------|-----|-----|---|--------|--------|--------|--------|--------|---|---|-----|-----|-----|-----|-----|--------|--------|--------|---|---|
| Bit | 0 | 1 | 2 | 3 | 4 | 5 | 6 | 7 | 8 | 9 | 1 0 | 1 1 | 1 2 | 1 3 | 1 | 1 5 | 1 6 | 1 7 | 1 8 | 1 9 | 2 | 2 | 2 2 | 2 3 | 2 4 | 2 5 | 2 6 | 2 7 | 2 8 | 2 9 | 3 | 3 |
| | | Connection Data Block Type (126) | | | | | | | | | | | | | | | | | | | | | | | | | | | | | | |
| | | Connection Data Block Length | | | | | | | | | | | | | | | | | | | | | | | | | | | | | | |
| | | Device ID | | | | | | | | | | | | | | | | | | | | | | | | | | | | | | |
| | | Ingress Zone | | | | | | | | | | | | | | | | | | | | | | | | | | | | | | |
| | | Ingress Zone, continued | | | | | | | | | | | | | | | | | | | | | | | | | | | | | | |

| Byte | 0 | 1 | 2 | 3 | | | | |
|------|-------------------------|---------------------------------|--------------------------------------|------------------------------------|--|--|--|--|
| Bit | 0 1 2 3 4 5 6 7 | 8 9 1 1 1 1 1 1 1 1 5 | 1 1 1 1 2 2 2 2 2 6 7 8 9 0 1 2 3 | 2 2 2 2 2 2 3 3 4 5 6 7 8 9 0 1 | | | | |
| | Ingress Zone, continued | | | | | | | |
| | | Ingress Zone | e, continued | | | | | |
| | | Egress | Zone | | | | | |
| | | Egress Zone | , continued | | | | | |
| | | Egress Zone | , continued | | | | | |
| | | Egress Zone | , continued | | | | | |
| | | Ingress I | nterface | | | | | |
| | | Ingress Interfa | ce, continued | | | | | |
| | | Ingress Interfa | ce, continued | | | | | |
| | | Ingress Interfa | ce, continued | | | | | |
| | | Egress In | nterface | | | | | |
| | | Egress Interfa | ce, continued | | | | | |
| | | Egress Interfa | ce, continued | | | | | |
| | | Egress Interfa | ce, continued | | | | | |
| | | Initiator II | Address Address | | | | | |
| | | Initiator IP Add | ress, continued | | | | | |
| | | Initiator IP Add | | | | | | |
| | | Initiator IP Add | | | | | | |
| | | Responder | | | | | | |
| | | Responder IP Ad | | | | | | |
| | | Responder IP Ad | | | | | | |
| | | Responder IP Address, continued | | | | | | |
| | Policy Revision | | | | | | | |
| | | Policy Revision | | | | | | |
| | | Policy Revision | | | | | | |
| | | Policy Revision | on, continued | | | | | |

Byte

Bit

| 0 | | 2 | 2 | | 3 | | | | | | | |
|------------------------------------------|-----------------------|----------------|------------|------|-------------------------------------|------------|-------------------------------------|----------------|----------------|--------------|------------|--|
| 0 1 2 3 4 5 6 7 | | 1 1 1 5 6 7 | 1 1 8 9 | 2 0 | 2 2 1 2 | | 2 2 4 5 | 2 6 | 2 2 7 8 | | 3 3 0 1 | |
| | Rule ID | | | | | | | | | | | |
| Rule Action Rule F | | | | | | le R | Reasor | 1 | | | | |
| Initiato | r Port | | | | Resp | ono | der Po | ort | | | | |
| TCP I | Flags | | Prot | oco | ol | | Ne | tFlo | ow S | Sour | ce | |
| | NetFlow So | urce, co | ontinu | ed | | | | | | | | |
| | NetFlow So | urce, co | ontinu | ed | | | | | | | | |
| | NetFlow So | urce, co | ontinu | ed | | | | | | | | |
| Ne | tFlow Source, contin | ued | | | | | Fi | irst | Pkt | Tim | ie | |
| First P | acket Timestamp, co | ntinued | 1 | | | | L | ast | Pkt ' | Tim | ie | |
| Last Packet Timestamp, continued | | | | | Initiator Transmitted Packets | | | l | | | | |
| Initiator Transmitted Packets, continued | | | | | | | | | | | | |
| Initiator 7 | Fransmitted Packets, | contin | ued | | | | Responder Transmitted Packets | | | | | |
| | Responder Transmi | tted Pac | ckets, | cor | ntinue | ed | • | | | | | |
| Responder | Transmitted Packet | s, conti | nued | | | | Tra | | itiat nitte | | ytes | |
| | Initiator Transmi | ted Byt | tes, co | ntii | nued | | | | | | | |
| Initiator | Transmitted Bytes, | continu | ed | | | | Tra | Res nsm | spon | ider d By | ytes | |
| | Responder Transm | itted B | ytes, c | ont | tinue | d | | | | | | |
| Responde | r Transmitted Bytes | contin | ued | | | | | U | ser I | D | | |
| | User ID, continued | | | |] | App Pro | olica | tion 1 ID | l | | | |
| Applic | ation Protocol ID, co | ntinue | tinued | | | | | URL Category | | | | |
| U | RL Category, contin | ied | ed | | | | | URL Reputation | | | | |
| UR | L Reputation, contin | nued | | | | | C | lien | ıt Ap | pp II | D | |
| Clien | t Application ID, con | tinued | | | | | V | Veb | Ap | p IE |) | |

| Byte | 0 | 1 | 2 | 3 | | | | |
|-----------------------|--------------------------------------------------------|-----------------------|-----------------------------------------------------------------------------------------------|----------------------------------|--|--|--|--|
| Bit | 0 1 2 3 4 5 6 7 | 8 9 1 1 1 1 1 1 1 5 | 1 1 1 1 2 2 2 2 6 7 8 9 0 1 2 3 | 2 2 2 2 2 3 3 4 5 6 7 8 9 0 1 | | | | |
| | Web Application ID, continued String Block Type (0) | | | | | | | |
| Client App URL | String Block Type, continued String Block Length | | | | | | | |
| | String Block Length, continued Client Application URL | | | | | | | |
| NetBIOS Name | | String Bloo | ck Type (0) | | | | | |
| Tvanie | | String Blo | ck Length | | | | | |
| | | NetBIOS | Name | | | | | |
| Client App Version | | String Block Type (0) | | | | | | |
| Tipp version | | String Blo | ck Length | | | | | |
| | | Client Applica | tion Version | | | | | |
| | | Monitor | r Rule 1 | | | | | |
| | | Monitor | r Rule 2 | | | | | |
| | | Monitor | r Rule 3 | | | | | |
| | | Monitor | r Rule 4 | | | | | |
| | | Monitor | r Rule 5 | | | | | |
| | | Monitor | r Rule 6 | | | | | |
| | Monitor Rule 7 | | | | | | | |
| | | Monitor | r Rule 8 | | | | | |
| | Sec. Int. Src/Dst Sec. Int. Rep Layer | | | | | | | |

The following table describes the fields of the Connection Statistics data block for 5.1.

Table B-29 Connection Statistics Data Block 5.1 Fields

| Field | Data Type | Description |
|-----------------------------------------------|-----------|----------------------------------------------------------------------------------------------------------------------------------------------------------------------------------------------------------|
| Connection Statistics Data Block Type | uint32 | Initiates a Connection Statistics data block for 5.1. The value is always 126. |
| Connection Statistics Data Block Length | uint32 | Number of bytes in the Connection Statistics data block, including eight bytes for the connection statistics block type and length fields, plus the number of bytes in the connection data that follows. |

Table B-29 Connection Statistics Data Block 5.1 Fields (continued)

| Field | Data Type | Description |
|-------------------------------------|-----------|------------------------------------------------------------------------------------------------------------|
| Device ID | uint32 | The device that detected the connection event. |
| Ingress Zone | uint8[16] | Ingress security zone in the event that triggered the policy violation. |
| Egress Zone | uint8[16] | Egress security zone in the event that triggered the policy violation. |
| Ingress Interface | uint8[16] | Interface for the inbound traffic. |
| Egress Interface | uint8[16] | Interface for the outbound traffic. |
| Initiator IP Address | uint8[16] | IP address of the host that initiated the session described in the connection event, in IP address octets. |
| Responder IP Address | uint8[16] | IP address of the host that responded to the initiating host, in IP address octets. |
| Policy Revision | uint8[16] | Revision number of the rule associated with the triggered correlation event, if applicable. |
| Rule ID | uint32 | Internal identifier for the rule that triggered the event, if applicable. |
| Rule Action | uint16 | The action selected in the user interface for that rule (allow, block, and so forth). |
| Rule Reason | uint16 | The reason the rule triggered the event. |
| Initiator Port | uint16 | Port used by the initiating host. |
| Responder Port | uint16 | Port used by the responding host. |
| TCP Flags | uint16 | Indicates any TCP flags for the connection event. |
| Protocol | uint8 | The IANA-specified protocol number. |
| NetFlow Source | uint8[16] | IP address of the NetFlow-enabled device that exported the data for the connection. |
| First Packet Timestamp | uint32 | UNIX timestamp of the date and time the first packet was exchanged in the session. |
| Last Packet Timestamp | uint32 | UNIX timestamp of the date and time the last packet was exchanged in the session. |
| Initiator Transmitted Packets | uint64 | Number of packets transmitted by the initiating host. |
| Responder Transmitted Packets | uint64 | Number of packets transmitted by the responding host. |
| Initiator Transmitted Bytes | uint64 | Number of bytes transmitted by the initiating host. |
| Responder Transmitted Bytes | uint64 | Number of bytes transmitted by the responding host. |
| User ID | uint32 | Internal identification number for the user who last logged into the host that generated the traffic. |
| Application Protocol ID | uint32 | Application ID of the application protocol. |
| URL Category | uint32 | The internal identification number of the URL category. |

Table B-29 Connection Statistics Data Block 5.1 Fields (continued)

| Field | Data Type | Description |
|----------------------------------|-----------|----------------------------------------------------------------------------------------------------------------------------------------------------------------------------------------------------|
| URL Reputation | uint32 | The internal identification number for the URL reputation. |
| Client Application ID | uint32 | The internal identification number of the detected client application, if applicable. |
| Web Application ID | uint32 | The internal identification number of the detected web application, if applicable. |
| String Block Type | uint32 | Initiates a String data block for the client application URL. This value is always 0. |
| String Block Length | uint32 | Number of bytes in the client application URL String data block, including eight bytes for the string block type and length fields, plus the number of bytes in the client application URL string. |
| Client Application URL | string | URL the client application accessed, if applicable (/files/index.html, for example). |
| String Block Type | uint32 | Initiates a String data block for the host NetBIOS name. This value is always 0. |
| String Block Length | uint32 | Number of bytes in the String data block, including eight bytes for the string block type and length fields, plus the number of bytes in the NetBIOS name string. |
| NetBIOS Name | string | Host NetBIOS name string. |
| String Block Type | uint32 | Initiates a String data block for the client application version. This value is always 0. |
| String Block Length | uint32 | Number of bytes in the String data block for the client application version, including eight bytes for the string block type and length, plus the number of bytes in the version. |
| Client Application Version | string | Client application version. |
| Monitor Rule 1 | uint32 | The ID of the first monitor rule associated with the connection event. |
| Monitor Rule 2 | uint32 | The ID of the second monitor rule associated with the connection event. |
| Monitor Rule 3 | uint32 | The ID of the third monitor rule associated with the connection event. |
| Monitor Rule 4 | uint32 | The ID of the fourth monitor rule associated with the connection event. |
| Monitor Rule 5 | uint32 | The ID of the fifth monitor rule associated with the connection event. |
| Monitor Rule 6 | uint32 | The ID of the sixth monitor rule associated with the connection event. |
| Monitor Rule 7 | uint32 | The ID of the seventh monitor rule associated with the connection event. |
| Monitor Rule 8 | uint32 | The ID of the eighth monitor rule associated with the connection event. |

Table B-29 Connection Statistics Data Block 5.1 Fields (continued)

| Field | Data Type | Description |
|-------------------------------------------|-----------|-------------------------------------------------------------------------|
| Security Intelligence Source/ Destination | uint8 | Whether the source or destination IP address matched the IP block list. |
| Security Intelligence Layer | uint8 | The IP layer that matched the IP block list. |

Connection Statistics Data Block 5.2.x

The connection statistics data block is used in connection data messages. Changes to the connection data block between versions 5.1.1 and 5.2 include the addition of new fields to support geolocation. The connection statistics data block for version 5.2.x has a block type of 144 in the series 1 group of blocks. It deprecates block type 137, Connection Statistics Data Block 5.1.1.x, page B-145.

For more information on the Connection Statistics Data message, see Connection Statistics Data Message, page 4-52.

The following diagram shows the format of a Connection Statistics data block for 5.2.x:

| Byte | 0 | 1 | 2 | 3 | | | | | | | | | |
|------|----------------------------------|-------------------------|--------------------------------------|------------------------------------|--|--|--|--|--|--|--|--|--|
| Bit | 0 1 2 3 4 5 6 7 | 8 9 1 1 1 1 1 1 1 5 | 1 1 1 1 2 2 2 2 2 6 7 8 9 0 1 2 3 | 2 2 2 2 2 2 3 3 4 5 6 7 8 9 0 1 | | | | | | | | | |
| | Connection Data Block Type (144) | | | | | | | | | | | | |
| | Connection Data Block Length | | | | | | | | | | | | |
| | Device ID | | | | | | | | | | | | |
| | Ingress Zone | | | | | | | | | | | | |
| | Ingress Zone, continued | | | | | | | | | | | | |
| | Ingress Zone, continued | | | | | | | | | | | | |
| | | Ingress Zone, continued | | | | | | | | | | | |
| | | Egress | Zone | | | | | | | | | | |
| | | Egress Zone | , continued | | | | | | | | | | |
| | | Egress Zone | , continued | | | | | | | | | | |
| | | Egress Zone | , continued | | | | | | | | | | |
| | | Ingress I | nterface | | | | | | | | | | |
| | | Ingress Interfa | ce, continued | | | | | | | | | | |

| Byte | 0 | 1 | | | 2 | | 3 | | | | | |
|------|------------------------------|---------------------------|--------------------------------------------------------------------|--------------------|----------|-------|----------|----------|--|--|--|--|
| Bit | 0 1 2 3 4 5 6 7 | 2 2 3 | $\begin{array}{c cccc} 2 & 2 & 2 & 2 \\ 4 & 5 & 6 & 7 \end{array}$ | 2 2 3 3 8 9 0 1 | | | | | | | | |
| | Ingress Interface, continued | | | | | | | | | | | |
| | Ingress Interface, continued | | | | | | | | | | | |
| | Egress Interface | | | | | | | | | | | |
| | | Egress Int | erfa | ce, conti | nued | | | | | | | |
| | | Egress Int | erfa | ce, conti | nued | | | | | | | |
| | | Egress Int | erfa | ce, conti | nued | | | | | | | |
| | | Initiate | or II | P Addres | SS | | | | | | | |
| | | Initiator IP | Add | lress, cor | ntinued | | | | | | | |
| | | Initiator IP | Add | lress, cor | ntinued | | | | | | | |
| | | Initiator IP | Add | ress, cor | ntinued | | | | | | | |
| | | Respon | der | IP Addre | ess | | | | | | | |
| | | Responder IP | Ad | ldress, co | ontinued | | | | | | | |
| | | Responder IP | Ad | ldress, co | ontinued | | | | | | | |
| | | Responder IP | | | ontinued | | | | | | | |
| | | | - | Revision | | | | | | | | |
| | | Policy Re | | | | | | | | | | |
| | | Policy Re | | | | | | | | | | |
| | | Policy Re | | | nued | | | | | | | |
| | D 1 4 | | ≺ule | e ID | | | | | | | | |
| | Rule A | | | | | | leason | | | | | |
| | Initiato | | | D | | espon | der Port | G | | | | |
| | TCP | | 1 | | rotocol | | NetFlox | w Source | | | | |
| | | NetFlow Source, continued | | | | | | | | | | |
| | | | | | | | | | | | | |
| | Ma | NetFlow Source cont | | | nued | | Insta | nce ID | | | | |
| | Ne | tFlow Source, cont | .111U | eu | | | instai | ice iD | | | | |

| Byte | 0 | 1 | 2 | 3 | | | | | |
|-----------------------|--------------------|------------------------------------|-----------------------|------------------------|--|--|--|--|--|
| Bit | 0 1 2 3 4 5 6 7 | 2 2 2 2 2 2 3 3 4 5 6 7 8 9 0 1 | | | | | | | |
| | Instance ID, cont. | First Pkt Time | | | | | | | |
| | First P | Last Pkt Time | | | | | | | |
| | Last P | Initiator Tx Packets | | | | | | | |
| | | | | | | | | | |
| | Initiator ' | Resp. Tx Packets | | | | | | | |
| | | Responder Transmitte | ed Packets, continued | , | | | | | |
| | Responder | r Transmitted Packets, | continued | Initiator Tx Bytes | | | | | |
| | | Initiator Transmitte | d Bytes, continued | | | | | | |
| | Initiator | Transmitted Bytes, con | ntinued | Resp. Tx Bytes | | | | | |
| | | Responder Transmitt | ed Bytes, continued | | | | | | |
| | Responde | er Transmitted Bytes, c | ontinued | User ID | | | | | |
| | | User ID, continued | | Application Prot. ID | | | | | |
| | Applic | eation Protocol ID, cont | tinued | URL Category | | | | | |
| | U | RL Category, continue | d | URL Reputation | | | | | |
| | UF | RL Reputation, continue | ed | Client App ID | | | | | |
| | Clien | t Application ID, conti | nued | Web App ID | | | | | |
| Client URL | Web | Application ID, contin | nued | Str. Block Type (0) | | | | | |
| | Stri | ng Block Type, continu | ued | String Block Length | | | | | |
| | Strin | g Block Length, contin | ued | Client App. URL | | | | | |
| NetBIOS Name | | String Bloc | k Type (0) | | | | | | |
| | | String Bloo | ck Length | | | | | | |
| | | NetBIOS | Name | | | | | | |
| Client App Version | | String Bloc | k Type (0) | | | | | | |
| I F | | String Bloo | ck Length | | | | | | |
| | | Client Applicat | tion Version | | | | | | |
| | | | | | | | | | |

Byte

Bit

| 0 | 1 | 2 | 3 | | | | | | | | |
|-------------------|----------------------------------------------------|-----------------------------------------|---|--|--|--|--|--|--|--|--|
| 0 1 2 3 4 5 6 7 | 8 9 1 1 1 1 1 1 1 5 | 9 1 1 1 1 1 1 1 1 1 1 1 1 2 2 2 2 2 2 2 | | | | | | | | | |
| | Monitor | Rule 1 | | | | | | | | | |
| | Monitor | Rule 2 | | | | | | | | | |
| | Monitor | Rule 3 | | | | | | | | | |
| | Monitor | Rule 4 | | | | | | | | | |
| | Monitor | Rule 5 | | | | | | | | | |
| | Monitor | Rule 6 | | | | | | | | | |
| | Monitor | Rule 7 | | | | | | | | | |
| | Monitor | Rule 8 | | | | | | | | | |
| Sec. Int. Src/Dst | Sec. Int. Src/Dst Sec. Int. Layer File Event Count | | | | | | | | | | |
| Intrusion E | Intrusion Event Count Initiator Country | | | | | | | | | | |
| Responder Country | | | | | | | | | | | |

The following table describes the fields of the Connection Statistics data block for 5.2.x:

Table B-30 Connection Statistics Data Block 5.2.x Fields

| Field | Data Type | Description | | | | | | |
|-------------------------------------------------------------------------------------------------|-----------|------------------------------------------------------------------------------------------------------------|--|--|--|--|--|--|
| Connection Statistics Data Block Type | uint32 | Initiates a Connection Statistics data block for 5.2.x. The value is always 144. | | | | | | |
| Connection Statistics Data Block Length | | | | | | | | |
| Device ID | uint32 | The device that detected the connection event. | | | | | | |
| Ingress Zone | uint8[16] | Ingress security zone in the event that triggered the policy violation. | | | | | | |
| Egress Zone | uint8[16] | Egress security zone in the event that triggered the policy violation. | | | | | | |
| Ingress Interface | uint8[16] | Interface for the inbound traffic. | | | | | | |
| Egress Interface | uint8[16] | Interface for the outbound traffic. | | | | | | |
| Initiator IP Address | uint8[16] | IP address of the host that initiated the session described in the connection event, in IP address octets. | | | | | | |
| Responder IP uint8[16] IP address of the host that responded to the initiating haddress octets. | | | | | | | | |

Table B-30 Connection Statistics Data Block 5.2.x Fields (continued)

| Field | Data Type | Description | | | |
|----------------------------------|-----------|-------------------------------------------------------------------------------------------------------|--|--|--|
| Policy Revision | uint8[16] | Revision number of the rule associated with the triggered correlation event, if applicable. | | | |
| Rule ID | uint32 | Internal identifier for the rule that triggered the event, if applicable. | | | |
| Rule Action | uint16 | The action selected in the user interface for that rule (allow, block, and so forth). | | | |
| Rule Reason | uint16 | The reason the rule triggered the event. | | | |
| Initiator Port | uint16 | Port used by the initiating host. | | | |
| Responder Port | uint16 | Port used by the responding host. | | | |
| TCP Flags | uint16 | Indicates any TCP flags for the connection event. | | | |
| Protocol | uint8 | The IANA-specified protocol number. | | | |
| NetFlow Source | uint8[16] | IP address of the NetFlow-enabled device that exported the data for the connection. | | | |
| Instance ID | uint16 | Numerical ID of the Snort instance on the managed device that generated the event. | | | |
| Connection Counter | uint16 | Value used to distinguish between connection events that happen during the same second. | | | |
| First Packet Timestamp | uint32 | UNIX timestamp of the date and time the first packet was exchanged in the session. | | | |
| Last Packet Timestamp | | | | | |
| Initiator Transmitted Packets | uint64 | Number of packets transmitted by the initiating host. | | | |
| Responder Transmitted Packets | uint64 | Number of packets transmitted by the responding host. | | | |
| Initiator Transmitted Bytes | uint64 | Number of bytes transmitted by the initiating host. | | | |
| Responder Transmitted Bytes | uint64 | Number of bytes transmitted by the responding host. | | | |
| User ID | uint32 | Internal identification number for the user who last logged into the host that generated the traffic. | | | |
| Application Protocol ID | uint32 | Application ID of the application protocol. | | | |
| URL Category | uint32 | The internal identification number of the URL category. | | | |
| URL Reputation | uint32 | The internal identification number for the URL reputation. | | | |
| Client Application ID | uint32 | The internal identification number of the detected client application, if applicable. | | | |
| Web Application ID | uint32 | The internal identification number of the detected web application, if applicable. | | | |
| String Block Type | uint32 | Initiates a String data block for the client application URL. This value is always 0. | | | |

Table B-30 Connection Statistics Data Block 5.2.x Fields (continued)

| Field | Data Type | Description | | | | | | | |
|---------------------------------------------------------------------------------|-----------|----------------------------------------------------------------------------------------------------------------------------------------------------------------------------------------------------|--|--|--|--|--|--|--|
| String Block Length | uint32 | Number of bytes in the client application URL String data block, including eight bytes for the string block type and length fields, plus the number of bytes in the client application URL string. | | | | | | | |
| Client Application URL | string | URL the client application accessed, if applicable (/files/index.html, for example). | | | | | | | |
| String Block Type | uint32 | Initiates a String data block for the host NetBIOS name. This value is always 0. | | | | | | | |
| String Block Length | uint32 | Number of bytes in the String data block, including eight bytes for the string block type and length fields, plus the number of bytes in the NetBIOS name string. | | | | | | | |
| NetBIOS Name | string | Host NetBIOS name string. | | | | | | | |
| String Block Type | uint32 | Initiates a String data block for the client application version. This value is always 0. | | | | | | | |
| String Block Length | uint32 | Number of bytes in the String data block for the client application version, including eight bytes for the string block type and length, plus the number of bytes in the version. | | | | | | | |
| Client Application Version | string | Client application version. | | | | | | | |
| Monitor Rule 1 | uint32 | The ID of the first monitor rule associated with the connection event. | | | | | | | |
| Monitor Rule 2 | uint32 | The ID of the second monitor rule associated with the connection event. | | | | | | | |
| Monitor Rule 3 | uint32 | The ID of the third monitor rule associated with the connection event. | | | | | | | |
| Monitor Rule 4 | uint32 | The ID of the fourth monitor rule associated with the connection event. | | | | | | | |
| Monitor Rule 5 | uint32 | The ID of the fifth monitor rule associated with the connection event. | | | | | | | |
| Monitor Rule 6 | uint32 | The ID of the sixth monitor rule associated with the connection event. | | | | | | | |
| Monitor Rule 7 | uint32 | The ID of the seventh monitor rule associated with the connection event. | | | | | | | |
| Monitor Rule 8 | uint32 | The ID of the eighth monitor rule associated with the connection event. | | | | | | | |
| Security Intelligence Source/ Destination | uint8 | Whether the source or destination IP address matched the IP block list. | | | | | | | |
| Security Intelligence uint8 The IP layer that matched the IP block list. Layer | | | | | | | | | |
| File Event Count | uint16 | Value used to distinguish between file events that happen during the same second. | | | | | | | |

Table B-30 Connection Statistics Data Block 5.2.x Fields (continued)

| Field | Data Type | Description | | | | | |
|-----------------------|-----------|----------------------------------------------------------------------------------------|--|--|--|--|--|
| Intrusion Event Count | uint16 | Value used to distinguish between intrusion events that happen during the same second. | | | | | |
| Initiator Country | uint16 | Code for the country of the initiating host. | | | | | |
| Responder Country | uint16 | Code for the country of the responding host. | | | | | |

Connection Chunk Data Block for 5.0 - 5.1

The Connection Chunk data block conveys connection data detected by a NetFlow device. The Connection Chunk data block has a block type of 66 for pre-4.10.1 versions. For versions 5.0 - 5.1, it has a block type of 119.

The following diagram shows the format of the Connection Chunk data block:

| By te | | | | (|) | | 1 | | | | | | | 2 | | | | | | | | 3 | | | | | | | | | | |
|----------|---|----------------|---|---|---|-----|-----|-----|-----|-------------------------------------------|-----|------|-----|------|------|------|------|-----|------|------|--------|-----|-----|----------|---|-----|-----|------|----|----|----|--|
| Bit | 0 | 1 | 2 | 3 | 4 | . 5 | 6 | 7 | 8 | 8 9 1 1 1 1 1 1 1 1 1 1 1 2 2 2 2 2 2 2 2 | | | | | | | | | | | 2 7 | 2 8 | 2 9 | 3 0 1 | 1 | | | | | | | |
| | | | | | | | | | C | on | nec | ctic | n (| Ch | unk | В. | loc | k | Тур | e (| 66 | 1 | 19) |) | | | | | | | | |
| | | | | | | | | | | | Co | nne | ect | ion | Cl | nur | ık] | B1 | ock | Le | engt | h | | | | | | | | | | |
| | | | | | | | | | | | | | In | itia | ato | r II | P A | do | dres | s | | | | | | | | | | | | |
| | | | | | | | | | | | |] | Res | spc | ond | er] | IP. | A | ddre | ess | | | | | | | | | | | | |
| | | | | | | | | | | | | | | | Sta | rt ' | Γin | ne | ; | | | | | | | | | | | | | |
| | | | | | | | | | | | | | | Aj | ppl | ica | tio | n] | ID | | | | | | | | | | | | | |
| | | | | | | R | esp | onc | ler | Po | rt | | | | | | | | Pı | roto | ocol | | | | (| Coı | nne | ecti | on | Ту | pe | |
| | | | | | | | | | | | N | let] | Flo | W | De | tec | tor | II | P A | ddr | ess | | | | | | | | | | | |
| | | | | | | | | | | | | | | F | Pacl | cet | s S | en | nt | | | | | | | | | | | | | |
| | | | | | | | | | | | | | F | Pac | ket | s F | Rec | ei | ved | | | | | | | | | | | | | |
| | | Bytes Sent | | | | | | | | | | | | | | | | | | | | | | | | | | | | | | |
| | | Bytes Received | | | | | | | | | | | | | | | | | | | | | | | | | | | | | | |
| | | | | | | | | | | | | | | (| Con | ne | ctio | on | .S | | | | | | | | | | | | | |

The following table describes the components of the Connection Chunk data block:

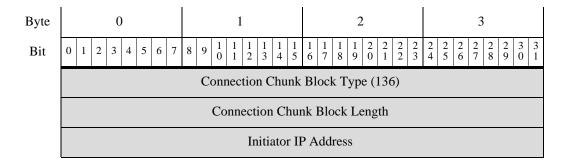
Table B-31 Connection Chunk Data Block Fields

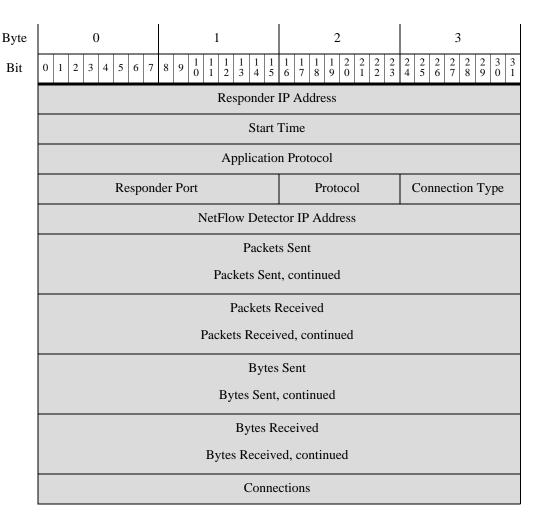
| Field | Data Type | Description | | | | | | | |
|----------------------------------|-----------|------------------------------------------------------------------------------------------------------------------------------------------------------------------------------------------------------------|--|--|--|--|--|--|--|
| Connection Chunk Block Type | uint32 | Initiates a Connection Chunk data block. This value is 66 for versions before 4.10.1 and a value of 119 for version 5.0. | | | | | | | |
| Connection Chunk Block Length | uint32 | Total number of bytes in the Connection Chunk data block, including eight bytes for the connection chunk block type and length fields, plus the number of bytes in the connection chunk data that follows. | | | | | | | |
| Initiator IP Address | uint8[4] | IP address of the host that initiated the connection, in IP address octets. | | | | | | | |
| Responder IP Address | uint8[4] | IP address of the host responding in the connection, in IP address octets. | | | | | | | |
| Start Time | uint32 | The starting time for the connection chunk. | | | | | | | |
| Application ID | uint32 | Application identification number for the application protocol used in the connection. | | | | | | | |
| Responder Port | uint16 | The port used by the responder in the connection chunk. | | | | | | | |
| Protocol | uint8 | The protocol for the packet containing the user information. | | | | | | | |
| Connection Type | uint8 | The type of connection. | | | | | | | |
| Source Device IP Address | uint8[4] | IP address of the NetFlow device that detected the connection, in IP address octets. | | | | | | | |
| Packets Sent | uint32 | The number of packets sent in the connection chunk. | | | | | | | |
| Packets Received | uint32 | The number of packets received in the connection chunk. | | | | | | | |
| Bytes Sent | uint32 | The number of bytes sent in the connection chunk. | | | | | | | |
| Bytes Received | uint32 | The number of bytes received in the connection chunk. | | | | | | | |
| Connections | uint32 | The number of sessions made in the connection chunk. | | | | | | | |

Connection Chunk Data Block for 5.1.1-6.0.x

The Connection Chunk data block conveys connection data. It stores connection log data that aggregates over a five-minute period. The Connection Chunk data block has a block type of 136 in the series 1 group of blocks. It supersedes block type 119.

The following diagram shows the format of the Connection Chunk data block:





The following table describes the components of the Connection Chunk data block.

Table B-32 Connection Chunk Data Block Fields

| Field | Data Type | Description |
|-------------------------------------|-----------|------------------------------------------------------------------------------------------------------------------------------------------------------------------------------------------------------------|
| Connection Chunk Block Type | uint32 | Initiates a Connection Chunk data block. This value is always 136. |
| Connection Chunk Block Length | uint32 | Total number of bytes in the Connection Chunk data block, including eight bytes for the connection chunk block type and length fields, plus the number of bytes in the connection chunk data that follows. |
| Initiator IP Address | uint8(4) | IP address of the initiator of this type of connection. This is used with the responder IP address to identify identical connections. |
| Responder IP Address | uint8(4) | IP address of the responder to this type of connection. This is used with the initiator IP address to identify identical connections. |
| Start Time | uint32 | The starting time for the connection chunk. |
| Application Protocol | uint32 | Identification number for the protocol used in the connection. |
| Responder Port | uint16 | The port used by the responder in the connection chunk. |

Table B-32 Connection Chunk Data Block Fields (continued)

| Field | Data Type | Description |
|--------------------------------|-----------|--------------------------------------------------------------------------------------|
| Protocol | uint8 | The protocol for the packet containing the user information. |
| Connection Type | uint8 | The type of connection. |
| NetFlow Detector IP Address | uint8[4] | IP address of the NetFlow device that detected the connection, in IP address octets. |
| Packets Sent | uint64 | The number of packets sent in the connection chunk. |
| Packets Received | uint64 | The number of packets received in the connection chunk. |
| Bytes Sent | uint64 | The number of bytes sent in the connection chunk. |
| Bytes Received | uint64 | The number of bytes received in the connection chunk. |
| Connections | uint32 | The number of connections over a five-minute period. |

Connection Statistics Data Block 5.1.1.x

The connection statistics data block is used in connection data messages. Changes to the connection data block between versions 5.1 and 5.1.1 include the addition of new fields to identify associated intrusion events. The connection statistics data block for version 5.1.1.x has a block type of 137. It deprecates block type 126, Connection Statistics Data Block 5.1, page B-130.

For more information on the Connection Statistics Data message, see Connection Statistics Data Message, page 4-52.

The following diagram shows the format of a Connection Statistics data block for 5.1.1:

| Byte | 0 | 1 | 2 | | | | 3 | | |
|------|------------------------------|---------------------|--------------------------------|-----|------------|------------|-----|--|---|
| Bit | 0 1 2 3 4 5 6 7 | 8 9 1 1 1 1 1 1 1 5 | 1 1 1 1 2 2 2 6 7 8 9 0 1 2 | 2 3 | 2 2 4 5 | 2 2 6 7 | 2 2 | | 3 |
| | | Connection Data I | Block Type (137) | | | | | | |
| | Connection Data Block Length | | | | | | | | |
| | | Devic | ce ID | | | | | | |
| | Ingress Zone | | | | | | | | |
| | Ingress Zone, continued | | | | | | | | |
| | Ingress Zone, continued | | | | | | | | |
| | Ingress Zone, continued | | | | | | | | |
| | Egress Zone | | | | | | | | |
| | Egress Zone, continued | | | | | | | | |
| | Egress Zone, continued | | | | | | | | |
| | Egress Zone, continued | | | | | | | | |

| Byte | 0 | | 1 | | | 2 | | | 3 | | | | | | | |
|------|-----------------------------------|------------------------------|------------|-------|------------------|--------|------------|-----|----------|-----|------|--------------------------------------------------------|--------|-------|-----|---|
| Bit | 0 1 2 3 4 5 6 | 7 8 9 1 0 | 1 1 1 2 | 1 3 | 1 1 4 5 | 1 6 | 1 1 7 8 | 1 9 | 2 0 1 | 2 2 | 2 2 | $\begin{bmatrix} 2 & 2 & 2 \\ 4 & 5 & 6 \end{bmatrix}$ | 2 7 | 2 2 9 | 3 0 | 3 |
| | Ingress Interface | | | | | | | | | | | | | | | |
| | | Ingress Interface, continued | | | | | | | | | | | | | | |
| | | | Ingre | ess I | Interfa | ice, | cont | inu | ed | | | | | | | |
| | | | Ingre | ess I | Interfa | ice, | cont | inu | ed | | | | | | | |
| | | | | Eg | ress I | nte | rface | | | | | | | | | |
| | | | Egre | ss I | nterfa | ice, | conti | nue | ed | | | | | | | |
| | | | Egre | ss I | nterfa | ice, | conti | nue | ed | | | | | | | |
| | | | Egre | ss I | nterfa | ce, | conti | nue | ed | | | | | | | |
| | | | | | ator I | | | | | | | | | | | |
| | | | nitiato | | | | | | | | | | | | | |
| | | | nitiato | | | | | | | | | | | | | |
| | Initiator IP Address, continued | | | | | | | | | | | | | | | |
| | | | | | onder | | | | | | | | | | | |
| | | | espon | | | | | | | | | | | | | |
| | | | espon | | | | | | | | | | | | | |
| | | Re | espon | | olicy F | | | nu | nuea | | | | | | | |
| | | | Polic | | nicy r Revisi | | | nue | ad. | | | | | | | |
| | | | | | Revisi | | | | | | | | | | | |
| | | | | | Revisi | | | | | | | | | | | |
| | | | | | Rule | | | | | | | | | | | |
| | Rule | Action | | | | | | |] | Rul | e Re | ason | | | | |
| | Initiator Port Responder Port | | | | | | | | | | | | | | | |
| | TCP Flags Protocol NetFlow Source | | | | | | | | | | | | | | | |
| | | | NetF | low | / Sou | ce, | conti | nue | ed | | | | | | | |
| | | | NetF | low | Sou | ce, | conti | nue | ed | | | | | | | |

| Byte | 0 | 1 | 2 | 3 | | | |
|--------------------------------------------------------|--------------------|----------------------------------------|---------------------------------------------------------|---------------------------------|--|--|--------|
| Bit | 0 1 2 3 4 5 6 7 | 8 9 1 1 1 1 1 1 1 5 NetFlow Sou | 1 1 1 1 2 2 2 2 3 6 7 8 9 0 1 2 3 arce, continued | 2 2 2 2 2 2 3 3 4 5 6 7 8 9 0 1 | | | |
| | Ne | etFlow Source, continu | | Instance ID | | | |
| | Instance ID, cont. | Connecti | on Counter | First Pkt Time | | | |
| | First I | Packet Timestamp, coi | ntinued | Last Pkt Time | | | |
| | Last F | Packet Timestamp, con | ntinued | Initiator Tx Packets | | | |
| | | Initiator Transmitte | d Packets, continued | _ | | | |
| | Initiator | Transmitted Packets, | continued | Resp. Tx Packets | | | |
| | | Responder Transmit | ted Packets, continued | | | | |
| | Responde | r Transmitted Packets | , continued | Initiator Tx Bytes | | | |
| | | Initiator Transmitt | ed Bytes, continued | | | | |
| | Initiator | Initiator Transmitted Bytes, continued | | | | | |
| | | Responder Transmi | tted Bytes, continued | | | | |
| | Respond | er Transmitted Bytes, | continued | User ID | | | |
| | | User ID, continued | | Application Prot. ID | | | |
| | Applio | cation Protocol ID, con | ntinued | URL Category | | | |
| | U | URL Category, continued | | | | | |
| | UI | RL Reputation, contin | ued | Client App ID | | | |
| | Clien | t Application ID, con | tinued | Web App ID | | | |
| Client URL | Web | Application ID, cont | inued | Str. Block Type (0) | | | |
| CKL | Stri | String Block Type, continued | | | | | |
| | Strir | ng Block Length, cont | ntinued Client App. URL | | | | |
| NetBIOS Name String Block Type (0) String Block Length | | | | | | | |
| | | | | | | | NetBIO |

| Byte | 0 | 1 | 2 | 3 | | | |
|-----------------------|----------------------------------------------------|-----------------------------------------------------------|--------------|---|--|--|--|
| Bit | 0 1 2 3 4 5 6 7 | 0 1 2 3 4 5 6 7 8 9 1 1 1 1 1 1 1 1 1 1 1 1 2 2 2 2 2 2 2 | | | | | |
| Client App Version | | String Bloc | k Type (0) | | | | |
| 7 tpp version | String Block Length | | | | | | |
| | | Client Applica | tion Version | | | | |
| | | Monitor Rule 1 | | | | | |
| | | Monitor | Rule 2 | | | | |
| | | Monitor | Rule 3 | | | | |
| | | Monitor | Rule 4 | | | | |
| | Monitor Rule 5 | | | | | | |
| | | Monitor | Rule 6 | | | | |
| | Monitor Rule 7 | | | | | | |
| | Monitor Rule 8 | | | | | | |
| | Sec. Int. Src/Dst Sec. Int. Layer File Event Count | | | | | | |
| | Intrusion E | vent Count | | | | | |

The following table describes the fields of the Connection Statistics data block for 5.1.1.x.

Table B-33 Connection Statistics Data Block 5.1.1.x Fields

| Field | Data Type | Description |
|-----------------------------------------------|-----------|----------------------------------------------------------------------------------------------------------------------------------------------------------------------------------------------------------|
| Connection Statistics Data Block Type | uint32 | Initiates a Connection Statistics data block for 5.1.1.x. The value is always 137. |
| Connection Statistics Data Block Length | uint32 | Number of bytes in the Connection Statistics data block, including eight bytes for the connection statistics block type and length fields, plus the number of bytes in the connection data that follows. |
| Device ID | uint32 | The device that detected the connection event. |
| Ingress Zone | uint8[16] | Ingress security zone in the event that triggered the policy violation. |
| Egress Zone | uint8[16] | Egress security zone in the event that triggered the policy violation. |
| Ingress Interface | uint8[16] | Interface for the inbound traffic. |
| Egress Interface | uint8[16] | Interface for the outbound traffic. |

Table B-33 Connection Statistics Data Block 5.1.1.x Fields (continued)

| Field | Data Type | Description |
|-------------------------------------|-----------|------------------------------------------------------------------------------------------------------------|
| Initiator IP Address | uint8[16] | IP address of the host that initiated the session described in the connection event, in IP address octets. |
| Responder IP Address | uint8[16] | IP address of the host that responded to the initiating host, in IP address octets. |
| Policy Revision | uint8[16] | Revision number of the rule associated with the triggered correlation event, if applicable. |
| Rule ID | uint32 | Internal identifier for the rule that triggered the event, if applicable. |
| Rule Action | uint16 | The action selected in the user interface for that rule (allow, block, and so forth). |
| Rule Reason | uint16 | The reason the rule triggered the event. |
| Initiator Port | uint16 | Port used by the initiating host. |
| Responder Port | uint16 | Port used by the responding host. |
| TCP Flags | uint16 | Indicates any TCP flags for the connection event. |
| Protocol | uint8 | The IANA-specified protocol number. |
| NetFlow Source | uint8[16] | IP address of the NetFlow-enabled device that exported the data for the connection. |
| Instance ID | uint16 | Numerical ID of the Snort instance on the managed device that generated the event. |
| Connection Counter | uint16 | Value used to distinguish between connection events that happen during the same second. |
| First Packet Timestamp | uint32 | UNIX timestamp of the date and time the first packet was exchanged in the session. |
| Last Packet Timestamp | uint32 | UNIX timestamp of the date and time the last packet was exchanged in the session. |
| Initiator Transmitted Packets | uint64 | Number of packets transmitted by the initiating host. |
| Responder Transmitted Packets | uint64 | Number of packets transmitted by the responding host. |
| Initiator Transmitted Bytes | uint64 | Number of bytes transmitted by the initiating host. |
| Responder Transmitted Bytes | uint64 | Number of bytes transmitted by the responding host. |
| User ID | uint32 | Internal identification number for the user who last logged into the host that generated the traffic. |
| Application Protocol ID | uint32 | Application ID of the application protocol. |
| URL Category | uint32 | The internal identification number of the URL category. |
| URL Reputation | uint32 | The internal identification number for the URL reputation. |

Table B-33 Connection Statistics Data Block 5.1.1.x Fields (continued)

| Field | Data Type | Description |
|----------------------------------|-----------|----------------------------------------------------------------------------------------------------------------------------------------------------------------------------------------------------|
| Client Application ID | uint32 | The internal identification number of the detected client application, if applicable. |
| Web Application ID | uint32 | The internal identification number of the detected web application, if applicable. |
| String Block Type | uint32 | Initiates a String data block for the client application URL. This value is always 0. |
| String Block Length | uint32 | Number of bytes in the client application URL String data block, including eight bytes for the string block type and length fields, plus the number of bytes in the client application URL string. |
| Client Application URL | string | URL the client application accessed, if applicable (/files/index.html, for example). |
| String Block Type | uint32 | Initiates a String data block for the host NetBIOS name. This value is always 0. |
| String Block Length | uint32 | Number of bytes in the String data block, including eight bytes for the string block type and length fields, plus the number of bytes in the NetBIOS name string. |
| NetBIOS Name | string | Host NetBIOS name string. |
| String Block Type | uint32 | Initiates a String data block for the client application version. This value is always 0. |
| String Block Length | uint32 | Number of bytes in the String data block for the client application version, including eight bytes for the string block type and length, plus the number of bytes in the version. |
| Client Application Version | string | Client application version. |
| Monitor Rule 1 | uint32 | The ID of the first monitor rule associated with the connection event. |
| Monitor Rule 2 | uint32 | The ID of the second monitor rule associated with the connection event. |
| Monitor Rule 3 | uint32 | The ID of the third monitor rule associated with the connection event. |
| Monitor Rule 4 | uint32 | The ID of the fourth monitor rule associated with the connection event. |
| Monitor Rule 5 | uint32 | The ID of the fifth monitor rule associated with the connection event. |
| Monitor Rule 6 | uint32 | The ID of the sixth monitor rule associated with the connection event. |
| Monitor Rule 7 | uint32 | The ID of the seventh monitor rule associated with the connection event. |
| Monitor Rule 8 | uint32 | The ID of the eighth monitor rule associated with the connection event. |

Table B-33 Connection Statistics Data Block 5.1.1.x Fields (continued)

| Field | Data Type | Description |
|-------------------------------------------|-----------|----------------------------------------------------------------------------------------|
| Security Intelligence Source/ Destination | uint8 | Whether the source or destination IP address matched the IP block list. |
| Security Intelligence Layer | uint8 | The IP layer that matched the IP block list. |
| File Event Count | uint16 | Value used to distinguish between file events that happen during the same second. |
| Intrusion Event Count | uint16 | Value used to distinguish between intrusion events that happen during the same second. |

Connection Statistics Data Block 5.3

The connection statistics data block is used in connection data messages. Changes to the connection data block between versions 5.2.x and 5.3 include the addition of new fields for NetFlow information. The connection statistics data block for version 5.3 has a block type of 152 in the series 1 group of blocks. It deprecates block type 144, Connection Statistics Data Block 5.2.x, page B-136.

You request connection event records by setting the extended event flag—bit 30 in the Request Flags field—in the request message with an event version of 10 and an event code of 71. See Request Flags, page 2-11. If you enable bit 23, an extended event header is included in the record.

For more information on the Connection Statistics Data message, see Connection Statistics Data Message, page 4-52.

The following diagram shows the format of a Connection Statistics data block for 5.3+:

| Byte | 0 | 1 | 2 | 3 | | | |
|------|----------------------------------|---------------------|--------------------------------------|------------------------------------|--|--|--|
| Bit | 0 1 2 3 4 5 6 7 | 8 9 1 1 1 1 1 1 1 5 | 1 1 1 1 2 2 2 2 2 6 7 8 9 0 1 2 3 | 2 2 2 2 2 2 3 3 4 5 6 7 8 9 0 1 | | | |
| | Connection Data Block Type (152) | | | | | | |
| | Connection Data Block Length | | | | | | |
| | Device ID | | | | | | |
| | Ingress Zone | | | | | | |
| | Ingress Zone, continued | | | | | | |
| | Ingress Zone, continued | | | | | | |
| | Ingress Zone, continued | | | | | | |
| | Egress Zone | | | | | | |
| | Egress Zone, continued | | | | | | |

| Byte | 0 | 1 | 2 | 3 | | | | | |
|------|----------------------------|-----------------------|-----------------------------------------------------------------------------------------------------|------------------------------------|--|--|--|--|--|
| Bit | 0 1 2 3 4 5 6 7 | 8 9 1 1 1 1 1 1 1 1 5 | 1 1 1 1 1 2 2 2 2 6 7 8 9 0 1 2 3 | 2 2 2 2 2 2 3 3 4 5 6 7 8 9 0 1 | | | | | |
| | Egress Zone, continued | | | | | | | | |
| | Egress Zone, continued | | | | | | | | |
| | | Ingress Interface | | | | | | | |
| | | Ingress Interfa | ace, continued | | | | | | |
| | | Ingress Interfa | ace, continued | | | | | | |
| | | Ingress Interfa | ace, continued | | | | | | |
| | | Egress I | nterface | | | | | | |
| | | Egress Interfa | ce, continued | | | | | | |
| | | Egress Interfa | ce, continued | | | | | | |
| | | Egress Interfa | ice, continued | | | | | | |
| | | Initiator II | P Address | | | | | | |
| | | Initiator IP Add | lress, continued | | | | | | |
| | | Initiator IP Add | lress, continued | | | | | | |
| | | Initiator IP Add | lress, continued | | | | | | |
| | | Responder | IP Address | | | | | | |
| | | Responder IP Ac | | | | | | | |
| | | Responder IP Ad | ldress, continued | | | | | | |
| | | Responder IP Ad | | | | | | | |
| | | Policy F | | | | | | | |
| | | Policy Revision | | | | | | | |
| | | Policy Revision | | | | | | | |
| | Policy Revision, continued | | | | | | | | |
| | Rule ID | | | | | | | | |
| | | Action | Rule R | | | | | | |
| | | or Port | Respond | | | | | | |
| | TCP | Flags | Protocol | NetFlow Source | | | | | |

| Byte | 0 | 1 | 2 | 3 | | | |
|---------------|------------------------------------------|---------------------------|-------------------------------------------------|-------------------------|--|--|--|
| Bit | 0 1 2 3 4 5 6 7 | 8 9 1 1 1 1 1 1 1 1 1 5 | 8 9 1 1 1 1 1 1 1 1 1 1 1 1 1 1 1 1 2 2 2 2 3 4 | | | | |
| | NetFlow Source, continued | | | | | | |
| | | NetFlow Source | e, continued | | | | |
| | | NetFlow Source | e, continued | | | | |
| | N | etFlow Source, continued | d | Instance ID | | | |
| | Instance ID, cont. | Connection | Counter | First Pkt Time | | | |
| | First l | Packet Timestamp, contin | nued | Last Pkt Time | | | |
| | Last I | Packet Timestamp, contin | nued | Initiator Tx Packets | | | |
| | | Initiator Transmitted | Packets, continued | | | | |
| | Initiator | Transmitted Packets, con | ntinued | Resp. Tx Packets | | | |
| | Responder Transmitted Packets, continued | | | | | | |
| | Responde | Initiator Tx Bytes | | | | | |
| | Initiator Transmitted Bytes, continued | | | | | | |
| | Initiato | r Transmitted Bytes, con | tinued | Resp. Tx Bytes | | | |
| | | Responder Transmitte | ed Bytes, continued | | | | |
| | Respond | er Transmitted Bytes, co | ntinued | User ID | | | |
| | | User ID, continued | | Application Prot. ID | | | |
| | Appli | cation Protocol ID, conti | nued | URL Category | | | |
| | U | JRL Category, continued | | URL Reputation | | | |
| | U | RL Reputation, continued | d | Client App ID | | | |
| | Clier | nt Application ID, contin | ued | Web App ID | | | |
| Client URL | Web | Str. Block Type (0) | | | | | |
| | Str | ing Block Type, continue | ed | String Block Length | | | |
| | Strii | ng Block Length, continu | ied | Client App. URL | | | |
| | | | | | | | |

| Byte | 0 | 1 | 2 | 3 |
|-----------------------|---------------------------------------------------------|---------------------|-----------------------------------------------------------------------------------------------|----------------------------------|
| Bit | 0 1 2 3 4 5 6 7 | 8 9 1 1 1 1 1 1 1 5 | 1 1 1 1 2 2 2 2 6 7 8 9 0 1 2 3 | 2 2 2 2 2 3 3 4 5 6 7 8 9 0 1 |
| NetBIOS Name | | String Bloc | ck Type (0) | |
| Ivaille | | String Blo | ck Length | |
| | | NetBIOS | S Name | |
| Client App Version | | String Bloo | ck Type (0) | |
| App version | | String Blo | ck Length | |
| | | Client Applica | tion Version | |
| | | Monitor | r Rule 1 | |
| | | Monitor | r Rule 2 | |
| Monitor Rule 3 | | | | |
| | | Monitor | r Rule 4 | |
| | Monitor Rule 5 | | | |
| | | Monitor | r Rule 6 | |
| | | Monitor | r Rule 7 | |
| | | Monitor | r Rule 8 | |
| | Sec. Int. Src/Dst | Sec. Int. Layer | File Eve | nt Count |
| | Intrusion E | vent Count | Initiator | Country |
| | Responde | r Country | IOC N | umber |
| | Source Autonomous System Destination Autonomous System | | | |
| | | | | |
| | SNMP In SNMP Out | | P Out | |
| | Source TOS | Destination TOS | Source Mask | Destination Mask |

The following table describes the fields of the Connection Statistics data block for 5.3.

Table B-34 Connection Statistics Data Block 5.3+ Fields

| Field | Data Type | Description | |
|-----------------------------------------------|-----------|----------------------------------------------------------------------------------------------------------------------------------------------------------------------------------------------------------|--|
| Connection Statistics Data Block Type | uint32 | Initiates a Connection Statistics data block for 5.3. The value is always 152. | |
| Connection Statistics Data Block Length | uint32 | Number of bytes in the Connection Statistics data block, including eight bytes for the connection statistics block type and length fields, plus the number of bytes in the connection data that follows. | |
| Device ID | uint32 | The device that detected the connection event. | |
| Ingress Zone | uint8[16] | Ingress security zone in the event that triggered the policy violation. | |
| Egress Zone | uint8[16] | Egress security zone in the event that triggered the policy violation. | |
| Ingress Interface | uint8[16] | Interface for the inbound traffic. | |
| Egress Interface | uint8[16] | Interface for the outbound traffic. | |
| Initiator IP Address | uint8[16] | IP address of the host that initiated the session described in the connection event, in IP address octets. | |
| Responder IP Address | uint8[16] | IP address of the host that responded to the initiating host, in IP address octets. | |
| Policy Revision | uint8[16] | Revision number of the rule associated with the triggered correlation event, if applicable. | |
| Rule ID | uint32 | Internal identifier for the rule that triggered the event, if applicable. | |
| Rule Action | uint16 | The action selected in the user interface for that rule (allow, block, and so forth). | |
| Rule Reason | uint16 | The reason the rule triggered the event. | |
| Initiator Port | uint16 | Port used by the initiating host. | |
| Responder Port | uint16 | Port used by the responding host. | |
| TCP Flags | uint16 | Indicates any TCP flags for the connection event. | |
| Protocol | uint8 | The IANA-specified protocol number. | |
| NetFlow Source | uint8[16] | IP address of the NetFlow-enabled device that exported the data for the connection. | |
| Instance ID | uint16 | Numerical ID of the Snort instance on the managed device that generated the event. | |
| Connection Counter | uint16 | Value used to distinguish between connection events that happen during the same second. | |
| First Packet Timestamp | uint32 | UNIX timestamp of the date and time the first packet was exchanged in the session. | |
| Last Packet Timestamp | uint32 | UNIX timestamp of the date and time the last packet was exchanged in the session. | |

Table B-34 Connection Statistics Data Block 5.3+ Fields (continued)

| Field | Data Type | Description | |
|-------------------------------------|-----------|----------------------------------------------------------------------------------------------------------------------------------------------------------------------------------------------------|--|
| Initiator Transmitted Packets | uint64 | Number of packets transmitted by the initiating host. | |
| Responder Transmitted Packets | uint64 | Number of packets transmitted by the responding host. | |
| Initiator Transmitted Bytes | uint64 | Number of bytes transmitted by the initiating host. | |
| Responder Transmitted Bytes | uint64 | Number of bytes transmitted by the responding host. | |
| User ID | uint32 | Internal identification number for the user who last logged into the host that generated the traffic. | |
| Application Protocol ID | uint32 | Application ID of the application protocol. | |
| URL Category | uint32 | The internal identification number of the URL category. | |
| URL Reputation | uint32 | The internal identification number for the URL reputation. | |
| Client Application ID | uint32 | The internal identification number of the detected client application, if applicable. | |
| Web Application ID | uint32 | The internal identification number of the detected web application, if applicable. | |
| String Block Type | uint32 | Initiates a String data block for the client application URL. This value is always 0. | |
| String Block Length | uint32 | Number of bytes in the client application URL String data block, including eight bytes for the string block type and length fields, plus the number of bytes in the client application URL string. | |
| Client Application URL | string | URL the client application accessed, if applicable (/files/index.html, for example). | |
| String Block Type | uint32 | Initiates a String data block for the host NetBIOS name. This value is always 0. | |
| String Block Length | uint32 | Number of bytes in the String data block, including eight bytes for the string block type and length fields, plus the number of bytes in the NetBIOS name string. | |
| NetBIOS Name | string | Host NetBIOS name string. | |
| String Block Type | uint32 | Initiates a String data block for the client application version. This value is always 0. | |
| String Block Length | uint32 | Number of bytes in the String data block for the client application version, including eight bytes for the string block type and length, plus the number of bytes in the version. | |
| Client Application Version | string | Client application version. | |

Table B-34 Connection Statistics Data Block 5.3+ Fields (continued)

| Field | Data Type | Description | |
|-------------------------------------------|-----------|----------------------------------------------------------------------------------------|--|
| Monitor Rule 1 | uint32 | The ID of the first monitor rule associated with the connection event. | |
| Monitor Rule 2 | uint32 | The ID of the second monitor rule associated with the connection event. | |
| Monitor Rule 3 | uint32 | The ID of the third monitor rule associated with the connection event. | |
| Monitor Rule 4 | uint32 | The ID of the fourth monitor rule associated with the connection event. | |
| Monitor Rule 5 | uint32 | The ID of the fifth monitor rule associated with the connection event. | |
| Monitor Rule 6 | uint32 | The ID of the sixth monitor rule associated with the connection event. | |
| Monitor Rule 7 | uint32 | The ID of the seventh monitor rule associated with the connection event. | |
| Monitor Rule 8 | uint32 | The ID of the eighth monitor rule associated with the connection event. | |
| Security Intelligence Source/ Destination | uint8 | Whether the source or destination IP address matched the IP block list. | |
| Security Intelligence Layer | uint8 | The IP layer that matched the IP block list. | |
| File Event Count | uint16 | Value used to distinguish between file events that happen during the same second. | |
| Intrusion Event Count | uint16 | Value used to distinguish between intrusion events that happen during the same second. | |
| Initiator Country | uint16 | Code for the country of the initiating host. | |
| Responder Country | uint 16 | Code for the country of the responding host. | |
| IOC Number | uint16 | ID Number of the compromise associated with this event. | |
| Source Autonomous System | uint32 | Autonomous system number of the source, either origin or peer. | |
| Destination Autonomous System | uint32 | Autonomous system number of the destination, either origin or peer. | |
| SNMP Input | uint16 | SNMP index of the input interface. | |
| SNMP Output | uint16 | SNMP index of the output interface. | |
| Source TOS | uint8 | Type of Service byte setting for the incoming interface. | |
| Destination TOS | uint8 | Type of Service byte setting for the outgoing interface. | |

Table B-34 Connection Statistics Data Block 5.3+ Fields (continued)

| Field | Data Type | Description |
|------------------|-----------|----------------------------------|
| Source Mask | uint8 | Source address prefix mask. |
| Destination Mask | uint8 | Destination address prefix mask. |

Connection Statistics Data Block 5.3.1

Byte

Bit

The connection statistics data block is used in connection data messages. The only changes to the connection data block between versions 5.3 and 5.3.1 is the addition of a security context field. The connection statistics data block for version 5.3.1 has a block type of 154 in the series 1 group of blocks. It deprecates block type 152, Connection Statistics Data Block 5.3, page B-151.

You request connection event records by setting the extended event flag—bit 30 in the Request Flags field—in the request message with an event version of 11 and an event code of 71. See Request Flags, page 2-11. If you enable bit 23, an extended event header is included in the record. For more information on the Connection Statistics Data message, see Connection Statistics Data Message, page 4-52.

The following diagram shows the format of a Connection Statistics data block for 5.3.1:

| 0 | 1 | 2 | 3 |
|------------------------------|------------------------|------------------------------------|------------------------------------|
| 0 1 2 3 4 5 6 7 | 8 9 1 1 1 1 1 1 1 5 | 1 1 1 1 2 2 2 2 6 7 8 9 0 1 2 3 | 2 2 2 2 2 2 3 3 4 5 6 7 8 9 0 1 |
| | Connection Data I | Block Type (154) | |
| | Connection Data | a Block Length | |
| | Devic | e ID | |
| | Ingress | Zone | |
| | Ingress Zone | e, continued | |
| | Ingress Zone | e, continued | |
| | Ingress Zone | e, continued | |
| | Egress Zone | | |
| Egress Zone, continued | | | |
| | Egress Zone, continued | | |
| Egress Zone, continued | | | |
| Ingress Interface | | | |
| Ingress Interface, continued | | | |
| Ingress Interface, continued | | | |
| | Ingress Interfa | ce, continued | |

| Byte | 0 | 1 | 2 | 3 | |
|------|---------------------------------------|---------------------------------|--------------------------------------|------------------------------------|--|
| Bit | 0 1 2 3 4 5 6 7 | 8 9 1 1 1 1 1 1 1 5 | 1 1 1 1 2 2 2 2 2 6 7 8 9 0 1 2 3 | 2 2 2 2 2 2 3 3 4 5 6 7 8 9 0 1 | |
| | | Egress Interface | | | |
| | | Egress Interfa | ce, continued | | |
| | | Egress Interfa | ce, continued | | |
| | | Egress Interfa | ce, continued | | |
| | | Initiator II | P Address | | |
| | | Initiator IP Add | ress, continued | | |
| | | Initiator IP Add | ress, continued | | |
| | | Initiator IP Add | ress, continued | | |
| | | Responder | IP Address | | |
| | | Responder IP Ad | dress, continued | | |
| | | Responder IP Address, continued | | | |
| | | Responder IP Address, continued | | | |
| | Policy Revision | | | | |
| | Policy Revision, continued | | | | |
| | Policy Revision, continued | | | | |
| | Policy Revision, continued | | | | |
| | | Rule ID | | | |
| | Rule A | Action | Rule R | leason | |
| | Initiato | or Port | Respond | der Port | |
| | TCP | Flags | Protocol | NetFlow Source | |
| | NetFlow Source, continued | | | | |
| | NetFlow Source, continued | | | | |
| | NetFlow Source, continued | | | | |
| | NetFlow Source, continued Instance ID | | | | |
| | Instance ID, cont. | Connectio | n Counter | First Pkt Time | |
| | First P | acket Timestamp, cont | inued | Last Pkt Time | |

| Byte | 0 | 1 | 2 | 3 |
|-----------------------|-----------------------------------------|---------------------------|-----------------------------------------------------------------------------------------------------------|------------------------------------|
| Bit | 0 1 2 3 4 5 6 7 | 8 9 1 1 1 1 1 1 1 1 5 | 1 1 1 1 1 2 2 2 2 2 6 7 8 9 0 1 2 3 | 2 2 2 2 2 2 3 3 4 5 6 7 8 9 0 1 |
| | Last Packet Timestamp, continued | | | Initiator Tx Packets |
| | | Initiator Transmitted | Packets, continued | |
| | Initiator | Transmitted Packets, co | ontinued | Resp. Tx Packets |
| | | Responder Transmitte | ed Packets, continued | |
| | Responde | er Transmitted Packets, | continued | Initiator Tx Bytes |
| | | Initiator Transmitte | d Bytes, continued | |
| | Initiato | or Transmitted Bytes, con | ntinued | Resp. Tx Bytes |
| | | Responder Transmitt | ed Bytes, continued | |
| | Respond | ler Transmitted Bytes, co | ontinued | User ID |
| | | User ID, continued | | Application Prot. ID |
| | Appli | cation Protocol ID, cont | tinued | URL Category |
| | URL Category, continued URL Reputation | | | |
| | URL Reputation, continued Client App ID | | | |
| | Clie | nt Application ID, contin | nued | Web App ID |
| Client URL | We | b Application ID, contin | nued | Str. Block Type (0) |
| | Str | ing Block Type, continu | ued | String Block Length |
| | Stri | ng Block Length, contin | nued | Client App. URL |
| NetBIOS Name | | String Bloc | k Type (0) | |
| | String Block Length | | | |
| | NetBIOS Name | | | |
| Client App Version | | | | |
| | | | | |
| | Client Application Version | | | |
| | Monitor Rule 1 | | | |
| | | Monitor | Rule 2 | |

Byte

Bit

| 0 | 1 | 2 | 3 | | |
|-----------------------------|------------------------------|-----------------------------------------------------------------------------------------------|------------------------------------|--|--|
| 0 1 2 3 4 5 6 7 | 8 9 1 1 1 1 1 1 1 1 5 | 1 1 1 1 2 2 2 2 6 7 8 9 0 1 2 3 | 2 2 2 2 2 2 3 3 4 5 6 7 8 9 0 1 | | |
| | Monitor | Rule 3 | | | |
| | Monitor | Rule 4 | | | |
| | Monitor | Rule 5 | | | |
| | Monitor | Rule 6 | | | |
| | Monitor | Rule 7 | | | |
| | Monitor | Rule 8 | | | |
| Sec. Int. Src/Dst | Sec. Int. Layer | File Event Count | | | |
| Intrusion E | vent Count | Initiator Country | | | |
| Responde | Responder Country IOC Number | | | | |
| | Source Autono | mous System | | | |
| | Destination Auto | nomous System | | | |
| SNM | IP In | SNMP Out | | | |
| Source TOS | Destination TOS | Source Mask | Destination Mask | | |
| | Security Context | | | | |
| | Security Context, continued | | | | |
| Security Context, continued | | | | | |
| | Security Context, continued | | | | |

The following table describes the fields of the Connection Statistics data block for 5.3.1.

Table B-35 Connection Statistics Data Block 5.3.1 Fields

| Field | Data Type | Description |
|-----------------------------------------------|-----------|----------------------------------------------------------------------------------------------------------------------------------------------------------------------------------------------------------|
| Connection Statistics Data Block Type | uint32 | Initiates a Connection Statistics data block for 5.3.1+. The value is always 154. |
| Connection Statistics Data Block Length | uint32 | Number of bytes in the Connection Statistics data block, including eight bytes for the connection statistics block type and length fields, plus the number of bytes in the connection data that follows. |
| Device ID | uint32 | The device that detected the connection event. |

Table B-35 Connection Statistics Data Block 5.3.1 Fields (continued)

| Field | Data Type | Description | |
|-------------------------------------|-----------|------------------------------------------------------------------------------------------------------------|--|
| Ingress Zone | uint8[16] | Ingress security zone in the event that triggered the policy violation. | |
| Egress Zone | uint8[16] | Egress security zone in the event that triggered the policy violation. | |
| Ingress Interface | uint8[16] | Interface for the inbound traffic. | |
| Egress Interface | uint8[16] | Interface for the outbound traffic. | |
| Initiator IP Address | uint8[16] | IP address of the host that initiated the session described in the connection event, in IP address octets. | |
| Responder IP Address | uint8[16] | IP address of the host that responded to the initiating host, in IP address octets. | |
| Policy Revision | uint8[16] | Revision number of the rule associated with the triggered correlation event, if applicable. | |
| Rule ID | uint32 | Internal identifier for the rule that triggered the event, if applicable. | |
| Rule Action | uint16 | The action selected in the user interface for that rule (allow, block, and so forth). | |
| Rule Reason | uint16 | The reason the rule triggered the event. | |
| Initiator Port | uint16 | Port used by the initiating host. | |
| Responder Port | uint16 | Port used by the responding host. | |
| TCP Flags | uint16 | Indicates any TCP flags for the connection event. | |
| Protocol | uint8 | The IANA-specified protocol number. | |
| NetFlow Source | uint8[16] | IP address of the NetFlow-enabled device that exported the data for the connection. | |
| Instance ID | uint16 | Numerical ID of the Snort instance on the managed device that generated the event. | |
| Connection Counter | uint16 | Value used to distinguish between connection events that happen during the same second. | |
| First Packet Timestamp | uint32 | UNIX timestamp of the date and time the first packet was exchanged in the session. | |
| Last Packet Timestamp | uint32 | UNIX timestamp of the date and time the last packet was exchanged in the session. | |
| Initiator Transmitted Packets | uint64 | Number of packets transmitted by the initiating host. | |
| Responder Transmitted Packets | uint64 | Number of packets transmitted by the responding host. | |
| Initiator Transmitted Bytes | uint64 | Number of bytes transmitted by the initiating host. | |
| Responder Transmitted Bytes | uint64 | Number of bytes transmitted by the responding host. | |

Table B-35 Connection Statistics Data Block 5.3.1 Fields (continued)

| Field | Data Type | Description | |
|----------------------------------|-----------|----------------------------------------------------------------------------------------------------------------------------------------------------------------------------------------------------|--|
| User ID | uint32 | Internal identification number for the user who last logged into the host that generated the traffic. | |
| Application Protocol ID | uint32 | Application ID of the application protocol. | |
| URL Category | uint32 | The internal identification number of the URL category. | |
| URL Reputation | uint32 | The internal identification number for the URL reputation. | |
| Client Application ID | uint32 | The internal identification number of the detected client application, if applicable. | |
| Web Application ID | uint32 | The internal identification number of the detected web application, if applicable. | |
| String Block Type | uint32 | Initiates a String data block for the client application URL. This value is always 0. | |
| String Block Length | uint32 | Number of bytes in the client application URL String data block, including eight bytes for the string block type and length fields, plus the number of bytes in the client application URL string. | |
| Client Application URL | string | URL the client application accessed, if applicable (/files/index.html, for example). | |
| String Block Type | uint32 | Initiates a String data block for the host NetBIOS name. This value is always 0. | |
| String Block Length | uint32 | Number of bytes in the String data block, including eight bytes for the string block type and length fields, plus the number of bytes in the NetBIOS name string. | |
| NetBIOS Name | string | Host NetBIOS name string. | |
| String Block Type | uint32 | Initiates a String data block for the client application version. This value is always 0. | |
| String Block Length | uint32 | Number of bytes in the String data block for the client application version, including eight bytes for the string block type and length, plus the number of bytes in the version. | |
| Client Application Version | string | Client application version. | |
| Monitor Rule 1 | uint32 | The ID of the first monitor rule associated with the connection event. | |
| Monitor Rule 2 | uint32 | The ID of the second monitor rule associated with the connection event. | |
| Monitor Rule 3 | uint32 | The ID of the third monitor rule associated with the connection event. | |
| Monitor Rule 4 | uint32 | The ID of the fourth monitor rule associated with the connection event. | |
| Monitor Rule 5 | uint32 | The ID of the fifth monitor rule associated with the connection event. | |

Table B-35 Connection Statistics Data Block 5.3.1 Fields (continued)

| Field | Data Type | Description |
|-------------------------------------------|-----------|----------------------------------------------------------------------------------------------------------------------------------------------------------------------------------------|
| Monitor Rule 6 | uint32 | The ID of the sixth monitor rule associated with the connection event. |
| Monitor Rule 7 | uint32 | The ID of the seventh monitor rule associated with the connection event. |
| Monitor Rule 8 | uint32 | The ID of the eighth monitor rule associated with the connection event. |
| Security Intelligence Source/ Destination | uint8 | Whether the source or destination IP address matched the IP block list. |
| Security Intelligence Layer | uint8 | The IP layer that matched the IP block list. |
| File Event Count | uint16 | Value used to distinguish between file events that happen during the same second. |
| Intrusion Event Count | uint16 | Value used to distinguish between intrusion events that happen during the same second. |
| Initiator Country | uint16 | Code for the country of the initiating host. |
| Responder Country | uint 16 | Code for the country of the responding host. |
| IOC Number | uint16 | ID Number of the compromise associated with this event. |
| Source Autonomous System | uint32 | Autonomous system number of the source, either origin or peer. |
| Destination Autonomous System | uint32 | Autonomous system number of the destination, either origin or peer. |
| SNMP Input | uint16 | SNMP index of the input interface. |
| SNMP Output | uint16 | SNMP index of the output interface. |
| Source TOS | uint8 | Type of Service byte setting for the incoming interface. |
| Destination TOS | uint8 | Type of Service byte setting for the outgoing interface. |
| Source Mask | uint8 | Source address prefix mask. |
| Destination Mask | uint8 | Destination address prefix mask. |
| Security Context | uint8(16) | ID number for the security context (virtual firewall) that the traffic passed through. Note that the system only populates this field for ASA FirePOWER devices in multi-context mode. |

Connection Statistics Data Block 5.4

The connection statistics data block is used in connection data messages. Several new fields have been added to the Connection Statistics Data Block for 5.4. Fields have been added to support SSL connections, HTTP redirection, and network analysis policies. The connection statistics data block for version 5.4 has a block type of 155 in the series 1 group of blocks. It deprecates block type 154, Connection Statistics Data Block 5.3.1, page B-158.

You request connection event records by setting the extended event flag—bit 30 in the Request Flags field—in the request message with an event version of 12 and an event code of 71. See Request Flags, page 2-11. If you enable bit 23, an extended event header is included in the record.

For more information on the Connection Statistics Data message, see Connection Statistics Data Message, page 4-52.

The following diagram shows the format of a Connection Statistics data block for 5.4:

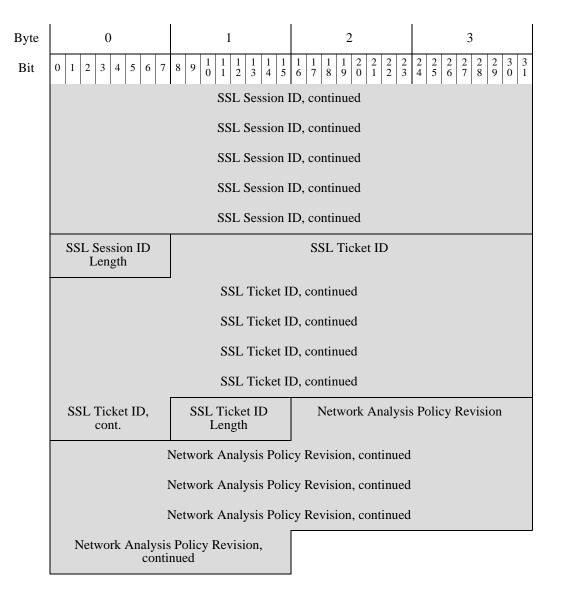
| Byte | 0 | 1 | 0 1 2 3 | | | | | | | | |
|------|------------------------------|-------------------------|------------------------------------|------------------------------------|--|--|--|--|--|--|--|
| Bit | 0 1 2 3 4 5 6 7 | | 1 1 1 1 2 2 2 2 6 7 8 9 0 1 2 3 | 2 2 2 2 2 2 3 3 4 5 6 7 8 9 0 1 | | | | | | | |
| | | Connection Data B | lock Type (155) | | | | | | | | |
| | | Connection Data | Block Length | | | | | | | | |
| | | Device | e ID | | | | | | | | |
| | | Ingress | Zone | | | | | | | | |
| | | Ingress Zone, | continued | | | | | | | | |
| | | Ingress Zone, | continued | | | | | | | | |
| | | Ingress Zone, continued | | | | | | | | | |
| | | Egress Zone | | | | | | | | | |
| | | Egress Zone, | continued | | | | | | | | |
| | | Egress Zone, | continued | | | | | | | | |
| | Egress Zone, continued | | | | | | | | | | |
| | | Ingress In | terface | | | | | | | | |
| | | Ingress Interfac | e, continued | | | | | | | | |
| | | Ingress Interfac | e, continued | | | | | | | | |
| | Ingress Interface, continued | | | | | | | | | | |
| | | Egress In | terface | | | | | | | | |
| | | Egress Interfac | e, continued | | | | | | | | |

| Byte | 0 | 1 | 2 | 3 | | | | | |
|------|--------------------|------------------------|-----------------------------------------------------------------------------------------------------------|------------------------------------|--|--|--|--|--|
| Bit | 0 1 2 3 4 5 6 7 | 8 9 1 1 1 1 1 1 1 5 | 1 1 1 1 1 2 2 2 2 2 6 7 8 9 0 1 2 3 | 2 2 2 2 2 2 3 3 4 5 6 7 8 9 0 1 | | | | | |
| | | Egress Interfa | ce, continued | | | | | | |
| | | Egress Interfa | ce, continued | | | | | | |
| | | Initiator IF | Address | | | | | | |
| | | Initiator IP Add | ress, continued | | | | | | |
| | | Initiator IP Add | ress, continued | | | | | | |
| | | Initiator IP Add | ress, continued | | | | | | |
| | | Responder 1 | IP Address | | | | | | |
| | | Responder IP Ad | dress, continued | | | | | | |
| | | Responder IP Ad | dress, continued | | | | | | |
| | | Responder IP Ad | dress, continued | | | | | | |
| | Policy Revision | | | | | | | | |
| | | Policy Revision | on, continued | | | | | | |
| | | Policy Revision | on, continued | | | | | | |
| | | Policy Revision | on, continued | | | | | | |
| | Rule ID | | | | | | | | |
| | Rule A | Action | Rule R | leason | | | | | |
| | Initiato | or Port | Respond | ler Port | | | | | |
| | TCP I | Flags | Protocol | NetFlow Source | | | | | |
| | | NetFlow Sour | ce, continued | | | | | | |
| | | NetFlow Sour | ce, continued | | | | | | |
| | | NetFlow Sour | ce, continued | | | | | | |
| | Ne | tFlow Source, continue | ed | Instance ID | | | | | |
| | Instance ID, cont. | Connection | n Counter | First Pkt Time | | | | | |
| | First P | acket Timestamp, cont | inued | Last Pkt Time | | | | | |
| | Last P | acket Timestamp, cont | inued | Initiator Tx Packets | | | | | |

| Byte | 0 | 1 | | 2 | 3 | | | | |
|-----------------------|-------------------|------------------------------------|--------------|----------------|------------------------|--|--|--|--|
| Bit | 0 1 2 3 4 5 6 7 8 | 2 2 2 2 2 2 3 3 4 5 6 7 8 9 0 1 | | | | | | | |
| | | Initiator Transm | tted Packe | ts, continued | | | | | |
| | Initiator Tı | ansmitted Packet | s, continue | d | Resp. Tx Packets | | | | |
| | I | Responder Transr | nitted Pack | ets, continued | | | | | |
| | Responder 7 | Transmitted Pack | ets, continu | ied | Initiator Tx Bytes | | | | |
| | | Initiator Transn | nitted Bytes | s, continued | | | | | |
| | Initiator T | ransmitted Bytes | , continued | l | Resp. Tx Bytes | | | | |
| | | Responder Trans | mitted Byt | es, continued | | | | | |
| | Responder | Transmitted Byte | es, continue | ed | User ID | | | | |
| | | User ID, continue | ed | | Application Prot. ID | | | | |
| | Applicat | ion Protocol ID, | continued | | URL Category | | | | |
| | UR | L Category, conti | nued | | URL Reputation | | | | |
| | URL | Reputation, con | inued | | Client App ID | | | | |
| | Client A | Application ID, c | ontinued | | Web App ID | | | | |
| | Web A | application ID, co | ntinued | | Str. Block Type (0) | | | | |
| Client URL | String | g Block Type, con | ntinued | | String Block Length | | | | |
| | String | Block Length, co | ntinued | | Client App. URL | | | | |
| S | | String I | Block Type | (0) | | | | | |
| NetBIOS Name | | String | Block Leng | gth | | | | | |
| Z | | NetB | IOS Name. | | | | | | |
| t sion | | String I | Block Type | (0) | | | | | |
| Client App Version | | String | Block Leng | gth | | | | | |
| Ap] | | Client App | lication Ve | ersion | | | | | |
| | | Mor | itor Rule 1 | | | | | | |
| | | Mor | itor Rule 2 | | | | | | |
| | | Mor | itor Rule 3 | | | | | | |

| Byte | 0 | 1 | 2 3 | | | | | | | | |
|-----------------|-------------------|-----------------------|-----------------------------------------------------------------------------------------------------|-----------------------------------------------------------------------------------------------|--|--|--|--|--|--|--|
| Bit | 0 1 2 3 4 5 6 7 | 8 9 1 1 1 1 1 1 1 1 5 | 1 1 1 1 2 2 2 2 2 6 7 8 9 0 1 2 3 | 2 2 2 2 2 2 3 3 4 5 6 7 8 9 0 1 | | | | | | | |
| | | Monitor | Rule 4 | | | | | | | | |
| | | Monitor | Rule 5 | | | | | | | | |
| | | Monitor | Rule 6 | | | | | | | | |
| | | Monitor | Rule 7 | | | | | | | | |
| | | Monitor | · Rule 8 | | | | | | | | |
| | Sec. Int. Src/Dst | Sec. Int. Layer | File Ever | nt Count | | | | | | | |
| | Intrusion E | vent Count | Initiator | Country | | | | | | | |
| | Responde | | IOC N | umber | | | | | | | |
| | | Source Autono | | | | | | | | | |
| | | | conomous System | | | | | | | | |
| | SNM | | SNMI | | | | | | | | |
| | Source TOS | Destination TOS | Source Mask | Destination Mask | | | | | | | |
| | | Security | | | | | | | | | |
| | | Security Conte | | | | | | | | | |
| | | Security Conte | | | | | | | | | |
| . | VLA | Security Conte | | rk Type (0) | | | | | | | |
| д Ноѕ | String Block Typ | | String Block Type (0) String Block Length | | | | | | | | |
| Referenced Host | String Block Le | | Referenced Host | | | | | | | | |
| Refe | String Brook Ze | ngui, continued | recording | 11 05 0 | | | | | | | |
| ent | | String Bloc | k Type (0) | | | | | | | | |
| User Agent | | String Blo | ck Length | | | | | | | | |
| ns | | User Agent | | | | | | | | | |
| errer | | String Bloc | k Type (0) | | | | | | | | |
| HTTP Referrer | | String Blo | ck Length | | | | | | | | |
| HTTI | | HTTP R | eferrer | | | | | | | | |
| | | | | | | | | | | | |

| Byte | (| 0 | | 1 | | | | | 2 | | | | | 3 | | | | | | | | | | | |
|------------------|-------------------------------------------------|-----------------------------------------------------------------------------|--------|------|------|------|-----|-------|-------|------|-----|---------------|------|------|----------------|----|------------------------|---------------------|------|------|-----|------------|------------|-----|--|
| Bit | 0 1 2 3 | 0 1 2 3 4 5 6 7 8 9 1 1 2 3 4 5 6 7 8 9 2 2 2 2 2 2 2 2 2 2 2 2 2 2 2 2 2 2 | | | | | | | | | 3 0 | 3 | | | | | | | | | | | | | |
| | | | | | | S | SI | L C | ertif | ïca | te | Fin | ger | prin | t | | | | | | | | | | |
| | | | | | SS | L Ce | ert | ific | ate | Fin | ge | erpr | int, | con | tin | ue | d | | | | | | | | |
| | | | | | SS | L Ce | ert | ific | ate | Fin | ge | erpr | int, | con | tin | ue | d | | | | | | | | |
| | | | | | SS | L Ce | ert | ific | ate | Fin | ge | erpr | int, | con | tin | ue | d | | | | | | | | |
| | | | | | SS | L Ce | ert | ific | ate | Fin | ge | erpr | int, | con | tin | ue | d | | | | | | | | |
| | | | | | | | | , | SSL | Po | li | cy I | D | | | | | | | | | | | | |
| | | | | | | | | | | | | | | nued | | | | | | | | | | | |
| | | | | | | | | | | | | | | ued | | | | | | | | | | | |
| | | | | | | | SS | L P | | | | | | nued | | | | | | | | | | | |
| | | | | | ~ | | | | SSI | _ R | ul | le II | | | | | | Ι | | | | | | | |
| | 227.2 | | _ Cip | her | Su | ite | | ~~ | | | | | | . Ve | 'S10 | on | | SSL Srv Cert. Stat. | | | | • | | | |
| | SSL Si Stat., | rv Cert, cont. | • | | | | | SS | L A | .ctu | ıal | l Ac | tioı | 1 | | | SSL Expected Action | | | | | | | | |
| | SSL Ex Action | xpecten, cont | | | | | | S | SL 1 | Flo | W | Sta | tus | | SSL Flow Error | | | | | | | | | | |
| | | | SS | SL : | Flo | w Er | rc | or, c | ont | inu | eċ | l | | | | | | | | | | | ow ges | | |
| | | | SSL | Fle | ow . | Mes | sa | iges | , co | nti | nu | ied | | | | | | | SS | SL] | Flo | эw | Fla | gs | |
| | | | | | | S | SI | L Fl | .ow | Fla | ıgs | s, co | nti | nuec | l | | | | | | | | | | |
| ames | | | SS | SL] | Flov | w Fl | ag | gs, c | ont | inu | ec | 1 | | | | | | S | Stri | ng | B] | loc 0) | k T | ype | |
| SSL Server Names | | | String | g B | loc | k Ty | pe | e (0 |), co | ont | in | ued | | | | | | | Ş | | | g B ngt | lock th | (| |
| SSF S | String Block Length, continued SSL Server Name | | | | | | | | | | | | | | | | | | | | | | | | |
| | | | | | | | | SS | LU | RL | C | Cate | gor | y | | | | | | | | | | | |
| | SSL Session ID | | | | | | | | | | | | | | | | | | | | | | | | |
| | | | | | | S | SI | L Se | essi | on i | ID |) , co | nti | nuec | | | | | | | | | | | |
| | | | | | | S | SI | L Se | essi | on i | ID |) , co | nti | nuec | | | | | | | | | | | |
| | | | | | | | | | | | | | | | | | | | | | | | | | |



The following table describes the fields of the Connection Statistics data block for 5.4+.

Table B-36 Connection Statistics Data Block 5.4+ Fields

| Field | Data Type | Description |
|-----------------------------------------------|-----------|----------------------------------------------------------------------------------------------------------------------------------------------------------------------------------------------------------|
| Connection Statistics Data Block Type | uint32 | Initiates a Connection Statistics data block for 5.4+. The value is always 155. |
| Connection Statistics Data Block Length | uint32 | Number of bytes in the Connection Statistics data block, including eight bytes for the connection statistics block type and length fields, plus the number of bytes in the connection data that follows. |
| Device ID | uint32 | The device that detected the connection event. |

Table B-36 Connection Statistics Data Block 5.4+ Fields (continued)

| Field | Data Type | Description |
|-------------------------------------|-----------|------------------------------------------------------------------------------------------------------------|
| Ingress Zone | uint8[16] | Ingress security zone in the event that triggered the policy violation. |
| Egress Zone | uint8[16] | Egress security zone in the event that triggered the policy violation. |
| Ingress Interface | uint8[16] | Interface for the inbound traffic. |
| Egress Interface | uint8[16] | Interface for the outbound traffic. |
| Initiator IP Address | uint8[16] | IP address of the host that initiated the session described in the connection event, in IP address octets. |
| Responder IP Address | uint8[16] | IP address of the host that responded to the initiating host, in IP address octets. |
| Policy Revision | uint8[16] | Revision number of the rule associated with the triggered correlation event, if applicable. |
| Rule ID | uint32 | Internal identifier for the rule that triggered the event, if applicable. |
| Rule Action | uint16 | The action selected in the user interface for that rule (allow, block, and so forth). |
| Rule Reason | uint16 | The reason the rule triggered the event. |
| Initiator Port | uint16 | Port used by the initiating host. |
| Responder Port | uint16 | Port used by the responding host. |
| TCP Flags | uint16 | Indicates any TCP flags for the connection event. |
| Protocol | uint8 | The IANA-specified protocol number. |
| NetFlow Source | uint8[16] | IP address of the NetFlow-enabled device that exported the data for the connection. |
| Instance ID | uint16 | Numerical ID of the Snort instance on the managed device that generated the event. |
| Connection Counter | uint16 | Value used to distinguish between connection events that happen during the same second. |
| First Packet Timestamp | uint32 | UNIX timestamp of the date and time the first packet was exchanged in the session. |
| Last Packet Timestamp | uint32 | UNIX timestamp of the date and time the last packet was exchanged in the session. |
| Initiator Transmitted Packets | uint64 | Number of packets transmitted by the initiating host. |
| Responder Transmitted Packets | uint64 | Number of packets transmitted by the responding host. |
| Initiator Transmitted Bytes | uint64 | Number of bytes transmitted by the initiating host. |
| Responder Transmitted Bytes | uint64 | Number of bytes transmitted by the responding host. |

Table B-36 Connection Statistics Data Block 5.4+ Fields (continued)

| Field | Data Type | Description |
|----------------------------------|-----------|----------------------------------------------------------------------------------------------------------------------------------------------------------------------------------------------------|
| User ID | uint32 | Internal identification number for the user who last logged into the host that generated the traffic. |
| Application Protocol ID | uint32 | Application ID of the application protocol. |
| URL Category | uint32 | The internal identification number of the URL category. |
| URL Reputation | uint32 | The internal identification number for the URL reputation. |
| Client Application ID | uint32 | The internal identification number of the detected client application, if applicable. |
| Web Application ID | uint32 | The internal identification number of the detected web application, if applicable. |
| String Block Type | uint32 | Initiates a String data block for the client application URL. This value is always 0. |
| String Block Length | uint32 | Number of bytes in the client application URL String data block, including eight bytes for the string block type and length fields, plus the number of bytes in the client application URL string. |
| Client Application URL | string | URL the client application accessed, if applicable (/files/index.html, for example). |
| String Block Type | uint32 | Initiates a String data block for the host NetBIOS name. This value is always 0. |
| String Block Length | uint32 | Number of bytes in the String data block, including eight bytes for the string block type and length fields, plus the number of bytes in the NetBIOS name string. |
| NetBIOS Name | string | Host NetBIOS name string. |
| String Block Type | uint32 | Initiates a String data block for the client application version. This value is always 0. |
| String Block Length | uint32 | Number of bytes in the String data block for the client application version, including eight bytes for the string block type and length, plus the number of bytes in the version. |
| Client Application Version | string | Client application version. |
| Monitor Rule 1 | uint32 | The ID of the first monitor rule associated with the connection event. |
| Monitor Rule 2 | uint32 | The ID of the second monitor rule associated with the connection event. |
| Monitor Rule 3 | uint32 | The ID of the third monitor rule associated with the connection event. |
| Monitor Rule 4 | uint32 | The ID of the fourth monitor rule associated with the connection event. |
| Monitor Rule 5 | uint32 | The ID of the fifth monitor rule associated with the connection event. |

Table B-36 Connection Statistics Data Block 5.4+ Fields (continued)

| Field | Data Type | Description |
|-------------------------------------------|-----------|------------------------------------------------------------------------------------------------------------------------------------------------------------------------------------------|
| Monitor Rule 6 | uint32 | The ID of the sixth monitor rule associated with the connection event. |
| Monitor Rule 7 | uint32 | The ID of the seventh monitor rule associated with the connection event. |
| Monitor Rule 8 | uint32 | The ID of the eighth monitor rule associated with the connection event. |
| Security Intelligence Source/ Destination | uint8 | Whether the source or destination IP address matched the IP block list. |
| Security Intelligence Layer | uint8 | The IP layer that matched the IP block list. |
| File Event Count | uint16 | Value used to distinguish between file events that happen during the same second. |
| Intrusion Event Count | uint16 | Value used to distinguish between intrusion events that happen during the same second. |
| Initiator Country | uint16 | Code for the country of the initiating host. |
| Responder Country | uint 16 | Code for the country of the responding host. |
| IOC Number | uint16 | ID Number of the compromise associated with this event. |
| Source Autonomous System | uint32 | Autonomous system number of the source, either origin or peer. |
| Destination Autonomous System | uint32 | Autonomous system number of the destination, either origin or peer. |
| SNMP Input | uint16 | SNMP index of the input interface. |
| SNMP Output | uint16 | SNMP index of the output interface. |
| Source TOS | uint8 | Type of Service byte setting for the incoming interface. |
| Destination TOS | uint8 | Type of Service byte setting for the outgoing interface. |
| Source Mask | uint8 | Source address prefix mask. |
| Destination Mask | uint8 | Destination address prefix mask. |
| Security Context | uint8(16) | ID number for the security context (virtual firewall) that the traffic passed through. Note that the system only populates this field for ASA FirePOWER devices in multi-context mode. |
| VLAN ID | uint16 | VLAN identification number that indicates which VLAN the host is a member of. |
| String Block Type | uint32 | Initiates a String data block containing the Referenced Host. This value is always 0. |
| String Block Length | uint32 | The number of bytes included in the Referenced Host String data block, including eight bytes for the block type and header fields plus the number of bytes in the Referenced Host field. |

Table B-36 Connection Statistics Data Block 5.4+ Fields (continued)

| Field | Data Type | Description |
|-----------------------------|-----------|-----------------------------------------------------------------------------------------------------------------------------------------------------------------------------------------------------|
| Referenced Host | string | Host name information provided in HTTP or DNS. |
| String Block Type | uint32 | Initiates a String data block containing the User Agent. This value is always 0. |
| String Block Length | uint32 | The number of bytes included in the User Agent String data block, including eight bytes for the block type and header fields plus the number of bytes in the User Agent field. |
| User Agent | string | Information from the UserAgent header field in the session. |
| String Block Type | uint32 | Initiates a String data block containing the HTTP Referrer. This value is always 0. |
| String Block Length | uint32 | The number of bytes included in the HTTP Referrer String data block, including eight bytes for the block type and header fields plus the number of bytes in the HTTP Referrer field. |
| HTTP Referrer | string | The site from which a page originated. This is found int he Referred header information in HTTP traffic. |
| SSL Certificate Fingerprint | uint8[20] | SHA1 hash of the SSL Server certificate. |
| SSL Policy ID | uint8[16] | ID number of the SSL policy that handled the connection. |
| SSL Rule ID | uint32 | ID number of the SSL rule or default action that handled the connection. |
| SSL Cipher Suite | uint16 | Encryption suite used by the SSL connection. The value is stored in decimal format. See www.iana.org/assignments/tls-parameters/tls-parameters. xhtml for the cipher suite designated by the value. |
| SSL Version | uint8 | The SSL or TLS protocol version used to encrypt the connection. |
| SSL Server | uint16 | The status of the SSL certificate. Possible values include: |
| Certificate Status | | • 0 — Not checked — The server certificate status was not evaluated. |
| | | • 1 — Unknown — The server certificate status could not be determined. |
| | | • 2 — Valid — The server certificate is valid. |
| | | • 4 — Self-signed — The server certificate is self-signed. |
| | | • 16 — Invalid Issuer — The server certificate has an invalid issuer. |
| | | • 32 — Invalid Signature — The server certificate has an invalid signature. |
| | | • 64 — Expired — The server certificate is expired. |
| | | • 128 — Not valid yet — The server certificate is not yet valid. |
| | | • 256 — Revoked — The server certificate has been revoked. |

Table B-36 Connection Statistics Data Block 5.4+ Fields (continued)

| Field | Data Type | Description |
|------------------------|-----------|--------------------------------------------------------------------------------------------------------------------------------------------------------------------------------------------|
| SSL Actual Action | uint16 | The action performed on the connection based on the SSL Rule. This may differ from the expected action, as the action as specified in the rule may be impossible. Possible values include: |
| | | • 0 — 'Unknown' |
| | | • 1 — 'Do Not Decrypt' |
| | | • 2 — 'Block' |
| | | • 3 — 'Block With Reset' |
| | | • 4 — 'Decrypt (Known Key)' |
| | | • 5 — 'Decrypt (Replace Key)' |
| | | • 6 — 'Decrypt (Resign)' |
| SSL Expected Action | uint16 | The action which should be performed on the connection based on the SSL Rule. Possible values include: |
| | | • 0 — 'Unknown' |
| | | • 1 — 'Do Not Decrypt' |
| | | • 2 — 'Block' |
| | | • 3 — 'Block With Reset' |
| | | • 4 — 'Decrypt (Known Key)' |
| | | • 5 — 'Decrypt (Replace Key)' |
| | | • 6 — 'Decrypt (Resign)' |

Table B-36 Connection Statistics Data Block 5.4+ Fields (continued)

| Field | Data Type | Description |
|-----------------|-----------|---------------------------------------------------------------------------|
| SSL Flow Status | uint16 | Status of the SSL Flow. These values describe the reason |
| | | behind the action taken or the error message seen. Possible |
| | | values include: |
| | | • 0 — 'Unknown' • 1 — 'No Match' |
| | | • 2—'Success' |
| | | • 3 — 'Uncached Session' |
| | | • 4 — 'Unknown Cipher Suite' |
| | | • 5 — 'Unsupported Cipher Suite' |
| | | • 6 — 'Unsupported SSL Version' |
| | | • 7 — 'SSL Compression Used' |
| | | 8 — 'Session Undecryptable in Passive Mode' |
| | | • 9 — 'Handshake Error' |
| | | 10 — 'Decryption Error' |
| | | • 11 — 'Pending Server Name Category Lookup' |
| | | 12 — 'Pending Common Name Category Lookup' |
| | | • 13 — 'Internal Error' |
| | | • 14 — 'Network Parameters Unavailable' |
| | | • 15 — 'Invalid Server Certificate Handle' |
| | | • 16 — 'Server Certificate Fingerprint Unavailable' |
| | | • 17 — 'Cannot Cache Subject DN' |
| | | • 18 — 'Cannot Cache Issuer DN' |
| | | • 19 — 'Unknown SSL Version' |
| | | • 20 — 'External Certificate List Unavailable' |
| | | • 21 — 'External Certificate Fingerprint Unavailable' |
| | | • 22 — 'Internal Certificate List Invalid' |
| | | • 23 — 'Internal Certificate List Unavailable' |
| | | • 24 — 'Internal Certificate Unavailable' |
| | | • 25 — 'Internal Certificate Fingerprint Unavailable' |
| | | • 26 — 'Server Certificate Validation Unavailable' |
| | | • 27 — 'Server Certificate Validation Failure' |
| | | • 28 — 'Invalid Action' |
| SSL Flow Error | uint32 | Detailed SSL error code. These values may be needed for support purposes. |

Table B-36 Connection Statistics Data Block 5.4+ Fields (continued)

| Field | Data Type | Description | | |
|----------------------|-----------|-----------------------------------------------------------------------------------------------------------------------------------------|--|--|
| SSL Flow Messages | uint32 | The messages exchanged between client and server during the SSL handshake. See http://tools.ietf.org/html/rfc5246 for more information. | | |
| | | • 0x00000001 — NSE_MTHELLO_REQUEST | | |
| | | • 0x00000002 — NSE_MTCLIENT_ALERT | | |
| | | • 0x00000004 — NSE_MTSERVER_ALERT | | |
| | | 0x00000008 — NSE_MTCLIENT_HELLO | | |
| | | • 0x00000010 — NSE_MTSERVER_HELLO | | |
| | | • 0x00000020 — NSE_MTSERVER_CERTIFICATE | | |
| | | • 0x00000040 — NSE_MTSERVER_KEY_EXCHANGE | | |
| | | • 0x00000080 — NSE_MTCERTIFICATE_REQUEST | | |
| | | • 0x00000100 — NSE_MTSERVER_HELLO_DONE | | |
| | | • 0x00000200 — NSE_MTCLIENT_CERTIFICATE | | |
| | | • 0x00000400 — NSE_MTCLIENT_KEY_EXCHANGE | | |
| | | • 0x00000800 — NSE_MTCERTIFICATE_VERIFY | | |
| | | • 0x00001000 — NSE_MTCLIENT_CHANGE_CIPHER_SPEC | | |
| | | • 0x00002000 — NSE_MTCLIENT_FINISHED | | |
| | | • 0x00004000 — NSE_MTSERVER_CHANGE_CIPHER_SPEC | | |
| | | • 0x00008000 — NSE_MTSERVER_FINISHED | | |
| | | • 0x00010000 — NSE_MTNEW_SESSION_TICKET | | |
| | | • 0x00020000 — NSE_MTHANDSHAKE_OTHER | | |
| | | • 0x00040000 — NSE_MTAPP_DATA_FROM_CLIENT | | |
| | | • 0x00080000 — NSE_MTAPP_DATA_FROM_SERVER | | |
| SSL Flow Flags | uint64 | The debugging level flags for an encrypted connection. Possible values include: | | |
| | | 0x00000001 — NSE_FLOWVALID - must be set for other fields to be valid | | |
| | | 0x00000002 — NSE_FLOWINITIALIZED - internal structures ready for processing | | |
| | | 0x00000004 — NSE_FLOWINTERCEPT - SSL session has been intercepted | | |
| String Block Type | uint32 | Initiates a String data block containing the SSL Server Name. This | | |
| | | value is always 0. | | |

| Table B-36 Co | onnection Statistics | Data Block 5.4+ | Fields (continued) |
|---------------|----------------------|-----------------|--------------------|
|---------------|----------------------|-----------------|--------------------|

| Field | Data Type | Description | | |
|-------------------------------------|-----------|------------------------------------------------------------------------------------------------------------------------------------------------------------------------------------------|--|--|
| String Block Length | uint32 | The number of bytes included in the SSL Server Name String data block, including eight bytes for the block type and header fields plus the number of bytes in the SSL Server Name field. | | |
| SSL Server Name | string | Name provided in the server name indication in the SSL Client Hello. | | |
| SSL URL Category | uint32 | Category of the flow as identified from the server name and certificate common name. | | |
| SSL Session ID | uint8[32] | Value of the session ID used during the SSL handshake when the client and server agree to do session reuse | | |
| SSL Session ID Length | uint8 | Length of the SSL Session ID. While the session ID cannot exceed 32 bytes, it may be less than 32 bytes. | | |
| SSL Ticket ID | uint8[20] | Hash of the session ticket used when the client and server agree to use a session ticket. | | |
| SSL Ticket ID Length | uint8 | Length of the SSL Ticket ID. While the ticket ID cannot exceed 20 bytes, it may be less than 20 bytes. | | |
| Network Analysis Policy revision | uint8[16] | Revision of the Network Analysis Policy associated with the connection event. | | |

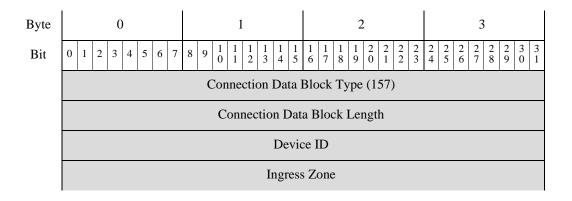
Connection Statistics Data Block 5.4.1

The connection statistics data block is used in connection data messages. Several new fields have been added to the Connection Statistics Data Block for 5.4. Fields have been added to support SSL connections, HTTP redirection, and network analysis policies. The connection statistics data block for version 5.4+ has a block type of 157 in the series 1 group of blocks. It deprecates block type 155, Connection Statistics Data Block 5.3.1, page B-158.

You request connection event records by setting the extended event flag—bit 30 in the Request Flags field—in the request message with an event version of 12 and an event code of 71. See Request Flags, page 2-11. If you enable bit 23, an extended event header is included in the record.

For more information on the Connection Statistics Data message, see Connection Statistics Data Message, page 4-52.

The following diagram shows the format of a Connection Statistics data block for 5.4+:



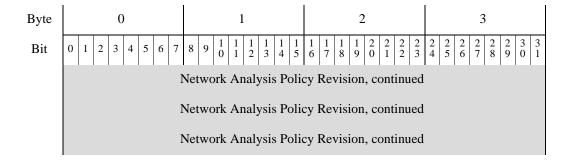
| Byte | 0 | 1 | 2 | 3 | |
|------|---------------------------------------------------------------------------------------------------|---------------------|--------------------------------------|------------------------------------|--|
| Bit | 0 1 2 3 4 5 6 7 | 8 9 1 1 1 1 1 1 1 5 | 1 1 1 1 2 2 2 2 2 6 7 8 9 0 1 2 3 | 2 2 2 2 2 2 3 3 4 5 6 7 8 9 0 1 | |
| | Ingress Zone, continued | | | | |
| | Ingress Zone, continued | | | | |
| | Ingress Zone, continued | | | | |
| | Egress Zone | | | | |
| | Egress Zone, continued | | | | |
| | Egress Zone, continued | | | | |
| | Egress Zone, continued | | | | |
| | | Ingress I | nterface | | |
| | Ingress Interface, continued | | | | |
| | Ingress Interface, continued | | | | |
| | | Ingress Interfa | ce, continued | | |
| | | Egress In | nterface | | |
| | Egress Interface, continued | | | | |
| | Egress Interface, continued | | | | |
| | Egress Interface, continued | | | | |
| | Initiator IP Address | | | | |
| | Initiator IP Address, continued | | | | |
| | Initiator IP Address, continued | | | | |
| | Initiator IP Address, continued | | | | |
| | Responder IP Address | | | | |
| | Responder IP Address, continued Responder IP Address, continued Responder IP Address, continued | | | | |
| | | | | | |
| | | | | | |
| | Policy Revision | | | | |
| | Policy Revision, continued | | | | |
| | Policy Revision, continued | | | | |

| Byte | 0 | 1 | 2 | 3 |
|------|------------------------------------------|------------------------|-----------------------------------------------------------------------------------------------|------------------------------------|
| Bit | 0 1 2 3 4 5 6 7 | 8 9 1 1 1 1 1 1 1 5 | 1 1 1 1 2 2 2 2 6 7 8 9 0 1 2 3 | 2 2 2 2 2 2 3 3 4 5 6 7 8 9 0 1 |
| | Policy Revision, continued | | | |
| | Rule ID | | | |
| | Rule A | Reason | | |
| | Initiato | or Port | Respond | der Port |
| | TCP Flags Protocol | | | NetFlow Source |
| | NetFlow Source, continued | | | |
| | | NetFlow Sour | ce, continued | |
| | | NetFlow Sour | ce, continued | |
| | NetFlow Source, continued | | | Instance ID |
| | Instance ID, cont. | Connectio | n Counter | First Pkt Time |
| | First Packet Timestamp, continued | | | Last Pkt Time |
| | Last Packet Timestamp, continued | | | Initiator Tx Packets |
| | | | | |
| | Initiator Transmitted Packets, continued | | | Resp. Tx Packets |
| | | | | |
| | Responder Transmitted Packets, continued | | | Initiator Tx Bytes |
| | Initiator Transmitted Bytes, continued | | | |
| | Initiator | Resp. Tx Bytes | | |
| | Responder Transmitted Bytes, continued | | | |
| | Responder Transmitted Bytes, continued | | | User ID |
| | User ID, continued | | | Application Prot. ID |
| | Application Protocol ID, continued | | | URL Category |
| | URL Category, continued | | | URL Reputation |
| | UF | RL Reputation, continu | ed | Client App ID |
| | Client Application ID, continued | | | Web App ID |

| Byte | 0 | 1 | 2 | 3 | | | | | | | | | | | |
|-----------------------|----------------------------|------------------------|------------------------------------|------------------------------------|--|--|--|--|--|--|--|--|--|--|--|
| Bit | 0 1 2 3 4 5 6 7 | 8 9 1 1 1 1 1 1 1 5 | 1 1 1 1 2 2 2 2 6 7 8 9 0 1 2 3 | 2 2 2 2 2 2 3 3 4 5 6 7 8 9 0 1 | | | | | | | | | | | |
| | Web | Application ID, contin | nued | Str. Block Type (0) | | | | | | | | | | | |
| Client URL | Stri | ng Block Type, continu | ued | String Block Length | | | | | | | | | | | |
| | Strin | g Block Length, contin | nued | Client App. URL | | | | | | | | | | | |
| S | | String Bloc | k Type (0) | | | | | | | | | | | | |
| NetBIOS Name | String Block Length | | | | | | | | | | | | | | |
| ž | NetBIOS Name | | | | | | | | | | | | | | |
| ion | String Block Type (0) | | | | | | | | | | | | | | |
| Client App Version | String Block Length | | | | | | | | | | | | | | |
| App | Client Application Version | | | | | | | | | | | | | | |
| | Monitor Rule 1 | | | | | | | | | | | | | | |
| | Monitor Rule 2 | | | | | | | | | | | | | | |
| | | Monitor | Rule 3 | | | | | | | | | | | | |
| | | Monitor | Rule 4 | | | | | | | | | | | | |
| | | Monitor | Rule 5 | | | | | | | | | | | | |
| | | Monitor | Rule 6 | | | | | | | | | | | | |
| | | Monitor | Rule 7 | | | | | | | | | | | | |
| | | Monitor | Rule 8 | | | | | | | | | | | | |
| | Sec. Int. Src/Dst | Sec. Int. Layer | File Eve | nt Count | | | | | | | | | | | |
| | Intrusion E | vent Count | Initiator | Country | | | | | | | | | | | |
| | Responde | r Country | IOC N | umber | | | | | | | | | | | |
| | | Source Autono | omous System | | | | | | | | | | | | |
| | | Destination Auto | onomous System | | | | | | | | | | | | |
| | SNM | IP In | SNM | P Out | | | | | | | | | | | |
| | Source TOS | Destination TOS | Source Mask | Destination Mask | | | | | | | | | | | |
| | | Security | Context | | | | | | | | | | | | |

| Byte | 0 | 1 | 2 | 3 | | | | | | | | | | | |
|-----------------|------------------------------------------------|-------------------------|-----------------------------------------------------------------------------------------------|------------------------------------|--|--|--|--|--|--|--|--|--|--|--|
| Bit | 0 1 2 3 4 5 6 7 | 8 9 1 1 1 1 1 1 1 5 | 1 1 1 1 2 2 2 2 6 7 8 9 0 1 2 3 | 2 2 2 2 2 2 3 3 4 5 6 7 8 9 0 1 | | | | | | | | | | | |
| | | Security Cont | ext, continued | | | | | | | | | | | | |
| | | Security Conto | ext, continued | | | | | | | | | | | | |
| | | Security Conto | ext, continued | | | | | | | | | | | | |
| Host | VLA | N ID | String Blo | ck Type (0) | | | | | | | | | | | |
| nced I | String Block Typ | ock Length | | | | | | | | | | | | | |
| Referenced Host | String Block Length, continued Referenced Host | | | | | | | | | | | | | | |
| ent | String Block Type (0) | | | | | | | | | | | | | | |
| User Agent | String Block Length | | | | | | | | | | | | | | |
| Ose | User Agent | | | | | | | | | | | | | | |
| errer | String Block Type (0) | | | | | | | | | | | | | | |
| HTTP Referrer | | String Blo | ck Length | | | | | | | | | | | | |
| HTT | | HTTP R | eferrer | | | | | | | | | | | | |
| | | SSL Certifica | te Fingerprint | | | | | | | | | | | | |
| | | SSL Certificate Fin | gerprint, continued | | | | | | | | | | | | |
| | | SSL Certificate Fin | gerprint, continued | | | | | | | | | | | | |
| | | SSL Certificate Fin | gerprint, continued | | | | | | | | | | | | |
| | | SSL Certificate Fin | gerprint, continued | | | | | | | | | | | | |
| | | SSL Po | licy ID | | | | | | | | | | | | |
| | | SSL Policy I | D, continued | | | | | | | | | | | | |
| | | SSL Policy I | D, continued | | | | | | | | | | | | |
| | | SSL Policy I | D, continued | | | | | | | | | | | | |
| | | SSL R | ule ID | | | | | | | | | | | | |
| | SSL Cipl | her Suite | SSL Version | SSL Srv Cert. Stat. | | | | | | | | | | | |
| | S | SL Srv Cert. Stat., con | t. | SSL Actual Action | | | | | | | | | | | |
| | SSL Actual Action, cont. | SSL Expec | eted Action | SSL Flow Status | | | | | | | | | | | |

| Byte | | (|) | | | | 1 | | | | | | | | | | | | 2 | | | | | | | | | | 3 | | | | | | |
|------------------|----------------|------------|----|------|----------|---|---------------------------|---------------------------|------|----|------|-----|------|--------|------|--------|--------|-----|-----|------------|----|-------|-----|--------|--------|--------|--------|--------|---|---|--|--|--|--|--|
| Bit | 0 1 2 | 3 | 4 | 5 | 6 | 7 | 8 | 9 | 1 | 1 | 1 2 | 1 3 | 1 4 | 1 5 | | 1 7 | 1 8 | 1 | 2 0 | 2 | | 2 2 3 | 2 4 | 2 5 | 2 6 | 2 7 | 2 8 | 2 9 | 3 | 3 | | | | | |
| | SSL F | Flov | | | us, | | | SSL Flow Error | | | | | | | | | | | | | | | | | | | | | | | | | | | |
| | SSL I | Flo | | | or, | | | SSL Flow Messages | | | | | | | | | | | | | | | | | | | | | | | | | | | |
| | SSL | Flo Co | | | g. | | | SSL Flow Flags | | | | | | | | | | | | | | | | | | | | | | | | | | | |
| | | | | | | | | SSL Flow Flags, continued | | | | | | | | | | | | | | | | | | | | | | | | | | | |
| ames | SSL I | Flo nti | | | gs, | | | | | | | | | | Stri | ng | Bl | lo | ck | Ty | pe | e (0) | | | | | | | | | | | | | |
| SSL Server Names | String (0), | | | | | ; | | | | | | | | | Str | ing | g B | Blo | ock | Le | en | gth | | | | | | | | | | | | | |
| SST S | Stri Length | ng n, c | Bl | lock | c ued | l | | SSL Server Name | | | | | | | | | | | | | | | | | | | | | | | | | | | |
| | | | | | | | | | | | S | SI | J U. | RL | Cat | eg | ory | y | | | | | | | | | | | | | | | | | |
| | | | | | | | SSL Session ID | | | | | | | | | | | | | | | | | | | | | | | | | | | | |
| | | | | | | | SSL Session ID, continued | | | | | | | | | | | | | | | | | | | | | | | | | | | | |
| | | | | | | | SSL Session ID, continued | | | | | | | | | | | | | | | | | | | | | | | | | | | | |
| | | | | | | | | | | SS | SL S | Se | ssic | on l | D, 0 | coı | ntiı | nu | ied | | | | | | | | | | | | | | | | |
| | | | | | | | SSL Session ID, continued | | | | | | | | | | | | | | | | | | | | | | | | | | | | |
| | | | | | | | SSL Session ID, continued | | | | | | | | | | | | | | | | | | | | | | | | | | | | |
| | | | | | | | SSL Session ID, continued | | | | | | | | | | | | | | | | | | | | | | | | | | | | |
| | | | | | | | | | | SS | SL S | Se | ssic | on l | D, 0 | coı | ntiı | nu | ied | | | | | | | | | | | | | | | | |
| | SSL | Ses | | | D | | | | | | | | | | | SS | SL ' | Ti | ick | et I | D | • | | | | | | | | | | | | | |
| | | | | | | | | | | S | SL | T | icke | et II | D, c | on | tin | ıu | ed | | | | | | | | | | | | | | | | |
| | | | | | | | | | | S | SL | T | icke | et II | D, c | on | tin | ıu | ed | | | | | | | | | | | | | | | | |
| | | | | | | | | | | S | SL | T | icke | et II | D, c | on | tin | ıu | ed | | | | | | | | | | | | | | | | |
| | | | | | | | | | | S | SL | T | icke | et II | D, c | on | tin | ıu | ed | | | | | | | | | | | | | | | | |
| | SSL | Tic | | | Ο, | | | SS | SL ' | | cke | | ID | | | N | let | w | ork | A 1 | na | ılysi | s P | Poli | icy | Re | vis | ion | | | | | | | |



The following table describes the fields of the Connection Statistics data block for 5.4+.

Table B-37 Connection Statistics Data Block 5.4+ Fields

| Field | Data Type | Description |
|-----------------------------------------------|-----------|----------------------------------------------------------------------------------------------------------------------------------------------------------------------------------------------------------|
| Connection Statistics Data Block Type | uint32 | Initiates a Connection Statistics data block for 5.4+. The value is always 157. |
| Connection Statistics Data Block Length | uint32 | Number of bytes in the Connection Statistics data block, including eight bytes for the connection statistics block type and length fields, plus the number of bytes in the connection data that follows. |
| Device ID | uint32 | The device that detected the connection event. |
| Ingress Zone | uint8[16] | Ingress security zone in the event that triggered the policy violation. |
| Egress Zone | uint8[16] | Egress security zone in the event that triggered the policy violation. |
| Ingress Interface | uint8[16] | Interface for the inbound traffic. |
| Egress Interface | uint8[16] | Interface for the outbound traffic. |
| Initiator IP Address | uint8[16] | IP address of the host that initiated the session described in the connection event, in IP address octets. |
| Responder IP Address | uint8[16] | IP address of the host that responded to the initiating host, in IP address octets. |
| Policy Revision | uint8[16] | Revision number of the rule associated with the triggered correlation event, if applicable. |
| Rule ID | uint32 | Internal identifier for the rule that triggered the event, if applicable. |
| Rule Action | uint16 | The action selected in the user interface for that rule (allow, block, and so forth). |
| Rule Reason | uint16 | The reason the rule triggered the event. |
| Initiator Port | uint16 | Port used by the initiating host. |
| Responder Port | uint16 | Port used by the responding host. |
| TCP Flags | uint16 | Indicates any TCP flags for the connection event. |
| Protocol | uint8 | The IANA-specified protocol number. |

Table B-37 Connection Statistics Data Block 5.4+ Fields (continued)

| Field | Data Type | Description |
|-------------------------------------|-----------|----------------------------------------------------------------------------------------------------------------------------------------------------------------------------------------------------|
| NetFlow Source | uint8[16] | IP address of the NetFlow-enabled device that exported the data for the connection. |
| Instance ID | uint16 | Numerical ID of the Snort instance on the managed device that generated the event. |
| Connection Counter | uint16 | Value used to distinguish between connection events that happen during the same second. |
| First Packet Timestamp | uint32 | UNIX timestamp of the date and time the first packet was exchanged in the session. |
| Last Packet Timestamp | uint32 | UNIX timestamp of the date and time the last packet was exchanged in the session. |
| Initiator Transmitted Packets | uint64 | Number of packets transmitted by the initiating host. |
| Responder Transmitted Packets | uint64 | Number of packets transmitted by the responding host. |
| Initiator Transmitted Bytes | uint64 | Number of bytes transmitted by the initiating host. |
| Responder Transmitted Bytes | uint64 | Number of bytes transmitted by the responding host. |
| User ID | uint32 | Internal identification number for the user who last logged into the host that generated the traffic. |
| Application Protocol ID | uint32 | Application ID of the application protocol. |
| URL Category | uint32 | The internal identification number of the URL category. |
| URL Reputation | uint32 | The internal identification number for the URL reputation. |
| Client Application ID | uint32 | The internal identification number of the detected client application, if applicable. |
| Web Application ID | uint32 | The internal identification number of the detected web application, if applicable. |
| String Block Type | uint32 | Initiates a String data block for the client application URL. This value is always 0. |
| String Block Length | uint32 | Number of bytes in the client application URL String data block, including eight bytes for the string block type and length fields, plus the number of bytes in the client application URL string. |
| Client Application URL | string | URL the client application accessed, if applicable (/files/index.html, for example). |
| String Block Type | uint32 | Initiates a String data block for the host NetBIOS name. This value is always 0. |
| String Block Length | uint32 | Number of bytes in the String data block, including eight bytes for the string block type and length fields, plus the number of bytes in the NetBIOS name string. |

Table B-37 Connection Statistics Data Block 5.4+ Fields (continued)

| Field | Data Type | Description |
|-------------------------------------------|-----------|-----------------------------------------------------------------------------------------------------------------------------------------------------------------------------------|
| NetBIOS Name | string | Host NetBIOS name string. |
| String Block Type | uint32 | Initiates a String data block for the client application version. This value is always 0. |
| String Block Length | uint32 | Number of bytes in the String data block for the client application version, including eight bytes for the string block type and length, plus the number of bytes in the version. |
| Client Application Version | string | Client application version. |
| Monitor Rule 1 | uint32 | The ID of the first monitor rule associated with the connection event. |
| Monitor Rule 2 | uint32 | The ID of the second monitor rule associated with the connection event. |
| Monitor Rule 3 | uint32 | The ID of the third monitor rule associated with the connection event. |
| Monitor Rule 4 | uint32 | The ID of the fourth monitor rule associated with the connection event. |
| Monitor Rule 5 | uint32 | The ID of the fifth monitor rule associated with the connection event. |
| Monitor Rule 6 | uint32 | The ID of the sixth monitor rule associated with the connection event. |
| Monitor Rule 7 | uint32 | The ID of the seventh monitor rule associated with the connection event. |
| Monitor Rule 8 | uint32 | The ID of the eighth monitor rule associated with the connection event. |
| Security Intelligence Source/ Destination | uint8 | Whether the source or destination IP address matched the IP block list. |
| Security Intelligence Layer | uint8 | The IP layer that matched the IP block list. |
| File Event Count | uint16 | Value used to distinguish between file events that happen during the same second. |
| Intrusion Event Count | uint16 | Value used to distinguish between intrusion events that happen during the same second. |
| Initiator Country | uint16 | Code for the country of the initiating host. |
| Responder Country | uint 16 | Code for the country of the responding host. |
| IOC Number | uint16 | ID Number of the compromise associated with this event. |
| Source Autonomous System | uint32 | Autonomous system number of the source, either origin or peer. |

Table B-37 Connection Statistics Data Block 5.4+ Fields (continued)

| Field | Data Type | Description |
|-------------------------------------|-----------|------------------------------------------------------------------------------------------------------------------------------------------------------------------------------------------|
| Destination Autonomous System | uint32 | Autonomous system number of the destination, either origin or peer. |
| SNMP Input | uint16 | SNMP index of the input interface. |
| SNMP Output | uint16 | SNMP index of the output interface. |
| Source TOS | uint8 | Type of Service byte setting for the incoming interface. |
| Destination TOS | uint8 | Type of Service byte setting for the outgoing interface. |
| Source Mask | uint8 | Source address prefix mask. |
| Destination Mask | uint8 | Destination address prefix mask. |
| Security Context | uint8(16) | ID number for the security context (virtual firewall) that the traffic passed through. Note that the system only populates this field for ASA FirePOWER devices in multi-context mode. |
| VLAN ID | uint16 | VLAN identification number that indicates which VLAN the host is a member of. |
| String Block Type | uint32 | Initiates a String data block containing the Referenced Host. This value is always 0. |
| String Block Length | uint32 | The number of bytes included in the Referenced Host String data block, including eight bytes for the block type and header fields plus the number of bytes in the Referenced Host field. |
| Referenced Host | string | Host name information provided in HTTP or DNS. |
| String Block Type | uint32 | Initiates a String data block containing the User Agent. This value is always 0. |
| String Block Length | uint32 | The number of bytes included in the User Agent String data block, including eight bytes for the block type and header fields plus the number of bytes in the User Agent field. |
| User Agent | string | Information from the UserAgent header field in the session. |
| String Block Type | uint32 | Initiates a String data block containing the HTTP Referrer. This value is always 0. |
| String Block Length | uint32 | The number of bytes included in the HTTP Referrer String data block, including eight bytes for the block type and header fields plus the number of bytes in the HTTP Referrer field. |
| HTTP Referrer | string | The site from which a page originated. This is found int he Referred header information in HTTP traffic. |
| SSL Certificate Fingerprint | uint8[20] | SHA1 hash of the SSL Server certificate. |
| SSL Policy ID | uint8[16] | ID number of the SSL policy that handled the connection. |
| SSL Rule ID | uint32 | ID number of the SSL rule or default action that handled the connection. |
| SSL Cipher Suite | uint16 | Encryption suite used by the SSL connection. The value is stored in decimal format. See www.iana.org/assignments/tls-parameters/tls-parameters. |
| | | xhtml for the cipher suite designated by the value. |

Table B-37 Connection Statistics Data Block 5.4+ Fields (continued)

| Field | Data Type | Description |
|------------------------|-----------|--------------------------------------------------------------------------------------------------------------------------------------------------------------------------------------------|
| SSL Version | uint8 | The SSL or TLS protocol version used to encrypt the connection. |
| SSL Server | uint32 | The status of the SSL certificate. Possible values include: |
| Certificate Status | | • 0 — Not checked — The server certificate status was not evaluated. |
| | | • 1 — Unknown — The server certificate status could not be determined. |
| | | • 2 — Valid — The server certificate is valid. |
| | | • 4 — Self-signed — The server certificate is self-signed. |
| | | • 16 — Invalid Issuer — The server certificate has an invalid issuer. |
| | | • 32 — Invalid Signature — The server certificate has an invalid signature. |
| | | • 64 — Expired — The server certificate is expired. |
| | | • 128 — Not valid yet — The server certificate is not yet valid. |
| | | • 256 — Revoked — The server certificate has been revoked. |
| SSL Actual Action | uint16 | The action performed on the connection based on the SSL Rule. This may differ from the expected action, as the action as specified in the rule may be impossible. Possible values include: |
| | | • 0 — 'Unknown' |
| | | • 1 — 'Do Not Decrypt' |
| | | • 2 — 'Block' |
| | | • 3 — 'Block With Reset' |
| | | • 4 — 'Decrypt (Known Key)' |
| | | • 5 — 'Decrypt (Replace Key)' |
| | | • 6 — 'Decrypt (Resign)' |
| SSL Expected Action | uint16 | The action which should be performed on the connection based on the SSL Rule. Possible values include: |
| | | • 0 — 'Unknown' |
| | | • 1 — 'Do Not Decrypt' |
| | | • 2 — 'Block' |
| | | • 3 — 'Block With Reset' |
| | | • 4 — 'Decrypt (Known Key)' |
| | | • 5 — 'Decrypt (Replace Key)' |
| | | • 6 — 'Decrypt (Resign)' |

Table B-37 Connection Statistics Data Block 5.4+ Fields (continued)

| Field | Data Type | Description |
|-----------------|-----------|---------------------------------------------------------------------------|
| SSL Flow Status | uint16 | Status of the SSL Flow. These values describe the reason |
| | | behind the action taken or the error message seen. Possible |
| | | values include: |
| | | • 0 — 'Unknown' |
| | | • 1 — 'No Match' |
| | | • 2 — 'Success' |
| | | • 3 — 'Uncached Session' |
| | | • 4 — 'Unknown Cipher Suite' |
| | | • 5 — 'Unsupported Cipher Suite' |
| | | • 6 — 'Unsupported SSL Version' |
| | | • 7 — 'SSL Compression Used' |
| | | Session Undecryptable in Passive Mode' |
| | | • 9 — 'Handshake Error' |
| | | • 10 — 'Decryption Error' |
| | | • 11 — 'Pending Server Name Category Lookup' |
| | | • 12 — 'Pending Common Name Category Lookup' |
| | | • 13 — 'Internal Error' |
| | | • 14 — 'Network Parameters Unavailable' |
| | | • 15 — 'Invalid Server Certificate Handle' |
| | | • 16 — 'Server Certificate Fingerprint Unavailable' |
| | | • 17 — 'Cannot Cache Subject DN' |
| | | • 18 — 'Cannot Cache Issuer DN' |
| | | • 19 — 'Unknown SSL Version' |
| | | • 20 — 'External Certificate List Unavailable' |
| | | • 21 — 'External Certificate Fingerprint Unavailable' |
| | | • 22 — 'Internal Certificate List Invalid' |
| | | • 23 — 'Internal Certificate List Unavailable' |
| | | • 24 — 'Internal Certificate Unavailable' |
| | | • 25 — 'Internal Certificate Fingerprint Unavailable' |
| | | • 26 — 'Server Certificate Validation Unavailable' |
| | | • 27 — 'Server Certificate Validation Failure' |
| | | • 28 — 'Invalid Action' |
| SSL Flow Error | uint32 | Detailed SSL error code. These values may be needed for support purposes. |

Table B-37 Connection Statistics Data Block 5.4+ Fields (continued)

| Field | Data Type | Description |
|----------------------|-----------|-----------------------------------------------------------------------------------------------------------------------------------------|
| SSL Flow Messages | uint32 | The messages exchanged between client and server during the SSL handshake. See http://tools.ietf.org/html/rfc5246 for more information. |
| | | • 0x00000001 — NSE_MTHELLO_REQUEST |
| | | • 0x00000002 — NSE_MTCLIENT_ALERT |
| | | • 0x00000004 — NSE_MTSERVER_ALERT |
| | | • 0x00000008 — NSE_MTCLIENT_HELLO |
| | | • 0x00000010 — NSE_MTSERVER_HELLO |
| | | • 0x00000020 — NSE_MTSERVER_CERTIFICATE |
| | | • 0x00000040 — NSE_MTSERVER_KEY_EXCHANGE |
| | | 0x00000080 — NSE_MTCERTIFICATE_REQUEST |
| | | • 0x00000100 — NSE_MTSERVER_HELLO_DONE |
| | | 0x00000200 — NSE_MTCLIENT_CERTIFICATE |
| | | • 0x00000400 — NSE_MTCLIENT_KEY_EXCHANGE |
| | | • 0x00000800 — NSE_MTCERTIFICATE_VERIFY |
| | | • 0x00001000 — NSE_MTCLIENT_CHANGE_CIPHER_SPEC |
| | | • 0x00002000 — NSE_MTCLIENT_FINISHED |
| | | • 0x00004000 — NSE_MTSERVER_CHANGE_CIPHER_SPEC |
| | | • 0x00008000 — NSE_MTSERVER_FINISHED |
| | | • 0x00010000 — NSE_MTNEW_SESSION_TICKET |
| | | • 0x00020000 — NSE_MTHANDSHAKE_OTHER |
| | | • 0x00040000 — NSE_MTAPP_DATA_FROM_CLIENT |
| | | • 0x00080000 — NSE_MTAPP_DATA_FROM_SERVER |
| SSL Flow Flags | uint64 | The debugging level flags for an encrypted connection. Possible values include: |
| | | • 0x00000001 — NSE_FLOWVALID - must be set for other fields to be valid |
| | | • 0x00000002 — NSE_FLOWINITIALIZED - internal structures ready for processing |
| | | 0x00000004 — NSE_FLOWINTERCEPT - SSL session has been intercepted |
| String Block Type | uint32 | Initiates a String data block containing the SSL Server Name. This value is always 0. |

| Field | Data Type | Description |
|-------------------------------------|-----------|------------------------------------------------------------------------------------------------------------------------------------------------------------------------------------------|
| String Block Length | uint32 | The number of bytes included in the SSL Server Name String data block, including eight bytes for the block type and header fields plus the number of bytes in the SSL Server Name field. |
| SSL Server Name | string | Name provided in the server name indication in the SSL Client Hello. |
| SSL URL Category | uint32 | Category of the flow as identified from the server name and certificate common name. |
| SSL Session ID | uint8[32] | Value of the session ID used during the SSL handshake when the client and server agree to do session reuse |
| SSL Session ID Length | uint8 | Length of the SSL Session ID. While the session ID cannot exceed 32 bytes, it may be less than 32 bytes. |
| SSL Ticket ID | uint8[20] | Hash of the session ticket used when the client and server agree to use a session ticket. |
| SSL Ticket ID Length | uint8 | Length of the SSL Ticket ID. While the ticket ID cannot exceed 20 bytes, it may be less than 20 bytes. |
| Network Analysis Policy revision | uint8[16] | Revision of the Network Analysis Policy associated with the connection event. |

Table B-37 Connection Statistics Data Block 5.4+ Fields (continued)

Connection Statistics Data Block 6.0.x

7

The connection statistics data block is used in connection data messages. Several new fields have been added to the Connection Statistics Data Block for 6.0. Fields have been added to support ISE Integration and Multiple Network Maps. The connection statistics data block for version 6.0.x has a block type of 160 in the series 1 group of blocks. It supersedes block type 157, Connection Statistics Data Block 5.4.1, page B-178. New fields have been added to support DNS lookup and Security Intelligence.

You request connection event records by setting the extended event flag—bit 30 in the Request Flags field—in the request message with an event version of 13 and an event code of 71. See Request Flags, page 2-11. If you enable bit 23, an extended event header is included in the record.

The following diagram shows the format of a Connection Statistics data block for 6.0.x:

| Byte | | | | 0 |) | | | | 1 | | | | | | | | 2 | | | | | | | | 3 | | | | | | | | |
|------|---------------------------------------------|---|---|---|---|---|---|---|---|---|---|---|-----|-----|-----|--------|--------|--------|--------|--------|---|---|-----|-----|-----|--------|--------|--------|-----|---|---|---|--|
| Bit | 0 | 1 | 2 | 3 | 4 | 5 | 6 | 7 | 8 | 9 | 1 | 1 | 1 2 | 1 3 | 1 4 | 1 5 | 1 6 | 1 7 | 1 8 | 1 9 | 2 | 2 | 2 2 | 2 3 | 2 4 | 2 5 | 2 6 | 2 7 | 2 8 | 2 | 3 | 3 | |
| | Connection Statistics Data Block Type (160) | | | | | | | | | | | | | | | | | | | | | | | | | | | | | | | | |
| | Connection Statistics Data Block Length | | | | | | | | | | | | | | | | | | | | | | | | | | | | | | | | |
| | | | | | | | | | | | | | | | De | vic | e I | D | | | | | | | | | | | | | | | |
| | Ingress Zone | | | | | | | | | | | | | | | | | | | | | | | | | | | | | | | | |
| | Ingress Zone, continued | | | | | | | | | | | | | | | | | | | | | | | | | | | | | | | | |

| Byte | 0 | 1 | 2 | | | | | | | 3 | | | | | | | |
|------|---------------------------------|-----------------------------|------------|------------|------------|-----|------------|-----|------------|--------|------------|-----|------------|--|--|--|--|
| Bit | 0 1 2 3 4 5 6 7 | 8 9 1 1 1 1 1 3 | 1 1 4 5 | 1 1 6 7 | 1 1 8 9 | 2 | 2 2 1 2 | 2 3 | 2 2 4 5 | 2 6 | 2 2 7 8 | 2 9 | 3 3 0 1 | | | | |
| | Ingress Zone, continued | | | | | | | | | | | | | | | | |
| | | Ingress Zone, continued | | | | | | | | | | | | | | | |
| | | Egress Zone | | | | | | | | | | | | | | | |
| | | Egres | s Zone | e, cont | inued | l | | | | | | | | | | | |
| | | Egress | s Zone | e, cont | inued | l | | | | | | | | | | | |
| | | Egress Zone, continued | | | | | | | | | | | | | | | |
| | Ingress Interface | | | | | | | | | | | | | | | | |
| | Ingress Interface, continued | | | | | | | | | | | | | | | | |
| | | Ingress | Interfa | ice, co | ntinu | ed | | | | | | | | | | | |
| | | Ingress | Interfa | ice, co | ntinu | ed | | | | | | | | | | | |
| | | Egress Interface | | | | | | | | | | | | | | | |
| | | Egress Interface, continued | | | | | | | | | | | | | | | |
| | | Egress Interface, continued | | | | | | | | | | | | | | | |
| | | Egress 1 | nterfa | ce, co | ntinu | ed | | | | | | | | | | | |
| | | Initi | ator II | P Add | ress | | | | | | | | | | | | |
| | | Initiator I | P Add | ress, o | contin | nue | d | | | | | | | | | | |
| | | Initiator I | P Add | ress, c | contin | iue | d | | | | | | | | | | |
| | | Initiator I | P Add | ress, o | contin | nue | d | | | | | | | | | | |
| | | Respo | onder | IP Ad | dress | | | | | | | | | | | | |
| | | Responder | IP Ad | dress, | conti | inu | ed | | | | | | | | | | |
| | | Responder | | | | | | | | | | | | | | | |
| | Responder IP Address, continued | | | | | | | | | | | | | | | | |
| | Policy Revision | | | | | | | | | | | | | | | | |
| | | Policy I | | | | | | | | | | | | | | | |
| | | Policy I | | | | | | | | | | | | | | | |
| | | Policy I | Revisio | on, co | ntinu | ed | | | | | | | | | | | |

| Byte | 0 | 1 | 2 | 3 | | | | | | |
|------|-------------------------|------------------------------------------|--------------------------------------|------------------------------------|--|--|--|--|--|--|
| Bit | 0 1 2 3 4 5 6 7 | 8 9 1 1 1 1 1 1 1 1 5 | 1 1 1 1 2 2 2 2 2 6 7 8 9 0 1 2 3 | 2 2 2 2 2 2 3 3 4 5 6 7 8 9 0 1 | | | | | | |
| | | Rule | : ID | | | | | | | |
| | Rule A | Action | Rule R | eason | | | | | | |
| | Rule Reas | son, cont. | Initiato | or Port | | | | | | |
| | Respond | der Port | TCP I | Flags | | | | | | |
| | Protocol | | NetFlow Source | | | | | | | |
| | | NetFlow Sour | ce, continued | | | | | | | |
| | | NetFlow Sour | ce, continued | | | | | | | |
| | | NetFlow Sour | ce, continued | | | | | | | |
| | NetFlow Src, cont. | Instan | ce ID | Connection Counter | | | | | | |
| | Cx Counter, cont. | F | ı. | | | | | | | |
| | First Pkt Time, cont. | Last Packet Timestamp | | | | | | | | |
| | Last Pkt Time, cont. | Initiator Transmitted Packets | | | | | | | | |
| | | Initiator Transmitted Packets, continued | | | | | | | | |
| | Initiator Tx Pkt, cont. | Resp | onder Transmitted Pac | kets | | | | | | |
| | | Responder Transmitte | ed Packets, continued | | | | | | | |
| | Res. Tx Pkts, cont. | Ini | tiator Transmitted Byte | es | | | | | | |
| | | Initiator Transmitte | d Bytes, continued | | | | | | | |
| | Initiator Tx Bts, cont. | Res | ponder Transmitted By | rtes | | | | | | |
| | | Responder Transmitt | ed Bytes, continued | | | | | | | |
| | Res. Tx Bts, cont. | User ID | | | | | | | | |
| | User ID, continued | A | application Protocol ID | | | | | | | |
| | App Prot ID, cont. | | URL Category | | | | | | | |
| | URL Category, cont. | | URL Reputation | | | | | | | |

| Byte | | 0 | | | | | | | | | | 1 | | | | | | | | 2 | 2 3 | | | | | | | | | | | |
|-----------------------|-----|------------------------------|----|-----------|------|-----|-----|-----------------------|--------|------|----------|-----|-----------|------------|-------------------|------------------|------------|------|------|-------|-----|----------------|------------------------------------------------|-----|-----|------|-----|--------|--------|-----|---|--------|
| Bit | 0 1 | 2 | 3 | 4 | 5 | 6 | 7 | 8 | 9 | 1 | 1) 1 | | 1 2 | 1 1 3 4 | | | 1 1 6 7 | 1 8 | 3 9 | 2 0 | 2 | 2 2 | $\begin{bmatrix} 2 & 2 \\ 2 & 3 \end{bmatrix}$ | | 2 | 2 5 | 2 | 2 7 | 2 8 | 2 9 | 3 | 3 1 |
| | UI | RL | Re | ep, | co | nt. | | | | | | | | | | (| Clier | nt A | Ap | plic | ati | ion | ID | | | | | | | | | |
| | C | lier | | Ap nt. | | D, | | | | | | | | | | | Web | A | App | olica | tic | on | ID | | | | | | | | | |
| | Wel | b A | pp | II (| Э, с | ont | | | | | | | | | | S | tring | g. I | Blo | ock | Ту | /pe | (0) |) | | | | | | | | |
| Client URL | Str | r. B | | ck nt. | | pe, | | | | | | | | | | | Striı | ng . | Bl | ock | L | eng | gth | | | | | | | | | |
| | St | r. B | | ck nt. | | n., | | | | | | | | | | | Clie | ent | t A | pp. | Ul | RL | | | | | | | | | | |
| S | | | | | | | | | | | | S | tri | ng E | 3lc | ock | Ту | ре | (0 |) | | | | | | | | | | | | |
| NetBIOS Name | | String Block Length | | | | | | | | | | | | | | | | | | | | | | | | | | | | | | |
| Z | | | | | | | | NetBIOS Name | | | | | | | | | | | | | | | | | | | | | | | | |
| t sion | | | | | | | | String Block Type (0) | | | | | | | | | | | | | | | | | | | | | | | | |
| Client App Version | | | | | | | | String Block Length | | | | | | | | | | | | | | | | | | | | | | | | |
| Ap | | Client Application Version | | | | | | | | | | | | | | | | | | | | | | | | | | | | | | |
| | | Monitor Rule 1 | | | | | | | | | | | | | | | | | | | | | | | | | | | | | | |
| | | | | | | | | | | | | | | | | | Rule | | | | | | | | | | | | | | | |
| | | | | | | | | | | | | | | | | | Rule | | | | | | | | | | | | | | | |
| | | | | | | | | | | | | | | | | | Rule | | | | | | | | | | | | | | | |
| | | | | | | | | | | | | | | Mon | ito | or | Rule | 5 | | | | | | | | | | | | | | |
| | | | | | | | | | | | | | | | | | Rule | | | | | | | | | | | | | | | |
| | | | | | | | | | | | | | | | | | Rule | | | | | | | | | | | | | | | |
| | Sa | | | | | | | | C | | In | 4 | | | 1110 | or | Rule | 8 | | | D: | 1 ₀ | Eve | | · C | 1011 | ınt | | | | | |
| | 36 | Sec. Int. Src/Dst Intrusion | | | | | | 7701 | | | | | La | yer | | File Event Count | | | | | | | | | | | | | | | | |
| | | Responde | | | | | , | | | | | | | | | | | | | | | | | | | | | | | | | |
| | | | | | ·cs | POI | ıuc | , C | υι | 110 | | ıır | rce | Am | Autonomous System | | | | | | | | | | | | | | | | | |
| | | | | | | | | | | Γ | | | | | | | nom | | | | | 1 | | | | | | | | | | |
| | SNN | | | | | 1P | [n | L | . 031. | .110 | at1' | | <u>.u</u> | 101 | .OIII | Jui | <i>5</i> N | Jan | J111 | | NM | P | 0 | 11f | | | | | | | | |
| | | SNI | | | | | 111 | | | | | | | | | | | | | | | | . 1111 | | J | ٠,٠ | | | | | | |

| Byte | 0 | 1 | | | | 2 | | | | | 3 | | |
|-----------------|-------------------------------|------------------|------------|------------|------|------------|-------|-------|------|------------|-------|--------|------------|
| Bit | 0 1 2 3 4 5 6 7 | | 1 1 4 5 | 1 1 6 7 | 1 8 | 1 2 9 0 | 2 | 2 2 3 | 2 4 | 2 2 5 6 | 2 7 | 2 2 9 | 3 3 0 1 |
| | Source TOS | Destination TO | S | S | Soui | rce M | lask | | Г | Destir | natio | n M | ask |
| | | Seco | ırity | Cont | ext | | | | | | | | |
| | | Security (| Cont | ext, co | onti | nued | | | | | | | |
| | Security Context, continued | | | | | | | | | | | | |
| | Security Context, continued | | | | | | | | | | | | |
| Host | VLAN ID String Block Type (0) | | | | | | | | | | | | |
| nced F | String Block Typ | e (0), continued | | | | St | tring | g Blo | ck I | Leng | th | | |
| Referenced Host | String Block Le | ngth, continued | | | | F | Refe | rence | ed F | Host. | | | |
| ent | String Block Type (0) | | | | | | | | | | | | |
| User Agent | String Block Length | | | | | | | | | | | | |
| Use | | Us | er A | gent. | •• | | | | | | | | |
| ırer | | String | Bloo | k Typ | pe (| 0) | | | | | | | |
| HTTP Referrer | | String | Blo | ck Le | ngt | h | | | | | | | |
| HTT | | НТТ | ΥR | eferre | er | | | | | | | | |
| | | SSL Cert | ifica | te Fin | ger | print | | | | | | | |
| | | SSL Certificate | Fin | gerpr | int, | conti | inue | d | | | | | |
| | | SSL Certificate | Fin | gerpr | int, | conti | inue | d | | | | | |
| | | SSL Certificate | Fin | gerpr | int, | conti | inue | d | | | | | |
| | | SSL Certificate | Fin | gerpr | int, | conti | inue | d | | | | | |
| | | SSL Policy ID | | | | | | | | | | | |
| | SSL Policy ID, continued | | | | | | | | | | | | |
| | | SSL Pol | | | | | | | | | | | |
| | | SSL Pol | | | | ued | | | | | | | |
| | | | SL R | ule II | | | | | | | | | |
| | SSL Cipl | er Suite | | S | SSL | Vers | sion | | SS | SL S | rv Ce | ert. S | Stat. |

| Byte | | | 0 | | | 1 2 | | | | | | | | 3 | | | | | | | | | | | | | | | | |
|------------------|------|-----------------------------------|----------------|------------|-----|-----|----|---|----------------------------------------|-----|----|-------|--------|------|--------|--------|------|--------|------------|----|-------|-----|--------|--------|--------|--------|--------|-----|------|---|
| Bit | 0 1 | 2 | 3 4 | 5 | 6 | 7 | 8 | 9 | $\begin{bmatrix} 1 \\ 0 \end{bmatrix}$ | 1 | 2 | 1 1 3 | 1 4 | 1 5 | 1 6 | 1 7 | 1 8 | 1 9 | 2 0 | 1 | 2 2 2 | 2 3 | 2 4 | 2 5 | 2 6 | 2 7 | 2 8 | | | 3 |
| | | | | | | S | SL | S | rv (| Cer | t. | Stat | :., c | on | t. | | | | | | | | 5 | SSI | ΔA | ctı | ıal | Ac | tior | 1 |
| | SS | | ctual cont. | | ioı | n | | | | | S | SL | Exp | ec | ted | A | ctio | n | | | | | | SS | LI | Flo | w | Sta | tus | |
| | SS | | low l | | us | , | | | | | | | | | | SS | LF | lo | w] | Εı | rror | | | | | | | | | |
| | SS | | Flow cont. | | or, | | | | | | | | | | SS | SL : | Flo | w | M | es | sag | es | | | | | | | | |
| | SS | | Flow cont. | | g, | | | | | | | | | | | SS | L F | lo | w] | Fl | ags | | | | | | | | | |
| | | | | | | | | | | | S | SL l | Flo | w I | Flag | gs, | cor | ıt. | | | | | | | | | | | | |
| ımes | SS | L F | low ntinu | Flag ed | gs, | | | | | | | | | | Str | ing | ; B1 | oc | k 7 | Гу | /pe | (0) | | | | | | | | |
| SSL Server Names | Stri | String Block Type (0), continued | | | | | | | | | | | | | St | rin | g B | lo | ck | L | eng | th | | | | | | | | |
| SSF S | | String Block Length, continued | | | | | | | | | | | | | | | | | | | | | | | | | | | | |
| | | | | | | | | | | | , | SSL | UI | RL | Ca | iteg | gory | 7 | | | | | | | | | | | | |
| | | | | | | | | | | | | SS | SL S | Ses | sic | n I | D | | | | | | | | | | | | | |
| | | | | | | | | | | SS | SL | Se | ssic | n l | D, | co | ntir | ıue | ed | | | | | | | | | | | |
| | | | | | | | | | | SS | SL | Se: | ssic | n l | D, | co | ntir | ıue | ed | | | | | | | | | | | |
| | | | | | | | | | | SS | SL | Se | ssic | n l | D, | co | ntir | ıue | ed | | | | | | | | | | | |
| | | | | | | | | | | SS | SL | . Se | ssic | n l | D, | co | ntir | ıue | ed | | | | | | | | | | | |
| | | | | | | | | | | SS | SL | . Se | ssic | n l | D, | co | ntir | ıue | ed | | | | | | | | | | | |
| | | | | | | | | | | SS | SL | Se | ssic | n l | D, | co | ntir | ıue | ed | | | | | | | | | | | |
| | | | | | | | | | | SS | SL | . Se | ssic | n l | D, | co | ntir | ıue | ed | | | | | | | | | | | |
| | SS | | Sessi Lengt | | D | | | | | | | | | | | SS | SL T | Гіс | cke | et | ID | | | | | | | | | |
| | | | | | | | | | | S | SI | L Ti | cke | t I | D, | cor | ntin | ue | d | | | | | | | | | | | |
| | | | | | | | | | | S | Sl | L Ti | cke | t I | D, | cor | ntin | ue | d | | | | | | | | | | | |
| | | | | | | | | | | S | SI | L Ti | cke | et I | D, | cor | ntin | ue | d | | | | | | | | | | | |

| Byte | 0 | 1 | 2 | 3 | | | | | | | |
|------|---------------------------|-------------------------|--------------------------------------|------------------------------------|--|--|--|--|--|--|--|
| Bit | 0 1 2 3 4 5 6 7 | 8 9 1 1 1 1 1 1 1 1 5 | 1 1 1 1 2 2 2 2 2 6 7 8 9 0 1 2 3 | 2 2 2 2 2 2 3 3 4 5 6 7 8 9 0 1 | | | | | | | |
| | | SSL Ticket II | t ID, continued | | | | | | | | |
| | SSL Ticket ID, cont. | SSL Ticket ID Length | Network Analysis | s Policy Revision | | | | | | | |
| |] | Network Analysis Polic | Licy Revision, continued | | | | | | | | |
| |] | Network Analysis Polic | icy Revision, continued | | | | | | | | |
| |] | Network Analysis Polic | icy Revision, continued | | | | | | | | |
| | Network Analysis conti | | Endpoint l | Profile ID | | | | | | | |
| | Endpoint Profile | e ID, continued | Security (| Group ID | | | | | | | |
| | Security Group | ID, continued | Location | on IPv6 | | | | | | | |
| | | Location IPv | 6, continued | | | | | | | | |
| | | Location IPv | 6, continued | | | | | | | | |
| | | Location IPv | 6, continued | | | | | | | | |
| | Location IPv | 6, continued | HTTP Response | | | | | | | | |
| | HTTP Respon | ase, continued | String Bloc | ek Type (0) | | | | | | | |
| | String Block Typ | be (0), continued | String Blo | ck Length | | | | | | | |
| | String Block Le | ngth, continued | DNS Q | uery | | | | | | | |
| | DNS Rec | ord Type | DNS Resp | onse Type | | | | | | | |
| | | DNS | TTL | | | | | | | | |
| | | Sinkhole | ole UUID | | | | | | | | |
| | | Sinkhole UUI | JUID, continued | | | | | | | | |
| | | Sinkhole UUI | JUID, continued | | | | | | | | |
| | | Sinkhole UUI | D, continued | | | | | | | | |
| | | Security Intell | igence List 1 | | | | | | | | |

The following table describes the fields of the Connection Statistics data block for 6.0.x.

Table B-38 Connection Statistics Data Block 6.0.x Fields

| Field | Data Type | Description |
|-----------------------------------------------|-----------|----------------------------------------------------------------------------------------------------------------------------------------------------------------------------------------------------------|
| Connection Statistics Data Block Type | uint32 | Initiates a Connection Statistics data block for 6.0+. The value is always 160. |
| Connection Statistics Data Block Length | uint32 | Number of bytes in the Connection Statistics data block, including eight bytes for the connection statistics block type and length fields, plus the number of bytes in the connection data that follows. |
| Device ID | uint32 | The device that detected the connection event. |
| Ingress Zone | uint8[16] | Ingress security zone in the event that triggered the policy violation. |
| Egress Zone | uint8[16] | Egress security zone in the event that triggered the policy violation. |
| Ingress Interface | uint8[16] | Interface for the inbound traffic. |
| Egress Interface | uint8[16] | Interface for the outbound traffic. |
| Initiator IP Address | uint8[16] | IP address of the host that initiated the session described in the connection event, in IP address octets. |
| Responder IP Address | uint8[16] | IP address of the host that responded to the initiating host, in IP address octets. |
| Policy Revision | uint8[16] | Revision number of the rule associated with the triggered correlation event, if applicable. |
| Rule ID | uint32 | Internal identifier for the rule that triggered the event, if applicable. |
| Rule Action | uint16 | The action selected in the user interface for that rule (allow, block, and so forth). |
| Rule Reason | uint32 | The reason the rule triggered the event. |
| Initiator Port | uint16 | Port used by the initiating host. |
| Responder Port | uint16 | Port used by the responding host. |
| TCP Flags | uint16 | Indicates any TCP flags for the connection event. |
| Protocol | uint8 | The IANA-specified protocol number. |
| NetFlow Source | uint8[16] | IP address of the NetFlow-enabled device that exported the data for the connection. |
| Instance ID | uint16 | Numerical ID of the Snort instance on the managed device that generated the event. |
| Connection Counter | uint16 | Value used to distinguish between connection events that happen during the same second. |
| First Packet Timestamp | uint32 | UNIX timestamp of the date and time the first packet was exchanged in the session. |
| Last Packet Timestamp | uint32 | UNIX timestamp of the date and time the last packet was exchanged in the session. |

Table B-38 Connection Statistics Data Block 6.0.x Fields (continued)

| Field | Data Type | Description |
|-------------------------------------|-----------|----------------------------------------------------------------------------------------------------------------------------------------------------------------------------------------------------|
| Initiator Transmitted Packets | uint64 | Number of packets transmitted by the initiating host. |
| Responder Transmitted Packets | uint64 | Number of packets transmitted by the responding host. |
| Initiator Transmitted Bytes | uint64 | Number of bytes transmitted by the initiating host. |
| Responder Transmitted Bytes | uint64 | Number of bytes transmitted by the responding host. |
| User ID | uint32 | Internal identification number for the user who last logged into the host that generated the traffic. |
| Application Protocol ID | uint32 | Application ID of the application protocol. |
| URL Category | uint32 | The internal identification number of the URL category. |
| URL Reputation | uint32 | The internal identification number for the URL reputation. |
| Client Application ID | uint32 | The internal identification number of the detected client application, if applicable. |
| Web Application ID | uint32 | The internal identification number of the detected web application, if applicable. |
| String Block Type | uint32 | Initiates a String data block for the client application URL. This value is always 0. |
| String Block Length | uint32 | Number of bytes in the client application URL String data block, including eight bytes for the string block type and length fields, plus the number of bytes in the client application URL string. |
| Client Application URL | string | URL the client application accessed, if applicable (/files/index.html, for example). |
| String Block Type | uint32 | Initiates a String data block for the host NetBIOS name. This value is always 0. |
| String Block Length | uint32 | Number of bytes in the String data block, including eight bytes for the string block type and length fields, plus the number of bytes in the NetBIOS name string. |
| NetBIOS Name | string | Host NetBIOS name string. |
| String Block Type | uint32 | Initiates a String data block for the client application version. This value is always 0. |
| String Block Length | uint32 | Number of bytes in the String data block for the client application version, including eight bytes for the string block type and length, plus the number of bytes in the version. |
| Client Application Version | string | Client application version. |

Table B-38 Connection Statistics Data Block 6.0.x Fields (continued)

| Field | Data Type | Description |
|-------------------------------------------|-----------|----------------------------------------------------------------------------------------|
| Monitor Rule 1 | uint32 | The ID of the first monitor rule associated with the connection event. |
| Monitor Rule 2 | uint32 | The ID of the second monitor rule associated with the connection event. |
| Monitor Rule 3 | uint32 | The ID of the third monitor rule associated with the connection event. |
| Monitor Rule 4 | uint32 | The ID of the fourth monitor rule associated with the connection event. |
| Monitor Rule 5 | uint32 | The ID of the fifth monitor rule associated with the connection event. |
| Monitor Rule 6 | uint32 | The ID of the sixth monitor rule associated with the connection event. |
| Monitor Rule 7 | uint32 | The ID of the seventh monitor rule associated with the connection event. |
| Monitor Rule 8 | uint32 | The ID of the eighth monitor rule associated with the connection event. |
| Security Intelligence Source/ Destination | uint8 | Whether the source or destination IP address matched the IP block list. |
| Security Intelligence Layer | uint8 | The IP layer that matched the IP block list. |
| File Event Count | uint16 | Value used to distinguish between file events that happen during the same second. |
| Intrusion Event Count | uint16 | Value used to distinguish between intrusion events that happen during the same second. |
| Initiator Country | uint16 | Code for the country of the initiating host. |
| Responder Country | uint 16 | Code for the country of the responding host. |
| IOC Number | uint16 | ID Number of the compromise associated with this event. |
| Source Autonomous System | uint32 | Autonomous system number of the source, either origin or peer. |
| Destination Autonomous System | uint32 | Autonomous system number of the destination, either origin or peer. |
| SNMP Input | uint16 | SNMP index of the input interface. |
| SNMP Output | uint16 | SNMP index of the output interface. |
| Source TOS | uint8 | Type of Service byte setting for the incoming interface. |
| Destination TOS | uint8 | Type of Service byte setting for the outgoing interface. |
| Source Mask | uint8 | Source address prefix mask. |

Table B-38 Connection Statistics Data Block 6.0.x Fields (continued)

| Field | Data Type | Description |
|-----------------------------|-----------|-------------------------------------------------------------------------------------------------------------------------------------------------------------------------------------------------------|
| Destination Mask | uint8 | Destination address prefix mask. |
| Security Context | uint8(16) | ID number for the security context (virtual firewall) that the traffic passed through. Note that the system only populates this field for ASA FirePOWER devices in multi-context mode. |
| VLAN ID | uint16 | VLAN identification number that indicates which VLAN the host is a member of. |
| String Block Type | uint32 | Initiates a String data block containing the Referenced Host. This value is always 0. |
| String Block Length | uint32 | The number of bytes included in the Referenced Host String data block, including eight bytes for the block type and header fields plus the number of bytes in the Referenced Host field. |
| Referenced Host | string | Host name information provided in HTTP or DNS. |
| String Block Type | uint32 | Initiates a String data block containing the User Agent. This value is always 0. |
| String Block Length | uint32 | The number of bytes included in the User Agent String data block, including eight bytes for the block type and header fields plus the number of bytes in the User Agent field. |
| User Agent | string | Information from the UserAgent header field in the session. |
| String Block Type | uint32 | Initiates a String data block containing the HTTP Referrer. This value is always 0. |
| String Block Length | uint32 | The number of bytes included in the HTTP Referrer String data block, including eight bytes for the block type and header fields plus the number of bytes in the HTTP Referrer field. |
| HTTP Referrer | string | The site from which a page originated. This is found int he Referred header information in HTTP traffic. |
| SSL Certificate Fingerprint | uint8[20] | SHA1 hash of the SSL Server certificate. |
| SSL Policy ID | uint8[16] | ID number of the SSL policy that handled the connection. |
| SSL Rule ID | uint32 | ID number of the SSL rule or default action that handled the connection. |
| SSL Cipher Suite | uint16 | Encryption suite used by the SSL connection. The value is stored in decimal format. See www.iana.org/assignments/tls-parameters/tls-parameters. xhtml for the cipher suite designated by the value. |
| SSL Version | uint8 | The SSL or TLS protocol version used to encrypt the connection. |

Table B-38 Connection Statistics Data Block 6.0.x Fields (continued)

| Field | Data Type | Description |
|------------------------|-----------|--------------------------------------------------------------------------------------------------------------------------------------------------------------------------------------------|
| SSL Server | uint32 | The status of the SSL certificate. Possible values include: |
| Certificate Status | | • 0 — Not checked — The server certificate status was not evaluated. |
| | | • 1 — Unknown — The server certificate status could not be determined. |
| | | • 2 — Valid — The server certificate is valid. |
| | | • 4 — Self-signed — The server certificate is self-signed. |
| | | • 16 — Invalid Issuer — The server certificate has an invalid issuer. |
| | | • 32 — Invalid Signature — The server certificate has an invalid signature. |
| | | • 64 — Expired — The server certificate is expired. |
| | | • 128 — Not valid yet — The server certificate is not yet valid. |
| | | • 256 — Revoked — The server certificate has been revoked. |
| SSL Actual Action | uint16 | The action performed on the connection based on the SSL Rule. This may differ from the expected action, as the action as specified in the rule may be impossible. Possible values include: |
| | | • 0 — 'Unknown' |
| | | • 1 — 'Do Not Decrypt' |
| | | • 2 — 'Block' |
| | | • 3 — 'Block With Reset' |
| | | • 4 — 'Decrypt (Known Key)' |
| | | • 5 — 'Decrypt (Replace Key)' |
| | | • 6 — 'Decrypt (Resign)' |
| SSL Expected Action | uint16 | The action which should be performed on the connection based on the SSL Rule. Possible values include: |
| | | • 0 — 'Unknown' |
| | | • 1 — 'Do Not Decrypt' |
| | | • 2 — 'Block' |
| | | • 3 — 'Block With Reset' |
| | | • 4 — 'Decrypt (Known Key)' |
| | | • 5 — 'Decrypt (Replace Key)' |
| | | • 6 — 'Decrypt (Resign)' |

Table B-38 Connection Statistics Data Block 6.0.x Fields (continued)

| Field | Data Type | Description |
|-----------------|-----------|---------------------------------------------------------------------------|
| SSL Flow Status | uint16 | Status of the SSL Flow. These values describe the reason |
| | | behind the action taken or the error message seen. Possible |
| | | values include: |
| | | • 0 — 'Unknown' |
| | | • 1 — 'No Match' |
| | | • 2 — 'Success' |
| | | • 3 — 'Uncached Session' |
| | | • 4 — 'Unknown Cipher Suite' |
| | | • 5 — 'Unsupported Cipher Suite' |
| | | • 6 — 'Unsupported SSL Version' |
| | | • 7 — 'SSL Compression Used' |
| | | • 8 — 'Session Undecryptable in Passive Mode' |
| | | • 9 — 'Handshake Error' |
| | | • 10 — 'Decryption Error' |
| | | • 11 — 'Pending Server Name Category Lookup' |
| | | • 12 — 'Pending Common Name Category Lookup' |
| | | • 13 — 'Internal Error' |
| | | • 14 — 'Network Parameters Unavailable' |
| | | • 15 — 'Invalid Server Certificate Handle' |
| | | • 16 — 'Server Certificate Fingerprint Unavailable' |
| | | • 17 — 'Cannot Cache Subject DN' |
| | | • 18 — 'Cannot Cache Issuer DN' |
| | | • 19 — 'Unknown SSL Version' |
| | | • 20 — 'External Certificate List Unavailable' |
| | | • 21 — 'External Certificate Fingerprint Unavailable' |
| | | • 22 — 'Internal Certificate List Invalid' |
| | | • 23 — 'Internal Certificate List Unavailable' |
| | | • 24 — 'Internal Certificate Unavailable' |
| | | • 25 — 'Internal Certificate Fingerprint Unavailable' |
| | | • 26 — 'Server Certificate Validation Unavailable' |
| | | • 27 — 'Server Certificate Validation Failure' |
| | | • 28 — 'Invalid Action' |
| SSL Flow Error | uint32 | Detailed SSL error code. These values may be needed for support purposes. |

Table B-38 Connection Statistics Data Block 6.0.x Fields (continued)

| Field | Data Type | Description |
|----------------------|-----------|-----------------------------------------------------------------------------------------------------------------------------------------|
| SSL Flow Messages | uint32 | The messages exchanged between client and server during the SSL handshake. See http://tools.ietf.org/html/rfc5246 for more information. |
| | | • 0x00000001 — NSE_MTHELLO_REQUEST |
| | | • 0x00000002 — NSE_MTCLIENT_ALERT |
| | | • 0x00000004 — NSE_MTSERVER_ALERT |
| | | • 0x00000008 — NSE_MTCLIENT_HELLO |
| | | • 0x00000010 — NSE_MTSERVER_HELLO |
| | | • 0x00000020 — NSE_MTSERVER_CERTIFICATE |
| | | • 0x00000040 — NSE_MTSERVER_KEY_EXCHANGE |
| | | • 0x00000080 — NSE_MTCERTIFICATE_REQUEST |
| | | • 0x00000100 — NSE_MTSERVER_HELLO_DONE |
| | | • 0x00000200 — NSE_MTCLIENT_CERTIFICATE |
| | | • 0x00000400 — NSE_MTCLIENT_KEY_EXCHANGE |
| | | • 0x00000800 — NSE_MTCERTIFICATE_VERIFY |
| | | • 0x00001000 — NSE_MTCLIENT_CHANGE_CIPHER_SPEC |
| | | • 0x00002000 — NSE_MTCLIENT_FINISHED |
| | | • 0x00004000 — NSE_MTSERVER_CHANGE_CIPHER_SPEC |
| | | • 0x00008000 — NSE_MTSERVER_FINISHED |
| | | • 0x00010000 — NSE_MTNEW_SESSION_TICKET |
| | | • 0x00020000 — NSE_MTHANDSHAKE_OTHER |
| | | • 0x00040000 — NSE_MTAPP_DATA_FROM_CLIENT |
| | | • 0x00080000 — NSE_MTAPP_DATA_FROM_SERVER |
| SSL Flow Flags | uint64 | The debugging level flags for an encrypted connection. Possible values include: |
| | | 0x00000001 — NSE_FLOWVALID - must be set for other fields to be valid |
| | | • 0x00000002 — NSE_FLOWINITIALIZED - internal structures ready for processing |
| | | 0x00000004 — NSE_FLOWINTERCEPT - SSL session has been intercepted |
| String Block Type | uint32 | Initiates a String data block containing the SSL Server Name. This value is always 0. |

Table B-38 Connection Statistics Data Block 6.0.x Fields (continued)

| Field | Data Type | Description |
|-------------------------------------|-----------|------------------------------------------------------------------------------------------------------------------------------------------------------------------------------------------|
| String Block Length | uint32 | The number of bytes included in the SSL Server Name String data block, including eight bytes for the block type and header fields plus the number of bytes in the SSL Server Name field. |
| SSL Server Name | string | Name provided in the server name indication in the SSL Client Hello. |
| SSL URL Category | uint32 | Category of the flow as identified from the server name and certificate common name. |
| SSL Session ID | uint8[32] | Value of the session ID used during the SSL handshake when the client and server agree to do session reuse |
| SSL Session ID Length | uint8 | Length of the SSL Session ID. While the session ID cannot exceed 32 bytes, it may be less than 32 bytes. |
| SSL Ticket ID | uint8[20] | Hash of the session ticket used when the client and server agree to use a session ticket. |
| SSL Ticket ID Length | uint8 | Length of the SSL Ticket ID. While the ticket ID cannot exceed 20 bytes, it may be less than 20 bytes. |
| Network Analysis Policy revision | uint8[16] | Revision of the Network Analysis Policy associated with the connection event. |
| Endpoint Profile ID | uint32 | ID number of the type of device used by the connection endpoint as identified by ISE. This is unique for each DC and resolved in metadata. |
| Security Group ID | uint32 | ID number assigned to the user by ISE based on policy. |
| Location IPv6 | uint8[16] | IP address of the interface communicating with ISE. Can be IPv4 or IPv6. |
| HTTP Response | uint32 | Response code of the HTTP Request. |
| String Block Type | uint32 | Initiates a String data block for the DNS query. This value is always 0. |
| String Block Length | uint32 | Number of bytes in the String data block, including eight bytes for the string block type and length fields, plus the number of bytes in the DNS query string. |
| DNS Query | string | The content of the query sent to the DNS server. |
| DNS Record Type | uint16 | The numerical value for the type of DNS record. |

Table B-38 Connection Statistics Data Block 6.0.x Fields (continued)

| Field | Data Type | Description |
|---------------------------------|-----------|------------------------------------------------------------------------------------------------------------------------------------------------------------------------------------------------------|
| DNS Response | uint16 | 0 — NoError — No Error |
| Type | | 1 — FormErr — Format Error |
| | | 2 — ServFail — Server Failure |
| | | 3 — NXDomain — Non-Existent Domain |
| | | 4 — NotImp — Not Implemented |
| | | 5 — Refused — Query Refused |
| | | 6 — YXDomain — Name Exists when it should not |
| | | 7 — YXRRSet — RR Set Exists when it should not |
| | | 8 — NXRRSet — RR Set that should exist does not |
| | | 9 — NotAuth — Not Authorized |
| | | 10 — NotZone — Name not contained in zone |
| | | 16 — BADSIG — TSIG Signature Failure |
| | | 17 — BADKEY — Key not recognized |
| | | 18 — BADTIME — Signature out of time window |
| | | 19 — BADMODE — Bad TKEY Mode |
| | | 20 — BADNAME — Duplicate key name |
| | | 21 — BADALG — Algorithm not supported |
| | | 22 — BADTRUNC — Bad Truncation |
| | | 3841 — NXDOMAIN — NXDOMAIN response from firewall |
| | | 3842 — SINKHOLE — Sinkhole response from firewall |
| DNS TTL | uint32 | The time to live for the DNS response, in seconds. |
| Sinkhole UUID | uin8[16] | Revision UUID associated with this sinkhole object. |
| Security Intelligence List 1 | uint32 | Security Intelligence List associated with the event. This maps to a Security Intelligence list in associated metadata. There may be two Security Intelligence lists associated with the connection. |
| Security Intelligence List 2 | uint32 | Security Intelligence List associated with the event. This maps to a Security Intelligence list in associated metadata. There may be two Security Intelligence lists associated with the connection. |

Connection Statistics Data Block 6.1.x

The connection statistics data block is used in connection data messages. Several new fields have been added to the Connection Statistics Data Block for 6.1.x. Fields have been added to support ISE Integration and Multiple Network Maps. The connection statistics data block for version 6.1+ has a block type of 163 in the series 1 group of blocks. It supersedes block type 160, Connection Statistics Data Block 6.0.x, page B-191. New fields have been added to support DNS lookup and Security Intelligence. It is superseded by block type 168, Connection Statistics Data Block 6.2+, page 4-116,

You request connection event records by setting the extended event flag—bit 30 in the Request Flags field—in the request message with an event version of 13 and an event code of 71. See Request Flags, page 2-11. If you enable bit 23, an extended event header is included in the record.

For more information on the Connection Statistics Data message, see Connection Statistics Data Message, page 4-52.

The following diagram shows the format of a Connection Statistics data block for 6.1+:

| Byte | | 0 | | | | | 1 | l | | | | | | 2 | | | | | 3 | | | |
|------|---------------------------------------------|-------------------------|---|-----|---|-----|-------|------|--------|------|-----|------------|------|------------|---|------------|-----|------------|--------|----------|---|---|
| Bit | 0 1 2 | 3 4 | 5 | 6 7 | 8 | 9 1 | 1 1 | 1 2 | 1 3 | . 1 | 1 | 1 1 6 7 | 1 8 | 1 2 9 0 | 2 | 2 2 2 3 | 2 4 | 2 2 5 6 | 2 7 | 2 8 9 | 3 | 3 |
| | Connection Statistics Data Block Type (163) | | | | | | | | | | | | | | | | | | | | | |
| | Connection Statistics Data Block Length | | | | | | | | | | | | | | | | | | | | | |
| | Device ID | | | | | | | | | | | | | | | | | | | | | |
| | Ingress Zone | | | | | | | | | | | | | | | | | | | | | |
| | Ingress Zone, continued | | | | | | | | | | | | | | | | | | | | | |
| | | Ingress Zone, continued | | | | | | | | | | | | | | | | | | | | |
| | | | | | | | I | ngı | ress | Zoı | ne | , con | tinu | ied | | | | | | | | |
| | | Egress Zone | | | | | | | | | | | | | | | | | | | | |
| | | | | | | | I | Egr | ress 2 | Zor | ne, | , cont | inu | ed | | | | | | | | |
| | | | | | | | I | Egr | ress 2 | Zor | ne, | , cont | inu | ed | | | | | | | | |
| | | | | | | | I | Egr | ress Z | Zor | ne, | , cont | inu | ed | | | | | | | | |
| | | | | | | | | | Ingr | ess | Ir | nterfa | ce | | | | | | | | | |
| | | | | | | | Ing | gres | ss In | teri | fac | ce, co | nti | nued | | | | | | | | |
| | | | | | | | Ing | gres | ss In | teri | fac | ce, co | nti | nued | | | | | | | | |
| | | | | | | | Ing | gres | ss In | teri | fac | ce, co | nti | nued | | | | | | | | |
| | | | | | | | | | Egre | ess | In | iterfa | ce | | | | | | | | | |
| | | | | | | | Eg | res | ss In | erf | fac | ce, co | ntiı | nued | | | | | | | | |
| | | | | | | | Eg | res | ss In | erf | fac | ce, co | ntiı | nued | | | | | | | | |
| | | | | | | | Eg | res | ss In | erf | fac | ce, co | ntiı | nued | | | | | | | | |
| | | | | | | | | In | nitiat | or : | ΙP | Add | ress | S | | | | | | | | |
| | | | | | |] | [niti | ato | or IP | Ad | ldı | ress, | con | tinue | d | | | | | | | |

| Byte | 0 | 1 | 2 | 3 | | | | | | | | | |
|------|---------------------------------------|---------------------------------------|--------------------------------------|------------------------------------|--|--|--|--|--|--|--|--|--|
| Bit | 0 1 2 3 4 5 6 7 | 8 9 1 1 1 1 1 1 1 5 | 1 1 1 1 2 2 2 2 2 6 7 8 9 0 1 2 3 | 2 2 2 2 2 2 3 3 4 5 6 7 8 9 0 1 | | | | | | | | | |
| | | Initiator IP Add | ress, continued | | | | | | | | | | |
| | | Initiator IP Address, continued | | | | | | | | | | | |
| | Responder IP Address | | | | | | | | | | | | |
| | Responder IP Address, continued | | | | | | | | | | | | |
| | Responder IP Address, continued | | | | | | | | | | | | |
| | Responder IP Address, continued | | | | | | | | | | | | |
| | Original Client IP Address | | | | | | | | | | | | |
| | | Original Client IP Address, continued | | | | | | | | | | | |
| | | Original Client IP A | Address, continued | | | | | | | | | | |
| | Original Client IP Address, continued | | | | | | | | | | | | |
| | Policy Revision | | | | | | | | | | | | |
| | | Policy Revision | on, continued | | | | | | | | | | |
| | | Policy Revision | on, continued | | | | | | | | | | |
| | | Policy Revision | on, continued | | | | | | | | | | |
| | | Rule | e ID | | | | | | | | | | |
| | | Tunnel I | Rule ID | | | | | | | | | | |
| | Rule A | Action | Rule R | eason | | | | | | | | | |
| | Rule Reas | son, cont. | Initiato | or Port | | | | | | | | | |
| | Respond | ler Port | TCP I | Flags | | | | | | | | | |
| | Protocol | | NetFlow Source | | | | | | | | | | |
| | | NetFlow Sour | ce, continued | | | | | | | | | | |
| | | NetFlow Sour | ce, continued | | | | | | | | | | |
| | | NetFlow Sour | ce, continued | | | | | | | | | | |
| | NetFlow Src., cont. | Instan | ce ID | Connection Counter | | | | | | | | | |
| | Cx Ctr, cont. | F | First Packet Timestamp | | | | | | | | | | |

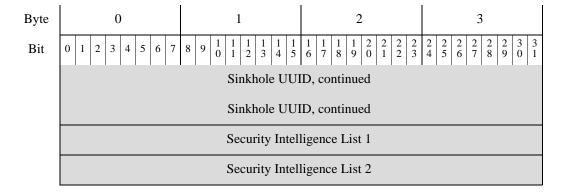
| Byte | 0 | 1 | 2 | 3 | | | | | | | | | | |
|------|---------------------------|------------------------------------------|------------------------------------------|------------------------------------|--|--|--|--|--|--|--|--|--|--|
| Bit | 0 1 2 3 4 5 6 7 | 8 9 1 1 1 1 1 1 1 5 | 1 1 1 1 2 2 2 2 2 6 7 8 9 0 1 2 3 | 2 2 2 2 2 2 3 3 4 5 6 7 8 9 0 1 | | | | | | | | | | |
| | First Pkt Time, | Ι | Last Packet Timestamp | | | | | | | | | | | |
| | cont. | | | | | | | | | | | | | |
| | Last Pkt Time, cont. | Initiator Transmitted Packets | | | | | | | | | | | | |
| | | Initiator Transmitted | Initiator Transmitted Packets, continued | | | | | | | | | | | |
| | Init. Tx Pkt, cont. | Responder Transmitted Packets | | | | | | | | | | | | |
| | | Responder Transmitted Packets, continued | | | | | | | | | | | | |
| | Resp. Tx Pkt, cont. | Ini | tiator Transmitted Byte | es | | | | | | | | | | |
| | | Initiator Transmitte | d Bytes, continued | | | | | | | | | | | |
| | Init. Tx Bytes, cont. | Resp | onder Transmitted Pac | kets | | | | | | | | | | |
| | | Responder Transmitt | ed Bytes, continued | | | | | | | | | | | |
| | Resp. Tx. Bytes, cont. | In | itiator Packets Droppe | d | | | | | | | | | | |
| | | Initiator Packets Dr | ropped, continued. | | | | | | | | | | | |
| | Init. Pkt. Drop, cont. | Res | ed | | | | | | | | | | | |
| | | Responder Packets I | Dropped, continued. | | | | | | | | | | | |
| | Resp. Pkt. Drop, cont. | I | | | | | | | | | | | | |
| | | Initiator Bytes Dro | opped, continued. | | | | | | | | | | | |
| | Init. Byte Drop, cont. | Re | esponder Bytes Droppe | ed | | | | | | | | | | |
| | | Responder Bytes D | Responder Bytes Dropped, continued. | | | | | | | | | | | |
| | Rsp. Byte Drop, cont. | QOS Applied Interface | | | | | | | | | | | | |
| | | QOS Applied Interface, continued | | | | | | | | | | | | |
| | | QOS Applied Inte | erface, continued | | | | | | | | | | | |
| | | QOS Applied Inte | erface, continued | | | | | | | | | | | |
| | QOS Intf., cont. | | QOS Rule ID | | | | | | | | | | | |

| Byte | 0 | 1 2 3 | | | | | | | | |
|-----------------------|----------------------------------------|----------------------------------|--|--|--|--|--|--|--|--|
| Bit | 0 1 2 3 4 5 6 7 | 8 9 1 1 1 2 3 4 5 6 7 8 9 0 1 | | | | | | | | |
| | QOS Rule ID, User ID cont. | | | | | | | | | |
| | User ID, cont. | Application Protocol ID | | | | | | | | |
| | App Prot. ID, cont. URL Category | | | | | | | | | |
| | URL Category, cont. | URL Reputation | | | | | | | | |
| | URL Rep., cont. | Client Application ID | | | | | | | | |
| | Client App ID, cont. | Web Application ID | | | | | | | | |
| | Web App. ID, cont. | Str. Block Type (0) | | | | | | | | |
| Client URL | Str. Block Type, cont. | String Block Length | | | | | | | | |
| | Str. Block Len., Client App. URL cont. | | | | | | | | | |
| S | | String Block Type (0) | | | | | | | | |
| NetBIOS Name | | String Block Length | | | | | | | | |
| Z | | NetBIOS Name | | | | | | | | |
| t sion | | String Block Type (0) | | | | | | | | |
| Client App Version | | String Block Length | | | | | | | | |
| Ap | | Client Application Version | | | | | | | | |
| | | Monitor Rule 1 | | | | | | | | |
| | | Monitor Rule 2 | | | | | | | | |
| | | Monitor Rule 3 | | | | | | | | |
| | | Monitor Rule 4 | | | | | | | | |
| | | Monitor Rule 5 | | | | | | | | |
| | | Monitor Rule 6 | | | | | | | | |
| | | Monitor Rule 7 | | | | | | | | |
| | 0 1 2 5 | Monitor Rule 8 | | | | | | | | |
| | Sec. Int. Src/Dst | Sec. Int. Layer File Event Count | | | | | | | | |

| Byte | 0 | 1 | 2 | 3 | | | | | | | |
|-----------------|-----------------------------|---------------------|--------------------------------------|------------------------------------|--|--|--|--|--|--|--|
| Bit | 0 1 2 3 4 5 6 7 | 8 9 1 1 1 1 1 1 1 5 | 1 1 1 1 2 2 2 2 2 6 7 8 9 0 1 2 3 | 2 2 2 2 2 2 3 3 4 5 6 7 8 9 0 1 | | | | | | | |
| | Intrusion E | Event Count | Initiator Country | | | | | | | | |
| | Responde | er Country | Original Client Country | | | | | | | | |
| | IOC N | lumber | Source Autono | omous System | | | | | | | |
| | Source Autonomou | s System, continued | Destination Auto | onomous System | | | | | | | |
| | Destination Auto | onomous System | SNM | IP In | | | | | | | |
| | SNM | P Out | Source TOS | Destination TOS | | | | | | | |
| | Source Mask | Destination Mask | Security | Context | | | | | | | |
| | | Security Context | | | | | | | | | |
| | Security Context, continued | | | | | | | | | | |
| | | Security Conto | | | | | | | | | |
| | Security Cont | ext, continued | VLAN ID | | | | | | | | |
| Host | | String Bloc | | | | | | | | | |
| enced | | String Blo | | | | | | | | | |
| Referenced Host | | Reference | ed Host | | | | | | | | |
| sut | | String Bloc | ek Type (0) | | | | | | | | |
| User Agent | | String Blo | ck Length | | | | | | | | |
| ns | | User A | gent | | | | | | | | |
| errer | | String Bloc | ek Type (0) | | | | | | | | |
| HTTP Referrer | | String Blo | ck Length | | | | | | | | |
| HTT | | HTTP R | eferrer | | | | | | | | |
| | | SSL Certifica | te Fingerprint | | | | | | | | |
| | | SSL Certificate Fin | gerprint, continued | | | | | | | | |
| | | SSL Certificate Fin | gerprint, continued | | | | | | | | |
| | | SSL Certificate Fin | gerprint, continued | | | | | | | | |
| | | SSL Certificate Fin | gerprint, continued | | | | | | | | |

| Byte | | 0 | | | | 1 | | | | | | | | 2 | | | | | | | | 3 | | | | | | |
|--------------|----------------------|--------------------------|------------------------|-----|-------------------|-----------------------|------------|----|------------|--------|------|---------------|-----|------------|------|------|-----|-----|------|------|--------|--------|-----|--------|----------|--|--|--|
| Bit | 0 1 2 | 3 4 | 5 | 6 | 8 | | 1 1 0 1 | | 1 1 2 3 | 1 4 | | 1 1 6 7 | | 1 1 8 9 | 2 0 | 2 | | 2 3 | 2 4 | 2 5 | 2 6 | 2 7 | 2 8 | 2 9 | 3 0 1 | | | |
| | | | | | | | | | S | SL | Pol | icy I | D |) | | | | | | | | | | | | | | |
| | | | | | | | S | S | L Po | olic | y IE |), co | n | tinue | ed | | | | | | | | | | | | | |
| | | | | | | | S | S | L Po | olic | y IE |), co | n | tinue | ed | | | | | | | | | | | | | |
| | | | | | | | S | SS | L Po | olic | y IE |) , co | n | tinue | ed | | | | | | | | | | | | | |
| | | | | | | | | | | SSL | Ru | le II |) | | | | | | | | | | | | | | | |
| | SSL Cipher Suite SSL | | | | | | | | | | SL V | ers | sio | n | | S | SI | | rv (| Cert | :. S | tat. | | | | | | |
| | | SSL | Srv Cert. Stat., cont. | | | | | | | | | S | SI | _ A | ctu | al A | Act | ion | | | | | | | | | | |
| | SSL Actio | Act | | | | SSL Expected Action | | | | | | | | | | | i | SS | SL I | Flo | w S | tat | us | | | | | |
| | SSL Fl | ow S | Stati | us, | | SSL Flow Error | | | | | | | | | | | | | | | | | | | | | | |
| | SSL F | low I | Erro ed | or, | SSL Flow Messages | | | | | | | | | | | | | | | | | | | | | | | |
| | Me | L Flo ssage ntinue | es, | | | | | | | | | SS | SI | L Flo | ow] | Fla | ags | 1 | | | | | | | | | | |
| | | | | | | | SS | SL | L Flo | ow l | Flag | gs, co | or | ntinu | ed | | | | | | | | | | | | | |
| ames | SSL F | low I ntinu | Flag ed | gs, | | String Block Type (0) | | | | | | | | | | | | | | | | | | | | | | |
| Server Names | String I (0), c | | | | | String Block Length | | | | | | | | | | | | | | | | | | | | | | |
| SST S | Strin Length, | ig Blo | ock tinu | ied | | | | | | | | SSL | | Serv | er N | Va | me | · | | | | | | | | | | |
| | | | | | | | | | SSL | . UI | RL (| Cate | g | ory | | | | | | | | | | | | | | |
| | | | | | | | | | SS | SL S | Sess | sion | II |) | | | | | | | | | | | | | | |
| | | | | | | | S | SI | _ Se | ssic | n II |), co | on | itinu | ed | | | | | | | | | | | | | |
| | | | | | | | S | SI | _ Se | ssic | n II |), co | on | itinu | ed | | | | | | | | | | | | | |
| | | | | | | | S | SI | _ Se | ssic | n II |), co | on | tinu | ed | | | | | | | | | | | | | |
| | | | | | | | S | SI | L Se | ssic | n II |), co | on | tinu | ed | | | | | | | | | | | | | |
| | | | | | | | S | SI | _ Se | ssic | n II |), co | on | tinu | ed | | | | | | | | | | | | | |

| Byte | 0 | 1 | 2 | 3 | | | | | | | | | |
|-----------|---------------------------------------------|--------------------------|-----------------------------------------------------------------------------------------------|------------------------------------|--|--|--|--|--|--|--|--|--|
| Bit | 0 1 2 3 4 5 6 7 | 8 9 1 1 1 1 1 1 1 5 | 1 1 1 1 2 2 2 2 6 7 8 9 0 1 2 3 | 2 2 2 2 2 2 3 3 4 5 6 7 8 9 0 1 | | | | | | | | | |
| | | SSL Session 1 | SSL Session ID, continued | | | | | | | | | | |
| | | SSL Session 1 | D, continued | | | | | | | | | | |
| | SSL Session ID Length | | SSL Ticket ID | | | | | | | | | | |
| | SSL Ticket ID, continued | | | | | | | | | | | | |
| | SSL Ticket ID, continued | | | | | | | | | | | | |
| | | D, continued | | | | | | | | | | | |
| | | SSL Ticket I | D, continued | | | | | | | | | | |
| | SSL Ticket ID, cont. | SSL Ticket ID Length | Network Analysi | s Policy Revision | | | | | | | | | |
| | Network Analysis Policy Revision, continued | | | | | | | | | | | | |
| | Network Analysis Policy Revision, continued | | | | | | | | | | | | |
| | Network Analysis Policy Revision, continued | | | | | | | | | | | | |
| | Network Analysis conti | Policy Revision, nued | Endpoint | Profile ID | | | | | | | | | |
| | Endpoint Profile | e ID, continued | Security Group ID | | | | | | | | | | |
| | Security Group | ID, continued | Location IPv6 | | | | | | | | | | |
| | | Location IPv | 6, continued | | | | | | | | | | |
| | | Location IPv | 6, continued | | | | | | | | | | |
| | | Location IPv | 6, continued | | | | | | | | | | |
| | Location IPv | 6, continued | HTTP R | Response | | | | | | | | | |
| ery | HTTP Respon | ise, continued | String Bloo | ck Type (0) | | | | | | | | | |
| DNS Query | String Block Typ | pe (0), continued | String Blo | ck Length | | | | | | | | | |
| D | String Block Le | ngth, continued | DNS Query | | | | | | | | | | |
| | DNS Rec | ord Type | DNS Response Type | | | | | | | | | | |
| | | DNS | TTL | | | | | | | | | | |
| | | Sinkhole | e UUID | | | | | | | | | | |
| | | Sinkhole UUI | D, continued | | | | | | | | | | |
| | | | | | | | | | | | | | |



The following table describes the fields of the Connection Statistics data block for 6.1+.

Table B-39 Connection Statistics Data Block 6.1+ Fields

| Field | Data Type | Description |
|-----------------------------------------------|-----------|----------------------------------------------------------------------------------------------------------------------------------------------------------------------------------------------------------|
| Connection Statistics Data Block Type | uint32 | Initiates a Connection Statistics data block for 6.1.x. The value is always 163. |
| Connection Statistics Data Block Length | uint32 | Number of bytes in the Connection Statistics data block, including eight bytes for the connection statistics block type and length fields, plus the number of bytes in the connection data that follows. |
| Device ID | uint32 | The device that detected the connection event. |
| Ingress Zone | uint8[16] | Ingress security zone in the event that triggered the policy violation. |
| Egress Zone | uint8[16] | Egress security zone in the event that triggered the policy violation. |
| Ingress Interface | uint8[16] | Interface for the inbound traffic. |
| Egress Interface | uint8[16] | Interface for the outbound traffic. |
| Initiator IP Address | uint8[16] | IP address of the host that initiated the session described in the connection event, in IP address octets. |
| Responder IP Address | uint8[16] | IP address of the host that responded to the initiating host, in IP address octets. |
| Original Client IP Address | uint8[16] | IP address of the host behind the proxy that originated the request, in IP address octets. |
| Policy Revision | uint8[16] | Revision number of the rule associated with the triggered correlation event, if applicable. |
| Rule ID | uint32 | Internal identifier for the rule that triggered the event, if applicable. |
| Tunnel Rule ID | uint32 | Internal identifier for the tunnel rule that triggered the event, if applicable. |
| Rule Action | uint16 | The action selected in the user interface for that rule (allow, block, and so forth). |

Table B-39 Connection Statistics Data Block 6.1+ Fields (continued)

| Field | Data Type | Description |
|-------------------------------------|-----------|-------------------------------------------------------------------------------------------------------|
| Rule Reason | uint32 | The reason the rule triggered the event. |
| Initiator Port | uint16 | Port used by the initiating host. |
| Responder Port | uint16 | Port used by the responding host. |
| TCP Flags | uint16 | Indicates any TCP flags for the connection event. |
| Protocol | uint8 | The IANA-specified protocol number. |
| NetFlow Source | uint8[16] | IP address of the NetFlow-enabled device that exported the data for the connection. |
| Instance ID | uint16 | Numerical ID of the Snort instance on the managed device that generated the event. |
| Connection Counter | uint16 | Value used to distinguish between connection events that happen during the same second. |
| First Packet Timestamp | uint32 | UNIX timestamp of the date and time the first packet was exchanged in the session. |
| Last Packet Timestamp | uint32 | UNIX timestamp of the date and time the last packet was exchanged in the session. |
| Initiator Transmitted Packets | uint64 | Number of packets transmitted by the initiating host. |
| Responder Transmitted Packets | uint64 | Number of packets transmitted by the responding host. |
| Initiator Transmitted Bytes | uint64 | Number of bytes transmitted by the initiating host. |
| Responder Transmitted Bytes | uint64 | Number of bytes transmitted by the responding host. |
| Initiator Packets Dropped | uint64 | Number of packets dropped from the session initiator due to rate limiting. |
| Responder Packets Dropped | uint64 | Number of packets dropped from the session responder due to rate limiting. |
| Initiator Bytes Dropped | uint64 | Number of bytes dropped from the session initiator due to rate limiting. |
| Responder Bytes Dropped | uint64 | Number of bytes dropped from the session responders due to rate limiting. |
| QOS Applied Interface | uint8[16] | For rate-limited connections, the name of the interface on which rate limiting is applied. |
| QOS Rule ID | uint32 | Internal ID number of the Quality of Service rule applied to the connection, if applicable. |
| User ID | uint32 | Internal identification number for the user who last logged into the host that generated the traffic. |
| Application Protocol ID | uint32 | Application ID of the application protocol. |

Table B-39 Connection Statistics Data Block 6.1+ Fields (continued)

| Field | Data Type | Description |
|----------------------------------|-----------|----------------------------------------------------------------------------------------------------------------------------------------------------------------------------------------------------|
| URL Category | uint32 | The internal identification number of the URL category. |
| URL Reputation | uint32 | The internal identification number for the URL reputation. |
| Client Application ID | uint32 | The internal identification number of the detected client application, if applicable. |
| Web Application ID | uint32 | The internal identification number of the detected web application, if applicable. |
| String Block Type | uint32 | Initiates a String data block for the client application URL. This value is always 0. |
| String Block Length | uint32 | Number of bytes in the client application URL String data block, including eight bytes for the string block type and length fields, plus the number of bytes in the client application URL string. |
| Client Application URL | string | URL the client application accessed, if applicable (/files/index.html, for example). |
| String Block Type | uint32 | Initiates a String data block for the host NetBIOS name. This value is always 0. |
| String Block Length | uint32 | Number of bytes in the String data block, including eight bytes for the string block type and length fields, plus the number of bytes in the NetBIOS name string. |
| NetBIOS Name | string | Host NetBIOS name string. |
| String Block Type | uint32 | Initiates a String data block for the client application version. This value is always 0. |
| String Block Length | uint32 | Number of bytes in the String data block for the client application version, including eight bytes for the string block type and length, plus the number of bytes in the version. |
| Client Application Version | string | Client application version. |
| Monitor Rule 1 | uint32 | The ID of the first monitor rule associated with the connection event. |
| Monitor Rule 2 | uint32 | The ID of the second monitor rule associated with the connection event. |
| Monitor Rule 3 | uint32 | The ID of the third monitor rule associated with the connection event. |
| Monitor Rule 4 | uint32 | The ID of the fourth monitor rule associated with the connection event. |
| Monitor Rule 5 | uint32 | The ID of the fifth monitor rule associated with the connection event. |
| Monitor Rule 6 | uint32 | The ID of the sixth monitor rule associated with the connection event. |
| Monitor Rule 7 | uint32 | The ID of the seventh monitor rule associated with the connection event. |

Table B-39 Connection Statistics Data Block 6.1+ Fields (continued)

| Field | Data Type | Description |
|-------------------------------------------|-----------|------------------------------------------------------------------------------------------------------------------------------------------------------------------------------------------|
| Monitor Rule 8 | uint32 | The ID of the eighth monitor rule associated with the connection event. |
| Security Intelligence Source/ Destination | uint8 | Whether the source or destination IP address matched the IP block list. |
| Security Intelligence Layer | uint8 | The IP layer that matched the IP block list. |
| File Event Count | uint16 | Value used to distinguish between file events that happen during the same second. |
| Intrusion Event Count | uint16 | Value used to distinguish between intrusion events that happen during the same second. |
| Initiator Country | uint16 | Code for the country of the initiating host. |
| Responder Country | uint 16 | Code for the country of the responding host. |
| Original Client Country | uint 16 | Code for the country of the host behind the proxy which originated the request. |
| IOC Number | uint16 | ID Number of the compromise associated with this event. |
| Source Autonomous System | uint32 | Autonomous system number of the source, either origin or peer. |
| Destination Autonomous System | uint32 | Autonomous system number of the destination, either origin or peer. |
| SNMP Input | uint16 | SNMP index of the input interface. |
| SNMP Output | uint16 | SNMP index of the output interface. |
| Source TOS | uint8 | Type of Service byte setting for the incoming interface. |
| Destination TOS | uint8 | Type of Service byte setting for the outgoing interface. |
| Source Mask | uint8 | Source address prefix mask. |
| Destination Mask | uint8 | Destination address prefix mask. |
| Security Context | uint8(16) | ID number for the security context (virtual firewall) that the traffic passed through. Note that the system only populates this field for ASA FirePOWER devices in multi-context mode. |
| VLAN ID | uint16 | VLAN identification number that indicates which VLAN the host is a member of. |
| String Block Type | uint32 | Initiates a String data block containing the Referenced Host. This value is always 0. |
| String Block Length | uint32 | The number of bytes included in the Referenced Host String data block, including eight bytes for the block type and header fields plus the number of bytes in the Referenced Host field. |
| Referenced Host | string | Host name information provided in HTTP or DNS. |

Table B-39 Connection Statistics Data Block 6.1+ Fields (continued)

| Field | Data Type | Description | | |
|------------------------------------------------|-----------|----------------------------------------------------------------------------------------------------------------------------------------------------------------------------------------------------|--|--|
| String Block Type | uint32 | Initiates a String data block containing the User Agent. This value is always 0. | | |
| String Block Length | uint32 | The number of bytes included in the User Agent String data block, including eight bytes for the block type and header fields plus the number of bytes in the User Agent field. | | |
| User Agent | string | Information from the UserAgent header field in the session. | | |
| String Block Type | uint32 | Initiates a String data block containing the HTTP Referrer. This value is always 0. | | |
| String Block Length | uint32 | The number of bytes included in the HTTP Referrer String data block, including eight bytes for the block type and header fields plus the number of bytes in the HTTP Referrer field. | | |
| HTTP Referrer | string | The site from which a page originated. This is found int he Referred header information in HTTP traffic. | | |
| SSL Certificate Fingerprint | uint8[20] | SHA1 hash of the SSL Server certificate. | | |
| SSL Policy ID | uint8[16] | ID number of the SSL policy that handled the connection. | | |
| SSL Rule ID | uint32 | ID number of the SSL rule or default action that handled the connection. | | |
| SSL Cipher Suite | uint16 | Encryption suite used by the SSL connection. The value is stored in decimal format. See www.iana.org/assignments/tls-parameters/tls-parameters.xhtml for the cipher suite designated by the value. | | |
| SSL Version | uint8 | The SSL or TLS protocol version used to encrypt the connection. | | |
| SSL Server | uint32 | The status of the SSL certificate. Possible values include: | | |
| Certificate Status | | • 0 — Not checked — The server certificate status was not evaluated. | | |
| | | • 1 — Unknown — The server certificate status could not be determined. | | |
| | | • 2 — Valid — The server certificate is valid. | | |
| | | • 4 — Self-signed — The server certificate is self-signed. | | |
| | | • 16 — Invalid Issuer — The server certificate has an invalid issuer. | | |
| • 32 — Invalid Signature — The serv signature. | | | | |
| | | • 64 — Expired — The server certificate is expired. | | |
| | | • 128 — Not valid yet — The server certificate is not yet valid. | | |
| | | • 256 — Revoked — The server certificate has been revoked. | | |

Table B-39 Connection Statistics Data Block 6.1+ Fields (continued)

| Field | Data Type | Description |
|------------------------|-----------|--------------------------------------------------------------------------------------------------------------------------------------------------------------------------------------------|
| SSL Actual Action | uint16 | The action performed on the connection based on the SSL Rule. This may differ from the expected action, as the action as specified in the rule may be impossible. Possible values include: |
| | | • 0 — 'Unknown' |
| | | • 1 — 'Do Not Decrypt' |
| | | • 2 — 'Block' |
| | | • 3 — 'Block With Reset' |
| | | • 4 — 'Decrypt (Known Key)' |
| | | • 5 — 'Decrypt (Replace Key)' |
| | | • 6 — 'Decrypt (Resign)' |
| SSL Expected Action | uint16 | The action which should be performed on the connection based on the SSL Rule. Possible values include: |
| | | • 0 — 'Unknown' |
| | | • 1 — 'Do Not Decrypt' |
| | | • 2 — 'Block' |
| | | • 3 — 'Block With Reset' |
| | | • 4 — 'Decrypt (Known Key)' |
| | | • 5 — 'Decrypt (Replace Key)' |
| | | • 6 — 'Decrypt (Resign)' |

Table B-39 Connection Statistics Data Block 6.1+ Fields (continued)

| Field | Data Type | Description |
|-----------------|-----------|---------------------------------------------------------------------------|
| SSL Flow Status | uint16 | Status of the SSL Flow. These values describe the reason |
| | | behind the action taken or the error message seen. Possible |
| | | values include: |
| | | • 0 — 'Unknown' • 1 — 'No Match' |
| | | • 2 — 'Success' |
| | | • 3 — 'Uncached Session' |
| | | • 4 — 'Unknown Cipher Suite' |
| | | • 5 — 'Unsupported Cipher Suite' |
| | | • 6 — 'Unsupported SSL Version' |
| | | • 7 — 'SSL Compression Used' |
| | | 8 — 'Session Undecryptable in Passive Mode' |
| | | • 9 — 'Handshake Error' |
| | | 10 — 'Decryption Error' |
| | | • 11 — 'Pending Server Name Category Lookup' |
| | | 12 — 'Pending Common Name Category Lookup' |
| | | • 13 — 'Internal Error' |
| | | • 14 — 'Network Parameters Unavailable' |
| | | • 15 — 'Invalid Server Certificate Handle' |
| | | • 16 — 'Server Certificate Fingerprint Unavailable' |
| | | • 17 — 'Cannot Cache Subject DN' |
| | | • 18 — 'Cannot Cache Issuer DN' |
| | | • 19 — 'Unknown SSL Version' |
| | | • 20 — 'External Certificate List Unavailable' |
| | | • 21 — 'External Certificate Fingerprint Unavailable' |
| | | • 22 — 'Internal Certificate List Invalid' |
| | | • 23 — 'Internal Certificate List Unavailable' |
| | | • 24 — 'Internal Certificate Unavailable' |
| | | • 25 — 'Internal Certificate Fingerprint Unavailable' |
| | | • 26 — 'Server Certificate Validation Unavailable' |
| | | • 27 — 'Server Certificate Validation Failure' |
| | | • 28 — 'Invalid Action' |
| SSL Flow Error | uint32 | Detailed SSL error code. These values may be needed for support purposes. |

Table B-39 Connection Statistics Data Block 6.1+ Fields (continued)

| Field | Data Type | Description | | | |
|----------------------|-----------|-----------------------------------------------------------------------------------------------------------------------------------------|--|--|--|
| SSL Flow Messages | uint32 | The messages exchanged between client and server during the SSL handshake. See http://tools.ietf.org/html/rfc5246 for more information. | | | |
| | | • 0x00000001 — NSE_MTHELLO_REQUEST | | | |
| | | • 0x00000002 — NSE_MTCLIENT_ALERT | | | |
| | | • 0x00000004 — NSE_MTSERVER_ALERT | | | |
| | | 0x00000008 — NSE_MTCLIENT_HELLO | | | |
| | | • 0x00000010 — NSE_MTSERVER_HELLO | | | |
| | | 0x00000020 — NSE_MTSERVER_CERTIFICATE | | | |
| | | • 0x00000040 — NSE_MTSERVER_KEY_EXCHANGE | | | |
| | | 0x00000080 — NSE_MTCERTIFICATE_REQUEST | | | |
| | | • 0x00000100 — NSE_MTSERVER_HELLO_DONE | | | |
| | | • 0x00000200 — NSE_MTCLIENT_CERTIFICATE | | | |
| | | • 0x00000400 — NSE_MTCLIENT_KEY_EXCHANGE | | | |
| | | • 0x00000800 — NSE_MTCERTIFICATE_VERIFY | | | |
| | | • 0x00001000 — NSE_MTCLIENT_CHANGE_CIPHER_SPEC | | | |
| | | • 0x00002000 — NSE_MTCLIENT_FINISHED | | | |
| | | • 0x00004000 — NSE_MTSERVER_CHANGE_CIPHER_SPEC | | | |
| | | • 0x00008000 — NSE_MTSERVER_FINISHED | | | |
| | | • 0x00010000 — NSE_MTNEW_SESSION_TICKET | | | |
| | | • 0x00020000 — NSE_MTHANDSHAKE_OTHER | | | |
| | | • 0x00040000 — NSE_MTAPP_DATA_FROM_CLIENT | | | |
| | | • 0x00080000 — NSE_MTAPP_DATA_FROM_SERVER | | | |
| SSL Flow Flags | uint64 | The debugging level flags for an encrypted connection. Possible values include: | | | |
| | | • 0x00000001 — NSE_FLOWVALID - must be set for other fields to be valid | | | |
| | | 0x00000002 — NSE_FLOWINITIALIZED - internal structures ready for processing | | | |
| | | 0x00000004 — NSE_FLOWINTERCEPT - SSL session has been intercepted | | | |
| String Block Type | uint32 | Initiates a String data block containing the SSL Server Name. This value is always 0. | | | |

Table B-39 Connection Statistics Data Block 6.1+ Fields (continued)

| Field | Data Type | Description | |
|-------------------------------------|-----------|------------------------------------------------------------------------------------------------------------------------------------------------------------------------------------------------------|--|
| String Block Length | uint32 | The number of bytes included in the SSL Server Name String data block, including eight bytes for the block type and header fields plus the number of bytes in the SSL Server Name field. | |
| SSL Server Name | string | Name provided in the server name indication in the SSL Client Hello. | |
| SSL URL Category | uint32 | Category of the flow as identified from the server name and certificate common name. | |
| SSL Session ID | uint8[32] | Value of the session ID used during the SSL handshake when the client and server agree to do session reuse | |
| SSL Session ID Length | uint8 | Length of the SSL Session ID. While the session ID cannot exceed 32 bytes, it may be less than 32 bytes. | |
| SSL Ticket ID | uint8[20] | Hash of the session ticket used when the client and server agree to use a session ticket. | |
| SSL Ticket ID Length | uint8 | Length of the SSL Ticket ID. While the ticket ID cannot exceed 20 bytes, it may be less than 20 bytes. | |
| Network Analysis Policy revision | uint8[16] | Revision of the Network Analysis Policy associated with the connection event. | |
| Endpoint Profile ID | uint32 | ID number of the type of device used by the connection endpoint as identified by ISE. This is unique for each DC and resolved in metadata. | |
| Security Group ID | uint32 | ID number assigned to the user by ISE based on policy. | |
| Location IPv6 | uint8[16] | IP address of the interface communicating with ISE. Can be IPv4 or IPv6. | |
| HTTP Response | uint32 | Response code of the HTTP Request. | |
| String Block Type | uint32 | Initiates a String data block for the DNS query. This value is always 0. | |
| String Block Length | uint32 | Number of bytes in the String data block, including eight bytes for the string block type and length fields, plus the number of bytes in the DNS query string. | |
| DNS Query | string | The content of the query sent to the DNS server. | |
| DNS Record Type | uint16 | The numerical value for the type of DNS record. | |
| DNS Response Type | uint16 | The numerical value for the type of DNS response. | |
| DNS TTL | uint32 | The time to live for the DNS response, in seconds. | |
| Sinkhole UUID | uin8[16] | Revision UUID associated with this sinkhole object. | |
| Security Intelligence List 1 | uint32 | Security Intelligence List associated with the event. This maps to a Security Intelligence list in associated metadata. There may be two Security Intelligence lists associated with the connection. | |
| Security Intelligence List 2 | uint32 | Security Intelligence List associated with the event. This maps to a Security Intelligence list in associated metadata. There may be two Security Intelligence lists associated with the connection. | |

Legacy File Event Data Structures

The following topics describe other legacy file event data structures:

- File Event for 5.1.1.x, page B-223
- File Event for 5.2.x, page B-227
- File Event for 5.3, page B-231
- File Event for 5.3.1, page B-237
- File Event for 5.4.x, page B-243
- File Event SHA Hash for 5.1.1-5.2.x, page B-253

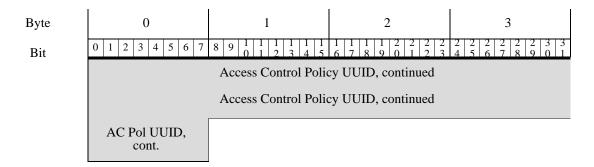
File Event for 5.1.1.x

The file event contains information on files that are sent over the network. This includes the connection information, whether the file is malware, and specific information to identify the file. The file event has a block type of 23 in the series 2 group of blocks.

The following graphic shows the structure of the File Event data block:

| Byte | 0 | 1 | 2 | 3 | | |
|------|-----------------------------------------------------------|-----------------------------------|-------------------|---|--|--|
| Bit | 0 1 2 3 4 5 6 7 8 9 1 1 1 1 1 1 1 1 1 1 1 1 2 2 2 2 2 2 2 | | | | | |
| | File Event Block Type (23) | | | | | |
| | | File Event B | lock Length | | | |
| | | Devic | ee ID | | | |
| | Connection Instance Connection Counter | | | | | |
| | | Connection Timestamp | | | | |
| | File Event Timestamp | | | | | |
| | Source IP Address | | | | | |
| | Source IP Address, continued | | | | | |
| | Source IP Address, continued | | | | | |
| | Source IP Address, continued | | | | | |
| | Destination IP Address | | | | | |
| | Destination IP Address, continued | | | | | |
| | | Destination IP Address, continued | | | | |
| | | Destination IP Ac | ldress, continued | | | |

| Byte | 0 | 1 | 2 | 3 | |
|-----------|---------------------------------------|-------------------------------------|---------------------------------------|-------------------------------------------------------|--|
| Bit | 0 1 2 3 4 5 6 7 | 8 9 1 1 1 1 1 1 1 1 5 | 1 1 1 1 2 2 2 2 2 2 | 2 2 2 2 2 3 3 5 6 7 8 9 0 1 | |
| | Disposition | Action | SHA Ha | sh | |
| | SHA Hash, continued | | | | |
| | SHA Hash, continued | | | | |
| | SHA Hash, continued | | | | |
| | | SHA Hash, | continued | | |
| | | SHA Hash, | | | |
| | | SHA Hash, | continued | | |
| | | SHA Hash, | continued | | |
| | SHA Hash, | , continued | File Type | ID | |
| File Name | File Type | ID, cont. | String Block T | Гуре (0) | |
| | String Block 7 | Type (0), cont. | String Block | Length | |
| | String Block | Length, cont. File Name | | | |
| | File Size | | | | |
| | File Size, continued | | | | |
| | Direction | Application ID | | | |
| | App ID, cont. | | User ID | | |
| URI | User ID, cont. | | String Block Type (0) | | |
| | String Block Type (0), cont. | | String Block Length | | |
| | String Block Length, cont. | URI | | | |
| Signature | | String Block Type (0) | | | |
| | | String Block Length | | | |
| | Signature | | | | |
| | Source Port Destination Port | | | | |
| | Protocol | Protocol Access Control Policy UUID | | | |
| | Access Control Policy UUID, continued | | | | |



The following table describes the fields in the file event data block:

Table B-40 File Event Data Block Fields

| Field | Data Type | Description | | |
|----------------------------|-----------|----------------------------------------------------------------------------------------------------------------------------------------------------------------------|--|--|
| File Event Block Type | uint32 | Initiates whether file event data block. This value is always 23. | | |
| File Event Block Length | uint32 | Total number of bytes in the file event block, including eight bytes for the file event block type and length fields, plus the number of bytes of data that follows. | | |
| Device ID | uint32 | ID for the device that generated the event. | | |
| Connection Instance | uint16 | Snort instance on the device that generated the event. Used to link the event with a connection or intrusion event. | | |
| Connection Counter | uint16 | Value used to distinguish between connection events that happen during the same second. | | |
| Connection Timestamp | uint32 | UNIX timestamp (seconds since 01/01/1970) of the associated connection event. | | |
| File Event Timestamp | uint32 | UNIX timestamp (seconds since 01/01/1970) of when the file type is identified and the file event generated. | | |
| Source IP Address | uint8[16] | IPv4 or IPv6 address for the source of the connection. | | |
| Destination IP Address | uint8[16] | IPv4 or IPv6 address for the destination of the connection. | | |
| Disposition | uint8 | The malware status of the file. Possible values include: | | |
| | | • 1 — CLEAN — The file is clean and does not contain malware. | | |
| | | • 2 — UNKNOWN — It is unknown whether the file contains malware. | | |
| | | • 3 — MALWARE — The file contains malware. | | |
| | | • 4 — CACHE_MISS — The software was unable to send a request to the Cisco cloud for a disposition. | | |
| | | 5 — NO_CLOUD_RESP — The Cisco cloud services did not respond to the request. | | |

Table B-40 File Event Data Block Fields (continued)

| Field | Data Type | Description |
|-------------------------------|-----------|--------------------------------------------------------------------------------------------------------|
| Action | uint8 | The action taken on the file based on the file type. Can have the following values: |
| | | • 1 — Detect |
| | | • 2 — Block |
| | | • 3 — Malware Cloud Lookup |
| | | • 4 — Malware Block |
| | | • 5 — Malware Allow List |
| SHA Hash | uint8[32] | SHA-256 hash of the file, in binary format. |
| File Type ID | uint32 | ID number that maps to the file type. |
| File Name | string | Name of the file. |
| File Size | uint64 | Size of the file in bytes. |
| Direction | uint8 | Value that indicates whether the file was uploaded or downloaded. Can have the following values: |
| | | • 1 — Download |
| | | • 2 — Upload |
| | | Currently the value depends on the protocol (for example, if the connection is HTTP it is a download). |
| Application ID | uint32 | ID number that maps to the application using the file transfer. |
| User ID | uint32 | ID number for the user logged into the destination host, as identified by the system. |
| URI | string | Uniform Resource Identifier (URI) of the connection. |
| Signature | string | SHA-256 hash of the file, in string format. |
| Source Port | uint16 | Port number for the source of the connection. |
| Destination Port | uint16 | Port number for the destination of the connection. |
| Protocol | uint8 | IANA protocol number specified by the user. For example: |
| | | • 1 — ICMP |
| | | • 4 — IP |
| | | • 6 — TCP |
| | | • 17 — UDP |
| | | This is currently only TCP. |
| Access Control Policy UUID | uint8[16] | Unique identifier for the access control policy that triggered the event. |

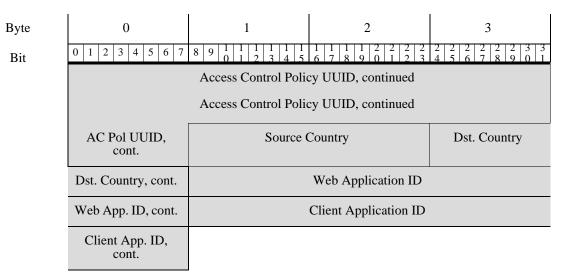
File Event for 5.2.x

The file event contains information on files that are sent over the network. This includes the connection information, whether the file is malware, and specific information to identify the file. The file event has a block type of 32 in the series 2 group of blocks. It supersedes block type 23. New fields have been added to track source and destination country, as well as the client and web application instances.

The following graphic shows the structure of the File Event data block:

| Byte | 0 | 1 | 2 | 3 | |
|------|-----------------------------------|---------------------|------------------------------------|------------------------------------|--|
| Bit | 0 1 2 3 4 5 6 7 | 8 9 1 1 1 1 1 1 1 5 | 1 1 1 1 2 2 2 2 6 7 8 9 0 1 2 3 | 2 2 2 2 2 2 3 3 4 5 6 7 8 9 0 1 | |
| | File Event Block Type (32) | | | | |
| | | File Event B | lock Length | | |
| | | Devic | ee ID | | |
| | Connection | n Instance | Connectio | n Counter | |
| | | Connection | Timestamp | | |
| | File Event Timestamp | | | | |
| | Source IP Address | | | | |
| | Source IP Address, continued | | | | |
| | Source IP Address, continued | | | | |
| | Source IP Address, continued | | | | |
| | Destination IP Address | | | | |
| | | Destination IP Ac | ldress, continued | | |
| | Destination IP Address, continued | | | | |
| | | Destination IP Ac | ldress, continued | | |
| | Disposition | Action | SHA | Hash | |

| Byte Bit | 0 0 1 2 3 4 5 6 7 | 1 8 9 1 1 1 1 1 1 1 1 5 SHA Hash, | continued continued continued continued continued continued | 3 2 2 2 2 2 3 3 6 7 8 9 0 1 | |
|-------------|--------------------------------------------------|---------------------------------------------------------------------------------------------------------|-------------------------------------------------------------|-----------------------------|--|
| | SHA Hash, | , continued | File Type ID | | |
| File Name | File Type | ID, cont. | String Block Type | e (0) | |
| | String Block Type (0), cont. String Block Length | | | gth | |
| | String Block Length, cont. File Name | | | | |
| | File Size | | | | |
| | File Size, continued | | | | |
| | Direction Application ID | | | | |
| | App ID, cont. | | User ID | | |
| URI | User ID, cont. | | String Block Type (0) | | |
| | String Block Type (0), cont. | | String Block Length | | |
| | String Block Length, cont. | URI | | | |
| Signature | | String Block Type (0) | | | |
| | String Block Length | | | | |
| | Signature | | | | |
| | Source Port Destination Port | | | | |
| | Protocol Access Control Policy UUID | | | | |
| | Access Control Policy UUID, continued | | | | |



The following table describes the fields in the file event data block:

Table B-41 File Event Data Block Fields

| Field | Data Type | Description | |
|----------------------------|-----------|----------------------------------------------------------------------------------------------------------------------------------------------------------------------|--|
| File Event Block Type | uint32 | Initiates whether file event data block. This value is always 23. | |
| File Event Block Length | uint32 | Total number of bytes in the file event block, including eight bytes for the file event block type and length fields, plus the number of bytes of data that follows. | |
| Device ID | uint32 | ID for the device that generated the event. | |
| Connection Instance | uint16 | Snort instance on the device that generated the event. Used to link the event with a connection or intrusion event. | |
| Connection Counter | uint16 | Value used to distinguish between connection events that happen during the same second. | |
| Connection Timestamp | uint32 | UNIX timestamp (seconds since 01/01/1970) of the associated connection event. | |
| File Event Timestamp | uint32 | UNIX timestamp (seconds since 01/01/1970) of when the file type is identified and the file event generated. | |
| Source IP Address | uint8[16] | IPv4 or IPv6 address for the source of the connection. | |
| Destination IP Address | uint8[16] | IPv4 or IPv6 address for the destination of the connection. | |

Table B-41 File Event Data Block Fields (continued)

| Field | Data Type | Description | | |
|------------------|-----------|----------------------------------------------------------------------------------------------------------------------------------------------------------------|--|--|
| Disposition | uint8 | The malware status of the file. Possible values include: | | |
| | | • 1 — CLEAN — The file is clean and does not contain malware. | | |
| | | • 2 — NEUTRAL — It is unknown whether the file contains malware. | | |
| | | • 3 — MALWARE — The file contains malware. | | |
| | | • 4 — CACHE_MISS — The software was unable to send a request to the Cisco cloud for a disposition, or the Cisco cloud services did not respond to the request. | | |
| Action | uint8 | The action taken on the file based on the file type. Can have the following values: | | |
| | | • 1 — Detect | | |
| | | • 2 — Block | | |
| | | • 3 — Malware Cloud Lookup | | |
| | | • 4 — Malware Block | | |
| | | • 5 — Malware Allow List | | |
| SHA Hash | uint8[32] | SHA-256 hash of the file, in binary format. | | |
| File Type ID | uint32 | ID number that maps to the file type. | | |
| File Name | string | Name of the file. | | |
| File Size | uint64 | Size of the file in bytes. | | |
| Direction | uint8 | Value that indicates whether the file was uploaded or downloaded. Can have the following values: | | |
| | | • 1 — Download | | |
| | | • 2 — Upload | | |
| | | Currently the value depends on the protocol (for example, if the connection is HTTP it is a download). | | |
| Application ID | uint32 | ID number that maps to the application using the file transfer. | | |
| User ID | uint32 | ID number for the user logged into the destination host, as identified by the system. | | |
| URI | string | Uniform Resource Identifier (URI) of the connection. | | |
| Signature | string | SHA-256 hash of the file, in string format. | | |
| Source Port | uint16 | Port number for the source of the connection. | | |
| Destination Port | uint16 | Port number for the destination of the connection. | | |

Table B-41 File Event Data Block Fields (continued)

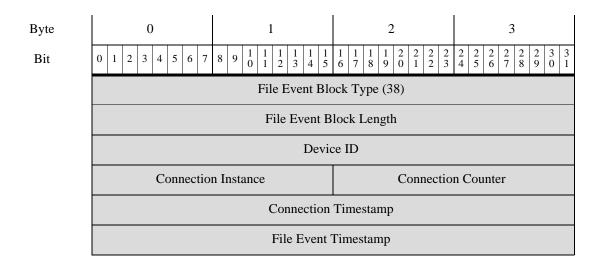
| Field | Data Type | Description | |
|-------------------------------|-----------|-------------------------------------------------------------------------------|--|
| Protocol | uint8 | IANA protocol number specified by the user. For example: | |
| | | • 1 — ICMP | |
| | | • 4 — IP | |
| | | • 6 — TCP | |
| | | • 17 — UDP | |
| | | This is currently only TCP. | |
| Access Control Policy UUID | uint8[16] | Unique identifier for the access control policy that triggered the event. | |
| Source Country | uint16 | Code for the country of the source host. | |
| Destination Country | uint16 | Code for the country of the destination host. | |
| Web Application ID | uint32 | The internal identification number for the web application, if applicable. | |
| Client Application ID | uint32 | The internal identification number for the client application, if applicable. | |

File Event for 5.3

The file event contains information on files that are sent over the network. This includes the connection information, whether the file is malware, and specific information to identify the file. The file event has a block type of 38 in the series 2 group of blocks. It supersedes block type 32. New fields have been added to track dynamic file analysis and file storage.

You request file event records by setting the file event flag—bit 30 in the Request Flags field—in the request message with an event version of 3 and an event code of 111. See Request Flags, page 2-11. If you enable bit 23, an extended event header is included in the record.

The following graphic shows the structure of the File Event data block.



| Byte | 0 | 1 | 2 | 3 | | |
|-----------|---------------------------------------------------|----------------------|------------------------------------|------------------------------------|--|--|
| Bit | 0 1 2 3 4 5 6 7 | 8 9 1 1 1 1 1 1 1 5 | 1 1 1 1 2 2 2 2 6 7 8 9 0 1 2 3 | 2 2 2 2 2 2 3 3 4 5 6 7 8 9 0 1 | | |
| | Source IP Address | | | | | |
| | | Source IP Addi | ress, continued | | | |
| | | Source IP Adda | ress, continued | | | |
| | Source IP Address, continued | | | | | |
| | | Destination | IP Address | | | |
| | | Destination IP Ac | ddress, continued | | | |
| | | Destination IP Ac | ddress, continued | | | |
| | | Destination IP Ac | ddress, continued | | | |
| | Disposition | SPERO Disposition | File Storage Status | File Analysis Status | | |
| | Archive File Status | Threat Score | Action | SHA Hash | | |
| | SHA Hash, continued | | | | | |
| | SHA Hash, continued | | | | | |
| | SHA Hash, continued | | | | | |
| | | SHA Hash, continued | | | | |
| | | SHA Hash, | continued | | | |
| | | SHA Hash, | continued | | | |
| | | SHA Hash, continued | | | | |
| | SHA Hash, continued File Type ID | | | | | |
| File Name | | | | String Block Type (0) | | |
| | String Block Type (0), cont. String Block Length | | | | | |
| | String Block Length, cont. File Name | | | File Name | | |
| | | File | Size | | | |
| | | File Size, | continued | | | |
| | Direction | | Application ID | | | |
| | App ID, cont. | | User ID | | | |
| | | | | | | |

| Byte | 0 | 1 | 2 | 3 |
|-----------|---------------------------------------|---------------------------------------|-----------------------------------------------------------------------------------------------|------------------------------------|
| Bit | 0 1 2 3 4 5 6 7 | 8 9 1 1 1 1 1 1 1 5 | 1 1 1 1 2 2 2 2 6 7 8 9 0 1 2 3 | 2 2 2 2 2 2 3 3 4 5 6 7 8 9 0 1 |
| URI | User ID, cont. | | String Block Type (0) | |
| | String Block Type (0), cont. | | String Block Length | |
| | String Block Length, cont. | | URI | |
| Signature | | String Bloc | ek Type (0) | |
| | | String Blo | ck Length | |
| | Signature | | | |
| | Source Port | | Destination Port | |
| | Protocol | Access Control Policy UUID | | |
| | Access Control Policy UUID, continued | | | |
| | | Access Control Police | cy UUID, continued | |
| | | Access Control Policy UUID, continued | | |
| | AC Pol UUID, cont. | Source (| Country | Dst. Country |
| | Dst. Country, cont. | Web Application ID | | |
| | Web App. ID, cont. | | Client Application ID | |
| | Client App. ID, cont. | | | |

The following table describes the fields in the file event data block.

Table B-42 File Event Data Block Fields

| Field | Data Type | Description |
|-------------------------|-----------|----------------------------------------------------------------------------------------------------------------------------------------------------------------------|
| File Event Block Type | uint32 | Initiates whether file event data block. This value is always 23. |
| File Event Block Length | uint32 | Total number of bytes in the file event block, including eight bytes for the file event block type and length fields, plus the number of bytes of data that follows. |
| Device ID | uint32 | ID for the device that generated the event. |
| Connection Instance | uint16 | Snort instance on the device that generated the event. Used to link the event with a connection or intrusion event. |

Table B-42 File Event Data Block Fields (continued)

| Field | Data Type | Description | |
|------------------------|-----------|---------------------------------------------------------------------------------------------------------------------------------------------------------------------------------------------|--|
| Connection Counter | uint16 | Value used to distinguish between connection events that happen during the same second. | |
| Connection Timestamp | uint32 | UNIX timestamp (seconds since 01/01/1970) of the associated connection event. | |
| File Event Timestamp | uint32 | UNIX timestamp (seconds since 01/01/1970) of when the file type is identified and the file event generated. | |
| Source IP Address | uint8[16] | IPv4 or IPv6 address for the source of the connection. | |
| Destination IP Address | uint8[16] | IPv4 or IPv6 address for the destination of the connection. | |
| Disposition | uint8 | The malware status of the file. Possible values include: | |
| | | • 1 — CLEAN The file is clean and does not contain malware. | |
| | | • 2 — UNKNOWN It is unknown whether the file contains malware. | |
| | | • 3 — MALWARE The file contains malware. | |
| | | 4 — UNAVAILABLE The software was unable to send a request to the Cisco cloud for a disposition, or the Cisco cloud services did not respond to the request. | |
| | | • 5 — CUSTOM SIGNATURE The file matches a user-defined hash, and is treated in a fashion designated by the user. | |
| SPERO Disposition | uint8 | Indicates whether the SPERO signature was used in file analysis. If the value is 1, 2, or 3, SPERO analysis was used. If there is any other value SPERO analysis was not used. | |
| File Storage Status | uint8 | The storage status of the file. Possible values are: | |
| | | • 1 — File Stored | |
| | | • 2 — File Stored | |
| | | • 3 — Unable to Store File | |
| | | • 4 — Unable to Store File | |
| | | • 5 — Unable to Store File | |
| | | • 6 — Unable to Store File | |
| | | • 7 — Unable to Store File | |
| | | • 8 — File Size is Too Large | |
| | | • 9 — File Size is Too Small | |
| | | • 10 — Unable to Store File | |
| | | • 11 — File Not Stored, Disposition Unavailable | |

Table B-42 File Event Data Block Fields (continued)

| Field | Data Type | Description |
|----------------------|-----------|--------------------------------------------------------------------------------------------------------------|
| File Analysis Status | uint8 | Indicates whether the file was sent for dynamic analysis. Possible values are: |
| | | • 0 — File Not Sent for Analysis |
| | | • 1 — Sent for Analysis |
| | | • 2 — Sent for Analysis |
| | | • 4 — Sent for Analysis |
| | | • 5 — Failed to Send |
| | | • 6 — Failed to Send |
| | | • 7 — Failed to Send |
| | | • 8 — Failed to Send |
| | | • 9 — File Size is Too Small |
| | | • 10 — File Size is Too Large |
| | | • 11 — Sent for Analysis |
| | | • 12 — Analysis Complete |
| | | • 13 — Failure (Network Issue) |
| | | • 14 — Failure (Rate Limit) |
| | | • 15 — Failure (File Too Large) |
| | | • 16 — Failure (File Read Error) |
| | | • 17 — Failure (Internal Library Error) |
| | | • 19 — File Not Sent, Disposition Unavailable |
| | | • 20 — Failure (Cannot Run File) |
| | | • 21 — Failure (Analysis Timeout) |
| | | • 22 — Sent for Analysis |
| | | • 23 — File Not Supported |
| Archive File Status | uint8 | This is always 0. |
| Threat Score | uint8 | A numeric value from 0 to 100 based on the potentially malicious behaviors observed during dynamic analysis. |
| Action | uint8 | The action taken on the file based on the file type. Can have the following values: |
| | | • 1 — Detect |
| | | • 2 — Block |
| | | • 3 — Malware Cloud Lookup |
| | | • 4 — Malware Block |
| | | • 5 — Malware Allow List |
| SHA Hash | uint8[32] | SHA-256 hash of the file, in binary format. |

Table B-42 File Event Data Block Fields (continued)

| Field | Data Type | Description | | |
|-------------------------------|-----------|-------------------------------------------------------------------------------------------------------------------------------------------------------------------------------------------|--|--|
| File Type ID | uint32 | ID number that maps to the file type. The meaning of this field is transmitted in the metadata with this event. See AMP for Endpoints File Type Metadata, page 3-39 for more information. | | |
| File Name | string | Name of the file. | | |
| File Size | uint64 | Size of the file in bytes. | | |
| Direction | uint8 | Value that indicates whether the file was uploaded or downloaded. Can have the following values: | | |
| | | • 1 — Download | | |
| | | • 2 — Upload | | |
| | | Currently the value depends on the protocol (for example, if the connection is HTTP it is a download). | | |
| Application ID | uint32 | ID number that maps to the application using the file transfer. | | |
| User ID | uint32 | ID number for the user logged into the destination host, as identified by the system. | | |
| URI | string | Uniform Resource Identifier (URI) of the connection. | | |
| Signature | string | SHA-256 hash of the file, in string format. | | |
| Source Port | uint16 | Port number for the source of the connection. | | |
| Destination Port | uint16 | Port number for the destination of the connection. | | |
| Protocol | uint8 | IANA protocol number specified by the user. For example: | | |
| | | • 1 — ICMP | | |
| | | • 4 — IP | | |
| | | • 6 — TCP | | |
| | | • 17 — UDP | | |
| | | This is currently only TCP. | | |
| Access Control Policy UUID | uint8[16] | Unique identifier for the access control policy that triggered the event. | | |
| Source Country | uint16 | Code for the country of the source host. | | |
| Destination Country | uint16 | Code for the country of the destination host. | | |
| Web Application ID | uint32 | The internal identification number for the web application, if applicable. | | |
| Client Application ID | uint32 | The internal identification number for the client application, if applicable. | | |

File Event for 5.3.1

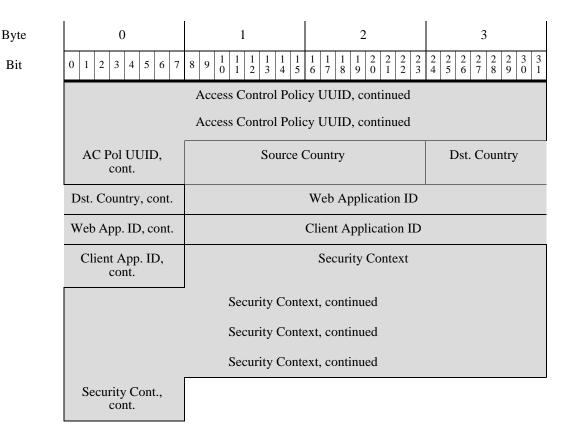
The file event contains information on files that are sent over the network. This includes the connection information, whether the file is malware, and specific information to identify the file. The file event has a block type of 43 in the series 2 group of blocks. It supersedes block type 38. A security context field has been added.

You request file event records by setting the file event flag—bit 30 in the Request Flags field—in the request message with an event version of 4 and an event code of 111. See Request Flags, page 2-11. If you enable bit 23, an extended event header is included in the record.

The following graphic shows the structure of the File Event data block.

| Byte | 0 | 1 | 2 | 3 | | |
|------|-----------------------------------|-----------------------------------|------------------------------------|------------------------------------|--|--|
| Bit | 0 1 2 3 4 5 6 7 | 8 9 1 1 1 1 1 1 1 1 5 | 1 1 1 1 2 2 2 2 6 7 8 9 0 1 2 3 | 2 2 2 2 2 2 3 3 4 5 6 7 8 9 0 1 | | |
| | | File Event Blo | ock Type (43) | | | |
| | | File Event B | lock Length | | | |
| | | Devi | ce ID | | | |
| | Connection | n Instance | Connectio | n Counter | | |
| | | Connection | Timestamp | | | |
| | | File Event Timestamp | | | | |
| | Source IP Address | | | | | |
| | Source IP Address, continued | | | | | |
| | Source IP Address, continued | | | | | |
| | | Source IP Address, continued | | | | |
| | Destination IP Address | | | | | |
| | | Destination IP Address, continued | | | | |
| | | Destination IP Address, continued | | | | |
| | Destination IP Address, continued | | | | | |
| | Disposition | SPERO Disposition | File Storage Status | File Analysis Status | | |
| | Archive File Status | Threat Score | Action | SHA Hash | | |

| Byte | 0 | 1 | 2 | 3 | |
|-----------|---------------------------------------------------|-------------------------------|-----------------------------------------------------------------------------------------------|------------------------------------|--|
| Bit | 0 1 2 3 4 5 6 7 | 8 9 1 1 1 1 1 1 1 5 | 1 1 1 1 2 2 2 2 6 7 8 9 0 1 2 3 | 2 2 2 2 2 2 3 3 4 5 6 7 8 9 0 1 | |
| | | SHA Hash, continued | | | |
| | SHA Hash, continued | | | | |
| | SHA Hash, continued | | | | |
| | | SHA Hash | | | |
| | | SHA Hash | | | |
| | | SHA Hash | | | |
| | | SHA Hash | , continued | | |
| | | SHA Hash, continued | | File Type ID | |
| File Name | | File Type ID, cont. | | String Block Type (0) | |
| | String Block Type (0), cont. String Block Length | | | | |
| | String Block Length, cont. File Name | | | | |
| | | File Size | | | |
| | | File Size, continued | | | |
| | Direction Application ID | | | | |
| | App ID, cont. User ID | | | | |
| URI | User ID, cont. | , cont. String Block Type (0) | | | |
| | String Block Type (0), cont. | | String Block Length | | |
| | String Block Length, cont. | | | | |
| Signature | String Block Type (0) | | | | |
| | String Block Length | | | | |
| | Signature | | | | |
| | Sourc | e Port | Destinat | tion Port | |
| | Protocol | Acc | cess Control Policy UU | JID | |
| | Access Control Policy UUID, continued | | | | |



The following table describes the fields in the file event data block.

Table B-43 File Event Data Block Fields

| Field | Data Type | Description | |
|-------------------------|-----------|----------------------------------------------------------------------------------------------------------------------------------------------------------------------|--|
| File Event Block Type | uint32 | Initiates whether file event data block. This value is always 43. | |
| File Event Block Length | uint32 | Total number of bytes in the file event block, including eight bytes for the file event block type and length fields, plus the number of bytes of data that follows. | |
| Device ID | uint32 | ID for the device that generated the event. | |
| Connection Instance | uint16 | Snort instance on the device that generated the event. Used to link the event with a connection or intrusion event. | |
| Connection Counter | uint16 | Value used to distinguish between connection events that happen during the same second. | |
| Connection Timestamp | uint32 | UNIX timestamp (seconds since 01/01/1970) of the associated connection event. | |
| File Event Timestamp | uint32 | UNIX timestamp (seconds since 01/01/1970) of when th file type is identified and the file event generated. | |
| Source IP Address | uint8[16] | IPv4 or IPv6 address for the source of the connection. | |
| Destination IP Address | uint8[16] | IPv4 or IPv6 address for the destination of the connection. | |

Table B-43 File Event Data Block Fields (continued)

| Field | Data Type | Description | | |
|---------------------|-----------|---------------------------------------------------------------------------------------------------------------------------------------------------------------------------------------------|--|--|
| Disposition | uint8 | The malware status of the file. Possible values include: | | |
| | | • 1 — CLEAN The file is clean and does not contain malware. | | |
| | | • 2 — UNKNOWN It is unknown whether the file contains malware. | | |
| | | • 3 — MALWARE The file contains malware. | | |
| | | 4 — UNAVAILABLE The software was unable to send a request to the Cisco cloud for a disposition, or the Cisco cloud services did not respond to the request. | | |
| | | • 5 — CUSTOM SIGNATURE The file matches a user-defined hash, and is treated in a fashion designated by the user. | | |
| SPERO Disposition | uint8 | Indicates whether the SPERO signature was used in file analysis. If the value is 1, 2, or 3, SPERO analysis was used. If there is any other value SPERO analysis was not used. | | |
| File Storage Status | uint8 | The storage status of the file. Possible values are: | | |
| | | • 1 — File Stored | | |
| | | • 2 — File Stored | | |
| | | • 3 — Unable to Store File | | |
| | | • 4 — Unable to Store File | | |
| | | • 5 — Unable to Store File | | |
| | | • 6 — Unable to Store File | | |
| | | • 7 — Unable to Store File | | |
| | | • 8 — File Size is Too Large | | |
| | | • 9 — File Size is Too Small | | |
| | | • 10 — Unable to Store File | | |
| | | • 11 — File Not Stored, Disposition Unavailable | | |

Table B-43 File Event Data Block Fields (continued)

| Field | Data Type | Description |
|----------------------|-----------|----------------------------------------------------------------------------------------------------------------------------------------------------------|
| File Analysis Status | uint8 | Indicates whether the file was sent for dynamic analysis. Possible values are: |
| | | • 0 — File Not Sent for Analysis |
| | | • 1 — Sent for Analysis |
| | | • 2 — Sent for Analysis |
| | | • 4 — Sent for Analysis |
| | | • 5 — Failed to Send |
| | | • 6 — Failed to Send |
| | | • 7 — Failed to Send |
| | | • 8 — Failed to Send |
| | | • 9 — File Size is Too Small |
| | | • 10 — File Size is Too Large |
| | | • 11 — Sent for Analysis |
| | | • 12 — Analysis Complete |
| | | • 13 — Failure (Network Issue) |
| | | • 14 — Failure (Rate Limit) |
| | | • 15 — Failure (File Too Large) |
| | | • 16 — Failure (File Read Error) |
| | | • 17 — Failure (Internal Library Error) |
| | | • 19 — File Not Sent, Disposition Unavailable |
| | | • 20 — Failure (Cannot Run File) |
| | | • 21 — Failure (Analysis Timeout) |
| | | • 22 — Sent for Analysis |
| | | • 23 — File Not Supported |
| | | • 23 —File Transmit File Capacity Handled — File capacity handled (stored on the sensor) because file could not be submitted to the sandbox for analysis |
| | | • 25 — File Transmit Server Limited Exceeded Capacity Handled — File capacity handled due to rate limiting on server |
| | | • 26 — Communication Failure — File capacity handled due to cloud connectivity failure |
| | | • 27 — Not Sent — File not sent due to configuration |
| | | • 28 — Preclass No Match —File not sent for dynamic analysis since pre-classification didn't find any embedded or suspicious object in the file |
| | | • 29 — Transmit Sent Sandbox Private Cloud — File sent to the private cloud for dynamic analysis |
| | | • 30 — Transmit Not Send Sendbox Private Cloud - File not send to the private cloud for analysis Firepower eStreamer Integration Guide |

Table B-43 File Event Data Block Fields (continued)

| Field | Data Type | Description | |
|---------------------|-----------|-------------------------------------------------------------------------------------------------------------------------------------------------------------------------------------------|--|
| Archive File Status | uint8 | This is always 0. | |
| Threat Score | uint8 | A numeric value from 0 to 100 based on the potentially malicious behaviors observed during dynamic analysis. | |
| Action | uint8 | The action taken on the file based on the file type. Can have the following values: | |
| | | • 1 — Detect | |
| | | • 2 — Block | |
| | | • 3 — Malware Cloud Lookup | |
| | | • 4 — Malware Block | |
| | | • 5 — Malware Allow List | |
| SHA Hash | uint8[32] | SHA-256 hash of the file, in binary format. | |
| File Type ID | uint32 | ID number that maps to the file type. The meaning of this field is transmitted in the metadata with this event. See AMP for Endpoints File Type Metadata, page 3-39 for more information. | |
| File Name | string | Name of the file. | |
| File Size | uint64 | Size of the file in bytes. | |
| Direction | uint8 | Value that indicates whether the file was uploaded or downloaded. Can have the following values: | |
| | | • 1 — Download | |
| | | • 2 — Upload | |
| | | Currently the value depends on the protocol (for example, if the connection is HTTP it is a download). | |
| Application ID | uint32 | ID number that maps to the application using the file transfer. | |
| User ID | uint32 | ID number for the user logged into the destination host, as identified by the system. | |
| URI | string | Uniform Resource Identifier (URI) of the connection. | |
| Signature | string | SHA-256 hash of the file, in string format. | |
| Source Port | uint16 | Port number for the source of the connection. | |
| Destination Port | uint16 | Port number for the destination of the connection. | |
| Protocol | uint8 | IANA protocol number specified by the user. For example: | |
| | | • 1 — ICMP | |
| | | • 4 — IP | |
| | | • 6 — TCP | |
| | | • 17 — UDP | |
| | | This is currently only TCP. | |

Table B-43 File Event Data Block Fields (continued)

| Field | Data Type | Description | |
|-------------------------------|-----------|----------------------------------------------------------------------------------------------------------------------------------------------------------------------------------------|--|
| Access Control Policy UUID | uint8[16] | Unique identifier for the access control policy that triggered the event. | |
| Source Country | uint16 | Code for the country of the source host. | |
| Destination Country | uint16 | Code for the country of the destination host. | |
| Web Application ID | uint32 | The internal identification number for the web application, if applicable. | |
| Client Application ID | uint32 | The internal identification number for the client application, if applicable. | |
| Security Context | uint8(16) | ID number for the security context (virtual firewall) that the traffic passed through. Note that the system only populates this field for ASA FirePOWER devices in multi-context mode. | |

File Event for 5.4.x

The file event contains information on files that are sent over the network. This includes the connection information, whether the file is malware, and specific information to identify the file. The file event has a block type of 46 in the series 2 group of blocks. It supersedes block type 43. Fields for SSL and file archive support have been added.

You request file event records by setting the file event flag—bit 30 in the Request Flags field—in the request message with an event version of 5 and an event code of 111. See Request Flags, page 2-11. If you enable bit 23, an extended event header is included in the record.

The following graphic shows the structure of the File Event data block.

| Byte | 0 1 2 3 | | | |
|------|-----------------------------------------------------------|--|--|--|
| Bit | 0 1 2 3 4 5 6 7 8 9 1 1 1 1 1 1 1 1 1 1 1 1 2 2 2 2 2 2 2 | | | |
| | File Event Block Type (46) | | | |
| | File Event Block Length | | | |
| | Device ID | | | |
| | Connection Instance Connection Counter | | | |
| | Connection Timestamp | | | |
| | File Event Timestamp | | | |

| Byte | 0 | 1 | 2 | 3 | |
|-----------|---------------------------------------------------|------------------------------|------------------------------------|----------------------------------|--|
| Bit | 0 1 2 3 4 5 6 7 | 8 9 1 1 1 1 1 1 1 1 5 | 1 1 1 1 2 2 2 2 6 7 8 9 0 1 2 3 | 2 2 2 2 2 3 3 4 5 6 7 8 9 0 1 | |
| | Source IP Address | | | | |
| | Source IP Address, continued | | | | |
| | Source IP Address, continued | | | | |
| | | Source IP Address, continued | | | |
| | | Destination | IP Address | | |
| | | Destination IP Ac | ddress, continued | | |
| | | Destination IP Ac | ddress, continued | | |
| | | Destination IP Ac | ddress, continued | | |
| | Disposition | SPERO Disposition | File Storage Status | File Analysis Status | |
| | Archive File Status | Threat Score | Action | SHA Hash | |
| | SHA Hash, continued | | | | |
| | SHA Hash, continued | | | | |
| | SHA Hash, continued | | | | |
| | SHA Hash, continued | | | | |
| | SHA Hash, continued | | | | |
| | SHA Hash, continued | | | | |
| | SHA Hash, continued | | | | |
| | | SHA Hash, continued | | File Type ID | |
| File Name | File Type ID, cont. String Block Type (0) | | | | |
| | String Block Type (0), cont. String Block Length | | | | |
| | String Block Length, cont. File Name | | | File Name | |
| | | File | Size | | |
| | | File Size, continued | | | |
| | Direction | | Application ID | | |
| | App ID, cont. | | User ID | | |
| | | | | | |

| Byte | 0 | 1 | 2 | 3 |
|-----------|-------------------------------|-----------------------|--------------------------------------|------------------------------------|
| Bit | 0 1 2 3 4 5 6 7 | 8 9 1 1 1 1 1 1 1 1 5 | 1 1 1 1 2 2 2 2 2 6 7 8 9 0 1 2 3 | 2 2 2 2 2 2 3 3 4 5 6 7 8 9 0 1 |
| URI | User ID, cont. | | String Block Type (0) | |
| | String Block Type (0), cont. | | String Block Length | |
| | String Block Length, cont. | | URI | |
| Signature | | String Bloc | k Type (0) | |
| | | String Bloo | ck Length | |
| | | Signat | ure | |
| | Source | e Port | Destinat | ion Port |
| | Protocol | Acc | ess Control Policy UU | JID . |
| | | Access Control Police | cy UUID, continued | |
| | | Access Control Police | cy UUID, continued | |
| | | Access Control Police | cy UUID, continued | |
| | AC Pol UUID, cont. | Source C | Country | Dst. Country |
| | Dst. Country, cont. | | Web Application ID | |
| | Web App. ID, cont. | Client Application ID | | |
| | Client App. ID, cont. | | Security Context | |
| | | Security Conte | ext, continued | |
| | | Security Conte | ext, continued | |
| | | Security Conte | ext, continued | |
| | Security Cont., cont. | SS | L Certificate Fingerpri | nt |
| | | SSL Certificate Fing | gerprint, continued | |
| | | SSL Certificate Fin | gerprint, continued | |
| | | SSL Certificate Fin | gerprint, continued | |
| | | SSL Certificate Fin | gerprint, continued | |

| Byte | 0 | 1 | 2 | 3 |
|--------------|--------------------------|---------------------|-----------------------------------------------------------------------------------------------|------------------------------------|
| Bit | 0 1 2 3 4 5 6 7 | 8 9 1 1 1 1 1 1 1 5 | 1 1 1 1 2 2 2 2 6 7 8 9 0 1 2 3 | 2 2 2 2 2 2 3 3 4 5 6 7 8 9 0 1 |
| | SSL Cert. Fpt., cont. | SSL Actu | al Action | SSL Flow Status |
| Archive SHA | SSL Flow Stat., cont. | | String Block Type (0) | |
| | Str. Blk Type, cont. | | String Length | |
| | Str. Length, cont. | | Archive SHA | |
| Archive Name | String Block Type (0) | | | |
| | String Block Length | | | |
| | Archive Name | | | |
| | Archive Depth | | | |

The following table describes the fields in the file event data block.

Table B-44 File Event Data Block for 5.4.x Fields

| Field | Data Type | Description | |
|-------------------------|-----------|----------------------------------------------------------------------------------------------------------------------------------------------------------------------|--|
| File Event Block Type | uint32 | Initiates whether file event data block. This value is always 46. | |
| File Event Block Length | uint32 | Total number of bytes in the file event block, including eight bytes for the file event block type and length fields, plus the number of bytes of data that follows. | |
| Device ID | uint32 | ID for the device that generated the event. | |
| Connection Instance | uint16 | Snort instance on the device that generated the event. Used to link the event with a connection or intrusion event. | |
| Connection Counter | uint16 | Value used to distinguish between connection events that happen during the same second. | |
| Connection Timestamp | uint32 | UNIX timestamp (seconds since 01/01/1970) of the associated connection event. | |
| File Event Timestamp | uint32 | UNIX timestamp (seconds since 01/01/1970) of when the file type is identified and the file event generated. | |
| Source IP Address | uint8[16] | IPv4 or IPv6 address for the source of the connection. | |
| Destination IP Address | uint8[16] | IPv4 or IPv6 address for the destination of the connection. | |

Table B-44 File Event Data Block for 5.4.x Fields (continued)

| Field | Data Type | Description | | |
|---------------------|-----------|---------------------------------------------------------------------------------------------------------------------------------------------------------------------------------------------|--|--|
| Disposition | uint8 | The malware status of the file. Possible values include: | | |
| | | • 1 — CLEAN The file is clean and does not contain malware. | | |
| | | • 2 — UNKNOWN It is unknown whether the file contains malware. | | |
| | | • 3 — MALWARE The file contains malware. | | |
| | | 4 — UNAVAILABLE The software was unable to send a request to the Cisco cloud for a disposition, or the Cisco cloud services did not respond to the request. | | |
| | | • 5 — CUSTOM SIGNATURE The file matches a user-defined hash, and is treated in a fashion designated by the user. | | |
| SPERO Disposition | uint8 | Indicates whether the SPERO signature was used in file analysis. If the value is 1, 2, or 3, SPERO analysis was used. If there is any other value SPERO analysis was not used. | | |
| File Storage Status | uint8 | The storage status of the file. Possible values are: | | |
| | | • 1 — File Stored | | |
| | | • 2 — File Stored | | |
| | | • 3 — Unable to Store File | | |
| | | • 4 — Unable to Store File | | |
| | | • 5 — Unable to Store File | | |
| | | • 6 — Unable to Store File | | |
| | | • 7 — Unable to Store File | | |
| | | • 8 — File Size is Too Large | | |
| | | • 9 — File Size is Too Small | | |
| | | • 10 — Unable to Store File | | |
| | | • 11 — File Not Stored, Disposition Unavailable | | |

Table B-44 File Event Data Block for 5.4.x Fields (continued)

| Field | Data Type | Description | | | | | |
|----------------------|-----------|--------------------------------------------------------------------------------|--|-----------------------------------------|--|--|----------------------------------|
| File Analysis Status | uint8 | Indicates whether the file was sent for dynamic analysis. Possible values are: | | | | | |
| | | • 0 — File Not Sent for Analysis | | | | | |
| | | • 1 — Sent for Analysis | | | | | |
| | | • 2 — Sent for Analysis | | | | | |
| | | • 4 — Sent for Analysis | | | | | |
| | | • 5 — Failed to Send | | | | | |
| | | • 6 — Failed to Send | | | | | |
| | | • 7 — Failed to Send | | | | | |
| | | • 8 — Failed to Send | | | | | |
| | | • 9 — File Size is Too Small | | | | | |
| | | • 10 — File Size is Too Large | | | | | |
| | | • 11 — Sent for Analysis | | | | | |
| | | • 12 — Analysis Complete | | | | | |
| | | • 13 — Failure (Network Issue) | | | | | |
| | | • 14 — Failure (Rate Limit) | | | | | |
| | | • 15 — Failure (File Too Large) | | | | | |
| | | | | | | | • 16 — Failure (File Read Error) |
| | | | | • 17 — Failure (Internal Library Error) | | | |
| | | • 19 — File Not Sent, Disposition Unavailable | | | | | |
| | | • 20 — Failure (Cannot Run File) | | | | | |
| | | • 21 — Failure (Analysis Timeout) | | | | | |
| | | • 22 — Sent for Analysis | | | | | |
| | | • 23 — File Not Supported | | | | | |

Table B-44 File Event Data Block for 5.4.x Fields (continued)

| Field | Data Type | Description | | |
|---------------------|-----------|-------------------------------------------------------------------------------------------------------------------------------------------------------------------------------------------|--|--|
| Archive File Status | uint8 | The status of an archive being inspected. Can have the following values: | | |
| | | • 0 — N/A — File is not being inspected as an archive | | |
| | | • 1 — Pending — Archive is being inspected | | |
| | | • 2 — Extracted — Successfully inspected without any problems | | |
| | | • 3 — Failed — Failed to inspect, insufficient system resources | | |
| | | • 4 — Depth Exceeded — Successful, but archive exceeded the nested inspection depth | | |
| | | • 5 — Encrypted — Partially Successful, Archive was or contains an archive that is encrypted | | |
| | | • 6 — Not Inspectable — Partially Successful, File is possibly Malformed or Corrupt | | |
| Threat Score | uint8 | A numeric value from 0 to 100 based on the potentially malicious behaviors observed during dynamic analysis. | | |
| Action | uint8 | The action taken on the file based on the file type. Can have the following values: | | |
| | | • 1 — Detect | | |
| | | • 2 — Block | | |
| | | • 3 — Malware Cloud Lookup | | |
| | | • 4 — Malware Block | | |
| | | • 5 — Malware Allow List | | |
| | | • 6 — Cloud Lookup Timeout | | |
| | | • 7 — Custom Detection | | |
| | | • 8 — Custom Detection Block | | |
| | | • 9 — Archive Block (Depth Exceeded) | | |
| | | • 10 — Archive Block (Encrypted) | | |
| | | • 11 — Archive Block (Failed to Inspect) | | |
| SHA Hash | uint8[32] | SHA-256 hash of the file, in binary format. | | |
| File Type ID | uint32 | ID number that maps to the file type. The meaning of this field is transmitted in the metadata with this event. See AMP for Endpoints File Type Metadata, page 3-39 for more information. | | |
| File Name | string | Name of the file. | | |
| File Size | uint64 | Size of the file in bytes. | | |

Table B-44 File Event Data Block for 5.4.x Fields (continued)

| Field | Data Type | Description |
|-------------------------------|-----------|----------------------------------------------------------------------------------------------------------------------------------------------------------------------------------------|
| Direction | uint8 | Value that indicates whether the file was uploaded or downloaded. Can have the following values: |
| | | • 1 — Download |
| | | • 2 — Upload |
| | | Currently the value depends on the protocol (for example, if the connection is HTTP it is a download). |
| Application ID | uint32 | ID number that maps to the application using the file transfer. |
| User ID | uint32 | ID number for the user logged into the destination host, as identified by the system. |
| URI | string | Uniform Resource Identifier (URI) of the connection. |
| Signature | string | SHA-256 hash of the file, in string format. |
| Source Port | uint16 | Port number for the source of the connection. |
| Destination Port | uint16 | Port number for the destination of the connection. |
| Protocol | uint8 | IANA protocol number specified by the user. For example: |
| | | • 1 — ICMP |
| | | • 4 — IP |
| | | • 6 — TCP |
| | | • 17 — UDP |
| | | This is currently only TCP. |
| Access Control Policy UUID | uint8[16] | Unique identifier for the access control policy that triggered the event. |
| Source Country | uint16 | Code for the country of the source host. |
| Destination Country | uint16 | Code for the country of the destination host. |
| Web Application ID | uint32 | The internal identification number for the web application, if applicable. |
| Client Application ID | uint32 | The internal identification number for the client application, if applicable. |
| Security Context | uint8(16) | ID number for the security context (virtual firewall) that the traffic passed through. Note that the system only populates this field for ASA FirePOWER devices in multi-context mode. |
| SSL Certificate Fingerprint | uint8[20] | SHA1 hash of the SSL Server certificate. |

Table B-44 File Event Data Block for 5.4.x Fields (continued)

| Field | Data Type | Description |
|-------------------|-----------|--------------------------------------------------------------------------------------------------------------------------------------------------------------------------------------------|
| SSL Actual Action | uint16 | The action performed on the connection based on the SSL Rule. This may differ from the expected action, as the action as specified in the rule may be impossible. Possible values include: |
| | | • 0 — 'Unknown' |
| | | • 1 — 'Do Not Decrypt' |
| | | • 2 — 'Block' |
| | | • 3 — 'Block With Reset' |
| | | • 4 — 'Decrypt (Known Key)' |
| | | • 5 — 'Decrypt (Replace Key)' |
| | | • 6 — 'Decrypt (Resign)' |

Table B-44 File Event Data Block for 5.4.x Fields (continued)

| Field | Data Type | Description |
|-------------------|-----------|-----------------------------------------------------------------------------------|
| SSL Flow Status | uint16 | Status of the SSL Flow. These values describe the |
| | | reason behind the action taken or the error message |
| | | seen. Possible values include: |
| | | • 0 — 'Unknown' |
| | | • 1 — 'No Match' |
| | | • 2 — 'Success' |
| | | • 3 — 'Uncached Session' |
| | | • 4 — 'Unknown Cipher Suite' |
| | | • 5 — 'Unsupported Cipher Suite' |
| | | • 6 — 'Unsupported SSL Version' |
| | | • 7 — 'SSL Compression Used' |
| | | • 8 — 'Session Undecryptable in Passive Mode' |
| | | • 9 — 'Handshake Error' |
| | | • 10 — 'Decryption Error' |
| | | • 11 — 'Pending Server Name Category Lookup' |
| | | • 12 — 'Pending Common Name Category Lookup' |
| | | • 13 — 'Internal Error' |
| | | • 14 — 'Network Parameters Unavailable' |
| | | • 15 — 'Invalid Server Certificate Handle' |
| | | • 16 — 'Server Certificate Fingerprint Unavailable' |
| | | • 17 — 'Cannot Cache Subject DN' |
| | | • 18 — 'Cannot Cache Issuer DN' |
| | | • 19 — 'Unknown SSL Version' |
| | | • 20 — 'External Certificate List Unavailable' |
| | | • 21 — 'External Certificate Fingerprint Unavailable' |
| | | • 22 — 'Internal Certificate List Invalid' |
| | | • 23 — 'Internal Certificate List Unavailable' |
| | | • 24 — 'Internal Certificate Unavailable' |
| | | • 25 — 'Internal Certificate Fingerprint Unavailable' |
| | | • 26 — 'Server Certificate Validation Unavailable' |
| | | • 27 — 'Server Certificate Validation Failure' |
| | | • 28 — 'Invalid Action' |
| String Block Type | uint32 | Initiates a String data block containing the Archive SHA. This value is always 0. |


Table B-44 File Event Data Block for 5.4.x Fields (continued)

| Field | Data Type | Description | |
|---------------------|-----------|--------------------------------------------------------------------------------------------------------------------------------------------------------------------------------------|--|
| String Block Length | uint32 | The number of bytes included in the Archive SHA String data block, including eight bytes for the block type and header fields plus the number of bytes in the intrusion policy name. | |
| Archive SHA | string | SHA1 hash of the parent archive in which the file is contained. | |
| String Block Type | uint32 | Initiates a String data block containing the Archive Name. This value is always 0. | |
| String Block Length | uint32 | The number of bytes included in the Archive Name Strin data block, including eight bytes for the block type and header fields plus the number of bytes in the intrusion policy name. | |
| Archive Name | string | Name of the parent archive. | |
| Archive Depth | uint8 | Number of layers in which the file is nested. For example, if a text file is in a zip archive, this has a value of 1. | |

File Event SHA Hash for 5.1.1-5.2.x

The eStreamer service uses the File Event SHA Hash data block to contain metadata of the mapping of the SHA hash of a file to its filename. The block type is 26 in the series 2 list of data blocks. It can be requested if file log events have been requested in the extended requests—event code 111—and either bit 20 is set or metadata is requested with an event version of 4 and an event code of 21.

The following diagram shows the structure of a file event hash data block:



| File Name | String Block Type (0) | | | |
|-----------|--------------------------|--|--|--|
| | String Block Length | | | |
| | File Name or Disposition | | | |

The following table describes the fields in the file event SHA hash data block.

Table B-45 File Event SHA Hash 5.1.1-5.2.x Data Block Fields

| Field | Data Type | Description |
|----------------------------------------|-----------|---------------------------------------------------------------------------------------------------------------------------------------------------------------------------------------------------------------|
| File Event SHA Hash Block Type | uint32 | Initiates a File Event SHA Hash block. This value is always 26. |
| File Event SHA Hash Block Length | uint32 | Total number of bytes in the File Event SHA Hash block, including eight bytes for the File Event SHA Hash block type and length fields, plus the number of bytes of data that follows. |
| SHA Hash | uint8[32] | The SHA-256 hash of the file in binary format. |
| String Block Type | uint32 | Initiates a String data block containing the descriptive name associated with the file. This value is always 0. |
| String Block Length | uint32 | The number of bytes included in the name String data block, including eight bytes for the block type and header fields plus the number of bytes in the Name field. |
| File Name or Disposition | string | The descriptive name or disposition of the file. If the file is clean, this value is clean. If the file's disposition is unknown, the value is Neutral. If the file contains malware, the file name is given. |

Legacy Correlation Event Data Structures

The following topics describe other legacy correlation (compliance) data structures:

- Correlation Event for 5.0 5.0.2, page B-254
- Correlation Event for 5.1-5.3.x, page B-262

Correlation Event for 5.0 - 5.0.2

Correlation events (called compliance events in pre-5.0 versions) contain information about correlation policy violations. This message uses the standard eStreamer message header and specifies a record type of 112, followed by a correlation data block of type 116. Data block type 116 differs from its predecessor (block type 107) in including additional information about the associated security zone and interface.

You can request 5.0 correlation events from eStreamer only by extended request, for which you request event type code 31 and version code 7 in the Stream Request message (see Submitting Extended Requests, page 2-4 for information about submitting extended requests). You can optionally enable bit 23 in the flags field of the initial event stream request message, to include the extended event header. You can also enable bit 20 in the flags field to include user metadata.

Note that the record structure includes a String block type, which is a block in series 1. For information about series 1 blocks, see Understanding Discovery (Series 1) Blocks, page 4-61.

| By te | 0 | 1 | 2 | 3 | | |
|----------|------------------------|-------------------------|------------------------------------|------------------------------------|--|--|
| Bit | 0 1 2 3 4 5 6 7 | 8 9 1 1 1 1 1 1 1 1 8 5 | 1 1 1 1 2 2 2 2 6 7 8 9 0 1 2 3 | 2 2 2 2 2 2 3 3 4 5 6 7 8 9 0 1 | | |
| | Header V | | | Type (4) | | |
| | | Message | Length | | | |
| | Netm | ap ID | Record T | ype (112) | | |
| | | Record | Length | | | |
| | eStream | ner Server Timestamp (| (in events, only if bit 2 | 3 is set) | | |
| | Reser | ved for Future Use (in | events, only if bit 23 i | s set) | | |
| | | Correlation Blo | ock Type (116) | | | |
| | | Correlation B | Block Length | | | |
| | | Devic | ce ID | | | |
| | | (Correlation) l | Event Second | | | |
| | Event ID | | | | | |
| | Policy ID | | | | | |
| | Rule ID | | | | | |
| | Priority | | | | | |
| | String Block Type (0) | | | | | |
| | String Block Length | | | | | |
| | | Description | | Event Type | | |
| | Event Device ID | | | | | |
| | Signature ID | | | | | |
| | Signature Generator ID | | | | | |
| | (Trigger) Event Second | | | | | |
| | | (Trigger) Even | | | | |
| | | Even | | | | |
| | Event Impact Eleca | Event Defi | | Protocol | | |
| | Event Impact Flags | IF PIOTOCOI | network | FIOLOCOI | | |

| By te | 0 | 1 | 2 | 3 | |
|----------|--------------------------------------------|-------------------------|------------------------------------|------------------------------------|------------------------|
| Bit | 0 1 2 3 4 5 6 7 | 8 9 1 1 1 1 1 1 1 1 8 5 | 1 1 1 1 2 2 2 2 6 7 8 9 0 1 2 3 | 2 2 2 2 2 2 3 3 4 5 6 7 8 9 0 1 | |
| | | Source | ee IP | | |
| | Source Host Type | Source V | LAN ID | Source OS Fprt UUID | Source OS Fprt UUID |
| | | Source OS Fingerpri | nt UUID, continued | | |
| | | Source OS Fingerpri | nt UUID, continued | | |
| | | Source OS Fingerpri | nt UUID, continued | | |
| | Source O | S Fingerprint UUID, c | ontinued | Source Criticality | |
| | Source Criticality, cont | | Source User ID | | |
| | Source User ID, cont | Source | e Port | Source Server ID | |
| | Sou | arce Server ID, continu | ed | Destination IP | |
| | Destination IP, continued Dest. Host Type | | | | |
| | Dest. VI | LAN ID | Destination OS Fingerprint UUID | | Dest OS Fingerprint |
| |] | Destination OS Finger | orint UUID, continued | | ŬUÎD |
| |] | Destination OS Finger | print UUID, continued | | |
| |] | Destination OS Finger | print UUID, continued | | |
| | Destination OS Fingerprint UUID, continued | | Destination Criticality | | |
| | | Dest. U | ser ID | | |
| | Destination Port Destination Server ID | | | | |
| | Destination Server ID, cont. Blocked | | Ingress Interface UUID | | |
| | | | | | |
| | | Ingress Interface | UUID, continued | | |
| | | Ingress Interface | | | |
| | | _ | UUID, continued | | |
| | Ingres | Ingress Interface | UUID, continued | Egress Interface UUID | |

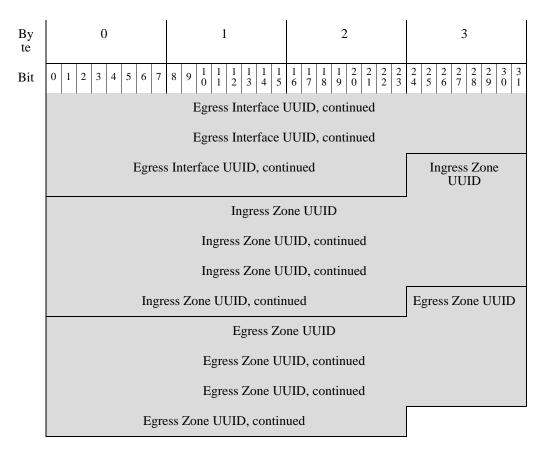


Table B-46 Correlation Event 5.0 - 5.0.2 Data Fields

| Field | Data Type | Description | |
|-------------------------------|-----------|------------------------------------------------------------------------------------------------------------------------------------------------------------------------------------------------------------------------------------------------------------------------------------------------------|--|
| Correlation Block Type | uint32 | Indicates a correlation event data block follows. This field always has a value of 107. See Understanding Discovery (Series 1) Blocks, page 4-61. | |
| Correlation Block Length | uint32 | Length of the correlation data block, which includes 8 bytes for the correlation block type and length plus the correlation data that follows. | |
| Device ID | uint32 | Internal identification number of the managed device or Defense Center that generated the correlation event. A value of zero indicates the Defense Center. You can obtain managed device names by requesting Version 3 metadata. See Managed Device Record Metadata, page 3-34 for more information. | |
| (Correlation) Event Second | uint32 | UNIX timestamp indicating the time that the correlation event was generated (in seconds from 01/01/1970). | |
| Event ID | uint32 | Correlation event identification number. | |
| Policy ID | uint32 | Identification number of the correlation policy that was violated. See Service Record, page 4-15 for information about how to obtain policy identification numbers from the database. | |
| Rule ID | uint32 | Identification number of the correlation rule that triggered to violate the policy. See Service Record, page 4-15 for information about how to obtain policy identification numbers from the database. | |

Table B-46 Correlation Event 5.0 - 5.0.2 Data Fields (continued)

| Field | Data Type | Description | |
|--------------------------------|-----------|-------------------------------------------------------------------------------------------------------------------------------------------------------------------------------------------------------------------------------------|--|
| Priority | uint32 | Priority assigned to the event. This is an integer value from 0 to 5. | |
| String Block Type | uint32 | Initiates a string data block that contains the correlation violation event description. This value is always set to 0. For more information about string blocks, see String Data Block, page 4-70. | |
| String Block Length | uint32 | Number of bytes in the event description string block, which includes four bytes for the string block type and four bytes for the string block length, plus the number of bytes in the description. | |
| Description | string | Description of the correlation event. | |
| Event Type | uint8 | Indicates whether the correlation event was triggered by an intrusion, host discovery, or user event: | |
| | | • 1 — Intrusion | |
| | | • 2 — Host discovery | |
| | | • 3 — User | |
| Event Device ID | uint32 | Identification number of the device that generated the event that triggered the correlation event. You can obtain device name by requesting Version 3 metadata. See Managed Device Record Metadata, page 3-34 for more information. | |
| Signature ID | uint32 | If the event was an intrusion event, indicates the rule identification number that corresponds with the event. Otherwise, the value is 0. | |
| Signature Generator ID | uint32 | If the event was an intrusion event, indicates the ID number of the Firepower System preprocessor or rules engine that generated the event. | |
| (Trigger) Event Second | uint32 | UNIX timestamp indicating the time of the event that triggered the correlation policy rule (in seconds from 01/01/1970). | |
| (Trigger) Event Microsecond | uint32 | Microsecond (one millionth of a second) increment that the event was detected. | |
| Event ID | uint32 | Identification number of the event generated by the device. | |
| Event Defined Mask | bits[32] | Set bits in this field indicate which of the fields that follow in the message are valid. See Table B-47 on page B-261 for a list of each bit value. | |

Table B-46 Correlation Event 5.0 - 5.0.2 Data Fields (continued)

| Field | Data Type | Description |
|-----------------------|-----------|----------------------------------------------------------------------------------------------------------------------------------------------------------------------------------------------------------------------------------------|
| Event Impact Flags | bits[8] | Impact flag value of the event. The low-order eight bits indicate the impact level. Values are: |
| | | • 0x01 (bit 0) — Source or destination host is in a network monitored by the system. |
| | | • 0x02 (bit 1) — Source or destination host exists in the network map. |
| | | • 0x04 (bit 2) — Source or destination host is running a server on the port in the event (if TCP or UDP) or uses the IP protocol. |
| | | • 0x08 (bit 3) — There is a vulnerability mapped to the operating system of the source or destination host in the event. |
| | | • 0x10 (bit 4) — There is a vulnerability mapped to the server detected in the event. |
| | | • 0x20 (bit 5) — The event caused the managed device to drop the session (used only when the device is running in inline, switched, or routed deployment). Corresponds to blocked status in the Firepower System web interface. |
| | | • 0x40 (bit 6) — The rule that generated this event contains rule metadata setting the impact flag to red (bit 6). The source or destination host is potentially compromised by a virus, trojan, or other piece of malicious software. |
| | | • 0x80 (bit 7) — There is a vulnerability mapped to the client detected in the event. |
| | | The following impact level values map to specific priorities on the Defense Center. An x indicates the value can be 0 or 1: |
| | | • (0, unknown): 00x00000 |
| | | • red (1, vulnerable): xxxx1xxx, xxx1xxxx, x1xxxxxx, 1xxxxxxx |
| | | • orange (2, potentially vulnerable): 00x00111 |
| | | • yellow (3, currently not vulnerable): 00x00011 |
| | | • blue (4, unknown target): 00x00001 |
| IP Protocol | uint8 | Identifier of the IP protocol associated with the event, if applicable. |
| Network Protocol | uint16 | Network protocol associated with the event, if applicable. |
| Source IP | uint8[4] | IP address of the source host in the event, in IP address octets. |
| Source Host | uint8 | Source host's type: |
| Type | | • 0 — Host |
| | | • 1 — Router |
| | | • 2 — Bridge |
| Source VLAN ID | uint16 | Source host's VLAN identification number, if applicable. |

Table B-46 Correlation Event 5.0 - 5.0.2 Data Fields (continued)

| Field | Data Type | Description | |
|------------------------------------|-----------|------------------------------------------------------------------------------------------------------------------------------------------------------|--|
| Source OS uint8[16] Fingerprint | | A fingerprint ID number that acts a unique identifier for the source host's operating system. | |
| UUID | | See Service Record, page 4-15 for information about obtaining the values that map to the fingerprint IDs. | |
| Source | uint16 | User-defined criticality value for the source host: | |
| Criticality | | • 0 — None | |
| | | • 1 — Low | |
| | | • 2 — Medium | |
| | | • 3 — High | |
| Source User ID | uint32 | Identification number for the user logged into the source host, as identified by the system. | |
| Source Port | uint16 | Source port in the event. | |
| Source Server ID | uint32 | Identification number for the server running on the source host. | |
| Destination IP Address | uint8[4] | IP address of the destination host associated with the policy violation (if applicable). This value will be 0 if there is no destination IP address. | |
| Destination | uint8 | Destination host's type: | |
| Host Type | | • 0 — Host | |
| | | • 1 — Router | |
| | | • 2 — Bridge | |
| Destination VLAN ID | uint16 | Destination host's VLAN identification number, if applicable. | |
| Destination OS Fingerprint | uint8[16] | A fingerprint ID number that acts as a unique identifier for the destination host's operating system. | |
| UUID | | See Service Record, page 4-15 for information about obtaining the values that map to the fingerprint IDs. | |
| Destination | uint16 | User-defined criticality value for the destination host: | |
| Criticality | | • 0 — None | |
| | | • 1 — Low | |
| | | • 2 — Medium | |
| | | • 3 — High | |
| Destination User ID | uint32 | Identification number for the user logged into the destination host, as identified by the system. | |
| Destination Port | uint16 | Destination port in the event. | |
| Destination Service ID | uint32 | Identification number for the server running on the source host. | |

Table B-46 Correlation Event 5.0 - 5.0.2 Data Fields (continued)

| Field | Data Type | Description |
|---------------------------|-----------|--------------------------------------------------------------------------------------------------------------------------------------------------------------------|
| Blocked uint8 | | Value indicating what happened to the packet that triggered the intrusion event. |
| | | • 0 — Intrusion event not dropped |
| | | • 1 — Intrusion event was dropped (drop when deployment is inline, switched, or routed) |
| | | • 2 — The packet that triggered the event would have been dropped, if the intrusion policy had been applied to a device in inline, switched, or routed deployment. |
| Ingress Interface UUID | uint8[16] | An interface ID that acts as the unique identifier for the ingress interface associated with correlation event. |
| Egress Interface UUID | uint8[16] | An interface ID that acts as the unique identifier for the egress interface associated with correlation event. |
| Ingress Zone UUID | uint8[16] | A zone ID that acts as the unique identifier for the ingress security zone associated with correlation event. |
| Egress Zone UUID | uint8[16] | A zone ID that acts as the unique identifier for the egress security zone associated with correlation event. |

The following table describes each Event Defined Mask value.

Table B-47 Event Defined Values

| Description | Mask Value |
|----------------------------|------------|
| Event Impact Flags | 0x0000001 |
| IP Protocol | 0x00000002 |
| Network Protocol | 0x0000004 |
| Source IP | 0x00000008 |
| Source Host Type | 0x0000010 |
| Source VLAN ID | 0x00000020 |
| Source Fingerprint ID | 0x00000040 |
| Source Criticality | 0x00000080 |
| Source Port | 0x00000100 |
| Source Server | 0x00000200 |
| Destination IP | 0x00000400 |
| Destination Host Type | 0x00000800 |
| Destination VLAN ID | 0x00001000 |
| Destination Fingerprint ID | 0x00002000 |
| Destination Criticality | 0x00004000 |
| Destination Port | 0x00008000 |
| Destination Server | 0x00010000 |

Table B-47 Event Defined Values (continued)

| Description | Mask Value |
|------------------|------------|
| Source User | 0x00020000 |
| Destination User | 0x00040000 |

Correlation Event for 5.1-5.3.x

Correlation events (called compliance events in pre-5.0 versions) contain information about correlation policy violations. This message uses the standard eStreamer message header and specifies a record type of 112, followed by a correlation data block of type 128 in the series 1 set of data blocks. Data block type 128 differs from its predecessor (block type 116) in including IPv6 support.

You can request 5.1-5.3.x correlation events from eStreamer only by extended request, for which you request event type code 31 and version code 8 in the Stream Request message (see Submitting Extended Requests, page 2-4 for information about submitting extended requests). You can optionally enable bit 23 in the flags field of the initial event stream request message, to include the extended event header. You can also enable bit 20 in the flags field to include user metadata.

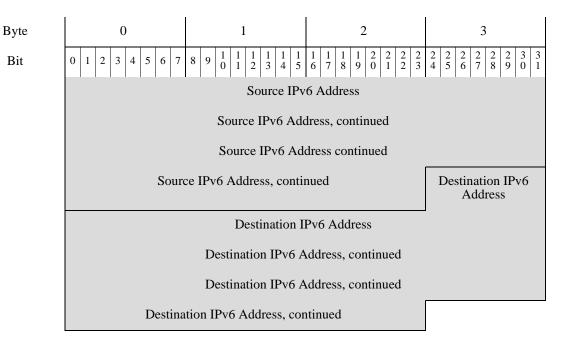
| Byte | 0 | 1 | 2 | 3 | | | |
|------|------------------------------------------------------------|---------------------------------------------------------------|-----------------------------------------------------------------------------------------------------------|------------------------------------|--|--|--|
| Bit | 0 1 2 3 4 5 6 7 | 8 9 1 1 1 1 1 1 1 5 | 1 1 1 1 1 2 2 2 2 2 6 7 8 9 0 1 2 3 | 2 2 2 2 2 2 3 3 4 5 6 7 8 9 0 1 | | | |
| | Header Vo | ersion (1) | Message | Type (4) | | | |
| | | Message | Length | | | | |
| | Netma | ap ID | Record T | ype (112) | | | |
| | | Record | Length | | | | |
| | eStream | eStreamer Server Timestamp (in events, only if bit 23 is set) | | | | | |
| | Reserved for Future Use (in events, only if bit 23 is set) | | | | | | |
| | Correlation Block Type (128) | | | | | | |
| | Correlation Block Length | | | | | | |
| | Device ID | | | | | | |
| | (Correlation) Event Second | | | | | | |
| | Event ID | | | | | | |
| | Policy ID | | | | | | |
| | Rule ID | | | | | | |
| | | Prio | rity | | | | |

Byte

Bit

| 0 | 1 | 2 | | | 3 | | | |
|----------------------------------------------------------|--------------------------------------------|----------------------------|------------------------------------------------|----------------------------------------------------------|---------------|------|-----|------------------------|
| 0 1 2 3 4 5 6 7 | 8 9 1 1 1 1 1 1 1 1 5 | 1 1 1 1 2 2 1 6 7 8 9 0 | $\begin{bmatrix} 2 & 2 \\ 2 & 3 \end{bmatrix}$ | $\begin{array}{c cc} 2 & 2 & 2 \\ 4 & 5 & 6 \end{array}$ | 2 2 7 8 | 2 3 | 3 1 | |
| | String Bloc | k Type (0) | | | | | | Event Description |
| | String Bloo | ck Length | | | | | | 1 |
| | Description | | | Ev | ent Ty | pe | | |
| | Event De | evice ID | | | | | | |
| | Signati | ire ID | | | | | | |
| | Signature G | enerator ID | | | | | | |
| | (Trigger) Ev | ent Second | | | | | | |
| | (Trigger) Even | t Microsecond | | | | | | |
| | Even | t ID | | | | | | |
| | Event Defi | ned Mask | | | | | | |
| Event Impact Flags | IP Protocol | N | etwork | Protoco | 1 | | | |
| | Source | e IP | | | | | | |
| Source Host Type | Source V | LAN ID | | | ce OS UUID | | | Source OS Fprt UUID |
| | Source OS Fingerpri | nt UUID, conti | nued | | | | | |
| | Source OS Fingerpri | nt UUID, conti | nued | | | | | |
| Source OS Fingerprint UUID, continued | | | | | | | | |
| Source OS Fingerprint UUID, continued Source Criticality | | | | | | | | |
| Source Criticality, cont Source User ID | | | | | | | | |
| Source User ID, cont Source Port Source Server ID | | | | | | | | |
| So | Source Server ID, continued Destination IP | | | | | | | |
| D | estination IP, continue | d | | Dest. | Host | Туре | 2 | |

| Byte | 0 1 | 2 | 3 | | | |
|------|----------------------------------------------------------|------------------------------------|------------------------------------|--|--|--|
| Bit | 0 1 2 3 4 5 6 7 8 9 1 1 1 1 1 1 1 1 5 | 1 1 1 1 2 2 2 2 6 7 8 9 0 1 2 3 | 2 2 2 2 2 2 3 3 4 5 6 7 8 9 0 1 | | | |
| | Dest. VLAN ID | Fingerprint UUID | Dest OS Fingerprint | | | |
| | Destination OS Finger | UUID | | | | |
| | Destination OS Finger | print UUID, continued | | | | |
| | Destination OS Finger | print UUID, continued | | | | |
| | Destination OS Fingerprint UUID, continued | Destination | Criticality | | | |
| | Dest. U | Jser ID | | | | |
| | Destination Port | Destination | n Server ID | | | |
| | Destination Server ID, cont. | Blocked | Ingress Interface UUID | | | |
| | Ingress Interface | UUID, continued | | | | |
| | Ingress Interface | | | | | |
| | Ingress Interface | | | | | |
| | Ingress Interface UUID, continued Egress Interface UUID | | | | | |
| | Egress Interface | | | | | |
| | Egress Interface | | | | | |
| | Egress Interface | UUID, continued | | | | |
| | Egress Interface UUID, cont | | | | | |
| | Ingress Zo | | | | | |
| | Ingress Zone U | | | | | |
| | Ingress Zone UUID, continued | | | | | |
| | Ingress Zone UUID, continued Egress Zone UUID | | | | | |
| | Egress Zo | | | | | |
| | Egress Zone UUID, continued | | | | | |
| | Egress Zone U | UID, continued | | | | |
| | Egress Zone UUID, contin | ued | Source IPv6 Address | | | |



Note that the record structure includes a String block type, which is a block in series 1. For information about series 1 blocks, see Understanding Discovery (Series 1) Blocks, page 4-61.

Table B-48 Correlation Event 5.1-5.3.x Data Fields

| Field | Data Type | Description |
|-------------------------------|-----------|------------------------------------------------------------------------------------------------------------------------------------------------------------------------------------------------------------------------------------------------------------------------------------------------------|
| Correlation Block Type | uint32 | Indicates a correlation event data block follows. This field always has a value of 128. See Understanding Discovery (Series 1) Blocks, page 4-61. |
| Correlation Block Length | uint32 | Length of the correlation data block, which includes 8 bytes for the correlation block type and length plus the correlation data that follows. |
| Device ID | uint32 | Internal identification number of the managed device or Defense Center that generated the correlation event. A value of zero indicates the Defense Center. You can obtain managed device names by requesting Version 3 metadata. See Managed Device Record Metadata, page 3-34 for more information. |
| (Correlation) Event Second | uint32 | UNIX timestamp indicating the time that the correlation event was generated (in seconds from 01/01/1970). |
| Event ID | uint32 | Correlation event identification number. |
| Policy ID | uint32 | Identification number of the correlation policy that was violated. See Service Record, page 4-15 for information about how to obtain policy identification numbers from the database. |
| Rule ID | uint32 | Identification number of the correlation rule that triggered to violate the policy. See Service Record, page 4-15 for information about how to obtain policy identification numbers from the database. |
| Priority | uint32 | Priority assigned to the event. This is an integer value from 0 to 5. |

Table B-48 Correlation Event 5.1-5.3.x Data Fields (continued)

| Field | Data Type | Description | | |
|--------------------------------|-----------|-------------------------------------------------------------------------------------------------------------------------------------------------------------------------------------------------------------------------------------|--|--|
| String Block Type | uint32 | Initiates a string data block that contains the correlation violation event description. This value is always set to 0. For more information about string blocks, see String Data Block, page 4-70. | | |
| String Block Length | uint32 | Number of bytes in the event description string block, which includes four bytes for the string block type and four bytes for the string block length, plus the number of bytes in the description. | | |
| Description | string | Description of the correlation event. | | |
| Event Type | uint8 | Indicates whether the correlation event was triggered by an intrusion, host discovery, or user event: | | |
| | | • 1 — Intrusion | | |
| | | • 2 — Host discovery | | |
| | | • 3 — User | | |
| Event Device ID | uint32 | Identification number of the device that generated the event that triggered the correlation event. You can obtain device name by requesting Version 3 metadata. See Managed Device Record Metadata, page 3-34 for more information. | | |
| Signature ID | uint32 | If the event was an intrusion event, indicates the rule identification number that corresponds with the event. Otherwise, the value is 0. | | |
| Signature Generator ID | uint32 | If the event was an intrusion event, indicates the ID number of the Firepower System preprocessor or rules engine that generated the event. | | |
| (Trigger) Event Second | uint32 | UNIX timestamp indicating the time of the event that triggered the correlation policy rule (in seconds from 01/01/1970). | | |
| (Trigger) Event Microsecond | uint32 | Microsecond (one millionth of a second) increment that the event was detected. | | |
| Event ID | uint32 | Identification number of the event generated by the Cisco device. | | |
| Event Defined Mask | bits[32] | Set bits in this field indicate which of the fields that follow in the message are valid. See Table B-47 on page B-261 for a list of each bit value. | | |

Table B-48 Correlation Event 5.1-5.3.x Data Fields (continued)

| Field | Data Type | Description |
|-----------------------|-----------|---------------------------------------------------------------------------------------------------------------------------------------------------------------------------------------------------------------------------------|
| Event Impact Flags | bits[8] | Impact flag value of the event. The low-order eight bits indicate the impact level. Values are: |
| | | • 0x01 (bit 0) — Source or destination host is in a network monitored by the system. |
| | | • 0x02 (bit 1) — Source or destination host exists in the network map. |
| | | • 0x04 (bit 2) — Source or destination host is running a server on the port in the event (if TCP or UDP) or uses the IP protocol. |
| | | • 0x08 (bit 3) — There is a vulnerability mapped to the operating system of the source or destination host in the event. |
| | | • 0x10 (bit 4) — There is a vulnerability mapped to the server detected in the event. |
| | | • 0x20 (bit 5) — The event caused the managed device to drop the session (used only when the device is running in inline, switched, or routed deployment). Corresponds to blocked status in the Firepower System web interface. |
| | | • 0x40 (bit 6) — The rule that generated this event contains rule metadata setting the impact flag to red. The source or destination host is potentially compromised by a virus, trojan, or other piece of malicious software. |
| | | • 0x80 (bit 7) — There is a vulnerability mapped to the client detected in the event. (version 5.0+ only) |
| | | The following impact level values map to specific priorities on the Defense Center. An x indicates the value can be 0 or 1: |
| | | • (0, unknown): 00x00000 |
| | | • red (1, vulnerable): xxxx1xxx, xxx1xxxx, x1xxxxxx, 1xxxxxxx (version 5.0+ only) |
| | | • orange (2, potentially vulnerable): 00x0011x |
| | | • yellow (3, currently not vulnerable): 00x0001x |
| | | • blue (4, unknown target): 00x00001 |
| IP Protocol | uint8 | Identifier of the IP protocol associated with the event, if applicable. |
| Network Protocol | uint16 | Network protocol associated with the event, if applicable. |
| Source IP Address | uint8[4] | This field is reserved but no longer populated. The Source IPv4 address is stored in the Source IPv6 Address field. See IP Addresses, page 1-5 for more information. |
| Source Host | uint8 | Source host's type: |
| Type | | • 0 — Host |
| | | • 1 — Router |
| | | • 2 — Bridge |

Table B-48 Correlation Event 5.1-5.3.x Data Fields (continued)

| Field | Data Type | Description |
|----------------------------------|-----------|--------------------------------------------------------------------------------------------------------------------------------------------------------------------------------|
| Source VLAN ID | uint16 | Source host's VLAN identification number, if applicable. |
| Source OS Fingerprint UUID | uint8[16] | A fingerprint ID number that acts a unique identifier for the source host's operating system. |
| | | See Service Record, page 4-15 for information about obtaining the values that map to the fingerprint IDs. |
| Source Criticality | uint16 | User-defined criticality value for the source host: |
| Criticality | | • 0 — None |
| | | • 1 — Low |
| | | • 2 — Medium |
| | | • 3 — High |
| Source User ID | uint32 | Identification number for the user logged into the source host, as identified by the system. |
| Source Port | uint16 | Source port in the event. |
| Source Server ID | uint32 | Identification number for the server running on the source host. |
| Destination IP Address | uint8[4] | This field is reserved but no longer populated. The Destination IPv4 address is stored in the Destination IPv6 Address field. See IP Addresses, page 1-5 for more information. |
| Destination | uint8 | Destination host's type: |
| Host Type | | • 0 — Host |
| | | • 1 — Router |
| | | • 2 — Bridge |
| Destination VLAN ID | uint16 | Destination host's VLAN identification number, if applicable. |
| Destination OS Fingerprint | uint8[16] | A fingerprint ID number that acts as a unique identifier for the destination host's operating system. |
| UUID | | See Service Record, page 4-15 for information about obtaining the values that map to the fingerprint IDs. |
| Destination | uint16 | User-defined criticality value for the destination host: |
| Criticality | | • 0 — None |
| | | • 1 — Low |
| | | • 2 — Medium |
| | | • 3 — High |
| Destination User ID | uint32 | Identification number for the user logged into the destination host, as identified by the system. |
| Destination Port | uint16 | Destination port in the event. |
| Destination Service ID | uint32 | Identification number for the server running on the source host. |

Table B-48 Correlation Event 5.1-5.3.x Data Fields (continued)

| Field | Data Type | Description |
|-----------------------------|-----------|--------------------------------------------------------------------------------------------------------------------------------------------------------------------|
| Blocked | uint8 | Value indicating what happened to the packet that triggered the intrusion event. |
| | | • 0 — Intrusion event not dropped |
| | | • 1 — Intrusion event was dropped (drop when deployment is inline, switched, or routed) |
| | | • 2 — The packet that triggered the event would have been dropped, if the intrusion policy had been applied to a device in inline, switched, or routed deployment. |
| Ingress Interface UUID | uint8[16] | An interface ID that acts as the unique identifier for the ingress interface associated with correlation event. |
| Egress Interface UUID | uint8[16] | An interface ID that acts as the unique identifier for the egress interface associated with correlation event. |
| Ingress Zone UUID | uint8[16] | A zone ID that acts as the unique identifier for the ingress security zone associated with correlation event. |
| Egress Zone UUID | uint8[16] | A zone ID that acts as the unique identifier for the egress security zone associated with correlation event. |
| Source IPv6 Address | uint8[16] | IP address of the source host in the event, in IPv6 address octets. |
| Destination IPv6 Address | uint8[16] | IP address of the destination host in the event, in IPv6 address octets. |

Legacy Host Data Structures

To request these structures, you must use a Host Request Message. To request a legacy structure, the Host Request Message must use an older format. See Host Request Message Format, page 2-25 for more information.

The following topics describe legacy host data structures, including both host profile and full host profile structures:

- Full Host Profile Data Block 5.0 5.0.2, page B-270
- Full Host Profile Data Block 5.1.1, page B-279
- Full Host Profile Data Block 5.2.x, page B-287
- Host Profile Data Block for 5.1.x, page B-299
- IP Range Specification Data Block for 5.0 5.1.1.x, page B-305
- Access Control Policy Rule Reason Data Block, page B-305

Full Host Profile Data Block 5.0 - 5.0.2

The Full Host Profile data block for version 5.0 - 5.0.2 contains a full set of data describing one host. It has the format shown in the graphic below and explained in the following table. Note that, except for List data blocks, the graphic does not show the fields of the encapsulated data blocks. These encapsulated data blocks are described separately in Understanding Discovery & Connection Data Structures, page 4-1. The Full Host Profile data block a block type value of 111.



An asterisk(*) next to a block name in the following diagram indicates that multiple instances of the data block may occur.

| Byte | 0 | 1 | 2 | 3 | |
|----------------------------|------------------------------------------------|-------------------------------------------------------------------------------------------|-----------------------------------------------------------------------------------------------|------------------------------------|--|
| Bit | 0 1 2 3 4 5 6 7 | 8 9 1 1 1 1 1 1 1 5 | 1 1 1 1 2 2 2 2 6 7 8 9 0 1 2 3 | 2 2 2 2 2 2 3 3 4 5 6 7 8 9 0 1 | |
| | | Full Host Profile | Data Block (111) | | |
| | | Data Bloc | ck Length | | |
| | | IP Ad | ldress | | |
| | Hops | Ger | neric List Block Type (| 31) | |
| | Generic List Block Type, continued | Ge | eneric List Block Leng | th | |
| OS Derived Fingerprints | Generic List Block Length, continued | Operating System Fingerprint Block Type (130)* Operating System Fingerprint Block Length | | | |
| | OS Fingerprint Block Type (130)*, con't | | | | |
| | OS Fingerprint Block Length, con't | Operating System Derived Fingerprint Data | | | |
| | Generic List Block Type (31) | | | | |
| | | Generic List l | Block Length | | |
| Server Fingerprints | Operating System Fingerprint Block Type (130)* | | | | |
| <i>3</i> · 1 | Operating System Fingerprint Block Length | | | | |
| | Operating System Server Fingerprint Data | | | | |
| | Generic List Block Type (31) | | | | |
| | Generic List Block Length | | | | |

| Byte | 0 | 1 | 2 | 3 | | |
|------------------------------|-----------------------------------------------------------|-----------------------|------------------------|-----|--|--|
| Bit | 0 1 2 3 4 5 6 7 8 9 1 1 1 1 1 1 1 1 1 1 1 1 1 2 2 2 2 2 2 | | | | | |
| Client Fingerprints | Operating System Fingerprint Block Type (130)* | | | | | |
| ringerprints | | Operating System Fire | gerprint Block Length | | | |
| | | Operating System Cli | ent Fingerprint Data | | | |
| | | Generic List B | Block Type (31) | | | |
| | | Generic List | Block Length | | | |
| VDB Native Fingerprints 1 | OI | perating System Finge | rprint Block Type (130 |))* | | |
| Tingerprints 1 | | Operating System Fir | gerprint Block Length | | | |
| | | Operating System VI | DB Fingerprint Data | | | |
| | | Generic List B | Block Type (31) | | | |
| | | Generic List | Block Length | | | |
| VDB Native Fingerprints 2 | Operating System Fingerprint Block Type (130)* | | | | | |
| 1 mgerprints 2 | Operating System Fingerprint Block Length | | | | | |
| | | Operating System VI | DB Fingerprint Data | | | |
| | Generic List Block Type (31) | | | | | |
| | | Generic List | Block Length | | | |
| User Fingerprints | Oŗ | perating System Finge | rprint Block Type (130 |))* | | |
| i ingerprintes | | Operating System Fire | gerprint Block Length | | | |
| | | Operating System Us | ser Fingerprint Data | | | |
| | | Generic List B | Block Type (31) | | | |
| | Generic List Block Length | | | | | |
| Scan Fingerprints | Operating System Fingerprint Block Type (130)* | | | | | |
| 81 | Operating System Fingerprint Block Length | | | | | |
| | Operating System Scan Fingerprint Data | | | | | |
| | Generic List Block Type (31) | | | | | |
| | | Generic List | Block Length | | | |

| Byte | 0 1 | 2 3 | | | | | |
|----------------------------|-----------------------------------------------------------------------------------------------------------|-------------------------------------------|--|--|--|--|--|
| Bit | 0 1 2 3 4 5 6 7 8 9 1 1 2 3 4 5 6 7 8 9 0 1 1 2 3 4 5 6 7 8 9 0 1 2 3 4 5 6 7 8 9 0 1 2 3 4 5 6 7 8 9 0 1 | | | | | | |
| Application | Application Fingerprints Operating System Fingerprint Block Type (130)* | | | | | | |
| ringerprints | Operating System Fin | Operating System Fingerprint Block Length | | | | | |
| | Operating System Applie | cation Fingerprint Data | | | | | |
| | Generic List B | lock Type (31) | | | | | |
| | Generic List | Block Length | | | | | |
| Conflict Fingerprints | Operating System Finger | rprint Block Type (130)* | | | | | |
| Tingerprints | Operating System Fin | gerprint Block Length | | | | | |
| | Operating System Con | flict Fingerprint Data | | | | | |
| (TCP) Full Server Data | List Block | Туре (11) | | | | | |
| Server Buttu | List Block | c Length | | | | | |
| | (TCP) Full Server | Data Blocks (104)* | | | | | |
| (UDP) Full Server Data | List Block | Type (11) | | | | | |
| | List Bloc | k Length | | | | | |
| | (UDP) Full Server | Data Blocks (104)* | | | | | |
| Network Protocol Data | List Block | Type (11) | | | | | |
| | List Block Length | | | | | | |
| | (Network) Protoco | ol Data Blocks (4)* | | | | | |
| Transport Protocol Data | List Block | Type (11) | | | | | |
| | List Bloc | k Length | | | | | |
| | (Transport) Protocol Data Blocks (4)* | | | | | | |
| MAC Address Data | List Block | List Block Type (11) | | | | | |
| | List Block Length | | | | | | |
| | Host MAC Address Data Blocks (95)* | | | | | | |
| | Last Seen | | | | | | |
| | Host | Туре | | | | | |
| | Business Criticality | VLAN ID | | | | | |

| Byte | 0 | 1 | 2 | 3 | | |
|--------------------------------------------------------------------|------------------------------|-----------------------|--------------------------------------|----------------------------------|--|--|
| Bit | 0 1 2 3 4 5 6 7 | 8 9 1 1 1 1 1 1 1 1 5 | 1 1 1 1 2 2 2 2 2 6 7 8 9 0 1 2 3 | 2 2 2 2 2 3 3 4 5 6 7 8 9 0 1 | | |
| | VLAN Type | VLAN Priority | Generic List B | lock Type (31) | | |
| Host Client Data | Generic List Block | k Type, continued | Generic List | Block Length | | |
| Data | Generic List Block | Length, continued | | olication Data Blocks 2)* | | |
| NetBIOS Name | | String Bloc | k Type (0) | | | |
| | | String Blo | ck Length | | | |
| | | NetBIOS Na | me String | | | |
| Notes Data | | String Bloc | k Type (0) | | | |
| | String Block Length | | | | | |
| | | Notes S | tring | | | |
| (VDB) Host Vulns | Generic List Block Type (31) | | | | | |
| | Generic List Block Length | | | | | |
| | | (VDB) Host Vulnerabi | lity Data Blocks (85)* | | | |
| 3rd Pty/VDB) Host Vulns | Generic List Block Type (31) | | | | | |
| | Generic List Block Length | | | | | |
| | (Third | Party/VDB) Host Vul | nerability Data Blocks | s (85)* | | |
| 3rd Pty Scan Host Vulns | Generic List Block Type (31) | | | | | |
| | Generic List Block Length | | | | | |
| (Third Party Scan) Host Vulnerability Data Blocks with Original Vu | | | | nal Vuln IDs (85)* | | |
| Attribute Value Data | | List Block | Type (11) | | | |
| | | List Block | k Length | | | |
| | | Attribute Value | Data Blocks * | | | |

The following table describes the components of the Full Host Profile for 5.0 - 5.0.2 record.

Table B-49 Full Host Profile Record 5.0 - 5.0.2 Fields

| Field | Data Type | Description | |
|------------|-----------|-----------------------------------------------------|--|
| IP Address | uint8[4] | IP address of the host, in IP address octets. | |
| Hops | uint8 | Number of network hops from the host to the device. | |

Table B-49 Full Host Profile Record 5.0 - 5.0.2 Fields (continued)

| Field | Data Type | Description | |
|-----------------------------------------------------------------|-----------|--------------------------------------------------------------------------------------------------------------------------------------------------------------------------------------------------------------------------------------------------------------|--|
| Generic List Block Type | uint32 | Initiates a Generic List data block comprising Operating System Fingerprint data blocks conveying fingerprint data derived from the existing fingerprints for the host. This value is always 31. | |
| Generic List Block Length | uint32 | Number of bytes in the Generic List data block, including the list header and all encapsulated Operating System Fingerprint data blocks. | |
| Operating System Derived Fingerprint Data Blocks * | variable | Operating System Fingerprint data blocks containing information about the operating system on a host derived from the existing fingerprints for the host. See Operating System Fingerprint Data Block 5.1+, page 4-156 for a description of this data block. | |
| Generic List Block Type | uint32 | Initiates a Generic List data block comprising Operating System Fingerprint data blocks conveying fingerprint data identified using a server fingerprint. This value is always 31. | |
| Generic List Block Length | uint32 | Number of bytes in the Generic List data block, including the list header and all encapsulated Operating System Fingerprint data blocks. | |
| Operating System Fingerprint (Server Fingerprint) Data Blocks * | variable | Operating System Fingerprint data blocks containing information about the operating system on a host identified using a server fingerprint. See Operating System Fingerprint Data Block 5.1+, page 4-156 for a description of this data block. | |
| Generic List Block Type | uint32 | Initiates a Generic List data block comprising Operating System Fingerprint data blocks conveying fingerprint data identified using a client fingerprint. This value is always 31. | |
| Generic List Block Length | uint32 | Number of bytes in the Generic List data block, including the list header and all encapsulated Operating System Fingerprint data blocks. | |
| Operating System Fingerprint (Client Fingerprint) Data Blocks * | variable | Operating System Fingerprint data blocks containing information about the operating system on a host identified using a client fingerprint. See Operating System Fingerprint Data Block 5.1+, page 4-156 for a description of this data block. | |
| Generic List Block Type | uint32 | Initiates a Generic List data block comprising Operating System Fingerprint data blocks conveying fingerprint data identified using a Cisco VDB fingerprint. This value is always 31. | |
| Generic List Block Length | uint32 | Number of bytes in the Generic List data block, including the list header and all encapsulated Operating System Fingerprint data blocks. | |

Table B-49 Full Host Profile Record 5.0 - 5.0.2 Fields (continued)

| Field | Data Type | Description | |
|------------------------------------------------------------------------|-----------|--------------------------------------------------------------------------------------------------------------------------------------------------------------------------------------------------------------------------------------------------------------------------------------|--|
| Operating System Fingerprint (VDB) Native Fingerprint 1) Data Blocks * | variable | Operating System Fingerprint data blocks containing information about the operating system on a host identified using the fingerprints in the Cisco vulnerability database (VDB). See Operating System Fingerprint Data Block 5.1+, page 4-156 for a description of this data block. | |
| Generic List Block Type | uint32 | Initiates a Generic List data block comprising Operating System Fingerprint data blocks conveying fingerprint data identified using a Cisco VDB fingerprint. This value is always 31. | |
| Generic List Block Length | uint32 | Number of bytes in the Generic List data block, including the list header and all encapsulated Operating System Fingerprint data blocks. | |
| Operating System Fingerprint (VDB) Native Fingerprint 2) Data Blocks * | variable | Operating System Fingerprint data blocks containing information about the operating system on a host identified using the fingerprints in the Cisco vulnerability database (VDB). See Operating System Fingerprint Data Block 5.1+, page 4-156 for a description of this data block. | |
| Generic List Block Type | uint32 | Initiates a Generic List data block comprising Operating System Fingerprint data blocks conveying fingerprint data added by a user. This value is always 31. | |
| Generic List Block Length | uint32 | Number of bytes in the Generic List data block, including the list header and all encapsulated Operating System Fingerprint data blocks. | |
| Operating System Fingerprint (User Fingerprint) Data Blocks * | variable | Operating System Fingerprint data blocks containing information about the operating system on a host added by a user. See Operating System Fingerprint Data Block 5.1+, page 4-156 for a description of this data block. | |
| Generic List Block Type | uint32 | Initiates a Generic List data block comprising Operating System Fingerprint data blocks conveying fingerprint data added by a vulnerability scanner. This value is always 31. | |
| Generic List Block Length | uint32 | Number of bytes in the Generic List data block, including the list header and all encapsulated Operating System Fingerprint data blocks. | |
| Operating System Fingerprint (Scan Fingerprint) Data Blocks * | variable | Operating System Fingerprint data blocks containing information about the operating system on a host added by a vulnerability scanner. See Operating System Fingerprint Data Block 5.1+, page 4-156 for a description of this data block. | |
| Generic List Block Type | uint32 | Initiates a Generic List data block comprising Operating System Fingerprint data blocks conveying fingerprint data added by an application. This value is always 31. | |

Table B-49 Full Host Profile Record 5.0 - 5.0.2 Fields (continued)

| Field | Data Type | Description | |
|----------------------------------------------------------------------|-----------|-----------------------------------------------------------------------------------------------------------------------------------------------------------------------------------------------------------------------------------------------------------|--|
| Generic List Block Length | uint32 | Number of bytes in the Generic List data block, including the list header and all encapsulated Operating System Fingerprint data blocks. | |
| Operating System Fingerprint (Application Fingerprint) Data Blocks * | variable | Operating System Fingerprint data blocks containing information about the operating system on a host added by an application. See Operating System Fingerprint Data Block 5.1+, page 4-156 for a description of this data block. | |
| Generic List Block Type | uint32 | Initiates a Generic List data block comprising Operating System Fingerprint data blocks conveying fingerprint data selected through fingerprint conflict resolution. This value is always 31. | |
| Generic List Block Length | uint32 | Number of bytes in the Generic List data block, including the list header and all encapsulated Operating System Fingerprint data blocks. | |
| Operating System Fingerprint (Conflict Fingerprint) Data Blocks * | variable | Operating System Fingerprint data blocks containing information about the operating system on a host selected through fingerprint conflict resolution. See Operating System Fingerprint Data Block 5.1+, page 4-156 for a description of this data block. | |
| List Block Type | uint32 | Initiates a List data block comprising Full Server data blocks conveying TCP service data. This value is always 11. | |
| List Block Length | uint32 | Number of bytes in the list. This number includes the eight bytes of the list block type and length fields, plus the length of all encapsulated Full Server data blocks. | |
| (TCP) Full Server Data Blocks * | variable | List of Full Server data blocks conveying data about the TCP services on the host. See Full Host Server Data Block 4.10.0+, page 4-136 for a description of this data block. | |
| List Block Type | uint32 | Initiates a List data block comprising Full Server data blocks conveying UDP service data. This value is always 11. | |
| List Block Length | uint32 | Number of bytes in the list. This number includes the eight bytes of the list block type and length fields, plus the length of all encapsulated Full Server data blocks. | |
| (UDP) Full Server Data Blocks * | variable | List of Full Server data blocks conveying data about the UDP sub-servers on the host. See Full Host Server Data Block 4.10.0+, page 4-136 for a description of this data block. | |
| List Block Type | uint32 | Initiates a List data block comprising Protocol data blocks conveying network protocol data. This value is always 11. | |
| List Block Length | uint32 | Number of bytes in the list. This number includes the eight bytes of the list block type and length fields, plus the length of all encapsulated Protocol data blocks. | |
| (Network) Protocol Data Blocks * | variable | List of Protocol data blocks conveying data about the network protocols on the host. See Protocol Data Block, page 4-74 for a description of this data block. | |

Table B-49 Full Host Profile Record 5.0 - 5.0.2 Fields (continued)

| Field | Data Type | Description | |
|--------------------------------------------------|-----------|-----------------------------------------------------------------------------------------------------------------------------------------------------------------------|--|
| List Block Type | uint32 | Initiates a List data block comprising Protocol data blocks conveying transport protocol data. This value is always 11. | |
| List Block Length | uint32 | Number of bytes in the list. This number includes the eight bytes of the list block type and length fields, plus the length of all encapsulated Protocol data blocks. | |
| (Transport) Protocol Data Blocks * | variable | List of Protocol data blocks conveying data about the transport protocols on the host. See Protocol Data Block, page 4-74 for a description of this data block. | |
| List Block Type | uint32 | Initiates a List data block containing Host MAC Address data blocks. This value is always 11. | |
| List Block Length | uint32 | Number of bytes in the list, including the list header and all encapsulated Host MAC Address data blocks. | |
| Host MAC Address Data Blocks * | variable | List of Host MAC Address data blocks. See Host MAC Address 4.9+, page 4-113 for a description of this data block. | |
| Last Seen | uint32 | UNIX timestamp that represents the last time the system detected host activity. | |
| Host Type | uint32 | Indicates host type. Values include: • 0 — Host • 1 — Router • 2 — Bridge • 3 — NAT (network address translation device) • 4 — LB (load balancer) | |
| Business Criticality | uint16 | Indicates criticality of host to business. | |
| VLAN ID | uint16 | VLAN identification number that indicates which VLAN the host is a member of. | |
| VLAN Type | uint8 | Type of packet encapsulated in the VLAN tag. | |
| VLAN Priority | uint8 | Priority value included in the VLAN tag. | |
| Generic List Block Type | uint32 | Initiates a Generic List data block comprising Host Vulnerability data blocks conveying Client Application data. This value is always 31. | |
| Generic List Block Length | uint32 | Number of bytes in the Generic List data block, including the list header and all encapsulated Client Application data blocks. | |
| Full Host Client Application Data Blocks * | variable | List of Client Application data blocks. See Full Host Client Application Data Block 5.0+, page 4-151 for a description of this data block. | |
| String Block Type | uint32 | Initiates a String data block for the host NetBIOS name. This value is always 0. | |
| String Block Length | uint32 | Number of bytes in the String data block, including eight bytes for the string block type and length fields, plus the number of bytes in the NetBIOS name string. | |

Table B-49 Full Host Profile Record 5.0 - 5.0.2 Fields (continued)

| Field | Data Type | Description | |
|--------------------------------------------------------------|-----------|-----------------------------------------------------------------------------------------------------------------------------------------------------------------------------------------------------------------------------------------------------------------------------------|--|
| NetBIOS Name | string | Host NetBIOS name string. | |
| String Block Type | uint32 | Initiates a String data block for host notes. This value is always 0. | |
| String Block Length | uint32 | Number of bytes in the notes String data block, including eight bytes for the string block type and length fields, plus the number of bytes in the notes string. | |
| Notes | string | Contains the contents of the Notes host attribute for the host. | |
| Generic List Block Type | uint32 | Initiates a Generic List data block comprising Host Vulnerability data blocks conveying VDB vulnerability data. This value is always 31. | |
| Generic List Block Length | uint32 | Number of bytes in the Generic List data block, including the list header and all encapsulated data blocks. | |
| (VDB) Host Vulnerability Data Blocks * | variable | List of Host Vulnerability data blocks for vulnerabilities identified in the Cisco vulnerability database (VDB). See Host Vulnerability Data Block 4.9.0+, page 4-110 for a description of this data block. | |
| Generic List Block Type | uint32 | Initiates a Generic List data block comprising Host Vulnerability data blocks conveying third-party scan vulnerability data. This value is always 31. | |
| Generic List Block Length | uint32 | Number of bytes in the Generic List data block, including the list header and all encapsulated data blocks. | |
| (Third Party/VDB) Host Vulnerability Data Blocks * | variable | Host Vulnerability data blocks sourced from a third party scanner and containing information about host vulnerabilities cataloged in the Cisco vulnerability database (VDB). See Host Vulnerability Data Block 4.9.0+, page 4-110 for a description of this data block. | |
| Generic List Block Type | uint32 | Initiates a Generic List data block comprising Host Vulnerability data blocks conveying third party scan vulnerability data. This value is always 31. | |
| Generic List Block Length | uint32 | Number of bytes in the Generic List data block, including the list header and all encapsulated data blocks. | |
| (Third Party Scan) Host Vulnerability Data Blocks * | variable | Host Vulnerability data blocks sourced from a third party scanner. Note that the host vulnerability IDs for these data blocks are the third party scanner IDs, not Cisco-detected IDs. See Host Vulnerability Data Block 4.9.0+, page 4-110 for a description of this data block. | |
| List Block Type | uint32 | Initiates a List data block comprising Attribute Value data blocks conveying attribute data. This value is always 11. | |
| List Block Length | uint32 | Number of bytes in the List data block, including the list header and all encapsulated data blocks. | |
| Attribute Value Data Blocks * | variable | List of Attribute Value data blocks. See Attribute Value Data Block, page 4-80 for a description of the data blocks in this list. | |

Full Host Profile Data Block 5.1.1

The Full Host Profile data block for version 5.1.1 contains a full set of data describing one host. It has the format shown in the graphic below and explained in the following table. Note that, except for List data blocks, the graphic does not show the fields of the encapsulated data blocks. These encapsulated data blocks are described separately in Understanding Discovery & Connection Data Structures, page 4-1. The Full Host Profile data block a block type value of 135. It deprecates data block 111.



An asterisk(*) next to a block name in the following diagram indicates that multiple instances of the data block may occur.

| Byte | 0 | 1 | 2 | 3 | |
|----------------------------|------------------------------------------------|------------------------------------------------|------------------------------------|------------------------------------|--|
| Bit | 0 1 2 3 4 5 6 7 | 8 9 1 1 1 1 1 1 1 1 5 | 1 1 1 1 2 2 2 2 6 7 8 9 0 1 2 3 | 2 2 2 2 2 2 3 3 4 5 6 7 8 9 0 1 | |
| | Full Host Profile Data Block (135) | | | | |
| | | Data Blo | ck Length | | |
| | | IP Ac | ldress | | |
| | Hops | Ge | neric List Block Type | (31) | |
| | Generic List Block Type, continued | Generic List Block Length | | | |
| OS Derived Fingerprints | Generic List Block Length, continued | Operating System Fingerprint Block Type (130)* | | | |
| | OS Fingerprint Block Type (130)*, con't | Operating System Fingerprint Block Length | | | |
| | OS Fingerprint Block Length, con't | Operating S | System Derived Finger | print Data | |
| | Generic List Block Type (31) | | | | |
| | Generic List Block Length | | | | |
| Server Fingerprints | Operating System Fingerprint Block Type (130)* | | |))* | |
| g | Operating System Fingerprint Block Length | | | | |
| | Operating System Server Fingerprint Data | | | | |
| | Generic List Block Type (31) | | | | |
| | Generic List Block Length | | | | |

| Byte | 0 1 2 3 | | | | |
|------------------------------|-----------------------------------------------------------|--|--|--|--|
| Bit | 0 1 2 3 4 5 6 7 8 9 1 1 1 1 1 1 1 1 1 1 1 1 1 1 1 2 2 2 2 | | | | |
| Client Fingerprints | Operating System Fingerprint Block Type (130)* | | | | |
| ringerprints | Operating System Fingerprint Block Length | | | | |
| | Operating System Client Fingerprint Data | | | | |
| | Generic List Block Type (31) | | | | |
| | Generic List Block Length | | | | |
| VDB Native Fingerprints 1 | Operating System Fingerprint Block Type (130)* | | | | |
| Tingerprints 1 | Operating System Fingerprint Block Length | | | | |
| | Operating System VDB Fingerprint Data | | | | |
| | Generic List Block Type (31) | | | | |
| | Generic List Block Length | | | | |
| VDB Native Fingerprints 2 | Operating System Fingerprint Block Type (130)* | | | | |
| 1 mgerprints 2 | Operating System Fingerprint Block Length | | | | |
| | Operating System VDB Fingerprint Data | | | | |
| | Generic List Block Type (31) | | | | |
| | Generic List Block Length | | | | |
| User Fingerprints | Operating System Fingerprint Block Type (130)* | | | | |
| 1 ingerprints | Operating System Fingerprint Block Length | | | | |
| | Operating System User Fingerprint Data | | | | |
| | Generic List Block Type (31) | | | | |
| | Generic List Block Length | | | | |
| Scan Fingerprints | Operating System Fingerprint Block Type (130)* | | | | |
| 1 mgorprimos | Operating System Fingerprint Block Length | | | | |
| | Operating System Scan Fingerprint Data | | | | |
| | Generic List Block Type (31) | | | | |
| | Generic List Block Length | | | | |

| Byte | 0 1 | 2 3 | | | | |
|----------------------------|------------------------------------------------|-----------------------------------------------------------------------------------------------------------------------------------------------------------------------------------------------------------------------------------------------------------------------|--|--|--|--|
| Bit | 0 1 2 3 4 5 6 7 8 9 1 1 1 1 1 1 1 1 5 | 1 1 1 1 2 2 2 2 2 2 2 2 2 2 2 2 2 2 2 2 2 2 2 2 2 3 3 6 7 8 9 0 1 1 2 3 4 5 6 7 8 9 0 1 | | | | |
| Application | Operating System Fingerprint Block Type (130)* | | | | | |
| Fingerprints | Operating System Fin | gerprint Block Length | | | | |
| | Operating System Applie | Operating System Application Fingerprint Data | | | | |
| | Generic List B | lock Type (31) | | | | |
| | Generic List | Block Length | | | | |
| Conflict Fingerprints | Operating System Finger | rprint Block Type (130)* | | | | |
| ringerprints | Operating System Fin | gerprint Block Length | | | | |
| | Operating System Con | flict Fingerprint Data | | | | |
| (TCP) Full Server Data | List Block | Type (11) | | | | |
| Server Buttu | List Block | c Length | | | | |
| | (TCP) Full Server | Data Blocks (104)* | | | | |
| (UDP) Full Server Data | List Block | Type (11) | | | | |
| | List Block Length | | | | | |
| | (UDP) Full Server | Data Blocks (104)* | | | | |
| Network Protocol Data | List Block Type (11) | | | | | |
| | List Block Length | | | | | |
| | (Network) Protoco | ol Data Blocks (4)* | | | | |
| Transport Protocol Data | List Block | Type (11) | | | | |
| | List Bloc | k Length | | | | |
| | (Transport) Protoco | ol Data Blocks (4)* | | | | |
| MAC Address Data | | | | | | |
| List Block Length | | | | | | |
| | Host MAC Address Data Blocks (95)* | | | | | |
| | Last | Seen | | | | |
| | Host | Туре | | | | |
| | Business Criticality | VLAN ID | | | | |

| Byte | 0 | 1 | 2 | 3 | | |
|----------------------------|------------------------------------------------------------------------------------|--------------------------------------------------------------|--------------------------------------|------------------------------------|--|--|
| Bit | 0 1 2 3 4 5 6 7 | 8 9 1 1 1 1 1 1 1 1 5 | 1 1 1 1 2 2 2 2 2 6 7 8 9 0 1 2 3 | 2 2 2 2 2 2 3 3 4 5 6 7 8 9 0 1 | | |
| | VLAN Type | VLAN Priority | Generic List B | lock Type (31) | | |
| Host Client Data | Generic List Block | Generic List Block Type, continued Generic List Block Length | | | | |
| Dutu | Generic List Block Length, continued Full Host Client Application Data Bloc (112)* | | | | | |
| NetBIOS Name | | String Bloc | k Type (0) | | | |
| | | String Blo | ck Length | | | |
| | | NetBIOS Na | ame String | | | |
| Notes Data | | String Bloc | k Type (0) | | | |
| | | String Blo | ck Length | | | |
| | Notes String | | | | | |
| (VDB) Host Vulns | Generic List Block Type (31) | | | | | |
| , 2222 | Generic List Block Length | | | | | |
| | (VDB) Host Vulnerability Data Blocks (85)* | | | | | |
| 3rd Pty/VDB) Host Vulns | Generic List Block Type (31) | | | | | |
| | Generic List Block Length | | | | | |
| | (Third Party/VDB) Host Vulnerability Data Blocks (85)* | | | | | |
| 3rd Pty Scan Host Vulns | Generic List Block Type (31) | | | | | |
| | | Generic List I | Block Length | | | |
| | (Third Party Scan) |) Host Vulnerability Da | ata Blocks with Origin | al Vuln IDs (85)* | | |
| Attribute Value Data | List Block Type (11) | | | | | |
| | List Block Length | | | | | |
| | Attribute Value Data Blocks * | | | | | |
| | Mobile | Jailbroken | VLAN Presence | | | |

The following table describes the components of the Full Host Profile for 5.1.1 record.

Table B-50 Full Host Profile Record 5.1.1 Fields

| Field | Data Type | Description | |
|------------------------------------------------------------------------|-----------|--------------------------------------------------------------------------------------------------------------------------------------------------------------------------------------------------------------------------------------------------------------------------------------|--|
| IP Address | uint8[4] | IP address of the host, in IP address octets. | |
| Hops | uint8 | Number of network hops from the host to the device. | |
| Generic List Block Type | uint32 | Initiates a Generic List data block comprising Operating System Fingerprint data blocks conveying fingerprint data derived from the existing fingerprints for the host. This value is always 31. | |
| Generic List Block Length | uint32 | Number of bytes in the Generic List data block, including the list header and all encapsulated Operating System Fingerprint data blocks. | |
| Operating System Derived Fingerprint Data Blocks * | variable | Operating System Fingerprint data blocks containing information about the operating system on a host derived from the existing fingerprints for the host. See Operating System Fingerprint Data Block 5.1+, page 4-156 for a description of this data block. | |
| Generic List Block Type | uint32 | Initiates a Generic List data block comprising Operating System Fingerprint data blocks conveying fingerprint data identified using a server fingerprint. This value is always 31. | |
| Generic List Block Length | uint32 | Number of bytes in the Generic List data block, including the list header and all encapsulated Operating System Fingerprint data blocks. | |
| Operating System Fingerprint (Server Fingerprint) Data Blocks * | variable | Operating System Fingerprint data blocks containing information about the operating system on a host identified using a server fingerprint. See Operating System Fingerprint Data Block 5.1+, page 4-156 for a description of this data block. | |
| Generic List Block Type | uint32 | Initiates a Generic List data block comprising Operating System Fingerprint data blocks conveying fingerprint data identified using a client fingerprint. This value is always 31. | |
| Generic List Block Length | uint32 | Number of bytes in the Generic List data block, including the list header and all encapsulated Operating System Fingerprint data blocks. | |
| Operating System Fingerprint (Client Fingerprint) Data Blocks * | variable | Operating System Fingerprint data blocks containing information about the operating system on a host identified using a client fingerprint. See Operating System Fingerprint Data Block 5.1+, page 4-156 for a description of this data block. | |
| Generic List Block Type | uint32 | Initiates a Generic List data block comprising Operating System Fingerprint data blocks conveying fingerprint data identified using a Cisco VDB fingerprint. This value is always 31. | |
| Generic List Block Length | uint32 | Number of bytes in the Generic List data block, including the list header and all encapsulated Operating System Fingerprint data blocks. | |
| Operating System Fingerprint (VDB) Native Fingerprint 1) Data Blocks * | variable | Operating System Fingerprint data blocks containing information about the operating system on a host identified using the fingerprints in the Cisco vulnerability database (VDB). See Operating System Fingerprint Data Block 5.1+, page 4-156 for a description of this data block. | |

Table B-50 Full Host Profile Record 5.1.1 Fields (continued)

| Field | Data Type | Description | |
|------------------------------------------------------------------------|-----------|--------------------------------------------------------------------------------------------------------------------------------------------------------------------------------------------------------------------------------------------------------------------------------------|--|
| Generic List Block Type | uint32 | Initiates a Generic List data block comprising Operating System Fingerprint data blocks conveying fingerprint data identified using a Cisco VDB fingerprint. This value is always 31. | |
| Generic List Block Length | uint32 | Number of bytes in the Generic List data block, including the list header and all encapsulated Operating System Fingerprint data blocks. | |
| Operating System Fingerprint (VDB) Native Fingerprint 2) Data Blocks * | variable | Operating System Fingerprint data blocks containing information about the operating system on a host identified using the fingerprints in the Cisco vulnerability database (VDB). See Operating System Fingerprint Data Block 5.1+, page 4-156 for a description of this data block. | |
| Generic List Block Type | uint32 | Initiates a Generic List data block comprising Operating System Fingerprint data blocks conveying fingerprint data added by a user. This value is always 31. | |
| Generic List Block Length | uint32 | Number of bytes in the Generic List data block, including the list header and all encapsulated Operating System Fingerprint data blocks. | |
| Operating System Fingerprint (User Fingerprint) Data Blocks * | variable | Operating System Fingerprint data blocks containing information about the operating system on a host added by a user. See Operating System Fingerprint Data Block 5.1+, page 4-156 for a description of this data block. | |
| Generic List Block Type | uint32 | Initiates a Generic List data block comprising Operating System Fingerprint data blocks conveying fingerprint data added by a vulnerability scanner. This value is always 31. | |
| Generic List Block Length | uint32 | Number of bytes in the Generic List data block, including the list header and all encapsulated Operating System Fingerprint data blocks. | |
| Operating System Fingerprint (Scan Fingerprint) Data Blocks * | variable | Operating System Fingerprint data blocks containing information about the operating system on a host added by a vulnerability scanner. See Operating System Fingerprint Data Block 5.1+, page 4-156 for a description of this data block. | |
| Generic List Block Type | uint32 | Initiates a Generic List data block comprising Operating System Fingerprint data blocks conveying fingerprint data added by an application. This value is always 31. | |
| Generic List Block Length | uint32 | Number of bytes in the Generic List data block, including the list header and all encapsulated Operating System Fingerprint data blocks. | |
| Operating System Fingerprint (Application Fingerprint) Data Blocks * | variable | Operating System Fingerprint data blocks containing information about the operating system on a host added by an application. See Operating System Fingerprint Data Block 5.1+, page 4-156 for a description of this data block. | |
| Generic List Block Type | uint32 | Initiates a Generic List data block comprising Operating System Fingerprint data blocks conveying fingerprint data selected through fingerprint conflict resolution. This value is always 31. | |

Table B-50 Full Host Profile Record 5.1.1 Fields (continued)

| Field | Data Type | Description | | | |
|-------------------------------------------------------------------|-----------|-----------------------------------------------------------------------------------------------------------------------------------------------------------------------------------------------------------------------------------------------------------|--|--|--|
| Generic List Block Length | uint32 | Number of bytes in the Generic List data block, including the list header and all encapsulated Operating System Fingerprint data blocks. | | | |
| Operating System Fingerprint (Conflict Fingerprint) Data Blocks * | variable | Operating System Fingerprint data blocks containing information about the operating system on a host selected through fingerprint conflict resolution. See Operating System Fingerprint Data Block 5.1+, page 4-156 for a description of this data block. | | | |
| List Block Type | uint32 | Initiates a List data block comprising Full Server data blocks conveying TCP service data. This value is always 11. | | | |
| List Block Length | uint32 | Number of bytes in the list. This number includes the eight bytes of the list block type and length fields, plus the length of all encapsulated Full Server data blocks. | | | |
| (TCP) Full Server Data Blocks * | variable | List of Full Server data blocks conveying data about the TCP services on the host. See Full Host Server Data Block 4.10.0+, page 4-136 for a description of this data block. | | | |
| List Block Type | uint32 | Initiates a List data block comprising Full Server data blocks conveying UDP service data. This value is always 11. | | | |
| List Block Length | uint32 | Number of bytes in the list. This number includes the eight bytes of the list block type and length fields, plus the length of all encapsulate Full Server data blocks. | | | |
| (UDP) Full Server Data Blocks * | variable | List of Full Server data blocks conveying data about the UDP sub-servers on the host. See Full Host Server Data Block 4.10.0+, page 4-136 for a description of this data block. | | | |
| List Block Type | uint32 | Initiates a List data block comprising Protocol data blocks conveying network protocol data. This value is always 11. | | | |
| List Block Length | uint32 | Number of bytes in the list. This number includes the eight bytes of the list block type and length fields, plus the length of all encapsulated Protocol data blocks. | | | |
| (Network) Protocol Data Blocks * | variable | List of Protocol data blocks conveying data about the network protocols on the host. See Protocol Data Block, page 4-74 for a description of this data block. | | | |
| List Block Type | uint32 | Initiates a List data block comprising Protocol data blocks conveying transport protocol data. This value is always 11. | | | |
| List Block Length | uint32 | Number of bytes in the list. This number includes the eight bytes of the list block type and length fields, plus the length of all encapsulated Protocol data blocks. | | | |
| (Transport) Protocol Data Blocks * | variable | List of Protocol data blocks conveying data about the transport protocols on the host. See Protocol Data Block, page 4-74 for a description of this data block. | | | |
| List Block Type | uint32 | Initiates a List data block containing Host MAC Address data blocks. This value is always 11. | | | |
| List Block Length | uint32 | Number of bytes in the list, including the list header and all encapsulated Host MAC Address data blocks. | | | |

Table B-50 Full Host Profile Record 5.1.1 Fields (continued)

| Field | Data Type | Description | | |
|--------------------------------------------------|-----------|-------------------------------------------------------------------------------------------------------------------------------------------------------------------|--|--|
| Host MAC Address Data Blocks * | variable | List of Host MAC Address data blocks. See Host MAC Address 4.9+, page 4-113 for a description of this data block. | | |
| Last Seen | uint32 | UNIX timestamp that represents the last time the system detected host activity. | | |
| Host Type | uint32 | Indicates host type. Values include: | | |
| | | • 0 — Host | | |
| | | • 1 — Router | | |
| | | • 2 — Bridge | | |
| | | • 3 — NAT (network address translation device) | | |
| | | • 4 — LB (load balancer) | | |
| Business Criticality | uint16 | Indicates criticality of host to business. | | |
| VLAN ID | uint16 | VLAN identification number that indicates which VLAN the host is a member of. | | |
| VLAN Type | uint8 | Type of packet encapsulated in the VLAN tag. | | |
| VLAN Priority | uint8 | Priority value included in the VLAN tag. | | |
| Generic List Block Type | uint32 | Initiates a Generic List data block comprising Host Vulnerability data blocks conveying Client Application data. This value is always 31. | | |
| Generic List Block Length | uint32 | Number of bytes in the Generic List data block, including the list header and all encapsulated Client Application data blocks. | | |
| Full Host Client Application Data Blocks * | variable | List of Client Application data blocks. See Full Host Client Application Data Block 5.0+, page 4-151 for a description of this data block. | | |
| String Block Type | uint32 | Initiates a String data block for the host NetBIOS name. This value is always 0. | | |
| String Block Length | uint32 | Number of bytes in the String data block, including eight bytes for the string block type and length fields, plus the number of bytes in the NetBIOS name string. | | |
| NetBIOS Name | string | Host NetBIOS name string. | | |
| String Block Type | uint32 | Initiates a String data block for host notes. This value is always 0. | | |
| String Block Length | uint32 | Number of bytes in the notes String data block, including eight bytes for the string block type and length fields, plus the number of bytes in the notes string. | | |
| Notes | string | Contains the contents of the Notes host attribute for the host. | | |
| Generic List Block Type | uint32 | Initiates a Generic List data block comprising Host Vulnerability data blocks conveying VDB vulnerability data. This value is always 31. | | |
| Generic List Block Length | uint32 | Number of bytes in the Generic List data block, including the list header and all encapsulated data blocks. | | |

Table B-50 Full Host Profile Record 5.1.1 Fields (continued)

| Field | Data Type | Description | | | |
|--------------------------------------------------------------|-----------|-----------------------------------------------------------------------------------------------------------------------------------------------------------------------------------------------------------------------------------------------------------------------------------|--|--|--|
| (VDB) Host Vulnerability Data Blocks * | variable | List of Host Vulnerability data blocks for vulnerabilities identified in the Cisco vulnerability database (VDB). See Host Vulnerability Data Block 4.9.0+, page 4-110 for a description of this data block. | | | |
| Generic List Block Type | uint32 | Initiates a Generic List data block comprising Host Vulnerability data blocks conveying third-party scan vulnerability data. This value is always 31. | | | |
| Generic List Block Length | uint32 | Number of bytes in the Generic List data block, including the list header and all encapsulated data blocks. | | | |
| (Third Party/VDB) Host Vulnerability Data Blocks * | variable | Host Vulnerability data blocks sourced from a third party scanner and containing information about host vulnerabilities cataloged in the Cisco vulnerability database (VDB). See Host Vulnerability Data Block 4.9.0+, page 4-110 for a description of this data block. | | | |
| Generic List Block Type | uint32 | Initiates a Generic List data block comprising Host Vulnerability data blocks conveying third party scan vulnerability data. This value is always 31. | | | |
| Generic List Block Length | uint32 | Number of bytes in the Generic List data block, including the list header and all encapsulated data blocks. | | | |
| (Third Party Scan) Host Vulnerability Data Blocks * | variable | Host Vulnerability data blocks sourced from a third party scanner. Note that the host vulnerability IDs for these data blocks are the third party scanner IDs, not Cisco-detected IDs. See Host Vulnerability Data Block 4.9.0+, page 4-110 for a description of this data block. | | | |
| List Block Type | uint32 | Initiates a List data block comprising Attribute Value data blocks conveying attribute data. This value is always 11. | | | |
| List Block Length | uint32 | Number of bytes in the List data block, including the list header and all encapsulated data blocks. | | | |
| Attribute Value Data Blocks * | variable | List of Attribute Value data blocks. See Attribute Value Data Block, page 4-80 for a description of the data blocks in this list. | | | |
| Mobile | uint8 | A true-false flag indicating whether the operating system is running on a mobile device. | | | |
| Jailbroken | uint8 | A true-false flag indicating whether the mobile device operating system is jailbroken. | | | |
| VLAN Presence | uint8 | Indicates whether a VLAN is present: | | | |
| • 0 — Yes | | | | | |
| | | • 1 — No | | | |

Full Host Profile Data Block 5.2.x

The Full Host Profile data block for version 5.2.x contains a full set of data describing one host. It has the format shown in the graphic below and explained in the following table. Note that, except for List data blocks, the graphic does not show the fields of the encapsulated data blocks. These encapsulated data blocks are described separately in Understanding Discovery & Connection Data Structures, page 4-1. The Full Host Profile data block a block type value of 140. It supersedes the prior version, which has a block type of 135.



An asterisk (*) next to a block name in the following diagram indicates that multiple instances of the data block may occur.

| Byte | 0 | 1 | 2 | 3 | | | | |
|----------------------------|-----------------------------------------------------------------------------------------|-------------------------------------------|-----------------------------------------------------------------------------------------------------|------------------------------------|--|--|--|--|
| Bit | 0 1 2 3 4 5 6 7 | 8 9 1 1 1 1 1 1 1 1 5 | 1 1 1 1 2 2 2 2 2 6 7 8 9 0 1 2 3 | 2 2 2 2 2 2 3 3 4 5 6 7 8 9 0 1 | | | | |
| | | Data Block (140) | | | | | | |
| | Data Block Length Host ID | | | | | | | |
| | | | | | | | | |
| | Host ID, continued Host ID, continued | | | | | | | |
| | | | | | | | | |
| | Host ID, continued | | | | | | | |
| IP Addresses | List Block Type (11) | | | | | | | |
| | List Block Length | | | | | | | |
| | IP Address Data Blocks (143)* | | | | | | | |
| | Hops | Ger | Generic List Block Type (31) | | | | | |
| | Generic List Block Type, continued Generic List Block Length | | | | | | | |
| OS Derived Fingerprints | Generic List Block Length, continued Operating System Fingerprint Block Type (130)* | | | | | | | |
| | OS Fingerprint Block Type (130)*, con't Operating System Fingerprint Block Length | | | | | | | |
| | OS Fingerprint Block Length, con't | Operating System Derived Fingerprint Data | | | | | | |
| | Generic List Block Type (31) | | | | | | | |
| | Generic List Block Length | | | | | | | |
| Server Fingerprints | Operating System Fingerprint Block Type (130)* | | | | | | | |
| 1 ingorprints | Operating System Fingerprint Block Length | | | | | | | |
| | Operating System Server Fingerprint Data | | | | | | | |
| | Generic List Block Type (31) | | | | | | | |

| Byte | 0 1 2 3 | | | | |
|-------------------------------------------|-----------------------------------------------------------|--|--|--|--|
| Bit | 0 1 2 3 4 5 6 7 8 9 1 1 1 1 1 1 1 1 1 1 1 1 1 2 2 2 2 2 2 | | | | |
| | Generic List Block Length | | | | |
| Client Fingerprints | Operating System Fingerprint Block Type (130)* | | | | |
| 1 mgerprines | Operating System Fingerprint Block Length | | | | |
| | Operating System Client Fingerprint Data | | | | |
| | Generic List Block Type (31) | | | | |
| | Generic List Block Length | | | | |
| VDB Native Fingerprints 1 | Operating System Fingerprint Block Type (130)* | | | | |
| | Operating System Fingerprint Block Length | | | | |
| | Operating System VDB Fingerprint Data | | | | |
| | Generic List Block Type (31) | | | | |
| | Generic List Block Length | | | | |
| VDB Native Fingerprints 2 | Operating System Fingerprint Block Type (130)* | | | | |
| | Operating System Fingerprint Block Length | | | | |
| | Operating System VDB Fingerprint Data | | | | |
| | Generic List Block Type (31) | | | | |
| | Generic List Block Length | | | | |
| User Fingerprints | Operating System Fingerprint Block Type (130)* | | | | |
| | Operating System Fingerprint Block Length | | | | |
| | Operating System User Fingerprint Data | | | | |
| | Generic List Block Type (31) | | | | |
| | Generic List Block Length | | | | |
| Scan Fingerprints | Operating System Fingerprint Block Type (130)* | | | | |
| Operating System Fingerprint Block Length | | | | | |
| | Operating System Scan Fingerprint Data | | | | |
| | Generic List Block Type (31) | | | | |
| | Generic List Block Length | | | | |

| Byte | 0 1 2 3 | | | | | |
|-------------------------------------------|-----------------------------------------------------------|--|--|--|--|--|
| Bit | 0 1 2 3 4 5 6 7 8 9 1 1 1 1 1 1 1 1 1 1 1 1 1 1 2 2 2 2 2 | | | | | |
| Application Fingerprints | Operating System Fingerprint Block Type (130)* | | | | | |
| ringerprints | Operating System Fingerprint Block Length | | | | | |
| | Operating System Application Fingerprint Data | | | | | |
| | Generic List Block Type (31) | | | | | |
| | Generic List Block Length | | | | | |
| Conflict Fingerprints | Operating System Fingerprint Block Type (130)* | | | | | |
| 1 ingerprints | Operating System Fingerprint Block Length | | | | | |
| | Operating System Conflict Fingerprint Data | | | | | |
| | Generic List Block Type (31) | | | | | |
| | Generic List Block Length | | | | | |
| Mobile Fingerprints | Operating System Fingerprint Block Type (130)* | | | | | |
| 81 | Operating System Fingerprint Block Length | | | | | |
| | Operating System Mobile Fingerprint Data | | | | | |
| | Generic List Block Type (31) | | | | | |
| | Generic List Block Length | | | | | |
| IPv6 Server Fingerprints | Operating System Fingerprint Block Type (130)* | | | | | |
| 18 | Operating System Fingerprint Block Length | | | | | |
| | Operating System IPv6 Server Fingerprint Data | | | | | |
| | Generic List Block Type (31) | | | | | |
| | Generic List Block Length | | | | | |
| Ipv6 Client Fingerprints | Operating System Fingerprint Block Type (130)* | | | | | |
| Operating System Fingerprint Block Length | | | | | | |
| | Operating System Ipv6 Client Fingerprint Data | | | | | |
| | Generic List Block Type (31) | | | | | |
| | Generic List Block Length | | | | | |

| Byte | 0 1 | 2 3 | | | | | |
|---------------------------------------|-----------------------------------------------------------|--------------------------|--|--|--|--|--|
| Bit | 0 1 2 3 4 5 6 7 8 9 1 1 1 1 1 1 1 1 1 1 1 1 1 1 2 2 2 2 2 | | | | | | |
| Ipv6 DHCP Fingerprints | Operating System Fingerprint Block Type (130)* | | | | | | |
| ringerprints | Operating System Fingerprint Block Length | | | | | | |
| | Operating System IPv6 I | OHCP Fingerprint Data | | | | | |
| | Generic List B | lock Type (31) | | | | | |
| | Generic List | Block Length | | | | | |
| User Agent Fingerprints | Operating System Finger | rprint Block Type (130)* | | | | | |
| 1 mgerprints | Operating System Fin | gerprint Block Length | | | | | |
| | Operating System User A | Agent Fingerprint Data | | | | | |
| (TCP) Full Server Data | List Block | Туре (11) | | | | | |
| | List Block | Length | | | | | |
| | (TCP) Full Server l | Data Blocks (104)* | | | | | |
| (UDP) Full Server Data | List Block | Type (11) | | | | | |
| | List Block Length | | | | | | |
| | (UDP) Full Server Data Blocks (104)* | | | | | | |
| Network Protocol Data | List Block Type (11) | | | | | | |
| | List Block Length | | | | | | |
| | (Network) Protocol Data Blocks (4)* | | | | | | |
| Transport Protocol Data | List Block Type (11) | | | | | | |
| | List Bloc | | | | | | |
| | (Transport) Protoco | | | | | | |
| MAC Address Data List Block Type (11) | | | | | | | |
| List Block Length | | | | | | | |
| | Host MAC Address Data Blocks (95)* | | | | | | |
| | Last Seen | | | | | | |
| | Host Type | | | | | | |
| | Business Criticality VLAN ID | | | | | | |

| Byte | 0 | 1 | 2 | 3 | |
|----------------------------|--------------------------------------------------------------------------------|-----------------------|--------------------------------------|------------------------------------|--|
| Bit | 0 1 2 3 4 5 6 7 | 8 9 1 1 1 1 1 1 1 1 5 | 1 1 1 1 2 2 2 2 2 6 7 8 9 0 1 2 3 | 2 2 2 2 2 2 3 3 4 5 6 7 8 9 0 1 | |
| | VLAN Type | VLAN Priority | Generic List B | lock Type (31) | |
| Host Client Data | Generic List Block | x Type, continued | Generic List | Block Length | |
| Data | Generic List Block | Length, continued | Full Host Client App (11 | | |
| NetBios Name | | String Bloc | k Type (0) | | |
| Name | | String Bloo | ck Length | | |
| | | NetBIOS Na | me String | | |
| Notes Data | | String Bloc | k Type (0) | | |
| | | String Bloo | ck Length | | |
| | | Notes S | tring | | |
| (VDB) Host Vulns | Generic List Block Type (31) | | | | |
| , unit | Generic List Block Length | | | | |
| | (VDB) Host Vulnerability Data Blocks (85)* | | | | |
| 3rd Pty/VDB) Host Vulns | Generic List Block Type (31) | | | | |
| | Generic List Block Length | | | | |
| | (Third Party/VDB) Host Vulnerability Data Blocks (85)* | | | | |
| 3rd Pty Scan Host Vulns | | | | | |
| 11000 + 61110 | Generic List Block Length | | | | |
| | (Third Party Scan) Host Vulnerability Data Blocks with Original Vuln IDs (85)* | | | | |
| Attribute Value Data | | List Block | Type (11) | | |
| , and Date | | List Block | k Length | | |
| | Attribute Value Data Blocks * | | | | |
| | Mobile | Jailbroken | | | |

The following table describes the components of the Full Host Profile for 5.2.x record.

Table B-51 Full Host Profile Record 5.2.x Fields

| Field | Data Type | Type Description | | |
|-----------------------------------------------------------------|-----------|--------------------------------------------------------------------------------------------------------------------------------------------------------------------------------------------------------------------------------------------------------------|--|--|
| Host ID | uint8[16] | Unique ID number of the host. This is a UUID. | | |
| List Block Type | uint32 | Initiates a List data block comprising IP address data blocks conveying TCP service data. This value is always 11. | | |
| List Block Length | uint32 | Number of bytes in the list. This number includes the eight bytes of the list block type and length fields, plus the length of all encapsulated IP address data blocks. | | |
| IP Address | variable | IP addresses of the host and when each IP address was last seen. See Host IP Address Data Block, page 4-95 for a description of this data block. | | |
| Hops | uint8 | Number of network hops from the host to the device. | | |
| Generic List Block Type | uint32 | Initiates a Generic List data block comprising Operating System Fingerprint data blocks conveying fingerprint data derived from the existing fingerprints for the host. This value is always 31. | | |
| Generic List Block Length | uint32 | Number of bytes in the Generic List data block, including the list header and all encapsulated Operating System Fingerprint data blocks. | | |
| Operating System Derived Fingerprint Data Blocks * | variable | Operating System Fingerprint data blocks containing information about the operating system on a host derived from the existing fingerprints for the host. See Operating System Fingerprint Data Block 5.1+, page 4-156 for a description of this data block. | | |
| Generic List Block Type | uint32 | Initiates a Generic List data block comprising Operating System Fingerprint data blocks conveying fingerprint data identified using a server fingerprint. This value is always 31. | | |
| Generic List Block Length | uint32 | Number of bytes in the Generic List data block, including the list header and all encapsulated Operating System Fingerprint data blocks. | | |
| Operating System Fingerprint (Server Fingerprint) Data Blocks * | variable | Operating System Fingerprint data blocks containing information about the operating system on a host identified using a server fingerprint. See Operating System Fingerprint Data Block 5.1+, page 4-156 for a description of this data block. | | |
| Generic List Block Type | uint32 | Initiates a Generic List data block comprising Operating System Fingerprint data blocks conveying fingerprint data identified using a client fingerprint. This value is always 31. | | |
| Generic List Block Length | uint32 | Number of bytes in the Generic List data block, including the list header and all encapsulated Operating System Fingerprint data blocks. | | |
| Operating System Fingerprint (Client Fingerprint) Data Blocks * | variable | Operating System Fingerprint data blocks containing information about the operating system on a host identified using a client fingerprint. See Operating System Fingerprint Data Block 5.1+, page 4-156 for a description of this data block. | | |
| Generic List Block Type | uint32 | Initiates a Generic List data block comprising Operating System Fingerprint data blocks conveying fingerprint data identified using a Cisco VDB fingerprint. This value is always 31. | | |

Table B-51 Full Host Profile Record 5.2.x Fields (continued)

| Field | Data Type | Description | |
|------------------------------------------------------------------------|-----------|--------------------------------------------------------------------------------------------------------------------------------------------------------------------------------------------------------------------------------------------------------------------------------------|--|
| Generic List Block Length | uint32 | Number of bytes in the Generic List data block, including the list header and all encapsulated Operating System Fingerprint data blocks. | |
| Operating System Fingerprint (VDB) Native Fingerprint 1) Data Blocks * | variable | Operating System Fingerprint data blocks containing information about the operating system on a host identified using the fingerprints in the Cisco vulnerability database (VDB). See Operating System Fingerprint Data Block 5.1+, page 4-156 for a description of this data block. | |
| Generic List Block Type | uint32 | Initiates a Generic List data block comprising Operating System Fingerprint data blocks conveying fingerprint data identified using a Cisco VDB fingerprint. This value is always 31. | |
| Generic List Block Length | uint32 | Number of bytes in the Generic List data block, including the list header and all encapsulated Operating System Fingerprint data blocks. | |
| Operating System Fingerprint (VDB) Native Fingerprint 2) Data Blocks * | variable | Operating System Fingerprint data blocks containing information about the operating system on a host identified using the fingerprints in the Cisco vulnerability database (VDB). See Operating System Fingerprint Data Block 5.1+, page 4-156 for a description of this data block. | |
| Generic List Block Type | uint32 | Initiates a Generic List data block comprising Operating System Fingerprint data blocks conveying fingerprint data added by a user. This value is always 31. | |
| Generic List Block Length | uint32 | Number of bytes in the Generic List data block, including the list header and all encapsulated Operating System Fingerprint data blocks. | |
| Operating System Fingerprint (User Fingerprint) Data Blocks * | variable | Operating System Fingerprint data blocks containing information about the operating system on a host added by a user. See Operating System Fingerprint Data Block 5.1+, page 4-156 for a description of this data block. | |
| Generic List Block Type | uint32 | Initiates a Generic List data block comprising Operating System Fingerprint data blocks conveying fingerprint data added by a vulnerability scanner. This value is always 31. | |
| Generic List Block Length | uint32 | Number of bytes in the Generic List data block, including the list header and all encapsulated Operating System Fingerprint data blocks. | |
| Operating System Fingerprint (Scan Fingerprint) Data Blocks * | variable | Operating System Fingerprint data blocks containing information about the operating system on a host added by a vulnerability scanner. See Operating System Fingerprint Data Block 5.1+, page 4-156 for a description of this data block. | |
| Generic List Block Type | uint32 | Initiates a Generic List data block comprising Operating System Fingerprint data blocks conveying fingerprint data added by an application. This value is always 31. | |
| Generic List Block Length | uint32 | Number of bytes in the Generic List data block, including the list header and all encapsulated Operating System Fingerprint data blocks. | |

Table B-51 Full Host Profile Record 5.2.x Fields (continued)

| Field | Data Type | Description | |
|----------------------------------------------------------------------|-----------|-----------------------------------------------------------------------------------------------------------------------------------------------------------------------------------------------------------------------------------------------------------|--|
| Operating System Fingerprint (Application Fingerprint) Data Blocks * | variable | Operating System Fingerprint data blocks containing information about the operating system on a host added by an application. See Operating System Fingerprint Data Block 5.1+, page 4-156 for a description of this data block. | |
| Generic List Block Type | uint32 | Initiates a Generic List data block comprising Operating System Fingerprint data blocks conveying fingerprint data selected through fingerprint conflict resolution. This value is always 31. | |
| Generic List Block Length | uint32 | Number of bytes in the Generic List data block, including the list header and all encapsulated Operating System Fingerprint data blocks. | |
| Operating System Fingerprint (Conflict Fingerprint) Data Blocks * | variable | Operating System Fingerprint data blocks containing information about the operating system on a host selected through fingerprint conflict resolution. See Operating System Fingerprint Data Block 5.1+, page 4-156 for a description of this data block. | |
| Generic List Block Type | uint32 | Initiates a Generic List data block comprising Operating System Fingerprint data blocks conveying mobile device fingerprint data. This value is always 31. | |
| Generic List Block Length | uint32 | Number of bytes in the Generic List data block, including the list header and all encapsulated Operating System Fingerprint data blocks. | |
| Operating System Fingerprint (Mobile) Data Blocks * | variable | Operating System Fingerprint data blocks containing information about the operating system on a mobile device host. See Operating System Fingerprint Data Block 5.1+, page 4-156 for a description of this data block. | |
| Generic List Block Type | uint32 | Initiates a Generic List data block comprising Operating System Fingerprint data blocks conveying fingerprint data identified using an IPv6 server fingerprint. This value is always 31. | |
| Generic List Block Length | uint32 | Number of bytes in the Generic List data block, including the list header and all encapsulated Operating System Fingerprint data blocks. | |
| Operating System Fingerprint (IPv6 Server Fingerprint) Data Blocks * | variable | Operating System Fingerprint data blocks containing information about the operating system on a host identified using an IPv6 server fingerprint. See Operating System Fingerprint Data Block 5.1+, page 4-156 for a description of this data block. | |
| Generic List Block Type | uint32 | Initiates a Generic List data block comprising Operating System Fingerprint data blocks conveying fingerprint data identified using an IPv6 client fingerprint. This value is always 31. | |
| Generic List Block Length | uint32 | Number of bytes in the Generic List data block, including the list header and all encapsulated Operating System Fingerprint data blocks. | |

Table B-51 Full Host Profile Record 5.2.x Fields (continued)

| Field | Data Type | Description | |
|----------------------------------------------------------------------|-----------|------------------------------------------------------------------------------------------------------------------------------------------------------------------------------------------------------------------------------------------------------|--|
| Operating System Fingerprint (IPv6 Client Fingerprint) Data Blocks * | variable | Operating System Fingerprint data blocks containing information about the operating system on a host identified using an IPv6 client fingerprint. See Operating System Fingerprint Data Block 5.1+, page 4-156 for a description of this data block. | |
| Generic List Block Type | uint32 | Initiates a Generic List data block comprising Operating System Fingerprint data blocks conveying fingerprint data identified using an IPv6 DHCP fingerprint. This value is always 31. | |
| Generic List Block Length | uint32 | Number of bytes in the Generic List data block, including the list header and all encapsulated Operating System Fingerprint data blocks. | |
| Operating System Fingerprint (IPv6 DHCP) Data Blocks * | variable | Operating System Fingerprint data blocks containing information about the operating system on a host identified using an IPv6 DHCP fingerprint. See Operating System Fingerprint Data Block 5.1+, page 4-156 for a description of this data block. | |
| Generic List Block Type | uint32 | Initiates a Generic List data block comprising Operating System Fingerprint data blocks conveying fingerprint data identified using a user agent fingerprint. This value is always 31. | |
| Generic List Block Length | uint32 | Number of bytes in the Generic List data block, including the list header and all encapsulated Operating System Fingerprint data blocks. | |
| Operating System Fingerprint (User Agent) Data Blocks * | variable | Operating System Fingerprint data blocks containing information about the operating system on a host identified using a user agent fingerprint. See Operating System Fingerprint Data Block 5.1+, page 4-156 for a description of this data block. | |
| List Block Type | uint32 | Initiates a List data block comprising Full Server data blocks conveying TCP service data. This value is always 11. | |
| List Block Length | uint32 | Number of bytes in the list. This number includes the eight bytes of the list block type and length fields, plus the length of all encapsulated Full Server data blocks. | |
| (TCP) Full Server Data Blocks * | variable | List of Full Server data blocks conveying data about the TCP services on the host. See Full Host Server Data Block 4.10.0+, page 4-136 for a description of this data block. | |
| List Block Type | uint32 | Initiates a List data block comprising Full Server data blocks conveying UDP service data. This value is always 11. | |
| List Block Length | uint32 | Number of bytes in the list. This number includes the eight bytes of the list block type and length fields, plus the length of all encapsulated Full Server data blocks. | |
| (UDP) Full Server Data Blocks * | variable | List of Full Server data blocks conveying data about the UDP sub-servers on the host. See Full Host Server Data Block 4.10.0+, page 4-136 for a description of this data block. | |
| List Block Type | uint32 | Initiates a List data block comprising Protocol data blocks conveying network protocol data. This value is always 11. | |

Table B-51 Full Host Profile Record 5.2.x Fields (continued)

| Field | Data Type | Description | |
|----------------------------------------|-----------|-----------------------------------------------------------------------------------------------------------------------------------------------------------------------|--|
| List Block Length | uint32 | Number of bytes in the list. This number includes the eight bytes of the list block type and length fields, plus the length of all encapsulated Protocol data blocks. | |
| (Network) Protocol Data Blocks * | variable | List of Protocol data blocks conveying data about the network protocols on the host. See Protocol Data Block, page 4-74 for a description of this data block. | |
| List Block Type | uint32 | Initiates a List data block comprising Protocol data blocks conveying transport protocol data. This value is always 11. | |
| List Block Length | uint32 | Number of bytes in the list. This number includes the eight bytes of the list block type and length fields, plus the length of all encapsulated Protocol data blocks. | |
| (Transport) Protocol Data Blocks * | variable | List of Protocol data blocks conveying data about the transport protocols on the host. See Protocol Data Block, page 4-74 for a description of this data block. | |
| List Block Type | uint32 | Initiates a List data block containing Host MAC Address data blocks. This value is always 11. | |
| List Block Length | uint32 | Number of bytes in the list, including the list header and all encapsulated Host MAC Address data blocks. | |
| Host MAC Address Data Blocks * | variable | List of Host MAC Address data blocks. See Host MAC Address 4.9+, page 4-113 for a description of this data block. | |
| Last Seen | uint32 | UNIX timestamp that represents the last time the system detected host activity. | |
| Host Type | uint32 | Indicates host type. Values include: | |
| | | • 0 — Host | |
| | | • 1 — Router | |
| | | • 2 — Bridge | |
| | | • 3 — NAT (network address translation device) | |
| | | • 4 — LB (load balancer) | |
| Business Criticality | uint16 | Indicates criticality of host to business. | |
| VLAN ID | uint16 | VLAN identification number that indicates which VLAN the host is a member of. | |
| VLAN Type | uint8 | Type of packet encapsulated in the VLAN tag. | |
| VLAN Priority | uint8 | Priority value included in the VLAN tag. | |
| Generic List Block Type | uint32 | Initiates a Generic List data block comprising Host Vulnerability data blocks conveying Client Application data. This value is always 31. | |
| Generic List Block Length | uint32 | Number of bytes in the Generic List data block, including the list header and all encapsulated Client Application data blocks. | |

Table B-51 Full Host Profile Record 5.2.x Fields (continued)

| Field | Data Type | Description | |
|--------------------------------------------------------------|-----------|-----------------------------------------------------------------------------------------------------------------------------------------------------------------------------------------------------------------------------------------------------------------------------------|--|
| Full Host Client Application Data Blocks * | variable | List of Client Application data blocks. See Full Host Client Application Data Block 5.0+, page 4-151 for a description of this data block. | |
| String Block Type | uint32 | Initiates a String data block for the host NetBIOS name. This value is always 0. | |
| String Block Length | uint32 | Number of bytes in the String data block, including eight bytes for the string block type and length fields, plus the number of bytes in the NetBIOS name string. | |
| NetBIOS Name | string | Host NetBIOS name string. | |
| String Block Type | uint32 | Initiates a String data block for host notes. This value is always 0. | |
| String Block Length | uint32 | Number of bytes in the notes String data block, including eight bytes for the string block type and length fields, plus the number of bytes in the notes string. | |
| Notes | string | Contains the contents of the Notes host attribute for the host. | |
| Generic List Block Type | uint32 | Initiates a Generic List data block comprising Host Vulnerability data blocks conveying VDB vulnerability data. This value is always 31. | |
| Generic List Block Length | uint32 | Number of bytes in the Generic List data block, including the list header and all encapsulated data blocks. | |
| (VDB) Host Vulnerability Data Blocks * | variable | List of Host Vulnerability data blocks for vulnerabilities identified in the Cisco vulnerability database (VDB). See Host Vulnerability Data Block 4.9.0+, page 4-110 for a description of this data block. | |
| Generic List Block Type | uint32 | Initiates a Generic List data block comprising Host Vulnerability data blocks conveying third-party scan vulnerability data. This value is always 31. | |
| Generic List Block Length | uint32 | Number of bytes in the Generic List data block, including the list header and all encapsulated data blocks. | |
| (Third Party/VDB) Host Vulnerability Data Blocks * | variable | Host Vulnerability data blocks sourced from a third party scanner and containing information about host vulnerabilities cataloged in the Cisco vulnerability database (VDB). See Host Vulnerability Data Block 4.9.0+, page 4-110 for a description of this data block. | |
| Generic List Block Type | uint32 | Initiates a Generic List data block comprising Host Vulnerability data blocks conveying third party scan vulnerability data. This value is always 31. | |
| Generic List Block Length | uint32 | Number of bytes in the Generic List data block, including the list header and all encapsulated data blocks. | |
| (Third Party Scan) Host Vulnerability Data Blocks * | variable | Host Vulnerability data blocks sourced from a third party scanner. Note that the host vulnerability IDs for these data blocks are the third party scanner IDs, not Cisco-detected IDs. See Host Vulnerability Data Block 4.9.0+, page 4-110 for a description of this data block. | |
| List Block Type | uint32 | Initiates a List data block comprising Attribute Value data blocks conveying attribute data. This value is always 11. | |

Table B-51 Full Host Profile Record 5.2.x Fields (continued)

| Field | Data Type | Description | |
|-------------------------------|-----------|-----------------------------------------------------------------------------------------------------------------------------------|--|
| List Block Length | uint32 | Number of bytes in the List data block, including the list header and all encapsulated data blocks. | |
| Attribute Value Data Blocks * | variable | List of Attribute Value data blocks. See Attribute Value Data Block, page 4-80 for a description of the data blocks in this list. | |
| Mobile | uint8 | A true-false flag indicating whether the operating system is running on a mobile device. | |
| Jailbroken | uint8 | A true-false flag indicating whether the mobile device operating system is jailbroken. | |

Host Profile Data Block for 5.1.x

The following diagram shows the format of a Host Profile data block. The data block also does not include a host criticality value, but does include a VLAN presence indicator. In addition, a data block can convey a NetBIOS name for the host. The Host Profile data block has a block type of 132.



An asterisk(*) next to a block type field in the following diagram indicates the message may contain zero or more instances of the series 1 data block.

| Byte | 0 | 1 | 2 | 3 | | |
|------------------------|-------------------------------------------------------------------------|---------------------------|----------------|----------------|--|--|
| Bit | 0 1 2 3 4 5 6 7 8 9 1 1 1 1 1 1 1 1 1 1 1 1 1 1 1 1 2 3 4 5 6 7 8 9 0 1 | | | | | |
| | | Host Profile Blo | ock Type (132) | | | |
| | | Host Profile Block Length | | | | |
| | | IP Ad | dress | | | |
| Server Fingerprints | Hops | Primary/Secondary | Generic List B | lock Type (31) | | |
| i ingerprints | Generic List Block | Block Length | | | | |
| | Generic List Block Length, continued Server Fingerprint Data Blocks* | | | | | |
| Client Fingerprints | Generic List Block Type (31) | | | | | |
| i ingerprints | | Generic List Block Length | | | | |
| | Client Fingerprint Data Blocks* | | | | | |
| SMB Fingerprints | Generic List Block Type (31) Generic List Block Length | | | | | |
| 1 ingerprints | | | | | | |
| | SMB Fingerprint Data Blocks* | | | | | |

| Byte | 0 | 1 | 2 | 3 | |
|-----------------------|-----------------------------------------------------------|---------------------------------|----------------------|---------|-----------------------------------|
| Bit | 0 1 2 3 4 5 6 7 8 9 1 1 1 1 1 1 1 1 1 1 1 1 1 2 2 2 2 2 2 | | | | |
| DHCP Fingerprints | | | | | |
| ringerprints | | | | | |
| | | DHCP Fingerpr | int Data Blocks* | | |
| Mobile Device | | Generic List B | Block Type (31) | | |
| Fingerprints | | Generic List | Block Length | | |
| | | Mobile Device Fing | erprint Data Blocks* | | |
| TCP Server Block* | | List Block | Type (11) | | List of TCP Servers |
| 210011 | | List Bloo | ck Length | | Z GT Y GTS |
| | | | | | |
| UDP Server Block* | List Block Type (11) | | | | List of UDP Servers |
| | | | | | |
| | | | | | |
| Network Protocol | | List of Network Protocols | | | |
| Block* | | | | | |
| | | | | | |
| Transport Protocol | List Block Type (11) | | | | List of Transport Protocols |
| Block* | | | | | |
| | | | | | |
| MAC Address Block* | List Block Type (11) | | | | List of MAC Addresses |
| | | | | | |
| | Host MAC Address Data Blocks | | | | |
| | Host Last Seen | | | | |
| | Host Type | | | | |
| | Mobile | Jailbroken | VLAN Presence | VLAN ID | |

| Byte | 0 | 1 | 2 | 3 | |
|--------------------|------------------------------------------------------------------|---------------------|-----------------------------------------------------------------------------------------------|------------------------------------|--------------------------------|
| Bit | 0 1 2 3 4 5 6 7 | 8 9 1 1 1 1 1 1 1 5 | 1 1 1 1 2 2 2 2 6 7 8 9 0 1 2 3 | 2 2 2 2 2 2 3 3 4 5 6 7 8 9 0 1 | |
| Client App Data | VLAN ID, cont. | VLAN Type | VLAN Priority | Generic List Block Type (31) | List of Client Applications |
| | Generic List Block Type (31), cont. Generic List Block Length | | | | |
| | Generic List Block Length, cont. Client Application Data Blocks | | | | |
| NetBIOS Name | String Block Type (0) | | | | |
| rune | String Block Length | | | | |
| | NetBIOS String Data | | | | |

The following table describes the fields of the host profile data block returned by version 5.1.x

Table B-52 Host Profile Data Block 5.1.x Fields

| Field | Data Type | Description |
|-----------------------------------------------------------------|-----------|------------------------------------------------------------------------------------------------------------------------------------------------------------------------------------------------------------------------------------------------|
| Host Profile Block Type | uint32 | Initiates the Host Profile data block for 5.1.x. This value is always 132. |
| Host Profile Block Length | uint32 | Number of bytes in the Host Profile data block, including eight bytes for the host profile block type and length fields, plus the number of bytes included in the host profile data that follows. |
| IP Address | uint8[4] | IP address of the host described in the profile, in IP address octets. |
| Hops | uint8 | Number of hops from the host to the device. |
| Primary/ Secondary | uint8 | Indicates whether the host is in the primary or secondary network of the device that detected it: |
| | | • 0 — Host is in the primary network. |
| | | • 1 — Host is in the secondary network. |
| Generic List Block Type | uint32 | Initiates a Generic List data block comprising Operating System Fingerprint data blocks conveying fingerprint data identified using a server fingerprint. This value is always 31. |
| Generic List Block Length | uint32 | Number of bytes in the Generic List data block, including the list header and all encapsulated Operating System Fingerprint data blocks. |
| Operating System Fingerprint (Server Fingerprint) Data Blocks * | variable | Operating System Fingerprint data blocks containing information about the operating system on a host identified using a server fingerprint. See Operating System Fingerprint Data Block 5.1+, page 4-156 for a description of this data block. |

Table B-52 Host Profile Data Block 5.1.x Fields (continued)

| Field | Data Type | Description |
|-----------------------------------------------------------------|-----------|------------------------------------------------------------------------------------------------------------------------------------------------------------------------------------------------------------------------------------------------|
| Generic List Block Type | uint32 | Initiates a Generic List data block comprising Operating System Fingerprint data blocks conveying fingerprint data identified using a client fingerprint. This value is always 31. |
| Generic List Block Length | uint32 | Number of bytes in the Generic List data block, including the list header and all encapsulated Operating System Fingerprint data blocks. |
| Operating System Fingerprint (Client Fingerprint) Data Blocks * | variable | Operating System Fingerprint data blocks containing information about the operating system on a host identified using a client fingerprint. See Operating System Fingerprint Data Block 5.1+, page 4-156 for a description of this data block. |
| Generic List Block Type | uint32 | Initiates a Generic List data block comprising Operating System Fingerprint data blocks conveying fingerprint data identified using an SMB fingerprint. This value is always 31. |
| Generic List Block Length | uint32 | Number of bytes in the Generic List data block, including the list header and all encapsulated Operating System Fingerprint data blocks. |
| Operating System Fingerprint (SMB Fingerprint) Data Blocks * | variable | Operating System Fingerprint data blocks containing information about the operating system on a host identified using an SMB fingerprint. See Operating System Fingerprint Data Block 5.1+, page 4-156 for a description of this data block. |
| Generic List Block Type | uint32 | Initiates a Generic List data block comprising Operating System Fingerprint data blocks conveying fingerprint data identified using a DHCP fingerprint. This value is always 31. |
| Generic List Block Length | uint32 | Number of bytes in the Generic List data block, including the list header and all encapsulated Operating System Fingerprint data blocks. |
| Operating System Fingerprint (DHCP Fingerprint) Data Blocks * | variable | Operating System Fingerprint data blocks containing information about the operating system on a host identified using a DHCP fingerprint. See Operating System Fingerprint Data Block 5.1+, page 4-156 for a description of this data block. |
| Generic List Block Type | uint32 | Initiates a Generic List data block comprising Operating System Fingerprint data blocks conveying fingerprint data identified using a DHCP fingerprint. This value is always 31. |
| Generic List Block Length | uint32 | Number of bytes in the Generic List data block, including the list header and all encapsulated Operating System Fingerprint data blocks. |

Table B-52 Host Profile Data Block 5.1.x Fields (continued)

| Field | Data Type | Description |
|------------------------------------------------------------------------|-----------|-------------------------------------------------------------------------------------------------------------------------------------------------------------------------------------------------------------------------------------------------------|
| Operating System Fingerprint (Mobile Device Fingerprint) Data Blocks * | variable | Operating System Fingerprint data blocks containing information about the operating system on a host identified using a mobile device fingerprint. See Operating System Fingerprint Data Block 5.1+, page 4-156 for a description of this data block. |
| List Block Type | uint32 | Initiates a List data block comprising Server data blocks conveying TCP server data. This value is always 11. |
| List Block Length | uint32 | Number of bytes in the list. This number includes the eight bytes of the list block type and length fields, plus all encapsulated Server data blocks. |
| | | This field is followed by zero or more Server data blocks. |
| TCP Server Data Blocks | variable | Host server data blocks describing a TCP server (as documented for earlier versions of the product). |
| List Block Type | uint32 | Initiates a List data block comprising Server data blocks conveying UDP server data. This value is always 11. |
| List Block Length | uint32 | Number of bytes in the list. This number includes the eight bytes of the list block type and length fields, plus all encapsulated Server data blocks. |
| | | This field is followed by zero or more Server data blocks. |
| UDP Server Data Blocks | uint32 | Host server data blocks describing a UDP server (as documented for earlier versions of the product). |
| List Block Type | uint32 | Initiates a List data block comprising Protocol data blocks conveying network protocol data. This value is always 11. |
| List Block Length | uint32 | Number of bytes in the list. This number includes the eight bytes of the list block type and length fields, plus all encapsulated Protocol data blocks. |
| | | This field is followed by zero or more Protocol data blocks. |
| Network Protocol Data Blocks | uint32 | Protocol data blocks describing a network protocol. See Protocol Data Block, page 4-74 for a description of this data block. |
| List Block Type | uint32 | Initiates a List data block comprising Protocol data blocks conveying transport protocol data. This value is always 11. |
| List Block Length | uint32 | Number of bytes in the list. This number includes the eight bytes of the list block type and length fields, plus all encapsulated Protocol data blocks. |
| | | This field is followed by zero or more transport protocol data blocks. |
| Transport Protocol Data Blocks | uint32 | Protocol data blocks describing a transport protocol. See Protocol Data Block, page 4-74 for a description of this data block. |
| List Block Type | uint32 | Initiates a List data block comprising MAC Address data blocks. This value is always 11. |
| List Block Length | uint32 | Number of bytes in the list, including the list header and all encapsulated MAC Address data blocks. |


Table B-52 Host Profile Data Block 5.1.x Fields (continued)

| Field | Data Type | Description |
|--------------------------------------|-----------|-------------------------------------------------------------------------------------------------------------------------------------------------------------------------|
| Host MAC Address Data Blocks | uint32 | Host MAC Address data blocks describing a host MAC address. See Host MAC Address 4.9+, page 4-113 for a description of this data block. |
| Host Last Seen | uint32 | UNIX timestamp that represents the last time the system detected host activity. |
| Host Type | uint32 | Indicates the host type. The following values may appear: |
| | | • 0 — Host |
| | | • 1 — Router |
| | | • 2 — Bridge |
| | | • 3 — NAT device |
| | | • 4 — LB (load balancer) |
| Mobile | uint8 | True-false flag indicating whether the host is a mobile device. |
| Jailbroken | uint8 | True-false flag indicating whether the host is a mobile device that is also jailbroken. |
| VLAN Presence | uint8 | Indicates whether a VLAN is present: |
| | | • 0 — Yes |
| | | • 1 — No |
| VLAN ID | uint16 | VLAN identification number that indicates which VLAN the host is a member of. |
| VLAN Type | uint8 | Type of packet encapsulated in the VLAN tag. |
| VLAN Priority | uint8 | Priority value included in the VLAN tag. |
| Generic List Block Type | uint32 | Initiates a Generic List data block comprising Client Application data blocks conveying client application data. This value is always 31. |
| Generic List Block Length | uint32 | Number of bytes in the Generic List data block, including the list header and all encapsulated client application data blocks. |
| Client Application Data Blocks | uint32 | Client application data blocks describing a client application. See Full Host Client Application Data Block 5.0+, page 4-151 for a description of this data block. |
| String Block Type | uint32 | Initiates a string data block for the NetBIOS name. This value is set to 0 to indicate string data. |
| String Block Length | uint32 | Indicates the number of bytes in the NetBIOS name data block, including eight bytes for the string block type and length, plus the number of bytes in the NetBIOS name. |
| NetBIOS String Data | Variable | Contains the NetBIOS name of the host described in the host profile. |

IP Range Specification Data Block for 5.0 - 5.1.1.x

The IP Range Specification data block conveys a range of IP addresses. IP Range Specification data blocks are used in User Protocol, User Client Application, Address Specification, User Product, User Server, User Hosts, User Vulnerability, User Criticality, and User Attribute Value data blocks. The IP Range Specification data block has a block type of 61.

The following diagram shows the format of the IP Range Specification data block:



The following table describes the components of the IP Range Specification data block.

Table B-53 IP Range Specification Data Block Fields

| Field | Data Type | Description |
|-------------------------------------------|-----------|--------------------------------------------------------------------------------------------------------------------------------------------------------------------------------------------------------------------------|
| IP Range Specification Block Type | uint32 | Initiates a IP Range Specification data block. This value is always 61. |
| IP Range Specification Block Length | uint32 | Total number of bytes in the IP Range Specification data block, including eight bytes for the IP Range Specification block type and length fields, plus the number of bytes of IP range specification data that follows. |
| IP Range Specification Start | uint32 | The starting IP address for the IP address range. |
| IP Range Specification End | uint32 | The ending IP address for the IP address range. |

Access Control Policy Rule Reason Data Block

The eStreamer service uses the Access Control Rule Policy Rule Reason Data block to contain information about access control policy rule IDs. This data block has a block type of 21 in series 2.

The following diagram shows the structure of the Access Control Policy Rule ID metadata block.

| Byte | 0 | 1 | 2 | 3 | |
|-------------|-----------------------------------------------------|---------------------|-----------------------------------------------------------------------------------------------------------|------------------------------------|--|
| Bit | 0 1 2 3 4 5 6 7 | 8 9 1 1 1 1 1 1 1 5 | 1 1 1 1 1 2 2 2 2 2 6 7 8 9 0 1 2 3 | 2 2 2 2 2 2 3 3 4 5 6 7 8 9 0 1 | |
| | Access Control Policy Rule R | | Reason Data Block Type (21) | | |
| | Access Control Policy Rule Reason Data Block Length | | | ength | |
| Description | Reason | | String Bloc | k Type (0) | |
| | String Block Type (0), continued | | String Block Length | | |
| | String Block Length, continued | | Description | | |

The following table describes the fields in the Access Control Policy Rule ID metadata block.

Table B-54 Access Control Policy Rule Reason Data Block Fields

| Field | Data Type | Description |
|--------------------------------------------------------------|-----------|------------------------------------------------------------------------------------------------------------------------------------------------------------------------------------------------------------------------------|
| Access Control Policy Rule Reason Data Block Type | uint32 | Initiates an Access Control Policy Rule Reason data block. This value is always 21. |
| Access Control Policy Rule Reason Data Block Length | uint32 | Total number of bytes in the Access Control Policy Rule Reason data block, including eight bytes for the Access Control Policy Rule Reason data block type and length fields, plus the number of bytes of data that follows. |
| Reason | uint16 | The number of the reason for the rule that triggered the event. |
| String Block Type | uint32 | Initiates a String data block containing the description of the access control policy rule reason. This value is always 0. |
| String Block Length | uint32 | The number of bytes included in the name String data block, including eight bytes for the block type and header fields plus the number of bytes in the Description field. |
| Description | string | Description of the reason for the rule. |