# Configure Service VRF EVPN VxLAN on Catalyst 9000 Switches

## Contents

Introduction Prerequisites Requirements Components Used Configure Network Diagram Generic Route Leaking Route Leaking with Filtering Default Route Advertisement Only & Track of Default Route Default Route Advertisement Only with Redundant Borders Related Information

# Introduction

This document describes the route-leaking configuration for EVPN (Ethernet VPN) VXLAN (Virtual Extensible LAN) in different scenarios.

# Prerequisites

It is recommended that you are familiar with Unicast EVPN VxLAN feature, BGP.

## Requirements

This guide assumes BGP, NVE peers are already correct. If there are issues with basic EVPN VxLAN bring up (Unicast ping failure, BGP, NVE peers down, and so on) please reference BGP, EVPN, route/switch troubleshoot guides as necessary.

Note: Service VRF configuration examples are supported for IPv4 only.

## **Components Used**

The information in this document is based on these software and hardware versions:

- C9300
- C9400
- C9500
- C9600

The information in this document was created from the devices in a specific lab environment. All of the devices used in this document started with a cleared (default) configuration. If your network is

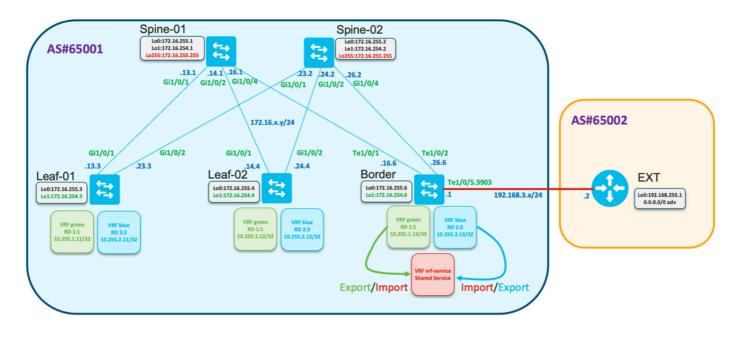
live, ensure that you understand the potential impact of any command.

**Note**: Consult the appropriate configuration guide for the commands that are used in order to enable these features on other Cisco platforms.

# Configure

The route-leaking feature is widely used in the case of building "Shared VRF" services or connection of Border nodes to the firewall. Usually, Border Leafs are the nodes where route-leaking is configured.

• The route-leaking between VRFs for EVPN/VXLAN on Cisco IOS® XE is not performed at the BGP level as usual. EVN (Easy Virtual Network) feature is used instead.



### **Network Diagram**

### **Generic Route Leaking**

In this example, route-leaking from VRF "green" and "blue" to VRF "vrf-service" planned be configured on the Border node.

Check the routing table for VRF "green" and "blue" on the Border:

Border#show ip route vrf green

<...snip...>

	10.0.0.0/8 is variably subnetted, 5 subnets, 2 masks
В	10.1.1.0/24 [200/0] via 172.16.254.3, 01:19:43, Vlan901
В	10.1.2.0/24 [200/0] via 172.16.254.3, 01:19:43, Vlan901
В	10.255.1.11/32 [200/0] via 172.16.254.3, 01:19:43, Vlan901
В	10.255.1.12/32 [200/0] via 172.16.254.4, 01:19:43, Vlan901
С	10.255.1.13/32 is directly connected, Loopback11

```
Border#show ip route vrf blue
```

<...snip...>

10.0.0.0/8 is variably subnetted, 5 subnets, 2 masksB10.2.1.0/24 [200/0] via 172.16.254.3, 01:20:28, Vlan902B10.2.2.0/24 [200/0] via 172.16.254.3, 01:20:28, Vlan902B10.255.2.11/32 [200/0] via 172.16.254.3, 01:20:28, Vlan902B10.255.2.12/32 [200/0] via 172.16.254.4, 01:20:28, Vlan902C10.255.2.13/32 is directly connected, Loopback12

Configuration to import all routes from the VRF "green" to VRF "vrf-service"

```
vrf definition vrf-service
rd 3:3
!
address-family ipv4
route-replicate from vrf green unicast all
route-target export 3:3
route-target import 3:3
exit-address-family
```

Border#show ip route vrf vrf-service

Verify routing table of the VRF "vrf-service" on the Border contains routes from VRF "green"

```
Routing Table: vrf-service
Codes: L - local, C - connected, S - static, R - RIP, M - mobile, B - BGP
      D - EIGRP, EX - EIGRP external, O - OSPF, IA - OSPF inter area
      N1 - OSPF NSSA external type 1, N2 - OSPF NSSA external type 2
      E1 - OSPF external type 1, E2 - OSPF external type 2, m - OMP
      n - NAT, Ni - NAT inside, No - NAT outside, Nd - NAT DIA
       i - IS-IS, su - IS-IS summary, L1 - IS-IS level-1, L2 - IS-IS level-2
      ia - IS-IS inter area, * - candidate default, U - per-user static route
      H - NHRP, G - NHRP registered, g - NHRP registration summary
       o - ODR, P - periodic downloaded static route, 1 - LISP
       a - application route
       + - replicated route, % - next hop override, p - overrides from PfR
       & - replicated local route overrides by connected
Gateway of last resort is not set
     10.0.0.0/8 is variably subnetted, 6 subnets, 2 masks
        10.1.1.0/24 [200/0] via 172.16.254.3, 00:00:42, Vlan901
в
```

B + 10.1.1.0/24 [200/0] via 1/2.10.254.3, 00:00:42, vian501
B + 10.1.1.11/32 [200/0] via 172.16.254.3, 00:00:28, Vlan901
B + 10.255.1.11/32 [200/0] via 172.16.254.3, 01:32:49, Vlan901
C + 10.255.1.12/32 [200/0] via 172.16.254.4, 01:32:49, Vlan901
C + 10.255.1.13/32 is directly connected, Loopback11
C 10.255.3.13/32 is directly connected, Loopback13

**Observe** that routes from VRF "green" are replicated to the VRF "vrf-service" and marked in the routing table with "+".

### **Route Leaking with Filtering**

Route replication can be done with filtering. Route-maps are used for this purpose.

Replicate only prefix 10.255.2.12 from VRF "blue" to VRF "vrf-service".

ip prefix-list PL-BLUE-2-VRF-SERVICE permit 10.255.2.12/32
!
route-map RM-BLUE-2-VRF-SERVICE permit 10
match ip adderess prefix-list PL-BLUE-2-VRF-SERVICE

#### Configure the replication with filter

vrf definition vrf-service
rd 3:3
!
address-family ipv4
 route-replicate from vrf green unicast all
 route-replicate from vrf blue unicast all route-map RM-BLUE-2-VRF-SERVICE
route-target export 3:3
route-target import 3:3
exit-address-family

Observe the routing table for VRF "vrf-service" contains the prefix 10.255.2.12/32 originating in the VRF "blue":

#### Border#show ip route vrf VRF-SERVICE

<...snip...>

10.0.0.0/8 is variably subnetted, 7 subnets, 2 masks 10.1.1.0/24 [200/0] via 172.16.254.3, 00:09:38, Vlan901 В + 10.1.1.11/32 [200/0] via 172.16.254.3, 00:09:24, Vlan901 В В 10.255.1.11/32 [200/0] via 172.16.254.3, 01:41:45, Vlan901 В 10.255.1.12/32 [200/0] via 172.16.254.4, 01:41:45, Vlan901 + 10.255.1.13/32 is directly connected, Loopback11 С + 10.255.2.12/32 [200/0] via 172.16.254.4, 01:41:45, Vlan902 <-в + С 10.255.3.13/32 is directly connected, Loopback13

## **Default Route Advertisement Only & Track of Default Route**

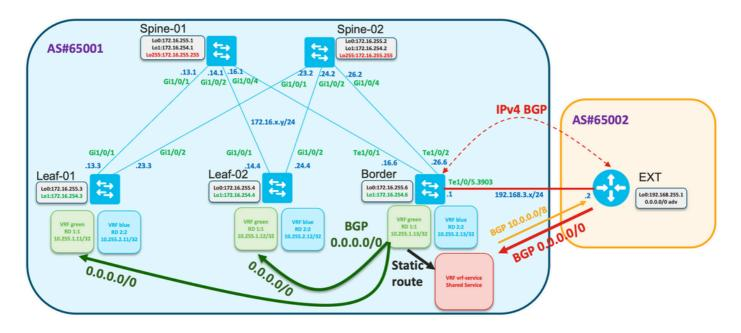
Connectivity between hosts connected to Leafs with an external network is built over the Border.

- Usually, Border receives default route only or default route plus summary routes.
- To optimize of the routing table on Leafs, it is possible to advertise only the default route from the Border.

The default route is received in VRF "vrf-service"/"Shared service".

- This route could be replicated into VRF "green" but replicated route cannot be re-advertised. It is required to configure the default route advertisement in BGP for VRF "green".
- The static route with track object can be configured to avoid a blackhole situation when the default route in VRF "green" is advertised, but the default route in VRF "vrf-serrvice" is not present.

Review the topology



Verify the default route is received on the Border Node:

```
Border#show ip route vrf vrf-service 0.0.0.0
Routing Table: red
Routing entry for 0.0.0/0, supernet
 Known via "bgp 65001", distance 20, metric 0, candidate default path
 Tag 65002, type external
 Last update from 192.168.3.2 00:13:32 ago
 Routing Descriptor Blocks:
  * 192.168.3.2, from 192.168.3.2, 00:13:32 ago
     opaque_ptr 0x7FA2A139FE50
     Route metric is 0, traffic share count is 1
     AS Hops 1
     Route tag 65002
     MPLS label: none
Border#show ip cef vrf vrf-service 0.0.0.0/0
0.0.0/0
nexthop 192.168.3.2 TenGigabitEthernet1/0/5.3903
```

Track 1 checks reachability of the default route in the VRF "vrf-service".

track 1 ip route 0.0.0.0 0.0.0.0 reachability
ip vrf vrf-service

Verify the default route is present in the VRF "vrf-service" and the track object is "Up".

```
Border#show track 1

Track 1

IP route 0.0.0.0 0.0.0.0 reachability

Reachability is Up (BGP)

2 changes, last change 00:23:12

VPN Routing/Forwarding table "vrf-service"

First-hop interface is TenGigabitEthernet1/0/5.3903

Tracked by:

Static IP Routing 0
```

Configure the default route in the VRF "green" with track option

! ip route vrf green 0.0.0.0 0.0.0.0 TenGigabitEthernet1/0/5.3903 192.168.3.2 track 1 !

#### Border#show ip route vrf green 0.0.0.0

```
Routing Table: green
Routing entry for 0.0.0.0/0, supernet
Known via "static", distance 1, metric 0, candidate default path
Redistributing via bgp 65001
Advertised by bgp 65001
Routing Descriptor Blocks:
* 192.168.3.2, via TenGigabitEthernet1/0/5.3903
Route metric is 0, traffic share count is 1
```

Default route advertisement is configured under BGP process for the VRF "green"

```
router bgp 65001
!
<...snip...>
!
address-family ipv4 vrf green
advertise l2vpn evpn
redistribute static
redistribute connected
default-information originate
exit-address-family
!
```

<....snip...>

Verify default route is advertised to L2VPN EVPN AF like route-type 5 and propagated over the fabric

```
Border#show bgp l2vpn evpn rd 1:1 route-type 5 0 0.0.0 0
BGP routing table entry for [5][1:1][0][0.0.0.0]/17, version 622
Paths: (1 available, best #1, table EVPN-BGP-Table)
Advertised to update-groups:
    2
Refresh Epoch 1
Local, imported path from base
    192.168.3.2 (via vrf red) from 0.0.0.0 (172.16.255.6)
    Origin incomplete, metric 0, localpref 100, weight 32768, valid, external, best
    EVPN ESI: 000000000000000, Gateway Address: 0.0.0.0, local vtep: 172.16.254.6, VNI
Label 50901, MPLS VPN Label 27
    Extended Community: RT:1:1 ENCAP:8 Router MAC:0C75.BD67.EF48
    rx pathid: 0, tx pathid: 0x0
    Updated on Jul 8 2022 10:41:40 UTC
```

#### Check EVPN, routing, cef information on Leaf-01

```
Leaf-01#show bgp 12vpn evpn rd 1:1 route-type 5 0 0.0.0 0
BGP routing table entry for [5][1:1][0][0][0.0.0.0]/17, version 595
Paths: (2 available, best #2, table EVPN-BGP-Table)
Not advertised to any peer
Refresh Epoch 7
Local
    172.16.254.6 (metric 3) (via default) from 172.16.255.2 (172.16.255.2)
    Origin incomplete, metric 0, localpref 100, valid, internal
    EVPN ESI: 0000000000000000, Gateway Address: 0.0.0.0, VNI Label 50901, MPLS VPN Label
```

```
Extended Community: RT:1:1 ENCAP:8 Router MAC:0C75.BD67.EF48
      Originator: 172.16.255.6, Cluster list: 172.16.255.2
      rx pathid: 0, tx pathid: 0
      Updated on Jul 8 2022 10:41:40 UTC
 Refresh Epoch 7
 Local
    172.16.254.6 (metric 3) (via default) from 172.16.255.1 (172.16.255.1)
      Origin incomplete, metric 0, localpref 100, valid, internal, best
      EVPN ESI: 0000000000000000000, Gateway Address: 0.0.0.0, VNI Label 50901, MPLS VPN Label
0
      Extended Community: RT:1:1 ENCAP:8 Router MAC:0C75.BD67.EF48
      Originator: 172.16.255.6, Cluster list: 172.16.255.1
      rx pathid: 0, tx pathid: 0x0
      Updated on Jul 8 2022 10:41:40 UTC
Leaf-01#show ip route vrf green 0.0.0.0
Routing Table: green
Routing entry for 0.0.0.0/0, supernet
 Known via "bgp 65001", distance 200, metric 0, candidate default path, type internal
 Last update from 172.16.254.6 on Vlan901, 02:07:17 ago
 Routing Descriptor Blocks:
  * 172.16.254.6 (default), from 172.16.255.1, 02:07:17 ago, via Vlan901
```

```
opaque_ptr 0x7FC3606F4D80
Route metri c is 0, traffic share count is 1
AS Hops 0
MPLS label: none
```

```
Leaf-01#show ip cef vrf green 0.0.0.0/0
0.0.0.0/0
```

```
nexthop 172.16.254.6 Vlan901
```

The reverse route from the Fabric to the External network is originated from BGP like a summary route

```
!
ip route vrf vrf-service 10.0.0.0 255.0.0.0 Null0
!
router bgp 65001
<...snip...>
!
address-family ipv4 vrf vrf-service
  advertise 12vpn evpn
  aggregate-address 10.0.0.0 255.0.0.0 summary-only
  redistribute static
  redistribute static
  redistribute connected
  neighbor 192.168.3.2 remote-as 65002
  neighbor 192.168.3.2 activate
  exit-address-family
!
```

```
<....snip...>
```

Check the routing table on the Leaf-01 in the VRF "green" and ping remote IP address 192.168.255.1

```
Leaf-01#show ip route vrf green 192.168.255.1
Routing Table: green
```

```
% Network not in table
```

```
Leaf-01#show ip route vrf green 0.0.0.0
```

```
Routing Table: green
Routing entry for 0.0.0.0/0, supernet
 Known via "bgp 65001", distance 200, metric 0, candidate default path, type internal
 Last update from 172.16.254.6 on Vlan901, 05:15:19 ago
 Routing Descriptor Blocks:
  * 172.16.254.6 (default), from 172.16.255.1, 05:15:19 ago, via Vlan901
      opaque_ptr 0x7FC3606F4D80
      Route metric is 0, traffic share count is 1
     AS Hops 0
     MPLS label: none
Leaf-01#show ip cef vrf green 0.0.0.0/0
0.0.0/0
 nexthop 172.16.254.6 Vlan901
Leaf-01#ping vrf green 192.168.3.2 source 10.255.1.11
Type escape sequence to abort.
Sending 5, 100-byte ICMP Echos to 192.168.3.2, timeout is 2 seconds:
Packet sent with a source address of 10.255.1.11
1111
Success rate is 100 percent (5/5), round-trip min/avg/max = 1/1/1 ms
If the default route is lost on the Border in the VRF "vrf-service" the track object goes down, the
static route in the VRF "green" is removed from the RIB, and the default route advertised in the
BGP is removed
### Border ###
Border#show ip route vrf vrf-service 0.0.0.0
Routing Table: vrf-service
% Network not in table
Border#show track 1
Track 1
  IP route 0.0.0.0 0.0.0.0 reachability
 Reachability is Down (no ip route)
                                        <-- Track object is down
    3 changes, last change 00:03:15
  VPN Routing/Forwarding table "vrf-service"
  First-hop interface is unknown
 Tracked by:
    Static IP Routing 0
Border#show ip route vrf green 0.0.0.0
Routing Table: green
% Network not in table
Border#show bgp 12vpn evpn rd 1:1 route-type 5 0 0.0.0.0 0
% Network not in table
### Leaf ###
Leaf-01#show ip route vrf green 0.0.0.0
```

Routing Table: green % Network not in table The default route from the VRF "green" to the VRF "vrf-service" must be filtered

vrf definition vrf-service rd 3:3 ! address-family ipv4

```
route-replicate from vrf green unicast all route-map RM-GREEN-2-VRF-SERVICE
route-target export 3:3
route-target import 3:3
exit-address-family

ip prefix-list PL-DEFAULT seq 5 permit 0.0.0.0/0
!
route-map RM-GREEN-2-VRF-SERVICE deny 10
match ip address prefix-list PL-DEFAULT
!
route-map RM-GREEN-2-VRF-SERVICE permit 20
```

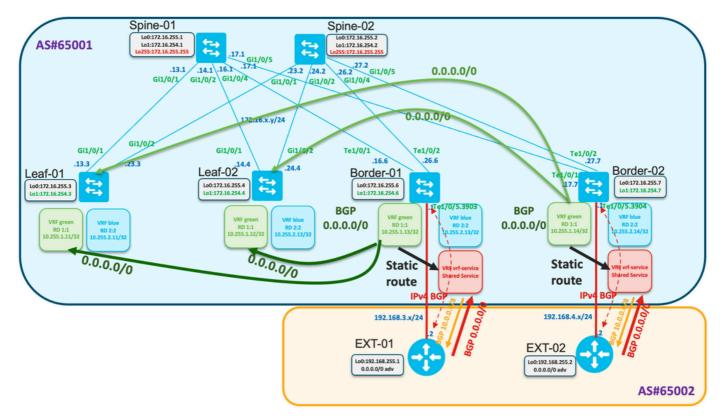
**Caution**: Because of the delay between lost the default route and the track object goes down, the static default route is replicated from VRF "green" to the VRF "vrf-service" and keep the track object up. As a result, the default route is advertised to the Fabric and blackhole the traffic.

## **Default Route Advertisement Only with Redundant Borders**

This section provided an example case where redundant borders are used.

**Note**: In this example we used BGP additional-path feature. Another option is to use different RD on the Border-01 and Border-02 could be used for advertising BOTH default routes from both Borders to the Leafs.

Review the topology



Both Border-01 and Border-02 receives default route from EXT-01 and EXT-02 respectively.

From Border-01

#### Border-01#show ip route vrf vrf-service 0.0.0.0

```
Routing Table: vrf-service
Routing entry for 0.0.0.0/0, supernet
Known via "bgp 65001", distance 20, metric 0, candidate default path
Tag 65002, type external
Last update from 192.168.3.2 00:00:06 ago
Routing Descriptor Blocks:
* 192.168.3.2, from 192.168.3.2, 00:00:06 ago
opaque_ptr 0x7F68E5AC02A0
Route metric is 0, traffic share count is 1
AS Hops 1
Route tag 65002
MPLS label: none
```

```
Border-01#show ip cef vrf vrf-service 0.0.0.0/0
0.0.0.0/0
nexthop 192.168.3.2 TenGigabitEthernet1/0/5.3903
From Border-02
```

```
Border-02#show ip route vrf vrf-service 0.0.0.0
```

```
Routing Table: vrf-service
Routing entry for 0.0.0.0/0, supernet
Known via "bgp 65001", distance 20, metric 0, candidate default path
Tag 65002, type external
Last update from 192.168.4.2 01:22:08 ago
Routing Descriptor Blocks:
* 192.168.4.2, from 192.168.4.2, 01:22:08 ago
opaque_ptr 0x7FE529FF3D48
Route metric is 0, traffic share count is 1
AS Hops 1
Route tag 65002
MPLS label: none
Border-02#show ip cef vrf vrf-service 0.0.0.0/0
```

```
0.0.0.0/0
```

```
nexthop 192.168.4.2 TenGigabitEthernet1/0/5.3904
```

The same approach is used in dual Border configuration like in previous example - static default route with tracking.

**Configure** Border-01/02 track, static route for the default in vrf "green", bgp config for advertisement.

```
track 1 ip route 0.0.0.0 0.0.0.0 reachability
  ip vrf vrf-service
!
ip route vrf green 0.0.0.0 0.0.0.0 TenGigabitEthernet1/0/5.3903 192.168.3.2 track 1
!
router bgp 65001
!
<...snip...>
!
address-family ipv4 vrf green
  advertise 12vpn evpn
  redistribute static
  redistribute static
  redistribute connected
  default-information originate
```

```
exit-address-family
```

```
<....snip...>
```

#### Verify on Spines that default routes from both Borders are received

Spine-01#show bgp 12vpn evpn BGP table version is 25, local router ID is 172.16.255.1 Status codes: s suppressed, d damped, h history, \* valid, > best, i - internal, r RIB-failure, S Stale, m multipath, b backup-path, f RT-Filter, x best-external, a additional-path, c RIB-compressed, t secondary path, L long-lived-stale, Origin codes: i - IGP, e - EGP, ? - incomplete RPKI validation codes: V valid, I invalid, N Not found Network Next Hop Metric LocPrf Weight Path Route Distinguisher: 1:1 \* ia [5][1:1][0][0][0.0.0.0]/17 172.16.254.7 U? U100 0? 0100 0? 0 100 0 ? 172.16.254.6 172.16.254.6 0 \*>i \* i <....> Spine-02#show bgp 12vpn evpn BGP table version is 75, local router ID is 172.16.255.2 Status codes: s suppressed, d damped, h history, \* valid, > best, i - internal, r RIB-failure, S Stale, m multipath, b backup-path, f RT-Filter, x best-external, a additional-path, c RIB-compressed, t secondary path, L long-lived-stale, Origin codes: i - IGP, e - EGP, ? - incomplete RPKI validation codes: V valid, I invalid, N Not found Next Hop Network Metric LocPrf Weight Path Route Distinguisher: 1:1 \* i [5][1:1][0][0][0.0.0.0]/17 0 ? 0 100 172.16.254.6 0 100 \* ia 172.16.254.7 0 ? \*>i 172.16.254.6 0 100 0 ? <....>

Configure on Spines to propagate BOTH default routes BGP additional-path

```
router bgp 65001
!
<...snip...>
!
address-family l2vpn evpn
bgp additional-paths select all best 2
bgp additional-paths send receive
<...snip...>
neighbor 172.16.255.3 advertise additional-paths best 2
<...snip...>
neighbor 172.16.255.4 advertise additional-paths best 2
!
<...snip...>
```

# Observe this configuration changes the default best-only propagation and instead advertises BOTH routes

```
r RIB-failure, S Stale, m multipath, b backup-path, f RT-Filter,
             x best-external, a additional-path, c RIB-compressed,
             t secondary path, L long-lived-stale,
Origin codes: i - IGP, e - EGP, ? - incomplete
RPKI validation codes: V valid, I invalid, N Not found
    Network
                     Next Hop
                                        Metric LocPrf Weight Path
Route Distinguisher: 1:1
*>i [5][1:1][0][0][0.0.0.0]/17
                     172.16.254.6
                                             0
                                                   100
                                                           0 ? <-- best path
* ia [5][1:1][0][0][0.0.0.0]/17
                     172.16.254.7
                                             0 100
                                                           0 ? <-- addtional path (note the a
flag indicating this)
<....snip...>
Observe on the Leaf we see 4 BGP default routes
Leaf-01#sh bgp 12vpn evpn
BGP table version is 63, local router ID is 172.16.255.3
Status codes: s suppressed, d damped, h history, * valid, > best, i - internal,
             r RIB-failure, S Stale, m multipath, b backup-path, f RT-Filter,
             x best-external, a additional-path, c RIB-compressed,
             t secondary path, L long-lived-stale,
Origin codes: i - IGP, e - EGP, ? - incomplete
RPKI validation codes: V valid, I invalid, N Not found
    Network
                     Next Hop
                                         Metric LocPrf Weight Path
Route Distinguisher: 1:1 (default for vrf green)
* i [5][1:1][0][0][0.0.0]/17
                     172.16.254.7
                                                   100
                                                            0 ?
                                              0
* ia
                      172.16.254.7
                                                             0 2
                                               0
                                                    100
*>i
                      172.16.254.6
                                               0
                                                    100
                                                             0 ?
 * i
                      172.16.254.6
                                               0
                                                    100
                                                             0 ?
<....>
Leaf-01#sh bgp 12vpn evpn route-type 5 0 0.0.0.0 0
BGP routing table entry for [5][1:1][0][0][0.0.0.0]/17, version 64
Paths: (4 available, best #3, table EVPN-BGP-Table)
 Not advertised to any peer
 Refresh Epoch 4
 Local
   172.16.254.7 (metric 3) (via default) from 172.16.255.2 (172.16.255.2)
     Origin incomplete, metric 0, localpref 100, valid, internal
     EVPN ESI: 0000000000000000000, Gateway Address: 0.0.0.0, VNI Label 50901, MPLS VPN Label
0
     Extended Community: RT:1:1 ENCAP:8 Router MAC:0C75.BD68.E548
     Originator: 172.16.255.7, Cluster list: 172.16.255.2
     rx pathid: 0x1, tx pathid: 0
     Updated on Aug 24 2022 16:52:56 UTC
 Refresh Epoch 1
 Local
    172.16.254.7 (metric 3) (via default) from 172.16.255.1 (172.16.255.1)
     Origin incomplete, metric 0, localpref 100, valid, internal
     EVPN ESI: 0000000000000000000, Gateway Address: 0.0.0.0, VNI Label 50901, MPLS VPN Label
0
     Extended Community: RT:1:1 ENCAP:8 Router MAC:0C75.BD68.E548
     Originator: 172.16.255.7, Cluster list: 172.16.255.1
     rx pathid: 0x1, tx pathid: 0
     Updated on Aug 24 2022 16:49:48 UTC
 Refresh Epoch 1
 Local
    172.16.254.6 (metric 3) (via default) from 172.16.255.1 (172.16.255.1)
     Origin incomplete, metric 0, localpref 100, valid, internal, best
```

```
EVPN ESI: 0000000000000000000, Gateway Address: 0.0.0.0, VNI Label 50901, MPLS VPN Label
0
     Extended Community: RT:1:1 ENCAP:8 Router MAC:0C75.BD67.EF48
      Originator: 172.16.255.6, Cluster list: 172.16.255.1
     rx pathid: 0x0, tx pathid: 0x0
      Updated on Aug 24 2022 16:49:48 UTC
 Refresh Epoch 4
 Local
    172.16.254.6 (metric 3) (via default) from 172.16.255.2 (172.16.255.2)
      Origin incomplete, metric 0, localpref 100, valid, internal
      EVPN ESI: 0000000000000000000, Gateway Address: 0.0.0.0, VNI Label 50901, MPLS VPN Label
0
      Extended Community: RT:1:1 ENCAP:8 Router MAC:0C75.BD67.EF48
      Originator: 172.16.255.6, Cluster list: 172.16.255.2
      rx pathid: 0x0, tx pathid: 0
      Updated on Aug 24 2022 16:52:56 UTC
```

#### Configuration on the Leaf is shown here

```
router bgp 65001
!
<...snip...>
!
address-family l2vpn evpn
bgp additional-paths receive
<...snip...>
!
address-family ipv4 vrf green
import path selection all
maximum-paths ibgp 2
<...snip...>
```

#### Verify on the Leaf routing table we see two routes to both Borders

Observe what happens in case of lost of the default route from Border-01.

```
Border-01#show ip route vrf vrf-service 0.0.0.0
```

Routing Table: vrf-service % Network not in table Track goes down

Border-01#**show track 1** Track 1 IP route 0.0.0.0 0.0.0 reachability
Reachability is Down (no ip route)
 5 changes, last change 00:00:56
VPN Routing/Forwarding table "vrf-service"
First-hop interface is unknown
Tracked by:
 Static IP Routing 0

On the Spines we see route only from Border-02

```
Spine-01#show bgp 12vpn evpn
BGP table version is 27, local router ID is 172.16.255.1
Status codes: s suppressed, d damped, h history, * valid, > best, i - internal,
             r RIB-failure, S Stale, m multipath, b backup-path, f RT-Filter,
             x best-external, a additional-path, c RIB-compressed,
             t secondary path, L long-lived-stale,
Origin codes: i - IGP, e - EGP, ? - incomplete
RPKI validation codes: V valid, I invalid, N Not found
                    Next Hop
                                       Metric LocPrf Weight Path
    Network
Route Distinguisher: 1:1
 * i [5][1:1][0][0][0.0.0.0]/17
                    172.16.254.7
                                             0
                                                 100
                                                          0 ?
*>i
                                              0 100
                      172.16.254.7
                                                          0 ?
<....>
```

```
On the Leaf we see route only from Border-02
```

Leaf-01#show bgp 12vpn evpn BGP table version is 68, local router ID is 172.16.255.3 Status codes: s suppressed, d damped, h history, \* valid, > best, i - internal, r RIB-failure, S Stale, m multipath, b backup-path, f RT-Filter, x best-external, a additional-path, c RIB-compressed, t secondary path, L long-lived-stale, Origin codes: i - IGP, e - EGP, ? - incomplete RPKI validation codes: V valid, I invalid, N Not found Network Next Hop Metric LocPrf Weight Path Route Distinguisher: 1:1 (default for vrf green) \*>i [5][1:1][0][0][0.0.0]/17 172.16.254.7 0 100 0 ? \* i 0 100 172.16.254.7 0 ? <....> Leaf-01#sh bgp 12vpn evpn route-type 5 0 0.0.0.0 0 BGP routing table entry for [5][1:1][0][0][0.0.0.0]/17, version 68 Paths: (2 available, best #1, table EVPN-BGP-Table) Not advertised to any peer Refresh Epoch 1 Local 172.16.254.7 (metric 3) (via default) from 172.16.255.1 (172.16.255.1) Origin incomplete, metric 0, localpref 100, valid, internal, best EVPN ESI: 0000000000000000000, Gateway Address: 0.0.0.0, VNI Label 50901, MPLS VPN Label 0 Extended Community: RT:1:1 ENCAP:8 Router MAC:0C75.BD68.E548 Originator: 172.16.255.7, Cluster list: 172.16.255.1 rx pathid: 0x0, tx pathid: 0x0 Updated on Aug 24 2022 17:17:31 UTC Refresh Epoch 4 Local 172.16.254.7 (metric 3) (via default) from 172.16.255.2 (172.16.255.2) Origin incomplete, metric 0, localpref 100, valid, internal

```
EVPN ESI: 00000000000000000000, Gateway Address: 0.0.0.0, VNI Label 50901, MPLS VPN Label
0
Extended Community: RT:1:1 ENCAP:8 Router MAC:0C75.BD68.E548
```

Originator: 172.16.255.7, Cluster list: 172.16.255.2 rx pathid: 0x0, tx pathid: 0 Updated on Aug 24 2022 17:17:31 UTC

Only one route is present in the routing table and in CEF on the Leaf-01

Leaf-01#show ip route vrf green

```
Routing Table: green
<...snip...>
```

Gateway of last resort is 172.16.254.7 to network 0.0.0.0

B\* 0.0.0.0/0 [200/0] via 172.16.254.7, 00:04:02, Vlan901
<...snip...>

Leaf-01#show ip cef vrf green 0.0.0.0/0

0.0.0/0

#### nexthop 172.16.254.7 Vlan901

# **Related Information**

- Technical Support & Documentation Cisco Systems
- BGP EVPN VXLAN Configuration Guide, Cisco IOS XE Amsterdam 17.3.x (Catalyst 9500 Switches)
- Feature History for BGP EVPN VXLAN