

Understanding Legacy Data Structures

This appendix contains information about data structures supported by eStreamer at previous versions of Firepower System products.

If your client uses event stream requests with bits set to request data in older version formats, you can use the information in this appendix to identify the data structures of the data messages you receive.

Note that prior to version 5.0, separate detection engines were assigned IDs. For version 5.0, devices are assigned IDs. Based on the version, data structures reflect this.

Note

I

This appendix describes only data structures from version 4.9 or later of the Firepower System. If you require documentation for structures from earlier data structure versions, contact Cisco Customer Support.

See the following sections for more information:

- Legacy Intrusion Data Structures, page B-1
- Legacy Malware Event Data Structures, page B-55
- Legacy Discovery Data Structures, page B-108
- Legacy Connection Data Structures, page B-145
- Legacy File Event Data Structures, page B-259
- Legacy Correlation Event Data Structures, page B-300
- Legacy Host Data Structures, page B-315

Legacy Intrusion Data Structures

- Intrusion Event (IPv4) Record 5.0.x 5.1, page B-2
- Intrusion Event (IPv6) Record 5.0.x 5.1, page B-6
- Intrusion Event Record 5.2.x, page B-12
- Intrusion Event Record 5.3, page B-17
- Intrusion Event Record 5.1.1.x, page B-23
- Intrusion Event Record 5.3.1, page B-29
- Intrusion Event Record 5.4.x, page B-36
- Intrusion Event Record 6.x, page B-44

I


• Intrusion Impact Alert Data, page B-53

Intrusion Event (IPv4) Record 5.0.x - 5.1

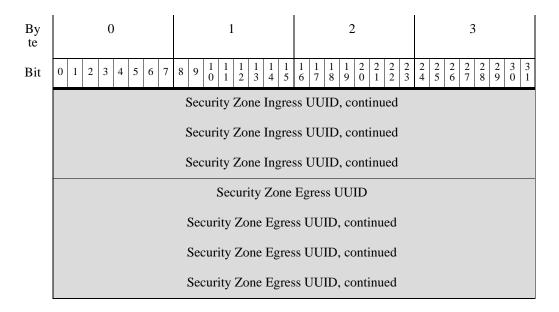
The fields in the intrusion event (IPv4) record are shaded in the following graphic. The record type is 207.

You request intrusion event records by setting the intrusion event flag or the extended requests flag in the request message. See Request Flags, page 2-11 and Submitting Extended Requests, page 2-4.

For version 5.0.x - 5.1 intrusion events, the event ID, the managed device ID, and the event second form a unique identifier.



By te	0	1	2	3	
Bit	0 1 2 3 4 5 6 7	$\begin{array}{c ccccccccccccccccccccccccccccccccccc$	$\begin{array}{cccccccccccccccccccccccccccccccccccc$	$\begin{array}{cccccccccccccccccccccccccccccccccccc$	
	IP Protocol ID	Impact Flags	Impact	Blocked	
		MPLS	Label		
	VLA	N ID	Pa	ıd	
		Policy	UUID		
		Policy UUID), continued		
		Policy UUID), continued		
		Policy UUID), continued		
		User	: ID		
		Web Appl	ication ID		
		Client App	lication ID		
	Application Protocol ID				
	Access Control Rule ID				
	Access Control Policy UUID				
	Access Control Policy UUID, continued				
	Access Control Policy UUID, continued				
	Access Control Policy UUID, continued				
		Interface Ing	gress UUID		
		Interface Ingress	UUID, continued		
		Interface Ingress	UUID, continued		
		Interface Ingress	UUID, continued		
	Interface Egress UUID				
		Interface Egress U	JUID, continued		
	Interface Egress UUID, continued				
		Interface Egress U	JUID, continued		
		Security Zone	Ingress UUID		



The following table describes each intrusion event record data field.

 Table B-1
 Intrusion Event (IPv4) Record Fields

Field	Data Type	Description	
You can obtain the managed device nam		Contains the identification number of the detecting managed device. You can obtain the managed device name by requesting Version 3 or 4 metadata. See Managed Device Record Metadata, page 3-34 for more information.	
Event ID	uint32	Event identification number.	
Event Second	uint32	UNIX timestamp (seconds since 01/01/1970) of the event's detection.	
Event Microsecond	uint32	Microsecond (one millionth of a second) increment of the timestamp of the event's detection.	
Rule ID (Signature ID)	uint32	Rule identification number that corresponds with the event.	
Generator ID	uint32	Identification number of the Firepower System preprocessor that generated the event.	
Rule Revision	uint32	Rule revision number.	
Classification ID	uint32	Identification number of the event classification message.	
Priority ID	uint32	Identification number of the priority associated with the event.	
Source IPv4 Address	uint8[4]	Source IPv4 address used in the event, in address octets.	
Destination IPv4 Address	uint8[4]	Destination IPv4 address used in the event, in address octets.	
Source Port	uint16	The source port number if the event protocol type is TCP or UDP.	
Destination Port	uint16	The destination port number if the event protocol type is TCP or UDP.	

Field	d Data Type Description			
IP Protocol	uint8	IANA-specified protocol number. For example:		
Number		• 0 — IP		
		• 1 — ICMP		
		• 6 — TCP		
		• 17 — UDP		
Impact Flags	bits[8]	Impact flag value of the event. The low-order eight bits indicate the impact level. Values are:		
		• 0x01 (bit 0) — Source or destination host is in a network monitored by the system.		
		• 0x02 (bit 1) — Source or destination host exists in the network map.		
		• 0x04 (bit 2) — Source or destination host is running a server on the port in the event (if TCP or UDP) or uses the IP protocol.		
		• 0x08 (bit 3) — There is a vulnerability mapped to the operating system of the source or destination host in the event.		
		• 0x10 (bit 4) — There is a vulnerability mapped to the server detected in the event.		
		• 0x20 (bit 5) — The event caused the managed device to drop the session (used only when the device is running in inline, switched or routed deployment). Corresponds to blocked status in the Firepower System web interface.		
		 0x40 (bit 6) — The rule that generated this event contains rule metadata setting the impact flag to red. The source or destination host is potentially compromised by a virus, trojan, or other piece of malicious software. 		
		• 0x80 (bit 7) — There is a vulnerability mapped to the client detected in the event.		
		The following impact level values map to specific priorities on the Defense Center. An x indicates the value can be 0 or 1:		
		• (0, unknown): 00x00000		
		• red (1, vulnerable): xxxx1xxx, xxx1xxxx, x1xxxxxx, 1xxxxxx		
		• orange (2, potentially vulnerable): 00x00111		
		• yellow (3, currently not vulnerable): 00x00011		
		• blue (4, unknown target): 00x00001		

Table B-1 Intrusion Event (IPv4) Record Fields (continued)

Field	Description		
Impact	uint8	Impact flag value of the event. Values are:	
		• 1 — Red (vulnerable)	
		• 2 — Orange (potentially vulnerable)	
		• 3 — Yellow (currently not vulnerable)	
		• 4 — Blue (unknown target)	
		• 5 — (unknown impact)	
Blocked	uint8	Value indicating whether the event was blocked.	
		• 0 — Not blocked	
		• 1 — Blocked	
		• 2 — Would be blocked (but not permitted by configuration)	
MPLS Label	uint32	MPLS label.	
VLAN ID	uint16	Indicates the ID of the VLAN where the packet originated.	
Pad	uint16	Reserved for future use.	
Policy UUID	uint8[16]	A policy ID number that acts as a unique identifier for the intrusion policy.	
User ID	uint32	The internal identification number for the user, if applicable.	
Web Application ID	uint32	The internal identification number for the web application, if applicable.	
Client Application ID	uint32	The internal identification number for the client application, if applicable.	
Application Protocol ID	uint32	The internal identification number for the application protocol, if applicable.	
Access Control Rule ID	uint32	A rule ID number that acts as a unique identifier for the access control rule.	
Access Control Policy UUID	uint8[16]	A policy ID number that acts as a unique identifier for the access control policy.	
Ingress Interface UUID	uint8[16]	An interface ID number that acts as a unique identifier for the ingress interface.	
Egress Interface UUID	uint8[16]	An interface ID number that acts as a unique identifier for the egress interface.	
Ingress Security Zone UUID	uint8[16]	A zone ID number that acts as a unique identifier for the ingress security zone.	
Egress Security Zone UUID	uint8[16]	A zone ID number that acts as a unique identifier for the egress security zone.	

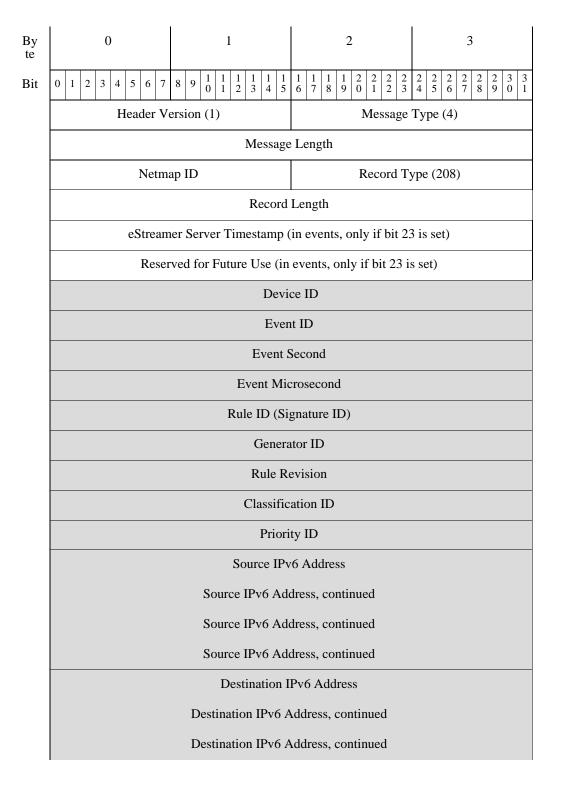
 Table B-1
 Intrusion Event (IPv4) Record Fields (continued)

Intrusion Event (IPv6) Record 5.0.x - 5.1

The fields in the intrusion event (IPv6) record are shaded in the following graphic. The record type is 208.

You request intrusion event records by setting the intrusion event flag or the extended requests flag in the request message. See Request Flags, page 2-11 and Submitting Extended Requests, page 2-4.

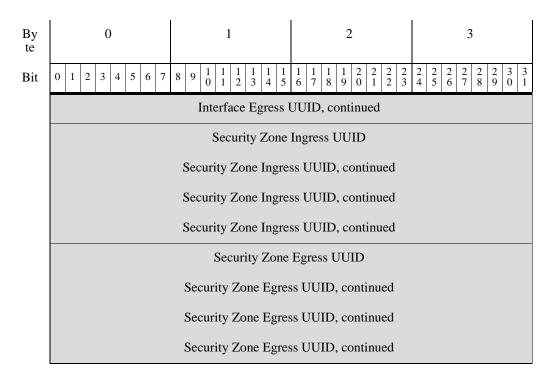
For version 5.0.x - 5.1 intrusion events, the event ID, the managed device ID, and the event second form a unique identifier.



1

By te	0	1	2	3	
Bit	0 1 2 3 4 5 6 7	$\begin{array}{c ccccccccccccccccccccccccccccccccccc$	$\begin{array}{cccccccccccccccccccccccccccccccccccc$	$\begin{array}{cccccccccccccccccccccccccccccccccccc$	
		Destination IPv6 A	ddress, continued		
	Source Port/	ПСМР Туре	Destination Po	rt/ICMP Code	
	IP Protocol ID	Impact Flags	Impact	Blocked	
		MPLS	Label		
	VLA	N ID	Ра	ıd	
		Policy	UUID		
		Policy UUII), continued		
		Policy UUII), continued		
		Policy UUII), continued		
		User	D		
		Web Appl	ication ID		
	Client Application ID				
	Application Protocol ID				
	Access Control Rule ID				
	Access Control Policy UUID				
		Access Control Polic	cy UUID, continued		
		Access Control Polic	cy UUID, continued		
		Access Control Polic	cy UUID, continued		
		Interface Ing			
		Interface Ingress	UUID, continued		
	Interface Ingress UUID, continued				
		Interface Ingress			
		Interface Eg			
		Interface Egress			
		Interface Egress	JUID, continued		

I



The following table describes each intrusion event record data field.

Table B-2 Intrusion Event (IPv6) Record Fields

Field	Data Type	Description
obtain the managed dev		Contains the identification number of the detecting device. You can obtain the managed device name by requesting Version 3 or 4 metadata. See Managed Device Record Metadata, page 3-34 for more information.
Event ID	uint32	Event identification number.
Event Second	uint32	UNIX timestamp (seconds since 01/01/1970) of the event's detection.
Event Microsecond	uint32	Microsecond (one millionth of a second) increment of the timestamp of the event's detection.
Rule ID (Signature ID)	uint32	Rule identification number that corresponds with the event.
Generator ID	uint32	Identification number of the Firepower System preprocessor that generated the event.
Rule Revision	uint32	Rule revision number.
Classification ID	uint32	Identification number of the event classification message.
Priority ID	uint32	Identification number of the priority associated with the event.
Source IPv6 Address	uint8[16]	Source IPv6 address used in the event, in address octets.
Destination IPv6 Address	uint8[16]	Destination IPv6 address used in the event, in address octets.

1

Field	Data Type	Description		
Source uint16 Port/ICMP Type		The source port number if the event protocol type is TCP or UDP. If the protocol type is ICMP, this indicates the ICMP type.		
Destination Port/ICMP Code	uint16	The destination port number if the event protocol type is TCP or UDP. If the protocol type is ICMP, this indicates the ICMP code.		
IP Protocol Number	uint8	 IANA-specified protocol number. For example: 0 — IP 1 — ICMP 6 — TCP 17 — UDP 		
Impact Flags	bits[8]	 Impact flag value of the event. The low-order eight bits indicate the impact level. Values are: 0x01 (bit 0) — Source or destination host is in a network monitored by the system. 0x02 (bit 1) — Source or destination host exists in the network map. 0x04 (bit 2) — Source or destination host is running a server on the port in the event (if TCP or UDP) or uses the IP protocol. 0x08 (bit 3) — There is a vulnerability mapped to the operating system of the source or destination host in the event. 0x10 (bit 4) — There is a vulnerability mapped to the server detected in the event. 0x20 (bit 5) — The event caused the managed device to drop the session (used only when the device is running in inline, switched or routed deployment). Corresponds to blocked status in the Firepower System web interface. 0x40 (bit 6) — The rule that generated this event contains rule metadata setting the impact flag to red. The source or destination host is potentially compromised by a virus, trojan, or other piece of malicious software. 0x80 (bit 7) — There is a vulnerability mapped to the client detected in the event. 		

Table B-2	Intrusion Event (IPv6) Record Fields (continued)

Field	Data Type	Description	
Impact	uint8	Impact flag value of the event. Values are:	
		• 1 — Red (vulnerable)	
		• 2 — Orange (potentially vulnerable)	
		• 3 — Yellow (currently not vulnerable)	
		• 4 — Blue (unknown target)	
		• 5 — (unknown impact)	
Blocked	uint8	Value indicating whether the event was blocked.	
		• 0 — Not blocked	
		• 1 — Blocked	
		• 2 — Would be blocked (but not permitted by configuration)	
MPLS Label	uint32	MPLS label. (Applies to 4.9+ events only.)	
VLAN ID	uint16	Indicates the ID of the VLAN where the packet originated. (Applies to 4.9+ events only.)	
Pad	uint16	Reserved for future use.	
Policy UUID	uint8[16]	A policy ID number that acts as a unique identifier for the intrusion policy.	
User ID	uint32	The internal identification number for the user, if applicable.	
Web Application ID	uint32	The internal identification number for the web application, if applicable.	
Client Application ID	uint32	The internal identification number for the client application, if applicable.	
Application Protocol ID	uint32	The internal identification number for the application protocol, if applicable.	
Access Control Rule ID	uint32	A rule ID number that acts as a unique identifier for the access control rule.	
Access Control Policy UUID	uint8[16]	A policy ID number that acts as a unique identifier for the access control policy.	
Ingress Interface UUID	uint8[16]	An interface ID number that acts as a unique identifier for the ingress interface.	
Egress Interface UUID	uint8[16]	An interface ID number that acts as a unique identifier for the egress interface.	
Ingress Security Zone UUID	uint8[16]	A zone ID number that acts as a unique identifier for the ingress security zone.	
Egress Security Zone UUID	uint8[16]	A zone ID number that acts as a unique identifier for the egress security zone.	

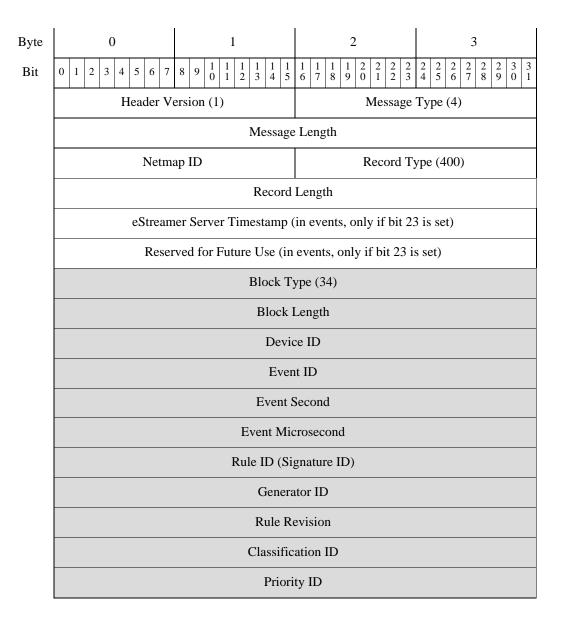
I

Intrusion Event Record 5.2.x

The fields in the intrusion event record are shaded in the following graphic. The record type is 400 and the block type is 34 in the series 2 set of data blocks.

You can request 5.2.x intrusion events from eStreamer only by extended request, for which you request event type code 12 and version code 5 in the Stream Request message (see Submitting Extended Requests, page 2-4 for information about submitting extended requests).

For version 5.2.x intrusion events, the event ID, the managed device ID, and the event second form a unique identifier. The connection second, connection instance, and connection counter together form a unique identifier for the connection event associated with the intrusion event.



Byte	0	1	2	3	
Bit	0 1 2 3 4 5 6 7	$8 \ 9 \ 1 \ 1 \ 1 \ 2 \ 3 \ 4 \ 5$	$\begin{array}{cccccccccccccccccccccccccccccccccccc$	$\begin{array}{cccccccccccccccccccccccccccccccccccc$	
	Source IP Address				
	Source IP Address, continued				
		Source IP Add			
		Source IP Add	ress, continued		
		Destination	IP Address		
		Destination IP Ac			
		Destination IP Ac			
		Destination IP Ac	laress, continued		
	Source Port of	г ІСМР Туре	Destination Por	t or ICMP Code	
	IP Protocol ID	Impact Flags	Impact	Blocked	
		MPLS	Label		
	VLA	N ID	Pa	ad	
	Policy UUID				
	Policy UUID, continued				
		Policy UUIE	D, continued		
	Policy UUID, continued				
		User			
		Web Appl			
		Client App			
		Application			
		Access Cont			
		Access Control	•		
		Access Control Polic			
		Access Control Polic			
		Access Control Polic			
		Interface Ing	gress UUID		

Byte	0	1	2	3
Bit	0 1 2 3 4 5 6 7	$\begin{array}{c ccccccccccccccccccccccccccccccccccc$	$\begin{array}{cccccccccccccccccccccccccccccccccccc$	$\begin{array}{cccccccccccccccccccccccccccccccccccc$
		Interface Ingress	UUID, continued	
		Interface Ingress	UUID, continued	
		Interface Ingress	UUID, continued	
		Interface Eg	gress UUID	
		Interface Egress U	UUID, continued	
		Interface Egress U	UUID, continued	
		Interface Egress U	UUID, continued	
	Security Zone Ingress UUID			
		Security Zone Ingres	ss UUID, continued	
	Security Zone Ingress UUID, continued			
	Security Zone Ingress UUID, continued			
		Security Zone	Egress UUID	
		Security Zone Egres	ss UUID, continued	
	Security Zone Egress UUID, continued			
		Security Zone Egres	ss UUID, continued	
		Connection	Timestamp	
	Connection	Instance ID	Connectio	n Counter
	Source (Country	Destinatio	n Country

The following table describes each intrusion event record data field.

Table B-3	Intrusion	Event Record 5	.2.x Fields

Field	Data Type	Description				
Block Type	unint32	Initiates an Intrusion Event data block. This value is always 34.				
Block Length	unint32	Total number of bytes in the Intrusion Event data block, including eight bytes for the Intrusion Event block type and length fields, plus the number of bytes of data that follows.				
Device ID	unit32	Contains the identification number of the detecting managed device. You can obtain the managed device name by requesting Version 3 or 4 metadata. See Managed Device Record Metadata, page 3-34 for more information.				

Field	Data Type	Description
Event ID	uint32	Event identification number.
Event Second	uint32	UNIX timestamp (seconds since 01/01/1970) of the event's detection.
Event Microsecond	uint32	Microsecond (one millionth of a second) increment of the timestamp of the event's detection.
Rule ID (Signature ID)	uint32	Rule identification number that corresponds with the event.
Generator ID	uint32	Identification number of the Firepower System preprocessor that generated the event.
Rule Revision	uint32	Rule revision number.
Classification ID	uint32	Identification number of the event classification message.
Priority ID	uint32	Identification number of the priority associated with the event.
Source IP Address	uint8[16]	Source IPv4 or IPv6 address used in the event.
Destination IP Address	uint8[16]	Destination IPv4 or IPv6 address used in the event.
Source Port or ICMP Type	uint16	The source port number if the event protocol type is TCP or UDP, or the ICMP type if the event is caused by ICMP traffic.
Destination Port or ICMP Code	uint16	The destination port number if the event protocol type is TCP or UDP, or the ICMP code if the event is caused by ICMP traffic.
IP Protocol Number	uint8	 IANA-specified protocol number. For example: 0 — IP 1 — ICMP 6 — TCP
		• 17 — UDP

Table B-3 Intrusion Event Record 5.2.x Fields (continued)

Field	Data Type	Description
Impact Flags	bits[8]	Impact flag value of the event. The low-order eight bits indicate the impact level. Values are:
		• 0x01 (bit 0) — Source or destination host is in a network monitored by the system.
		• 0x02 (bit 1) — Source or destination host exists in the network map.
		• 0x04 (bit 2) — Source or destination host is running a server on the port in the event (if TCP or UDP) or uses the IP protocol.
		• 0x08 (bit 3) — There is a vulnerability mapped to the operating system of the source or destination host in the event.
		• 0x10 (bit 4) — There is a vulnerability mapped to the server detected in the event.
		 0x20 (bit 5) — The event caused the managed device to drop the session (used only when the device is running in inline, switched or routed deployment). Corresponds to blocked status in the Firepower System web interface.
		• 0x40 (bit 6) — The rule that generated this event contains rule metadata setting the impact flag to red. The source or destination host is potentially compromised by a virus, trojan, or other piece of malicious software.
		• 0x80 (bit 7) — There is a vulnerability mapped to the client detected in the event. (version 5.0+ only)
		The following impact level values map to specific priorities on the Defense Center. An x indicates the value can be 0 or 1:
		• (0, unknown): 00x00000
		• red (1, vulnerable): xxxx1xxx, xxx1xxxx, x1xxxxxx, 1xxxxxxx (version 5.0+ only)
		• orange (2, potentially vulnerable): 00x0011x
		• yellow (3, currently not vulnerable): 00x0001x
		• blue (4, unknown target): 00x00001
Impact	uint8	Impact flag value of the event. Values are:
		• 1 — Red (vulnerable)
		• 2 — Orange (potentially vulnerable)
		• 3 — Yellow (currently not vulnerable)
		• 4 — Blue (unknown target)
		• 5 — (unknown impact)
Blocked	uint8	Value indicating whether the event was blocked.
		• 0 — Not blocked
		• 1 — Blocked
		 2 — Would be blocked (but not permitted by configuration)

 Table B-3
 Intrusion Event Record 5.2.x Fields (continued)

Firepower eStreamer Integration Guide

Field	Data Type	Description
MPLS Label	uint32	MPLS label.
VLAN ID	uint16	Indicates the ID of the VLAN where the packet originated.
Pad	uint16	Reserved for future use.
Policy UUID	uint8[16]	A policy ID number that acts as a unique identifier for the intrusion policy.
User ID	uint32	The internal identification number for the user, if applicable.
Web Application ID	uint32	The internal identification number for the web application, if applicable.
Client Application ID	uint32	The internal identification number for the client application, if applicable.
Application Protocol ID	uint32	The internal identification number for the application protocol, if applicable.
Access Control Rule ID	uint32	A rule ID number that acts as a unique identifier for the access control rule.
Access Control Policy UUID	uint8[16]	A policy ID number that acts as a unique identifier for the access control policy.
Ingress Interface UUID	uint8[16]	An interface ID number that acts as a unique identifier for the ingress interface.
Egress Interface UUID	uint8[16]	An interface ID number that acts as a unique identifier for the egress interface.
Ingress Security Zone UUID	uint8[16]	A zone ID number that acts as a unique identifier for the ingress security zone.
Egress Security Zone UUID	uint8[16]	A zone ID number that acts as a unique identifier for the egress security zone.
Connection Timestamp	uint32	UNIX timestamp (seconds since 01/01/1970) of the connection event associated with the intrusion event.
Connection Instance ID	uint16	Numerical ID of the Snort instance on the managed device that generated the connection event.
Connection Counter	uint16	Value used to distinguish between connection events that happen during the same second.
Source Country	uint16	Code for the country of the source host.
Destination Country	uint 16	Code for the country of the destination host.

Table B-3 Intrusion Event Record 5.2.x Fields (continued)

Intrusion Event Record 5.3

ſ

The fields in the intrusion event record are shaded in the following graphic. The record type is 400 and the block type is 41 in the series 2 set of data blocks.

You can request 5.3 intrusion events from eStreamer only by extended request, for which you request event type code 12 and version code 6 in the Stream Request message (see Submitting Extended Requests, page 2-4 for information about submitting extended requests).

For version 5.3 intrusion events, the event ID, the managed device ID, and the event second form a unique identifier. The connection second, connection instance, and connection counter together form a unique identifier for the connection event associated with the intrusion event.

Byte	0	1	2	3							
Bit	0 1 2 3 4 5 6 7	$\begin{array}{c ccccccccccccccccccccccccccccccccccc$	$\begin{array}{cccccccccccccccccccccccccccccccccccc$	$\begin{array}{cccccccccccccccccccccccccccccccccccc$							
	Header V	ersion (1)	Message	Type (4)							
		Message	Length								
	Netm	ap ID	Record T	ype (400)							
		Record	Length								
	eStream	er Server Timestamp (in events, only if bit 23	3 is set)							
	Reser	ved for Future Use (in	events, only if bit 23 is	s set)							
		Block T	ype (41)								
		Block Length									
		Devie	ce ID								
		Ever	nt ID								
		Event S	Second								
		Event Mic	crosecond								
		Rule ID (Si	gnature ID)								
		Genera	ator ID								
		Rule Ro	evision								
		Classific	ation ID								
		Priori	ty ID								
		Source IF	Address								
		Source IP Add	ress, continued								
		Source IP Add									
		Source IP Add	ress, continued								

Byte				0					1									2										3					
Bit	0 1 2 3 4 5 6 7									9		1 1	1 2		1 4		$\begin{array}{ccc}1&1\\5&6\end{array}$	1 7		$\begin{array}{ccc}1&1\\8&9\end{array}$	$\begin{array}{c} 2\\ 0 \end{array}$		$ \begin{array}{c} 2 \\ 1 \\ 2 \end{array} $	2 3		$\begin{array}{c c}2&2\\4&5\end{array}$	2 6		$\begin{array}{c}2\\7\\8\end{array}$	2 9	$\begin{array}{ccc} 3 & 3 \\ 0 & 1 \end{array}$		
		Destination IP Address																															
										D	est	tin	a	tion	IP	ł	Addı	ess	5,	con	tinı	ue	ed										
																	Addı																
										D	est	tin	a	tion	IP	ľ	Addı	ess	5,	con	tinı	ue	ed										
			S	Soui	ce	P	ort	or I	C	CMF	ΡT	уŗ	pe	e]	Des	tina	ati	ion	Por	t	or I	СМ	ſF	P Co	de			
	I	P P	rc	otoc	ol I)			Im	pa	ict	F	Flag	S					Im	pac	t					F	31	ock	ed			
														l	MP	L	S L	abe	1														
							VLA	N	Π	D														P	a	d							
														ł	Poli	ic	y U	JIE)														
												Р	o]	licy	U	U	ID,	con	ti	inue	d												
												Р	o	licy	U	U	ID,	con	ti	inue	d												
												Р	o]	licy			ID,		ti	inue	d												
															U	Js	ser I	D															
																	plica																
																	oplic																
																	n Pr																
																	ontro																
																	rol P		-					_									
																	licy																
																	licy																
									A	LCCE	ss						licy					t11	nue	1									
										Ŧ							ingre																
															-		s UI																
															-		s Ul																
										In	teı						s Ul					ue	ed										
												1	ln	terf	ace	ł	Egre	ss l	U	UIC)												

Byte	0	1	2	3				
Bit	0 1 2 3 4 5 6 7	$\begin{array}{c ccccccccccccccccccccccccccccccccccc$	$\begin{array}{c ccccccccccccccccccccccccccccccccccc$	$\begin{array}{c ccccccccccccccccccccccccccccccccccc$				
		Interface Egress V	JUID, continued					
		Interface Egress V	JUID, continued					
		Interface Egress V	JUID, continued					
		Security Zone	Ingress UUID					
		Security Zone Ingres	ss UUID, continued					
		Security Zone Ingres	ss UUID, continued					
		Security Zone Ingres	ss UUID, continued					
		Security Zone	Egress UUID					
		Security Zone Egres	s UUID, continued					
		Security Zone Egres	s UUID, continued					
		Security Zone Egres	ss UUID, continued					
		Connection Timestamp						
	Connection	Connection Instance ID Connection Counter						
	Source Country Destination Country							
	IOC N	umber						

The following table describes each intrusion event record data field.

 Table B-4
 Intrusion Event Record 5.3 Fields

Field	Data Type	Description
Block Type	unint32	Initiates an Intrusion Event data block. This value is always 34.
Block Length	unint32	Total number of bytes in the Intrusion Event data block, including eight bytes for the Intrusion Event block type and length fields, plus the number of bytes of data that follows.
Device ID	unit32	Contains the identification number of the detecting managed device. You can obtain the managed device name by requesting Version 3 or 4 metadata. See Managed Device Record Metadata, page 3-34 for more information.
Event ID	uint32	Event identification number.
Event Second	uint32	UNIX timestamp (seconds since 01/01/1970) of the event's detection.
Event Microsecond	uint32	Microsecond (one millionth of a second) increment of the timestamp of the event's detection.

Field	Data Type	Description
Rule ID (Signature ID)	uint32	Rule identification number that corresponds with the event.
Generator ID	uint32	Identification number of the Firepower System preprocessor that generated the event.
Rule Revision	uint32	Rule revision number.
Classification ID	uint32	Identification number of the event classification message.
Priority ID	uint32	Identification number of the priority associated with the event.
Source IP Address	uint8[16]	Source IPv4 or IPv6 address used in the event.
Destination IP Address	uint8[16]	Destination IPv4 or IPv6 address used in the event.
Source Port or ICMP Type	uint16	The source port number if the event protocol type is TCP or UDP, or the ICMP type if the event is caused by ICMP traffic.
Destination Port or ICMP Code	uint16	The destination port number if the event protocol type is TCP or UDP, or the ICMP code if the event is caused by ICMP traffic.
IP Protocol	uint8	IANA-specified protocol number. For example:
Number		• 0—IP
		• 1 — ICMP
		• 6 — TCP
		• 17 — UDP

Table B-4	Intrusion Event Record 5.3 Fields (continued)

Field	Data Type	Description
Impact Flags	bits[8]	Impact flag value of the event. The low-order eight bits indicate the impact level. Values are:
		• 0x01 (bit 0) — Source or destination host is in a network monitored by the system.
		• 0x02 (bit 1) — Source or destination host exists in the network map.
		• 0x04 (bit 2) — Source or destination host is running a server on the port in the event (if TCP or UDP) or uses the IP protocol.
		• 0x08 (bit 3) — There is a vulnerability mapped to the operating system of the source or destination host in the event.
		• 0x10 (bit 4) — There is a vulnerability mapped to the server detected in the event.
		 0x20 (bit 5) — The event caused the managed device to drop the session (used only when the device is running in inline, switched or routed deployment). Corresponds to blocked status in the Firepower System web interface.
		• 0x40 (bit 6) — The rule that generated this event contains rule metadata setting the impact flag to red. The source or destination host is potentially compromised by a virus, trojan, or other piec of malicious software.
		• 0x80 (bit 7) — There is a vulnerability mapped to the client detected in the event. (version 5.0+ only)
		The following impact level values map to specific priorities on the Defense Center. An x indicates the value can be 0 or 1:
		• (0, unknown): 00x00000
		• red (1, vulnerable): xxxx1xxx, xxx1xxxx, x1xxxxxx, 1xxxxxxx (version 5.0+ only)
		• orange (2, potentially vulnerable): 00x0011x
		• yellow (3, currently not vulnerable): 00x0001x
		• blue (4, unknown target): 00x00001
Impact	uint8	Impact flag value of the event. Values are:
		• 1 — Red (vulnerable)
		• 2 — Orange (potentially vulnerable)
		• 3 — Yellow (currently not vulnerable)
		• 4 — Blue (unknown target)
		• 5 — (unknown impact)
Blocked	uint8	Value indicating whether the event was blocked.
		• 0 — Not blocked
		• 1 — Blocked
		 2 — Would be blocked (but not permitted by configuration)

 Table B-4
 Intrusion Event Record 5.3 Fields (continued)

Firepower eStreamer Integration Guide

Field	Data Type	Description		
MPLS Label	uint32	MPLS label.		
VLAN ID	uint16	Indicates the ID of the VLAN where the packet originated.		
Pad	uint16	Reserved for future use.		
Policy UUID	uint8[16]	A policy ID number that acts as a unique identifier for the intrusion policy.		
User ID	uint32	The internal identification number for the user, if applicable.		
Web Application ID	uint32	The internal identification number for the web application, if applicable.		
Client Application ID	uint32	The internal identification number for the client application, if applicable.		
Application Protocol ID	uint32	The internal identification number for the application protocol, if applicable.		
Access Control Rule ID	uint32	A rule ID number that acts as a unique identifier for the access control rule.		
Access Control Policy UUID	uint8[16]	A policy ID number that acts as a unique identifier for the access control policy.		
Ingress Interface UUID	uint8[16]	An interface ID number that acts as a unique identifier for the ingress interface.		
Egress Interface UUID	uint8[16]	An interface ID number that acts as a unique identifier for the egress interface.		
Ingress Security Zone UUID	uint8[16]	A zone ID number that acts as a unique identifier for the ingress security zone.		
Egress Security Zone UUID	uint8[16]	A zone ID number that acts as a unique identifier for the egress security zone.		
Connection Timestamp	uint32	UNIX timestamp (seconds since 01/01/1970) of the connection event associated with the intrusion event.		
Connection Instance ID	uint16	Numerical ID of the Snort instance on the managed device that generated the connection event.		
Connection Counter	uint16	Value used to distinguish between connection events that happen during the same second.		
Source Country	uint16	Code for the country of the source host.		
Destination Country	uint 16	Code for the country of the destination host.		
IOC Number	uint16	ID Number of the compromise associated with this event.		

 Table B-4
 Intrusion Event Record 5.3 Fields (continued)

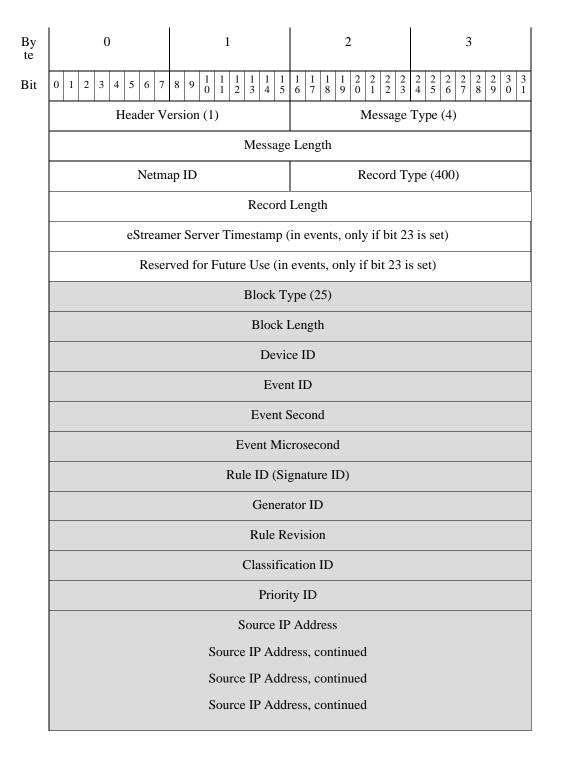
Intrusion Event Record 5.1.1.x

ſ

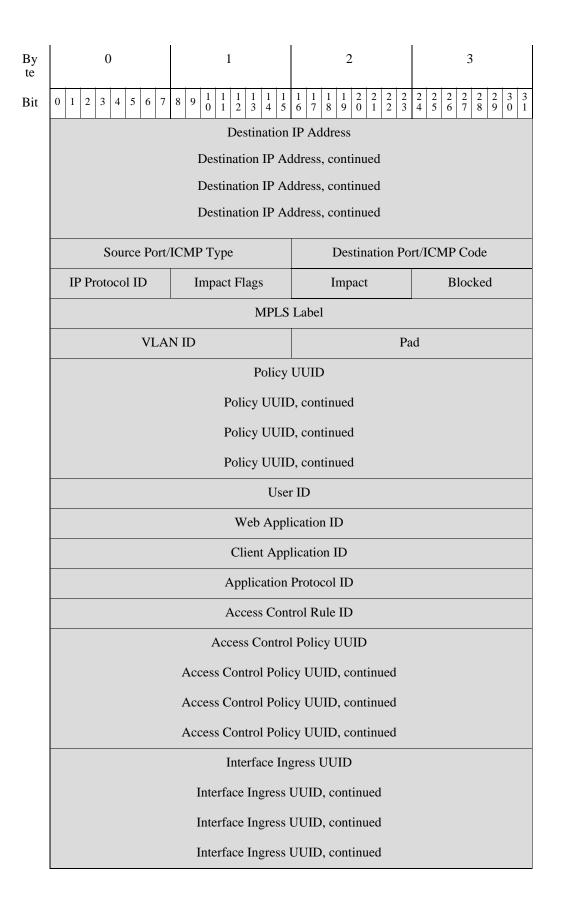
The fields in the intrusion event record are shaded in the following graphic. The record type is 400 and the block type is 25.

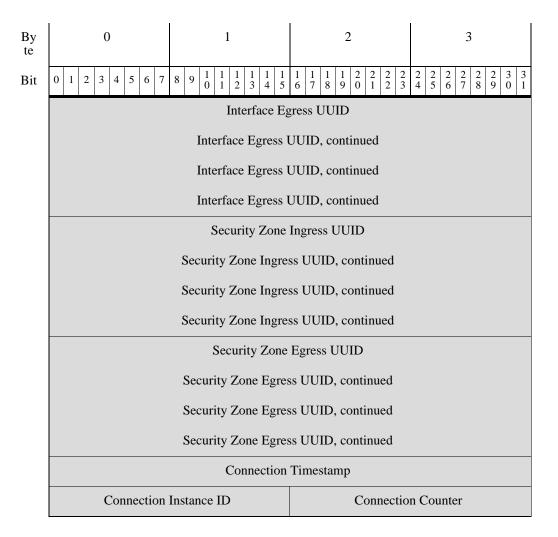
You can request 5.1.1.x intrusion events from eStreamer only by extended request, for which you request event type code 12 and version code 4 in the Stream Request message (see Submitting Extended Requests, page 2-4 for information about submitting extended requests).

For version 5.1.1.x intrusion events, the event ID, the managed device ID, and the event second form a unique identifier. The connection second, connection instance, and connection counter together form a unique identifier for the connection event associated with the intrusion event.



I





The following table describes each intrusion event record data field.

Table B-5 Intrusion Event Record 5.1.1 Fields

Field	Data Type	Description	
Block Type	unint32	Initiates an Intrusion Event data block. This value is always 25.	
Block Length	unint32	Total number of bytes in the Intrusion Event data block, including eight bytes for the Intrusion Event block type and length fields, plus the number of bytes of data that follows.	
Device ID	unit32	Contains the identification number of the detecting managed device. You can obtain the managed device name by requesting Version 3 or 4 metadata. See Managed Device Record Metadata, page 3-34 for more information.	
Event ID	uint32	Event identification number.	
Event Second	uint32	UNIX timestamp (seconds since 01/01/1970) of the event's detection.	
Event Microsecond	uint32	Microsecond (one millionth of a second) increment of the timestamp of the event's detection.	

Field	Data Type	Description	
Rule ID (Signature ID)	uint32	Rule identification number that corresponds with the event.	
Generator ID	uint32	Identification number of the Firepower System preprocessor that generated the event.	
Rule Revision	uint32	Rule revision number.	
Classification ID	uint32	Identification number of the event classification message.	
Priority ID	uint32	Identification number of the priority associated with the event.	
Source IP Address	uint8[16]	Source IPv4 or IPv6 address used in the event.	
Destination IP Address	uint8[16]	Destination IPv4 or IPv6 address used in the event.	
Source Port/ICMP Type	uint16	The source port number if the event protocol type is TCP or UDP, or the ICMP type if the event is caused by ICMP traffic.	
Destination Port/ICMP Code	uint16	The destination port number if the event protocol type is TCP or UDP, or the ICMP code if the event is caused by ICMP traffic.	
IP Protocol Number	uint8	 IANA-specified protocol number. For example: 0 — IP 1 — ICMP 6 — TCP 17 — UDP 	

Table B-5 Intrusion Event Record 5.1.1 Fields (continued)

Field	Data Type	pe Description		
Impact Flags	bits[8]	Impact flag value of the event. The low-order eight bits indicate the impact level. Values are:		
		• 0x01 (bit 0) — Source or destination host is in a network monitored by the system.		
		• 0x02 (bit 1) — Source or destination host exists in the network map.		
		• 0x04 (bit 2) — Source or destination host is running a server on th port in the event (if TCP or UDP) or uses the IP protocol.		
		• 0x08 (bit 3) — There is a vulnerability mapped to the operating system of the source or destination host in the event.		
		• 0x10 (bit 4) — There is a vulnerability mapped to the server detected in the event.		
		• 0x20 (bit 5) — The event caused the managed device to drop the session (used only when the device is running in inline, switched or routed deployment). Corresponds to blocked status in the Firepower System web interface.		
		• 0x40 (bit 6) — The rule that generated this event contains rule metadata setting the impact flag to red. The source or destination host is potentially compromised by a virus, trojan, or other piece of malicious software.		
		• 0x80 (bit 7) — There is a vulnerability mapped to the client detected in the event.		
		The following impact level values map to specific priorities on the Defense Center. An x indicates the value can be 0 or 1 :		
		• (0, unknown): 00x00000		
		• red (1, vulnerable): xxxx1xxx, xxx1xxxx, x1xxxxxx, 1xxxxxxx		
		• orange (2, potentially vulnerable): 00x00111		
		• yellow (3, currently not vulnerable): 00x00011		
		• blue (4, unknown target): 00x00001		
Impact	uint8	Impact flag value of the event. Values are:		
		• 1 — Red (vulnerable)		
		• 2 — Orange (potentially vulnerable)		
		• 3 — Yellow (currently not vulnerable)		
		• 4 — Blue (unknown target)		
		• 5 — (unknown impact)		
Blocked	uint8	Value indicating whether the event was blocked.		
		• 0 — Not blocked		
		• 1 — Blocked		
		• 2 — Would be blocked (but not permitted by configuration)		

 Table B-5
 Intrusion Event Record 5.1.1 Fields (continued)

Field	Data Type	Description	
MPLS Label	uint32	MPLS label.	
VLAN ID	uint16	Indicates the ID of the VLAN where the packet originated.	
Pad	uint16	Reserved for future use.	
Policy UUID	uint8[16]	A policy ID number that acts as a unique identifier for the intrusion policy.	
User ID	uint32	The internal identification number for the user, if applicable.	
Web Application ID	uint32	The internal identification number for the web application, if applicable.	
Client Application ID	uint32	The internal identification number for the client application, if applicable.	
Application Protocol ID	uint32	The internal identification number for the application protocol, if applicable.	
Access Control Rule ID	uint32	A rule ID number that acts as a unique identifier for the access control rule.	
Access Control Policy UUID	uint8[16]	A policy ID number that acts as a unique identifier for the access control policy.	
Ingress Interface UUID	uint8[16]	An interface ID number that acts as a unique identifier for the ingress interface.	
Egress Interface UUID	uint8[16]	An interface ID number that acts as a unique identifier for the egress interface.	
Ingress Security Zone UUID	uint8[16]	A zone ID number that acts as a unique identifier for the ingress security zone.	
Egress Security Zone UUID	uint8[16]	A zone ID number that acts as a unique identifier for the egress security zone.	
Connection Timestamp	uint32	UNIX timestamp (seconds since 01/01/1970) of the connection event associated with the intrusion event.	
Connection Instance ID	uint16	Numerical ID of the Snort instance on the managed device that generated the connection event.	
Connection Counter	uint16	Value used to distinguish between connection events that happen during the same second.	

Table B-5 Intrusion Event Record 5.1.1 Fields (continued)

Intrusion Event Record 5.3.1

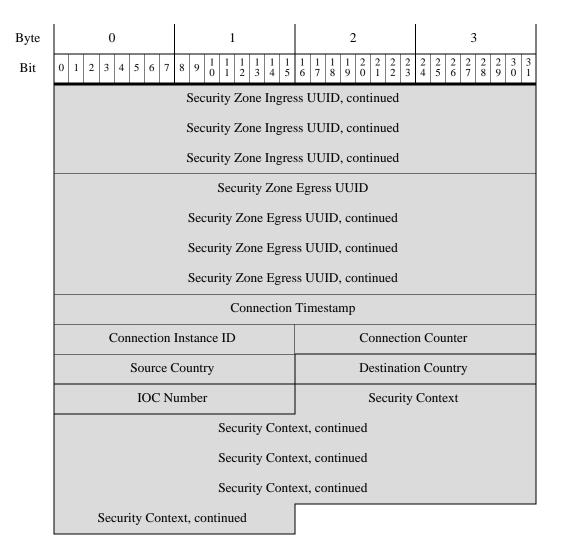
The fields in the intrusion event record are shaded in the following graphic. The record type is 400 and the block type is 42 in the series 2 set of data blocks.

You can request 5.3.1 intrusion events from eStreamer only by extended request, for which you request event type code 12 and version code 7 in the Stream Request message (see Submitting Extended Requests, page 2-4 for information about submitting extended requests).

For version 5.3.1 intrusion events, the event ID, the managed device ID, and the event second form a unique identifier. The connection second, connection instance, and connection counter together form a unique identifier for the connection event associated with the intrusion event.

Byte	0	1	2	3		
Bit	0 1 2 3 4 5 6 7	$\begin{array}{c ccccccccccccccccccccccccccccccccccc$	$\begin{array}{c ccccccccccccccccccccccccccccccccccc$	$\begin{array}{c ccccccccccccccccccccccccccccccccccc$		
	Header V	Header Version (1) Message Type (4)				
	Message Length					
	Netmap ID Record Type (400)					
		Record	Length			
	eStreamer Server Timestamp (in events, only if bit 23 is set)					
	Reser	ved for Future Use (in	events, only if bit 23	is set)		
		Block T	ype (42)			
		Block I	Length			
		Devid	ce ID			
		Even	ıt ID			
	Event Second Event Microsecond Rule ID (Signature ID) Generator ID Rule Revision					
		Classific	ation ID			
		Priori	ty ID			
		Source IP	Address			
		Source IP Add				
		Source IP Add				
		Source IP Add	ress, continued			
	Destination IP Address					
	Destination IP Address, continued					
		Destination IP Ac				
		Destination IP Ac	ldress, continued			

Byte	0	1	2	3		
Bit	0 1 2 3 4 5 6 7	$\begin{array}{c ccccccccccccccccccccccccccccccccccc$	$\begin{array}{cccccccccccccccccccccccccccccccccccc$	$\begin{array}{c ccccccccccccccccccccccccccccccccccc$		
	Source Port of	r ICMP Type	Destination Port	or ICMP Code		
	IP Protocol ID Impact Flags		Impact	Blocked		
		MPLS	Label			
	VLA	N ID	Pa	d		
		Policy	UUID			
		Policy UUII), continued			
		Policy UUII), continued			
		Policy UUII	D, continued			
		User	r ID			
		Web Appl	ication ID			
		Client Application ID				
		Application Protocol ID				
		Access Cont	rol Rule ID			
		Access Control	l Policy UUID			
		Access Control Polic				
		Access Control Polic	cy UUID, continued			
	Access Control Policy UUID, continued					
		Interface Ingress UUID				
		Interface Ingress				
		Interface Ingress				
		Interface Ingress UUID, continued				
Interface Egress UUID						
	Interface Egress UUID, continued					
		Interface Egress V				
	Security Zone Ingress UUID					



The following table describes each intrusion event record data field.

Table B-6 Intrusion Event Record 5.3.1 Fields

Field	Data Type	Description	
Block Type	unint32	Initiates an Intrusion Event data block. This value is always 42.	
Block Length	unint32	Total number of bytes in the Intrusion Event data block, including eight bytes for the Intrusion Event block type and length fields, plus the number of bytes of data that follows.	
Device ID	unit32	Contains the identification number of the detecting managed device. You can obtain the managed device name by requesting Version 3 or 4 metadata. See Managed Device Record Metadata, page 3-34 for more information.	
Event ID	uint32	Event identification number.	
Event Second	uint32	UNIX timestamp (seconds since 01/01/1970) of the event's detection.	
Event Microsecond	uint32	Microsecond (one millionth of a second) increment of the timestamp of the event's detection.	

Field	Data Type	Description		
Rule ID (Signature ID)	uint32	Rule identification number that corresponds with the event.		
Generator ID	uint32	Identification number of the Firepower System preprocessor that generated the event.		
Rule Revision	uint32	Rule revision number.		
Classification ID	uint32	Identification number of the event classification message.		
Priority ID	uint32	Identification number of the priority associated with the event.		
Source IP Address	uint8[16]	Source IPv4 or IPv6 address used in the event.		
Destination IP Address	uint8[16]	Destination IPv4 or IPv6 address used in the event.		
Source Port or ICMP Type	uint16	The source port number if the event protocol type is TCP or UDP, or the ICMP type if the event is caused by ICMP traffic.		
Destination Port or ICMP Code	uint16	The destination port number if the event protocol type is TCP or UDP, or the ICMP code if the event is caused by ICMP traffic.		
IP Protocol Number	uint8	 IANA-specified protocol number. For example: 0 — IP I = ICMP 		
		 1 — ICMP 6 — TCP 17 — UDP 		

 Table B-6
 Intrusion Event Record 5.3.1 Fields (continued)

Field Data Ty		Data Type Description			
Impact Flags	bits[8]	Impact flag value of the event. The low-order eight bits indicate the impact level. Values are:			
		• 0x01 (bit 0) — Source or destination host is in a network monitored by the system.			
		• 0x02 (bit 1) — Source or destination host exists in the network map.			
		• 0x04 (bit 2) — Source or destination host is running a server on the port in the event (if TCP or UDP) or uses the IP protocol.			
		• 0x08 (bit 3) — There is a vulnerability mapped to the operating system of the source or destination host in the event.			
		• 0x10 (bit 4) — There is a vulnerability mapped to the server detected in the event.			
		• 0x20 (bit 5) — The event caused the managed device to drop the session (used only when the device is running in inline, switched or routed deployment). Corresponds to blocked status in the Firepower System web interface.			
		• 0x40 (bit 6) — The rule that generated this event contains rule metadata setting the impact flag to red. The source or destinatio host is potentially compromised by a virus, trojan, or other piec of malicious software.			
		• 0x80 (bit 7) — There is a vulnerability mapped to the client detected in the event. (version 5.0+ only)			
		The following impact level values map to specific priorities on the Defense Center. An x indicates the value can be 0 or 1:			
		• (0, unknown): 00x00000			
		• red (1, vulnerable): xxxx1xxx, xxx1xxxx, x1xxxxxx, 1xxxxxxx (version 5.0+ only)			
		• orange (2, potentially vulnerable): 00x0011x			
		• yellow (3, currently not vulnerable): 00x0001x			
		• blue (4, unknown target): 00x00001			
Impact	uint8	Impact flag value of the event. Values are:			
		• 1 — Red (vulnerable)			
		• 2 — Orange (potentially vulnerable)			
		• 3 — Yellow (currently not vulnerable)			
		• 4 — Blue (unknown target)			
		• 5 — (unknown impact)			
Blocked	uint8	Value indicating whether the event was blocked.			
		• 0 — Not blocked			
		• 1 — Blocked			
		 2 — Would be blocked (but not permitted by configuration) 			

 Table B-6
 Intrusion Event Record 5.3.1 Fields (continued)

Firepower eStreamer Integration Guide

Field Data Type Description		Description		
MPLS Label	uint32	MPLS label.		
VLAN ID	uint16	Indicates the ID of the VLAN where the packet originated.		
Pad	uint16	Reserved for future use.		
Policy UUID	uint8[16]	A policy ID number that acts as a unique identifier for the intrusion policy.		
User ID	uint32	The internal identification number for the user, if applicable.		
Web Application ID	uint32	The internal identification number for the web application, if applicable.		
Client Application ID	uint32	The internal identification number for the client application, if applicable.		
Application Protocol ID	uint32	The internal identification number for the application protocol, if applicable.		
Access Control Rule ID	uint32	A rule ID number that acts as a unique identifier for the access control rule.		
Access Control Policy UUID	uint8[16]	A policy ID number that acts as a unique identifier for the access control policy.		
Ingress Interface UUID	uint8[16]	An interface ID number that acts as a unique identifier for the ingress interface.		
Egress Interface UUID	uint8[16]	An interface ID number that acts as a unique identifier for the egress interface.		
Ingress Security Zone UUID	uint8[16]	A zone ID number that acts as a unique identifier for the ingress security zone.		
Egress Security Zone UUID	uint8[16]	A zone ID number that acts as a unique identifier for the egress security zone.		
Connection Timestamp	uint32	UNIX timestamp (seconds since 01/01/1970) of the connection event associated with the intrusion event.		
Connection Instance ID	uint16	Numerical ID of the Snort instance on the managed device that generated the connection event.		
Connection Counter	uint16	Value used to distinguish between connection events that happen during the same second.		
Source Country	uint16	Code for the country of the source host.		
Destination Country	uint 16	Code for the country of the destination host.		
IOC Number	uint16	ID number of the compromise associated with this event.		
Security Context	uint8(16)	ID number for the security context (virtual firewall) that the traffic passed through. Note that the system only populates this field for ASA FirePOWER devices in multi-context mode.		

Table B-6 Intrusion Event Record 5.3.1 Fields (continued)

Intrusion Event Record 5.4.x

The fields in the intrusion event record are shaded in the following graphic. The record type is 400 and the block type is 45 in the series 2 set of data blocks. It supersedes block type 42, and is superseded by block type 60. Fields for SSL support and Network Analysis Policy have been added.

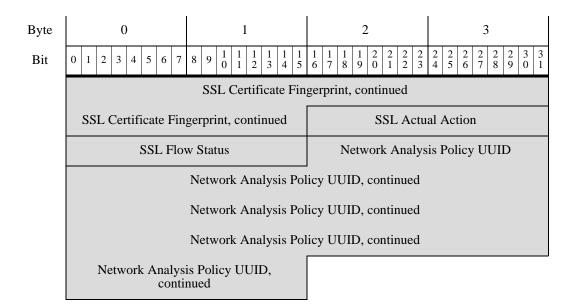
You can request 5.4.x intrusion events from eStreamer only by extended request, for which you request event type code 12 and version code 8 in the Stream Request message (see Submitting Extended Requests, page 2-4 for information about submitting extended requests).

Byte	0	1	2	3	
Bit	0 1 2 3 4 5 6 7	$8 \ 9 \ 1 \ 1 \ 1 \ 1 \ 1 \ 1 \ 1 \ 1 \ 1$	$\begin{array}{cccccccccccccccccccccccccccccccccccc$	$\begin{array}{cccccccccccccccccccccccccccccccccccc$	
Header Version (1) Messa				Type (4)	
		Message	Length		
	Netma	ap ID	Record Ty	ype (400)	
	Record Length eStreamer Server Timestamp (in events, only if bit 23 is set) Reserved for Future Use (in events, only if bit 23 is set)				
	Block Type (45) Block Length				
	Device ID Event ID				
		Event S	Second		
		Event Mic	rosecond		
		Rule ID (Sig	gnature ID)		
	Generator ID Rule Revision Classification ID Priority ID				

Byte	0 1													2 3													
Bit	0 1 2	3 4	5	6	7 8	8	9 [1			$\begin{array}{ccc}1&1\\2&3\end{array}$		1 5	1 1 5 6	1 7			2 0	2 1		2 3	2 4	2 2 4 5	2 6	2 7	2 2 8	2 9	$\begin{array}{ccc} 3 & 3 \\ 0 & 1 \end{array}$
										So	urce	εI	IP A	ddr	ess												
													dres														
													dres														
								Sou	iro	ce I	ΡA	do	dres	s, c	onti	nu	ed										
									D	esti	nati	ioı	n IP	Ad	ldre	SS											
	Destination IP Address, continued Destination IP Address, continued																										
	Destination IP Address, continued Destination IP Address, continued																										
	Source Port or ICMP Type Destination Port or ICMP Code																										
	IP Protocol ID Impact Flags Impact Blocked																										
	MPLS Label																										
				VL	AN	Π	D													Pa	ad						
]	Poli	icy	y U	JIC)												
								F	P 0	olicy	U U	UI	ID,	con	tinu	ed											
								F	P 0	olicy	U U	UI	ID, d	con	tinu	ed											
								F	P 0	olicy	UU	UI	ID,	con	tinu	ed											
											L	Jse	er I	D													
													olica														
													plic														
									_				n Pr														
													ntro														
													ol P		-												
													licy														
													licy														
						A	cce						licy				ont	in	ued		_						
]	In	terf	ace	Ir	ngre	ss I	JUI	D											

Byte	0 1	2 3													
Bit	$\begin{array}{c ccccccccccccccccccccccccccccccccccc$	$\begin{array}{c ccccccccccccccccccccccccccccccccccc$													
	Interface Ingress	UUID, continued													
	Interface Ingress	UUID, continued													
	Interface Ingress	UUID, continued													
	Interface Eg	ress UUID													
	Interface Egress U	JUID, continued													
	Interface Egress U	JUID, continued													
	Interface Egress U	JUID, continued													
	Security Zone Ingress UUID														
	Security Zone Ingress UUID, continued														
	Security Zone Ingress UUID, continued														
	Security Zone Ingress UUID, continued														
	Security Zone	Egress UUID													
	Security Zone Egres	ss UUID, continued													
	Security Zone Egres	ss UUID, continued													
	Security Zone Egres	ss UUID, continued													
	Connection	Timestamp													
	Connection Instance ID	Connection Counter													
	Source Country	Destination Country													
	IOC Number	Security Context													
	Security Conte														
	Security Conte														
	Security Conte														
	Security Context, continued	SSL Certificate Fingerprint													
	SSL Certificate Fin														
	SSL Certificate Fin														
	SSL Certificate Fin	gerprint, continued													

ſ



The following table describes each intrusion event record data field.

 Table B-7
 Intrusion Event Record 5.4.x Fields

Field	Data Type	Description								
Block Type	unint32	Initiates an Intrusion Event data block. This value is always 45.								
Block Length	unint32	Total number of bytes in the Intrusion Event data block, including eight bytes for the Intrusion Event block type and length fields, plus the number of bytes of data that follows.								
Device ID	unit32	Contains the identification number of the detecting managed device. You can obtain the managed device name by requesting Version 3 or 4 metadata. See Managed Device Record Metadata, page 3-34 for more information.								
Event ID	uint32	Event identification number.								
Event Second	uint32	UNIX timestamp (seconds since 01/01/1970) of the event's detection.								
Event Microsecond	uint32	Microsecond (one millionth of a second) increment of the timestamp of the event's detection.								
Rule ID (Signature ID)	uint32	Rule identification number that corresponds with the event.								
Generator ID	uint32	Identification number of the Firepower System preprocessor that generated the event.								
Rule Revision	uint32	Rule revision number.								
Classification ID	uint32	Identification number of the event classification message.								
Priority ID	uint32	Identification number of the priority associated with the event.								
Source IP Address	uint8[16]	Source IPv4 or IPv6 address used in the event.								
Destination IP Address	uint8[16]	Destination IPv4 or IPv6 address used in the event.								

1

Field	Data Type	Description
Source Port or ICMP Type	uint16	The source port number if the event protocol type is TCP or UDP, or the ICMP type if the event is caused by ICMP traffic.
Destination Port or ICMP Code	uint16	The destination port number if the event protocol type is TCP or UDP, or the ICMP code if the event is caused by ICMP traffic.
IP Protocol Number	uint8	 IANA-specified protocol number. For example: 0 — IP 1 — ICMP 6 — TCP 17 — UDP
Impact Flags	bits[8]	 Impact flag value of the event. The low-order eight bits indicate the impact level. Values are: 0x01 (bit 0) — Source or destination host is in a network
		 monitored by the system. 0x02 (bit 1) — Source or destination host exists in the network map. 0x04 (bit 2) — Source or destination host is running a server on
		 the port in the event (if TCP or UDP) or uses the IP protocol. 0x08 (bit 3) — There is a vulnerability mapped to the operating system of the source or destination host in the event.
		• 0x10 (bit 4) — There is a vulnerability mapped to the server detected in the event.
		 0x20 (bit 5) — The event caused the managed device to drop the session (used only when the device is running in inline, switched or routed deployment). Corresponds to blocked status in the Firepower System web interface.
		• 0x40 (bit 6) — The rule that generated this event contains rule metadata setting the impact flag to red. The source or destination host is potentially compromised by a virus, trojan, or other piece of malicious software.
		• 0x80 (bit 7) — There is a vulnerability mapped to the client detected in the event. (version 5.0+ only)
		The following impact level values map to specific priorities on the Defense Center. An x indicates the value can be 0 or 1:
		• gray (0, unknown): 00x00000
		• red (1, vulnerable): xxxx1xxx, xxx1xxxx, x1xxxxx, 1xxxxxxx (version 5.0+ only)
		• orange (2, potentially vulnerable): 00x0011x
		• yellow (3, currently not vulnerable): 00x0001x
		• blue (4, unknown target): 00x00001

Field	Data Type	Description
Impact	uint8	Impact flag value of the event. Values are:
		• 1 — Red (vulnerable)
		• 2 — Orange (potentially vulnerable)
		• 3 — Yellow (currently not vulnerable)
		• 4 — Blue (unknown target)
		• 5 — Gray (unknown impact)
Blocked	uint8	Value indicating whether the event was blocked.
		• 0 — Not blocked
		• 1 — Blocked
		• 2 — Would be blocked (but not permitted by configuration)
MPLS Label	uint32	MPLS label.
VLAN ID	uint16	Indicates the ID of the VLAN where the packet originated.
Pad	uint16	Reserved for future use.
Policy UUID	uint8[16]	A policy ID number that acts as a unique identifier for the intrusion policy.
User ID	uint32	The internal identification number for the user, if applicable.
Web Application ID	uint32	The internal identification number for the web application, if applicable.
Client Application ID	uint32	The internal identification number for the client application, if applicable.
Application Protocol ID	uint32	The internal identification number for the application protocol, if applicable.
Access Control Rule ID	uint32	A rule ID number that acts as a unique identifier for the access control rule.
Access Control Policy UUID	uint8[16]	A policy ID number that acts as a unique identifier for the access control policy.
Ingress Interface UUID	uint8[16]	An interface ID number that acts as a unique identifier for the ingress interface.
Egress Interface UUID	uint8[16]	An interface ID number that acts as a unique identifier for the egress interface.
Ingress Security Zone UUID	uint8[16]	A zone ID number that acts as a unique identifier for the ingress security zone.
Egress Security Zone UUID	uint8[16]	A zone ID number that acts as a unique identifier for the egress security zone.
Connection Timestamp	uint32	UNIX timestamp (seconds since 01/01/1970) of the connection event associated with the intrusion event.
Connection Instance ID	uint16	Numerical ID of the Snort instance on the managed device that generated the connection event.

Table B-7 Intrusion Event Record 5.4.x Fields (continued)

1

Field	Data Type	Description
Connection Counter	uint16	Value used to distinguish between connection events that happen during the same second.
Source Country	uint16	Code for the country of the source host.
Destination Country	uint 16	Code for the country of the destination host.
IOC Number	uint16	ID number of the compromise associated with this event.
Security Context	uint8[16]	ID number for the security context (virtual firewall) that the traffic passed through. Note that the system only populates this field for ASA FirePOWER devices in multi-context mode.
SSL Certificate Fingerprint	uint8[20]	SHA1 hash of the SSL Server certificate.
SSL Actual Action	uint16	The action performed on the connection based on the SSL Rule. This may differ from the expected action, as the action as specified in the rule may be impossible. Possible values include:
		• 0 — 'Unknown'
		• 1 — 'Do Not Decrypt'
		• 2 — 'Block'
		• 3 — 'Block With Reset'
		• 4 — 'Decrypt (Known Key)'
		• 5 — 'Decrypt (Replace Key)'
		• 6 — 'Decrypt (Resign)'

Table B-7	Intrusion Event Record 5.4.x Fields (continued)
Гарге Б-7	Intrusion Event Record 5.4.X Fields (continued)

Field	Data Type	Description									
SSL Flow Status	uint16	Status of the SSL Flow. These values describe the reason behind									
		the action taken or the error message seen. Possible values									
		include:									
		• 0 — 'Unknown'									
		• 1 — 'No Match'									
		• 2 — 'Success'									
		• 3 — 'Uncached Session'									
		• 4 — 'Unknown Cipher Suite'									
		• 5 — 'Unsupported Cipher Suite'									
		• 6 — 'Unsupported SSL Version'									
		• 7 — 'SSL Compression Used'									
		• 8 — 'Session Undecryptable in Passive Mode'									
		• 9 — 'Handshake Error'									
		• 10 — 'Decryption Error'									
		• 11 — 'Pending Server Name Category Lookup'									
		• 12 — 'Pending Common Name Category Lookup'									
		• 13 — 'Internal Error'									
		• 14 — 'Network Parameters Unavailable'									
		• 15 — 'Invalid Server Certificate Handle'									
		• 16 — 'Server Certificate Fingerprint Unavailable'									
		• 17 — 'Cannot Cache Subject DN'									
		• 18 — 'Cannot Cache Issuer DN'									
		• 19 — 'Unknown SSL Version'									
		• 20 — 'External Certificate List Unavailable'									
		• 21 — 'External Certificate Fingerprint Unavailable'									
		• 22 — 'Internal Certificate List Invalid'									
		• 23 — 'Internal Certificate List Unavailable'									
		• 24 — 'Internal Certificate Unavailable'									
		• 25 — 'Internal Certificate Fingerprint Unavailable'									
		• 26 — 'Server Certificate Validation Unavailable'									
		• 27 — 'Server Certificate Validation Failure'									
		• 28 — 'Invalid Action'									
Network Analysis Policy UUID	uint8[16]	The UUID of the Network Analysis Policy that created the intrusio event.									

Table B-7	Intrusion Event Record 5.4.x Fields (continued)

Intrusion Event Record 6.x

The fields in the intrusion event record are shaded in the following graphic. The record type is 400 and the block type is 60 in the series 2 set of data blocks. It supersedes block type 45, and is superseded by block type 81 in 7.0. An HTTP Response field has been added.

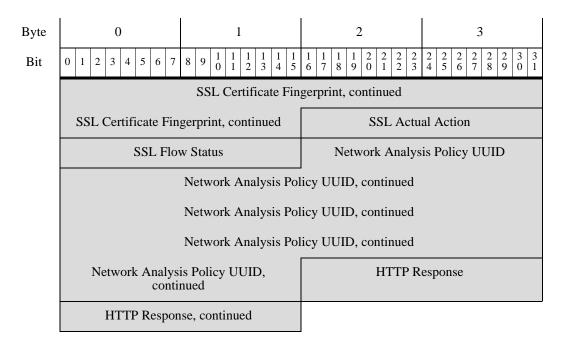
You can request 6.x intrusion events from eStreamer only by extended request, for which you request event type code 12 and version code 9 in the Stream Request message (see Submitting Extended Requests, page 2-4 for information about submitting extended requests).

Byte	0	1	2	3										
Bit	0 1 2 3 4 5 6 7	$8 \ 9 \ 1 \ 1 \ 1 \ 2 \ 3 \ 4 \ 5$	$\begin{array}{cccccccccccccccccccccccccccccccccccc$	$\begin{array}{cccccccccccccccccccccccccccccccccccc$										
	Header Ve	ersion (1)	Message Type (4)											
		Message	e Length											
	Netma	ap ID	Record Type (400)											
	Record Length													
	eStreamer Server Timestamp (in events, only if bit 23 is set)													
	Reserved for Future Use (in events, only if bit 23 is set)													
		Block Ty	vpe (60)											
		Block I	Length											
		Devic	e ID											
		Even	t ID											
		Event S	Second											
		Event Mic	rosecond											
		Rule ID (Sig	gnature ID)											
		Genera	tor ID											
		Rule Re	evision											
		Classific	ation ID											
		Priori	ty ID											

Byte	0 1													2 3													
Bit	0 1 2	3 4	5	6	7 8	8	9 [1			$\begin{array}{ccc}1&1\\2&3\end{array}$		1 5	1 1 5 6	1 7			2 0	2 1		2 3	2 4	2 2 4 5	2 6	2 7	2 2 8	2 9	$\begin{array}{ccc} 3 & 3 \\ 0 & 1 \end{array}$
										So	urce	εI	IP A	ddr	ess												
													dres														
													dres														
								Sou	iro	ce I	ΡA	do	dres	s, c	onti	nu	ed										
									D	esti	nati	ioı	n IP	Ad	ldre	SS											
	Destination IP Address, continued Destination IP Address, continued																										
	Destination IP Address, continued Destination IP Address, continued																										
	Source Port or ICMP Type Destination Port or ICMP Code																										
	IP Protocol ID Impact Flags Impact Blocked																										
	MPLS Label																										
				VL	AN	Π	D													Pa	ad						
]	Poli	icy	y U	JIC)												
								F	P 0	olicy	U U	UI	ID,	con	tinu	ed											
								F	P 0	olicy	U U	UI	ID, d	con	tinu	ed											
								F	P 0	olicy	UU	UI	ID,	con	tinu	ed											
											L	Jse	er I	D													
													olica														
													plic														
									_				n Pr														
													ntro														
													ol P		-												
													licy														
													licy														
						A	cce						licy				ont	in	ued		_						
]	In	terf	ace	Ir	ngre	ss I	JUI	D											

Byte	0 1	2 3				
Bit	$\begin{array}{c ccccccccccccccccccccccccccccccccccc$	$\begin{array}{c ccccccccccccccccccccccccccccccccccc$				
	Interface Ingress	UUID, continued				
	Interface Ingress	UUID, continued				
	Interface Ingress	UUID, continued				
	Interface Eg	ress UUID				
	Interface Egress U	JUID, continued				
	Interface Egress U	JUID, continued				
	Interface Egress U	JUID, continued				
	Security Zone	Ingress UUID				
	Security Zone Ingres	ss UUID, continued				
	Security Zone Ingres	ss UUID, continued				
	Security Zone Ingres	ss UUID, continued				
	Security Zone	Egress UUID				
	Security Zone Egres	ss UUID, continued				
	Security Zone Egres	ss UUID, continued				
	Security Zone Egress UUID, continued					
	Connection Timestamp					
	Connection Instance ID	Connection Counter				
	Source Country	Destination Country				
	IOC Number	Security Context				
	Security Conte					
	Security Conte					
	Security Conte					
	Security Context, continued	SSL Certificate Fingerprint				
	SSL Certificate Fin					
	SSL Certificate Fin					
	SSL Certificate Fin	gerprint, continued				

I



The following table describes each intrusion event record data field.

Table B-8Intrusion Event Record 6.x Fields

Field	Data Type	Description
Block Type	unint32	Initiates an Intrusion Event data block. This value is always 60.
Block Length	unint32	Total number of bytes in the Intrusion Event data block, including eight bytes for the Intrusion Event block type and length fields, plus the number of bytes of data that follows.
Device ID	unit32	Contains the identification number of the detecting managed device. You can obtain the managed device name by requesting Version 3 or 4 metadata. See Managed Device Record Metadata, page 3-34 for more information.
Event ID	uint32	Event identification number.
Event Second	uint32	UNIX timestamp (seconds since 01/01/1970) of the event's detection.
Event Microsecond	uint32	Microsecond (one millionth of a second) increment of the timestamp of the event's detection.
Rule ID (Signature ID)	uint32	Rule identification number that corresponds with the event.
Generator ID	uint32	Identification number of the Firepower System preprocessor that generated the event.
Rule Revision	uint32	Rule revision number.
Classification ID	uint32	Identification number of the event classification message.
Priority ID	uint32	Identification number of the priority associated with the event.
Source IP Address	uint8[16]	Source IPv4 or IPv6 address used in the event.

1

Field	Data Type	Description
Destination IP Address	uint8[16]	Destination IPv4 or IPv6 address used in the event.
Source Port or ICMP Type	uint16	The source port number if the event protocol type is TCP or UDP, or the ICMP type if the event is caused by ICMP traffic.
Destination Port or ICMP Code	uint16	The destination port number if the event protocol type is TCP or UDP, or the ICMP code if the event is caused by ICMP traffic.
IP Protocol ID	uint8	 IANA-specified protocol number. For example: 0 — IP 1 — ICMP 6 — TCP 17 — UDP

Table B-8 Intrusion Event Record 6.x Fields (continu	ed)
--	-----

Field	Data Type	Description
Impact Flags	bits[8]	Impact flag value of the event. The low-order eight bits indicate the impact level. Values are:
		• 0x01 (bit 0) — Source or destination host is in a network monitored by the system.
		• 0x02 (bit 1) — Source or destination host exists in the network map.
		• 0x04 (bit 2) — Source or destination host is running a server on the port in the event (if TCP or UDP) or uses the IP protocol.
		• 0x08 (bit 3) — There is a vulnerability mapped to the operating system of the source or destination host in the event.
		• 0x10 (bit 4) — There is a vulnerability mapped to the server detected in the event.
		 0x20 (bit 5) — The event caused the managed device to drop the session (used only when the device is running in inline, switched or routed deployment). Corresponds to blocked status in the Firepower System web interface.
		 0x40 (bit 6) — The rule that generated this event contains rule metadata setting the impact flag to red. The source or destinatio host is potentially compromised by a virus, trojan, or other piec of malicious software.
		• 0x80 (bit 7) — There is a vulnerability mapped to the client detected in the event. (version 5.0+ only)
		The following impact level values map to specific priorities on the Management Center. An x indicates the value can be 0 or 1:
		• gray (0, unknown): 00x00000
		• red (1, vulnerable): xxxx1xxx, xxx1xxxx, x1xxxxxx, 1xxxxxx (version 5.0+ only)
		• orange (2, potentially vulnerable): 00x0011x
		• yellow (3, currently not vulnerable): 00x0001x
		• blue (4, unknown target): 00x00001
mpact	uint8	Impact flag value of the event. Values are:
		• 1 — Red (vulnerable)
		• 2 — Orange (potentially vulnerable)
		• 3 — Yellow (currently not vulnerable)
		• 4 — Blue (unknown target)
		• 5 — Gray (unknown impact)
Blocked	uint8	Value indicating whether the event was blocked.
		• 0 — Not blocked
		• 1 — Blocked
		• 2 — Would be blocked (but not permitted by configuration)

Firepower eStreamer Integration Guide

Field	Data Type	Description
MPLS Label	uint32	MPLS label.
VLAN ID	uint16	Indicates the ID of the VLAN where the packet originated.
Pad	uint16	Reserved for future use.
Policy UUID	uint8[16]	A policy ID number that acts as a unique identifier for the intrusion policy.
User ID	uint32	The internal identification number for the user, if applicable.
Web Application ID	uint32	The internal identification number for the web application, if applicable.
Client Application ID	uint32	The internal identification number for the client application, if applicable.
Application Protocol ID	uint32	The internal identification number for the application protocol, if applicable.
Access Control Rule ID	uint32	A rule ID number that acts as a unique identifier for the access control rule.
Access Control Policy UUID	uint8[16]	A policy ID number that acts as a unique identifier for the access control policy.
Interface Ingress UUID	uint8[16]	An interface ID number that acts as a unique identifier for the ingress interface.
Interface Egress UUID	uint8[16]	An interface ID number that acts as a unique identifier for the egress interface.
Security Zone Ingress UUID	uint8[16]	A zone ID number that acts as a unique identifier for the ingress security zone.
Security Zone Egress UUID	uint8[16]	A zone ID number that acts as a unique identifier for the egress security zone.
Connection Timestamp	uint32	UNIX timestamp (seconds since 01/01/1970) of the connection event associated with the intrusion event.
Connection Instance ID	uint16	Numerical ID of the Snort instance on the managed device that generated the connection event.
Connection Counter	uint16	Value used to distinguish between connection events that happen during the same second.
Source Country	uint16	Code for the country of the source host.
Destination Country	uint 16	Code for the country of the destination host.
IOC Number	uint16	ID number of the compromise associated with this event.
Security Context	uint8[16]	ID number for the security context (virtual firewall) that the traffic passed through. Note that the system only populates this field for ASA FirePOWER devices in multi-context mode.
SSL Certificate Fingerprint	uint8[20]	SHA1 hash of the SSL Server certificate.

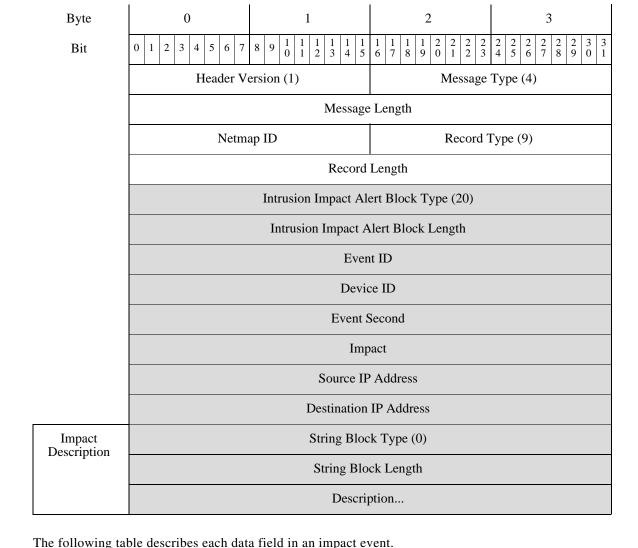
 Table B-8
 Intrusion Event Record 6.x Fields (continued)

Field	Data Type	Description
SSL Actual Action	uint16	The action performed on the connection based on the SSL Rule. This may differ from the expected action, as the action as specified in the rule may be impossible. Possible values include:
		• 0 — 'Unknown'
		• 1 — 'Do Not Decrypt'
		• 2 — 'Block'
		• 3 — 'Block With Reset'
		• 4 — 'Decrypt (Known Key)'
		• 5 — 'Decrypt (Replace Key)'
		• 6 — 'Decrypt (Resign)'

Table B-8	Intrusion Event Record 6.x Fields (continued)

Field	Data Type	Description
SSL Flow Status	uint16	Status of the SSL Flow. These values describe the reason behind the action taken or the error message seen. Possible values include:
		• 0 — 'Unknown'
		• 1 — 'No Match'
		• 2 — 'Success'
		• 3 — 'Uncached Session'
		• 4 — 'Unknown Cipher Suite'
		• 5 — 'Unsupported Cipher Suite'
		• 6 — 'Unsupported SSL Version'
		• 7 — 'SSL Compression Used'
		• 8 — 'Session Undecryptable in Passive Mode'
		• 9 — 'Handshake Error'
		• 10 — 'Decryption Error'
		• 11 — 'Pending Server Name Category Lookup'
		• 12 — 'Pending Common Name Category Lookup'
		• 13 — 'Internal Error'
		• 14 — 'Network Parameters Unavailable'
		• 15 — 'Invalid Server Certificate Handle'
		• 16 — 'Server Certificate Fingerprint Unavailable'
		• 17 — 'Cannot Cache Subject DN'
		• 18 — 'Cannot Cache Issuer DN'
		• 19 — 'Unknown SSL Version'
		• 20 — 'External Certificate List Unavailable'
		• 21 — 'External Certificate Fingerprint Unavailable'
		• 22 — 'Internal Certificate List Invalid'
		• 23 — 'Internal Certificate List Unavailable'
		• 24 — 'Internal Certificate Unavailable'
		• 25 — 'Internal Certificate Fingerprint Unavailable'
		• 26 — 'Server Certificate Validation Unavailable'
		• 27 — 'Server Certificate Validation Failure'
		• 28 — 'Invalid Action'
Network Analysis Policy UUID	uint8[16]	The UUID of the Network Analysis Policy that created the intrusion event.
HTTP Response	uint32	Response code of the HTTP Request.

 Table B-8
 Intrusion Event Record 6.x Fields (continued)



The Intrusion Impact Alert event contains information about impact events. It is transmitted when an intrusion event is compared to the system network map data and the impact is determined. It uses the standard record header with a record type of 9, followed by an Intrusion Impact Alert data block with a data block type of 20 in the series 1 group of blocks. (The Impact Alert data block is a type of series 1 data block. For more information about series 1 data blocks, see Understanding Discovery (Series 1) Blocks, page 4-62.)

You can request that eStreamer only transmit intrusion impact events by setting bit 5 in the Flags field of the request message. See Event Stream Request Message Format, page 2-10 for more information about request messages. Version 1 of these alerts only handles IPv4. Version 2, introduced in 5.3, handles IPv6 events in addition to IPv4.

Intrusion Impact Alert Data

Legacy Intrusion Data Structures

1

Field	Data Type	Description
Intrusion Impact Alert Block Type	uint32	Indicates that an intrusion impact alert data block follows. This field will always have a value of 20. See Intrusion Event and Metadata Record Types, page 3-1.
Intrusion Impact Alert Block Length	uint32	Indicates the length of the intrusion impact alert data block, including all data that follows and 8 bytes for the intrusion impact alert block type and length.
Event ID	uint32	Indicates the event identification number.
Device ID	uint32	Indicates the managed device identification number.
Event Second	uint32	Indicates the second (from 01/01/1970) that the event was detected
Impact	bits[8]	Impact flag value of the event. The low-order eight bits indicate the impact level. Values are:
		• 0x01 (bit 0) — Source or destination host is in a network monitored by the system.
		• 0x02 (bit 1) — Source or destination host exists in the network map.
		• 0x04 (bit 2) — Source or destination host is running a server on the port in the event (if TCP or UDP) or uses the IP protocol.
		• 0x08 (bit 3) — There is a vulnerability mapped to the operating system of the source or destination host in the event.
		• 0x10 (bit 4) — There is a vulnerability mapped to the server detected in the event.
		• 0x20 (bit 5) — The event caused the managed device to drop the session (used only when the device is running in inline, switched, or routed deployment). Corresponds to blocked status in the Firepower System web interface.
		 0x40 (bit 6) — The rule that generated this event contains rule metadata setting the impact flag to red. The source or destination host is potentially compromised by a virus, trojan or other piece of malicious software.
		• 0x80 (bit 7) — There is a vulnerability mapped to the client detected in the event. (version 5.0+ only)
		The following impact level values map to specific priorities on the Defense Center. An x indicates the value can be 0 or 1:
		• (0, unknown): 00x00000
		• red (1, vulnerable): xxxx1xxx, xxx1xxxx, x1xxxxx, x1xxxxx, 1xxxxxx (version 5.0+ only)
		• orange (2, potentially vulnerable): 00x0011x
		• yellow (3, currently not vulnerable): 00x0001x
		• blue (4, unknown target): 00x00001

TADIE D-9 IMPACT EVENT DATA FIEIO	Table B-9	Impact Event Data Fields
-----------------------------------	-----------	--------------------------

Field	Data Type	Description
Source IP Address	uint8[4]	IP address of the host associated with the impact event, in IP address octets.
Destination IP Address	uint8[4]	IP address of the destination IP address associated with the impact event (if applicable), in IP address octets. This value is 0 if there is no destination IP address.
String Block Type	uint32	Initiates a string data block that contains the impact name. This value is always set to 0. For more information about string blocks, see String Data Block, page 4-71.
String Block Length	uint32	Number of bytes in the event description string block. This includes the four bytes for the string block type, the four bytes for the string block length, and the number of bytes in the description.
Description	string	Description of the impact event.

Table B-9 Ir	npact Event Data	Fields (continued)
--------------	------------------	--------------------

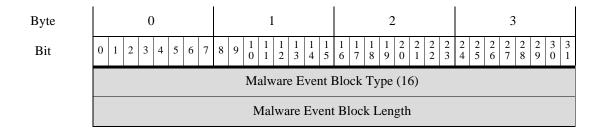
Legacy Malware Event Data Structures

- Malware Event Data Block 5.1, page B-55
- Malware Event Data Block 5.1.1.x, page B-59
- Malware Event Data Block 5.2.x, page B-65
- Malware Event Data Block 5.3, page B-72
- Malware Event Data Block 5.3.1, page B-79
- Malware Event Data Block 5.4.x, page B-86
- Malware Event Data Block 6.x, page B-97

Malware Event Data Block 5.1

The eStreamer service uses the malware event data block to store information on malware events. These events contain information on malware detected or quarantined within a cloud, the detection method, and hosts and users affected by the malware. The malware event data block has a block type of 16 in the series 2 group of blocks. You request the event as part of the malware event record by setting the malware event flag—bit 30 in the request flags field—in the request message with an event version of 1 and an event code of 101.

The following graphic shows the structure of the malware event data block:



1

Byte	0	1	2	3
Bit	0 1 2 3 4 5 6 7	$8 \ 9 \ 1 \ 1 \ 1 \ 1 \ 1 \ 1 \ 1 \ 1 \ 1$	$\begin{array}{cccccccccccccccccccccccccccccccccccc$	$\begin{array}{cccccccccccccccccccccccccccccccccccc$
	Agent UUID			
		Agent UUII), continued	
		Agent UUII	D, continued	
		Agent UUII), continued	
		Cloud	UUID	
		Cloud UUIE), continued	
		Cloud UUIE), continued	
		Cloud UUIE), continued	
		Times	stamp	
	Event Type ID			
	Event Subtype ID		Host IP Address	
Detection Name	Host IP Address, cont.	Detector ID	String Bloc	ck Type (0)
	String Block T	ype (0), cont.	String Blo	ck Length
	String Block Length, cont. Detection Name		n Name	
User	String Block Type (0)			
	String Block Length			
	User			
File Name	String Block Type (0)			
	String Block Length			
	File Name			
File Path	String Block Type (0)			
		String Blo	ck Length	
		File P	ath	

Γ

Byte	0	1	2	3
Bit	0 1 2 3 4 5 6 7	$\begin{array}{c ccccccccccccccccccccccccccccccccccc$	$\begin{array}{c ccccccccccccccccccccccccccccccccccc$	$\begin{array}{c ccccccccccccccccccccccccccccccccccc$
File SHA Hash		String Bloc	ck Type (0)	
		String Blo	ck Length	
		File SHA	A Hash	
		File	Size	
	File Type		File Timestamp	
Parent File Name	File Timestamp, cont.		String Block Type (0))
	String Block Type (0), cont.		String Block Length	
	String Block Length, cont.		Parent File Name	
Parent File SHA Hash	String Block Type (0)			
STITTIUSI	String Block Length			
	Parent File SHA Hash			
Event Description		String Block Type (0)		
Description	String Block Length			
		Event Des	scription	

The following table describes the fields in the malware event data block.

Table B-10Malware Event Data Block Fields

Field	Data Type	Description
Malware Event Block Type	uint32	Initiates a malware event data block. This value is always 16.
Malware Event Block Length	uint32	Total number of bytes in the malware event data block, including eight bytes for the malware event block type and length fields, plus the number of bytes of data that follows.
Agent UUID	uint8[16]	The internal unique ID of the AMP for Endpoints agent reporting the malware event.
Cloud UUID	uint8[16]	The internal unique ID of the malware awareness network from which the malware event originated.
Timestamp	uint32	The malware event generation timestamp.
Event Type ID	uint32	The internal ID of the malware event type.

1

Field	Data Type	Description	
Event Subtype ID	uint8	The internal ID of the action that led to malware detection.	
Host IP Address	uint32	The host IP address associated with the malware event.	
Detector ID	uint8	The internal ID of the detection technology that detected the malware.	
String Block Type	uint32	Initiates a String data block containing the detection name. This value is always 0.	
String Block Length	uint32	The number of bytes included in the Detection Name String data block, including eight bytes for the block type and header fields plus the number of bytes in the Detection Name field.	
Detection Name	string	The name of the detected or quarantined malware.	
String Block Type	uint32	Initiates a String data block containing the username. This value is always 0.	
String Block Length	uint32	The number of bytes included in the User String data block, including eight bytes for the block type and header fields plus the number of bytes in the User field.	
User	string	The user of the computer where the Cisco Agent is installed and where the malware event occurred. Note that these users are not tied to user discovery.	
String Block Type	uint32	Initiates a String data block containing the file name. This value is always 0.	
String Block Length	uint32	The number of bytes included in the File Name String data block, including eight bytes for the block type and header fields plus the number of bytes in the File Name field.	
File Name	string	The name of the detected or quarantined file.	
String Block Type	uint32	Initiates a String data block containing the file path. This value is always 0.	
String Block Length	uint32	The number of bytes included in the File Path String data block, including eight bytes for the block type and header fields plus the number of bytes in the File Path field.	
File Path	string	The file path, not including the file name, of the detected or quarantined file.	
String Block Type	uint32	Initiates a String data block containing the file SHA hash. This value is always 0.	
String Block Length	uint32	The number of bytes included in the File SHA Hash String data block, including eight bytes for the block type and header fields plus the number of bytes in the File SHA Hash field.	
File SHA Hash	string	The SHA-256 hash value of the detected or quarantined file.	
File Size	uint32	The size in bytes of the detected or quarantined file.	
File Type	uint8	The file type of the detected or quarantined file.	
File Timestamp	uint32	The creation timestamp of the detected or quarantined file.	

Table B-10	Malware Event Data Block Fields (continued)
------------	---

Field	Data Type	Description	
String Block Type	uint32	Initiates a String data block containing the parent file name. This value is always 0.	
String Block Length	uint32	The number of bytes included in the Parent File Name String data block, including eight bytes for the block type and header fields plus the number of bytes in the Parent File Name field.	
Parent File Name	string	The name of the file accessing the detected or quarantined file when detection occurred.	
String Block Type	uint32	Initiates a String data block containing the parent file SHA hash. This value is always 0.	
String Block Length	uint32	The number of bytes included in the Parent File SHA Hash String data block, including eight bytes for the block type and header fields plus the number of bytes in the Parent File SHA Hash field.	
Parent File SHA Hash	string	The SHA-256 hash value of the parent file accessing the detected or quarantined file when detection occurred.	
String Block Type	uint32	Initiates a String data block containing the event description. This value is always 0.	
String Block Length	uint32	The number of bytes included in the Event Description String data block, including eight bytes for the block type and header fields plus the number of bytes in the Event Description field.	
Event Description	string	The additional event information associated with the event type.	

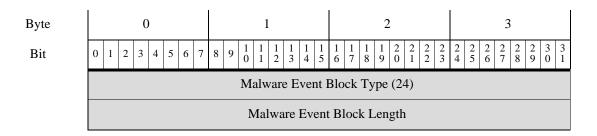
Table B-10 Malware Event Data Block Fields (continued)

Malware Event Data Block 5.1.1.x

I

The eStreamer service uses the malware event data block to store information on malware events. These events contain information on malware detected or quarantined within a cloud, the detection method, and hosts and users affected by the malware. The malware event data block has a block type of 24 in the series 2 group of blocks. You request the event as part of the malware event record by setting the malware event flag—bit 30 in the request flags field—in the request message with an event version of 2 and an event code of 101.

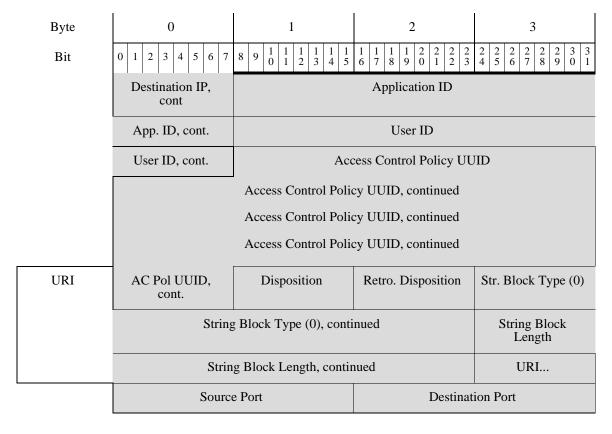
The following graphic shows the structure of the malware event data block:



1

Byte	0	1	2	3
Bit	0 1 2 3 4 5 6 7	8 9 1 1 1 1 1 1 1 1 2 3 4 5	$\begin{array}{cccccccccccccccccccccccccccccccccccc$	$\begin{array}{cccccccccccccccccccccccccccccccccccc$
	Agent UUID			
		Agent UUII), continued	
		Agent UUII), continued	
		Agent UUII), continued	
		Cloud	UUID	
		Cloud UUIE), continued	
		Cloud UUIE), continued	
		Cloud UUIE), continued	
	Malware Event Timestamp			
	Event Type ID			
	Event Subtype ID		Host IP Address	
Detection Name	Host IP Address, cont.	Detector ID	String Bloc	ck Type (0)
	String Block T	Sype (0), cont.	String Blo	ck Length
	String Block I	Length, cont.	Detectior	n Name
User	String Block Type (0)			
	String Block Length			
	User			
File Name	String Block Type (0)			
	String Block Length			
	File Name			
File Path	String Block Type (0)			
		String Blo	ck Length	
		File P	ath	

Byte	0	1 2 3	
Bit	0 1 2 3 4 5 6 7	8 9 1 1 1 1 1 1 1 1 1 2 2 2 2 2 2 2 2 2 2 2 2 2 2 2 2 2 2 3 3 3 3 3 1 1 1 1 1 1 1 2 3	
File SHA Hash	String Block Type (0)		
114511	String Block Length		
		File SHA Hash	
		File Size	
	File Type	File Timestamp	
Parent File Name	File Timestamp, cont.	String Block Type (0)	
	String Block Type (0), cont.	String Block Length	
	String Block Length, cont.	Parent File Name	
Parent File SHA Hash		String Block Type (0)	
SHATIASI	String Block Length		
	Parent File SHA Hash		
Event Description	String Block Type (0)		
Description	String Block Length		
	Event Description		
	Device ID		
	Connectio	on Instance Connection Counter	
		Connection Event Timestamp	
	Direction Source IP Address		
	Source IP Address, continued		
	Source IP Address, continued		
	Source IP Address, continued		
	Source IP, cont. Destination IP Address		
	Destination IP Address, continued		
	Destination IP Address, continued Destination IP Address, continued		
		Desination if Address, continued	



The following table describes the fields in the malware event data block.

Field	Data Type	Description
Malware Event Block Type	uint32	Initiates a malware event data block. This value is always 24.
Malware Event Block Length	uint32	Total number of bytes in the malware event data block, including eight bytes for the malware event block type and length fields, plus the number of bytes of data that follows.
Agent UUID	uint8[16]	The internal unique ID of the AMP for Endpoints agent reporting the malware event.
Cloud UUID	uint8[16]	The internal unique ID of the malware awareness network from which the malware event originated.
Malware Event Timestamp	uint32	The malware event generation timestamp.
Event Type ID	uint32	The internal ID of the malware event type.
Event Subtype ID	uint8	The internal ID of the action that led to malware detection.
Host IP Address	uint32	The host IP address associated with the malware event.
Detector ID	uint8	The internal ID of the detection technology that detected the malware.
String Block Type	uint32	Initiates a String data block containing the detection name. This value is always 0.

Field	Data Type	Description					
String Block Length	uint32	The number of bytes included in the Detection Name String data block, including eight bytes for the block type and header fields plus the number of bytes in the Detection Name field.					
Detection Name	string	The name of the detected or quarantined malware.					
String Block Type	uint32	Initiates a String data block containing the username. This value is always 0.					
String Block Length	uint32	The number of bytes included in the User String data bloc including eight bytes for the block type and header fields plus the number of bytes in the User field.					
User	string	The user of the computer where the Cisco Agent is installed and where the malware event occurred. Note that these users are not tied to user discovery.					
String Block Type	uint32	Initiates a String data block containing the file name. This value is always 0.					
String Block Length	uint32	The number of bytes included in the File Name String data block, including eight bytes for the block type and header fields plus the number of bytes in the File Name field.					
File Name	string	The name of the detected or quarantined file.					
String Block Type	uint32	Initiates a String data block containing the file path. This value is always 0.					
String Block Length	uint32	The number of bytes included in the File Path String data block, including eight bytes for the block type and header fields plus the number of bytes in the File Path field.					
File Path	string	The file path, not including the file name, of the detected or quarantined file.					
String Block Type	uint32	Initiates a String data block containing the file SHA hash. This value is always 0.					
String Block Length	uint32	The number of bytes included in the File SHA Hash String data block, including eight bytes for the block type and header fields plus the number of bytes in the File SHA Hash field.					
File SHA Hash	string	The rendered string of the SHA-256 hash value of the detected or quarantined file.					
File Size	uint32	The size in bytes of the detected or quarantined file.					
File Type	uint8	The file type of the detected or quarantined file.					
File Timestamp	uint32	UNIX timestamp (seconds since 01/01/1970) of the creation of the detected or quarantined file.					
String Block Type	uint32	Initiates a String data block containing the parent file name. This value is always 0.					

 Table B-11
 Malware Event Data Block for 5.1.1.x Fields (continued)

Field	Data Type	Description						
String Block Length	uint32	The number of bytes included in the Parent File Name String data block, including eight bytes for the block type and header fields plus the number of bytes in the Parent File Name field.						
Parent File Name	string	The name of the file accessing the detected or quarantined file when detection occurred.						
String Block Type	uint32	Initiates a String data block containing the parent file SHA hash. This value is always 0.						
String Block Length	uint32	The number of bytes included in the Parent File SHA Hash String data block, including eight bytes for the block type and header fields plus the number of bytes in the Parent File SHA Hash field.						
Parent File SHA Hash	string	The SHA-256 hash value of the parent file accessing the detected or quarantined file when detection occurred.						
String Block Type	uint32	Initiates a String data block containing the event description. This value is always 0.						
String Block Length	uint32	The number of bytes included in the Event Description String data block, including eight bytes for the block type and header fields plus the number of bytes in the Event Description field.						
Event Description	string	The additional event information associated with the event type.						
Device ID	uint32	ID for the device that generated the event.						
Connection Instance	uint16	Snort instance on the device that generated the event. Used to link the event with a connection or IDS event.						
Connection Counter	uint16	Value used to distinguish between connection events that happen during the same second.						
Connection Event Timestamp	uint32	Timestamp of the connection event.						
Direction	uint8	 Indicates whether the file was uploaded or downloaded. Can have the following values: 1 — Download 2 — Upload Currently the value depends on the protocol (for example, if the connection is HTTP it is a download). 						
Source IP Address	uint8[16]	IPv4 or IPv6 address for the source of the connection.						
Destination IP Address	uint8[16]	IPv4 or IPv6 address for the destination of the connection.						
Application ID	uint32	ID number that maps to the application using the file transfer.						
User ID	uint32	Identification number for the user logged into the destination host, as identified by the system.						

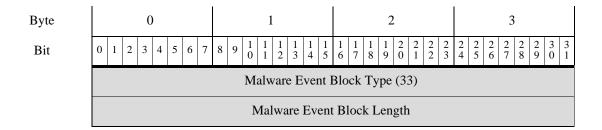
Field	Data Type	Description					
Access Control Policy UUID	uint8[16]	Identification number that acts as a unique identifier for the access control policy that triggered the event.					
Disposition	uint8	The malware status of the file. Possible values include:					
		• 1 — CLEAN — The file is clean and does not contain malware.					
		• 2 — UNKNOWN — It is unknown whether the file contains malware.					
		• 3 — MALWARE — The file contains malware.					
		• 4 — CACHE_MISS — The software was unable to send a request to the Cisco cloud for a disposition.					
		• 5 — NO_CLOUD_RESP — The Cisco cloud services did not respond to the request.					
Retrospective Disposition	uint8	Disposition of the file if the disposition is updated. If the disposition is not updated, this field contains the same value as the Disposition field. The possible values are the same as the Disposition field.					
String Block Type	uint32	Initiates a String data block containing the URI. This value is always 0.					
String Block Length	uint32	The number of bytes included in the URI data block, including eight bytes for the block type and header fields plus the number of bytes in the URI field.					
URI	string	URI of the connection.					
Source Port	uint16	Port number for the source of the connection.					
Destination Port	uint16	Port number for the destination of the connection.					

Malware Event Data Block 5.2.x

ſ

The eStreamer service uses the malware event data block to store information on malware events. These events contain information on malware detected or quarantined within a cloud, the detection method, and hosts and users affected by the malware. The malware event data block has a block type of 33 in the series 2 group of blocks. You request the event as part of the malware event record by setting the malware event flag-bit 30 in the request flags field-in the request message with an event version of 3 and an event code of 101.

The following graphic shows the structure of the malware event data block:

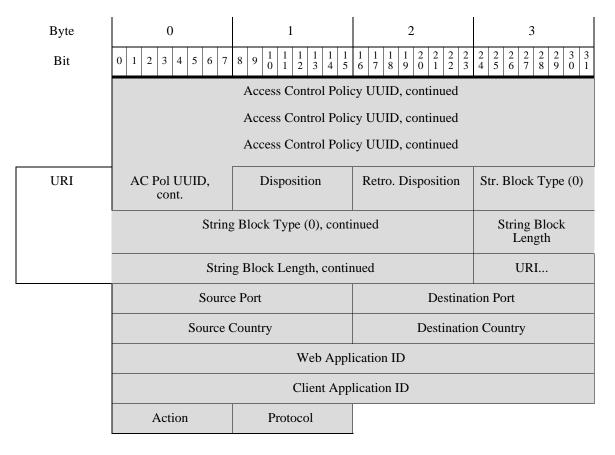


1

Byte				0)				1						2								3									
Bit	0 1 2 3 4 5 6 7						8	9	1 0	1	1	$\begin{array}{ccc}1&1\\2&3\end{array}$	1 4	1 5	1 6	1 7	1 8	1 9		$ \begin{array}{c c} 2 & 2 \\ 0 & 1 \end{array} $	2 2		2 2	2 1	2 5	2 6	2 7	2 8	2 9	3 0	3 1	
		Agent UUID																														
											1	A٤	gent	U	JIE), (con	tir	nue	d												
											1	A٤	gent	UU	JIE), (con	tir	nue	d												
											1	A٤	gent	U	JIE), (con	tir	nue	d												
													(Clo	ud	U	UIE)														
											(Cl	oud	UU	JIE), (con	tir	nue	d												
											(Cl	oud	UU	JIE), (con	tir	nue	d												
											(Cl	oud	U	JIE), (con	tir	nue	d												
		Malware Event Timestamp																														
		Event Type ID																														
Detection Name	E	lve	nt	Su	btyp	be ID)		Ι	De	etec	to	or ID)		String Block Type (0)																
				Str	ing	Bloc	k	Гур	e (0)), cc	ont	t.								Stri	ng	Bl	ocl	c I	Len	gtl	h				
				St	ring	Blo	ck	Lei	ngtl	h,	coi	nt.	•								De	tec	tio	on l	Na	me						
User		String Block Type (0)																														
												2	Strir	ıg I	Blo	ck	Le	ng	th													
		User																														
File Name		String Block Type (0)																														
		String Block Length																														
		File Name																														
File Path		String Block Type (0)																														
	String Block Length																															
		File Path																														
File SHA Hash													trin)												
													Strir																			
													Fil				Hasl	1	•													
		File Size																														

Byte	0	1	2 3			
Bit	0 1 2 3 4 5 6 7	$\begin{array}{c ccccccccccccccccccccccccccccccccccc$	$ \begin{array}{c ccccccccccccccccccccccccccccccccccc$			
		File	Туре			
		File Tin	nestamp			
Parent File Name		String Bloo	ck Type (0)			
Ivaille		String Blo	ock Length			
		Parent Fil	le Name			
Parent File SHA Hash		String Bloc	ck Type (0)			
STITY Hush		String Blo	ock Length			
		Parent File	SHA Hash			
Event Description		String Bloo	ck Type (0)			
F		String Blo	ock Length			
	Event Description					
		Devi	ice ID			
	Connectio	n Instance	Connection Counter			
		Connection Ev	vent Timestamp			
	Direction		Source IP Address			
		Source IP Add	lress, continued			
			lress, continued			
		Source IP Add	lress, continued			
	Source IP, cont. Destination IP Address Destination IP Address, continued Destination IP Address, continued Destination IP Address, continued Destination IP Address, continued Destination IP, cont Application ID					
	App. ID, cont.		User ID			
	User ID, cont.	Ac	ccess Control Policy UUID			

I



The following table describes the fields in the malware event data block.

 Table B-12
 Malware Event Data Block for 5.2.x Fields

Field	Data Type	Description
Malware Event Block Type	uint32	Initiates a malware event data block. This value is always 33.
Malware Event Block Length	uint32	Total number of bytes in the malware event data block, including eight bytes for the malware event block type and length fields, plus the number of bytes of data that follows.
Agent UUID	uint8[16]	The internal unique ID of the AMP for Endpoints agent reporting the malware event.
Cloud UUID	uint8[16]	The internal unique ID of the malware awareness network from which the malware event originated.
Malware Event Timestamp	uint32	The malware event generation timestamp.
Event Type ID	uint32	The internal ID of the malware event type.
Event Subtype ID	uint8	The internal ID of the action that led to malware detection.
Detector ID	uint8	The internal ID of the detection technology that detected the malware.
String Block Type	uint32	Initiates a String data block containing the detection name. This value is always 0.

Field

Γ

	Butu Type	Description
String Block Length	uint32	The number of bytes included in the Detection Name String data block, including eight bytes for the block type and header fields plus the number of bytes in the Detection Name field.
Detection Name	string	The name of the detected or quarantined malware.
String Block Type	uint32	Initiates a String data block containing the username. This value is always 0.
String Block Length	uint32	The number of bytes included in the User String data block, including eight bytes for the block type and header fields plus the number of bytes in the User field.
User	string	The user of the computer where the Cisco Agent is installed and where the malware event occurred. Note that these users are not tied to user discovery.
String Block Type	uint32	Initiates a String data block containing the file name. This value is always 0.
String Block Length	uint32	The number of bytes included in the File Name String data block, including eight bytes for the block type and header fields plus the number of bytes in the File Name field.
File Name	string	The name of the detected or quarantined file.
String Block Type	uint32	Initiates a String data block containing the file path. This value is always 0.
String Block Length	uint32	The number of bytes included in the File Path String data block, including eight bytes for the block type and header fields plus the number of bytes in the File Path field.
File Path	string	The file path, not including the file name, of the detected or quarantined file.
String Block Type	uint32	Initiates a String data block containing the file SHA hash. This value is always 0.
String Block Length	uint32	The number of bytes included in the File SHA Hash String data block, including eight bytes for the block type and header fields plus the number of bytes in the File SHA Hash field.
File SHA Hash	string	The rendered string of the SHA-256 hash value of the detected or quarantined file.
File Size	uint32	The size in bytes of the detected or quarantined file.
File Type	uint8	The file type of the detected or quarantined file.
File Timestamp	uint32	UNIX timestamp (seconds since 01/01/1970) of the creation of the detected or quarantined file.
String Block Type	uint32	Initiates a String data block containing the parent file name. This value is always 0.

 Table B-12
 Malware Event Data Block for 5.2.x Fields (continued)

Description

Data Type

Field	Data Type	Description						
String Block Length	uint32	The number of bytes included in the Parent File Name String data block, including eight bytes for the block type and header fields plus the number of bytes in the Parent File Name field.						
Parent File Name	string	The name of the file accessing the detected or quarantined file when detection occurred.						
String Block Type	uint32	Initiates a String data block containing the parent file SHA hash. This value is always 0.						
String Block Length	uint32	The number of bytes included in the Parent File SHA Hash String data block, including eight bytes for the block type and header fields plus the number of bytes in the Parent File SHA Hash field.						
Parent File SHA Hash	string	The SHA-256 hash value of the parent file accessing the detected or quarantined file when detection occurred.						
String Block Type	uint32	Initiates a String data block containing the event description. This value is always 0.						
String Block Length	uint32	The number of bytes included in the Event Description String data block, including eight bytes for the block type and header fields plus the number of bytes in the Event Description field.						
Event Description	string	The additional event information associated with the event type.						
Device ID	uint32	ID for the device that generated the event.						
Connection Instance	uint16	Snort instance on the device that generated the event. Used to link the event with a connection or IDS event.						
Connection Counter	uint16	Value used to distinguish between connection events that happen during the same second.						
Connection Event Timestamp	uint32	Timestamp of the connection event.						
Direction	uint8	 Indicates whether the file was uploaded or downloaded. Can have the following values: 1 — Download 2 — Upload Currently the value depends on the protocol (for example, if the connection is HTTP it is a download). 						
Source IP Address	uint8[16]	IPv4 or IPv6 address for the source of the connection.						
Destination IP Address	uint8[16]	IPv4 or IPv6 address for the destination of the connection.						
Application ID	uint32	ID number that maps to the application using the file transfer.						
User ID	uint32	Identification number for the user logged into the destination host, as identified by the system.						

 Table B-12
 Malware Event Data Block for 5.2.x Fields (continued)

Field	Data Type	Description					
Access Control Policy UUID	uint8[16]	Identification number that acts as a unique identifier for the access control policy that triggered the event.					
Disposition	uint8	The malware status of the file. Possible values include:					
		• 1 — CLEAN — The file is clean and does not contain malware.					
		• 2 — NEUTRAL — It is unknown whether the file contains malware.					
		• 3 — MALWARE — The file contains malware.					
		• 4 — CACHE_MISS — The software was unable to send a request to the Cisco cloud for a disposition, or the Cisco cloud services did not respond to the request.					
Retrospective Disposition	uint8 Disposition of the file if the disposition is updated. If th disposition is not updated, this field contains the same v as the Disposition field. The possible values are the sam the Disposition field.						
String Block Type	uint32	Initiates a String data block containing the URI. This value is always 0.					
String Block Length	uint32	The number of bytes included in the URI data block, including eight bytes for the block type and header fields plus the number of bytes in the URI field.					
URI	string	URI of the connection.					
Source Port	uint16	Port number for the source of the connection.					
Destination Port	uint16	Port number for the destination of the connection.					
Source Country	uint16	Code for the country of the source host.					
Destination Country	uint 16	Code for the country of the destination host.					
Web Application ID	uint32	The internal identification number of the detected web application, if applicable.					
Client Application ID	uint32	The internal identification number of the detected client application, if applicable.					

Table B-12	Malware Event Data Block for 5.2.x Fields (continued)

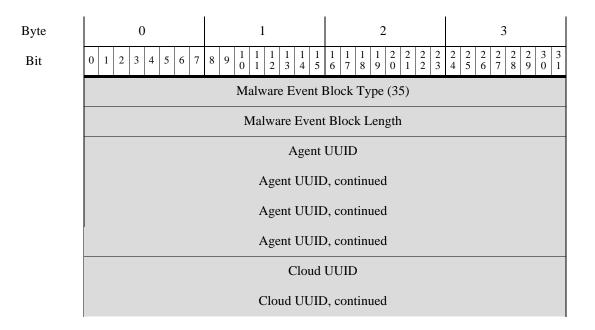
Field	Data Type	Description
Action	uint8	The action taken on the file based on the file type. Can have the following values:
		• 1 — Detect
		• 2 — Block
		• 3 — Malware Cloud Lookup
		• 4 — Malware Block
		• 5 — Malware Allow List
Protocol	uint8	IANA protocol number specified by the user. For example:
		• 1—ICMP
		• 4 — IP
		• 6—TCP
		• 17 — UDP
		This is currently only TCP.

Table B-12	Malware Event Data Block for 5.2.x Fields (continued)
------------	---

Malware Event Data Block 5.3

The eStreamer service uses the malware event data block to store information on malware events. These events contain information on malware detected or quarantined within a cloud, the detection method, and hosts and users affected by the malware. The malware event data block has a block type of 35 in the series 2 group of blocks. You request the event as part of the malware event record by setting the malware event flag—bit 30 in the request flags field—in the request message with an event version of 4 and an event code of 101.

The following graphic shows the structure of the malware event data block:



I

Byte	0	1	2	3											
Bit	0 1 2 3 4 5 6 7	$\begin{array}{c ccccccccccccccccccccccccccccccccccc$	$\begin{array}{cccccccccccccccccccccccccccccccccccc$	$\begin{array}{cccccccccccccccccccccccccccccccccccc$											
	Cloud UUID, continued														
		Cloud UUII	D, continued												
	Malware Event Timestamp														
	Event Type ID														
		Event Su	btype ID												
Detection Name	Detector ID String Block Type (0)														
	String Block Type (0), cont. String Block Length														
	String Block Detection Name Length, cont.														
User	String Block Type (0)														
		String Blo	ock Length												
		Use	er												
File Name		String Bloo	ck Type (0)												
		String Blo	ock Length												
		File N	ame												
File Path		String Bloo	ck Type (0)												
		String Blo	ock Length												
		File I	Path												
File SHA Hash		String Bloo	ck Type (0)												
		String Blo	ock Length												
		File SHA	A Hash												
		File	Size												
		File	Туре												
		File Tin	nestamp												

Byte	0	1	2 3											
Bit	0 1 2 3 4 5 6 7	8 9 1 1 1 1 1 1 1 1 1 2 3 4 5												
Parent File Name		String Bloc	ck Type (0)											
Ivanic		String Blo	ock Length											
		Parent Fil	le Name											
Parent File SHA Hash		String Bloc	ck Type (0)											
	String Block Length													
	Parent File SHA Hash													
Event Description	String Block Type (0)													
I. I.	String Block Length													
	Event Description													
	Device ID													
	Connection	n Instance	Connection Counter											
		Connection Ev	vent Timestamp											
	Direction		Source IP Address											
		Source IP Add	lress, continued											
		Source IP Add	lress, continued											
		Source IP Add	lress, continued											
	Source IP, cont.		Destination IP Address											
		Destination IP A	ddress, continued											
		Destination IP A	ddress, continued											
		Destination IP A	ddress, continued											
	Destination IP, cont		Application ID											
	App. ID, cont.		User ID											
	User ID, cont.	Ace	ccess Control Policy UUID											

Byte	0	1	2	3											
Bit	0 1 2 3 4 5 6 7	8	$\begin{array}{cccccccccccccccccccccccccccccccccccc$	$\begin{array}{cccccccccccccccccccccccccccccccccccc$											
		Access Control Polic	cy UUID, continued												
	Access Control Policy UUID, continued														
	Access Control Policy UUID, continued														
URI	AC Pol UUID, cont.	Disposition	Retro. Disposition	Str. Block Type (0)											
	String	String Block Length													
	Strin	g Block Length, contir	nued	URI											
	Source	e Port	Destination Port												
	Source (Country	Destination	n Country											
	Web Application ID														
		Client App	lication ID												
	Action	Protocol	Threat Score	IOC Number											
	IOC Number, cont.														

The following table describes the fields in the malware event data block.

Table B-13	Malware Event Data Block for 5.3 Fields

Field	Data Type	Description
Malware Event Block Type	uint32	Initiates a malware event data block. This value is always 35.
Malware Event Block Length	uint32	Total number of bytes in the malware event data block, including eight bytes for the malware event block type and length fields, plus the number of bytes of data that follows.
Agent UUID	uint8[16]	The internal unique ID of the AMP for Endpoints agent reporting the malware event.
Cloud UUID	uint8[16]	The internal unique ID of the malware awareness network from which the malware event originated.
Malware Event Timestamp	uint32	The malware event generation timestamp.
Event Type ID	uint32	The internal ID of the malware event type.
Event Subtype ID	uint32	The internal ID of the action that led to malware detection.
Detector ID	uint8	The internal ID of the detection technology that detected the malware.

Field	Data Type	Description						
String Block Type	uint32	Initiates a String data block containing the detection name. This value is always 0.						
String Block Length	uint32	The number of bytes included in the Detection Name String data block, including eight bytes for the block type and header fields plus the number of bytes in the Detection Name field.						
Detection Name	string	The name of the detected or quarantined malware.						
String Block Type	uint32	Initiates a String data block containing the username. This value is always 0.						
String Block Length	uint32	The number of bytes included in the User String data block, including eight bytes for the block type and header fields plus the number of bytes in the User field.						
User	string	The user of the computer where the Cisco Agent is installed and where the malware event occurred. Note that these users are not tied to user discovery.						
String Block Type	uint32	Initiates a String data block containing the file name. This value is always 0.						
String Block Length	uint32	The number of bytes included in the File Name String dat block, including eight bytes for the block type and header fields plus the number of bytes in the File Name field.						
File Name	string	The name of the detected or quarantined file.						
String Block Type	uint32	Initiates a String data block containing the file path. This value is always 0.						
String Block Length	uint32	The number of bytes included in the File Path String data block, including eight bytes for the block type and header fields plus the number of bytes in the File Path field.						
File Path	string	The file path, not including the file name, of the detected or quarantined file.						
String Block Type	uint32	Initiates a String data block containing the file SHA hash. This value is always 0.						
String Block Length	uint32	The number of bytes included in the File SHA Hash String data block, including eight bytes for the block type and header fields plus the number of bytes in the File SHA Hash field.						
File SHA Hash	string	The rendered string of the SHA-256 hash value of the detected or quarantined file.						
File Size	uint32	The size in bytes of the detected or quarantined file.						
File Type	uint8	The file type of the detected or quarantined file. The meaning of this field is transmitted in the metadata with this event. See AMP for Endpoints File Type Metadata, page 3-39 for more information.						
File Timestamp	uint32	UNIX timestamp (seconds since 01/01/1970) of the creation of the detected or quarantined file.						

Table B-13 Malware Event Data Block for 5.3 Fields (continued

Field	Data Type	Description
String Block Type	uint32	Initiates a String data block containing the parent file name. This value is always 0.
String Block Length	uint32	The number of bytes included in the Parent File Name String data block, including eight bytes for the block type and header fields plus the number of bytes in the Parent File Name field.
Parent File Name	string	The name of the file accessing the detected or quarantined file when detection occurred.
String Block Type	uint32	Initiates a String data block containing the parent file SHA hash. This value is always 0.
String Block Length	uint32	The number of bytes included in the Parent File SHA Hash String data block, including eight bytes for the block type and header fields plus the number of bytes in the Parent File SHA Hash field.
Parent File SHA Hash	string	The SHA-256 hash value of the parent file accessing the detected or quarantined file when detection occurred.
String Block Type	uint32	Initiates a String data block containing the event description. This value is always 0.
String Block Length	uint32	The number of bytes included in the Event Description String data block, including eight bytes for the block type and header fields plus the number of bytes in the Event Description field.
Event Description	string	The additional event information associated with the event type.
Device ID	uint32	ID for the device that generated the event.
Connection Instance	uint16	Snort instance on the device that generated the event. Used to link the event with a connection or IDS event.
Connection Counter	uint16	Value used to distinguish between connection events that happen during the same second.
Connection Event Timestamp	uint32	Timestamp of the connection event.
Direction	uint8	Indicates whether the file was uploaded or downloaded. Can have the following values:
		• 1 — Download
		• 2 — Upload
		Currently the value depends on the protocol (for example, if the connection is HTTP it is a download).
Source IP Address	uint8[16]	IPv4 or IPv6 address for the source of the connection.
Destination IP Address	uint8[16]	IPv4 or IPv6 address for the destination of the connection.
Application ID	uint32	ID number that maps to the application using the file transfer.

 Table B-13
 Malware Event Data Block for 5.3 Fields (continued)

Field	Data Type	Description
User ID	uint32	Identification number for the user logged into the destination host, as identified by the system.
Access Control Policy UUID	uint8[16]	Identification number that acts as a unique identifier for the access control policy that triggered the event.
Disposition	uint8	The malware status of the file. Possible values include:
		• 1 — CLEAN The file is clean and does not contain malware.
		• 2 — UNKNOWN It is unknown whether the file contains malware.
		• 3 — MALWARE The file contains malware.
		• 4 — UNAVAILABLE The software was unable to send a request to the Cisco cloud for a disposition, or the Cisco cloud services did not respond to the request.
		• 5 — CUSTOM SIGNATURE The file matches a user-defined hash, and is treated in a fashion designated by the user.
Retrospective Disposition	uint8	Disposition of the file if the disposition is updated. If the disposition is not updated, this field contains the same value as the Disposition field. The possible values are the same as the Disposition field.
String Block Type	uint32	Initiates a String data block containing the URI. This value is always 0.
String Block Length	uint32	The number of bytes included in the URI data block, including eight bytes for the block type and header fields plus the number of bytes in the URI field.
URI	string	URI of the connection.
Source Port	uint16	Port number for the source of the connection.
Destination Port	uint16	Port number for the destination of the connection.
Source Country	uint16	Code for the country of the source host.
Destination Country	uint 16	Code for the country of the destination host.
Web Application ID	uint32	The internal identification number of the detected web application, if applicable.
Client Application ID	uint32	The internal identification number of the detected client application, if applicable.

Field	Description	
Action	uint8	The action taken on the file based on the file type. Can have the following values:
		• 1 — Detect
		• 2 — Block
		• 3 — Malware Cloud Lookup
		• 4 — Malware Block
		• 5 — Malware Allow List
Protocol	uint8	IANA protocol number specified by the user. For example:
		• 1 — ICMP
		• 4 — IP
		• 6—TCP
		• 17 — UDP
		This is currently only TCP.
Threat Score	uint8	A numeric value from 0 to 100 based on the potentially malicious behaviors observed during dynamic analysis.
IOC Number	uint16	ID Number of the compromise associated with this event.

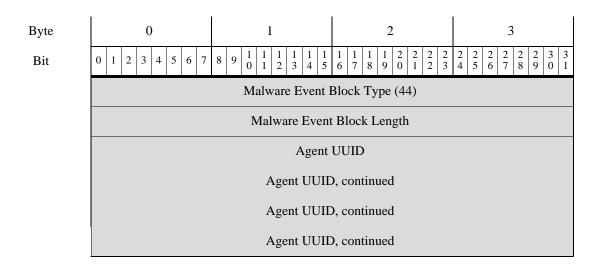
Table B-13 Malware Event Data Block for 5.3 Fields (continued)

Malware Event Data Block 5.3.1

I

The eStreamer service uses the malware event data block to store information on malware events. These events contain information on malware detected or quarantined within a cloud, the detection method, and hosts and users affected by the malware. The malware event data block has a block type of 44 in the series 2 group of blocks. It supersedes block 35. You request the event as part of the malware event record by setting the malware event flag—bit 30 in the request flags field—in the request message with an event version of 5 and an event code of 101.

The following graphic shows the structure of the malware event data block:



Firepower eStreamer Integration Guide

1

Byte				C)				1								2								3										
Bit	0	1	2	3	4	5 6	7	7 8	9	1 C	1) 1		$\begin{array}{c c}1&1\\2&3\end{array}$	1 4	1 5	1 6		1 7	1 1 8 9		$ \begin{array}{c} 2 \\ 2 \\ 0 \\ 1 \end{array} $	2 2		3 4	2 1	2 5	2 6	2 7	2 8	2 9	3 0	3 1			
	Cloud UUID																																		
											(Cl	loud	U	Л	D,	co	nti	nue	d															
	Cloud UUID, continued Cloud UUID, continued Malware Event Timestamp																																		
	Event Type ID																																		
	Event Subtype ID Detector ID String Block Type (0)																																		
Detection Name										String Block Type (0) String Block Length																									
	S	triı	ng ((; Blo 0), c	ock cont	Туре	e									S	stri	ing	Bl	oc	k L	eng	th												
				ing 1gth													De	ete	ctio	n	Naı	ne	•												
User												S	Strin	g B	lo	ck	Ту	ype	: (0))															
													Strii	ıg I	310	ock	τL	.en	gth																
														١	Us	er.																			
File Name												S	Strin	g B	lo	ck	Ту	ype	: (0))															
												,	Strii	ng I	310	ock	L	en	gth																
														File	e N	Var	ne	•••																	
File Path												S	Strin	g B	lo	ck	Ту	ype	(0))															
													Strii	ng I	310	ock	Ľ	.en	gth																
														Fil	e]	Pat	h.																		
File SHA Hash												S	Strin	g B	lo	ck	Ту	ype	(0))															
													Strii	ng I	310	ock	Ľ	.en	gth																
													Fil	e S	H	Al	Ha	sh.																	
																Si																			
							_					_				Ту				_															
													Fi	le	Гiı	me	sta	ımp)																

Byte	0	1	2 3	
Bit	0 1 2 3 4 5 6 7	8 9 1 1 1 1 1 1 1 1 0 1 2 3 4 5	$ \begin{array}{c ccccccccccccccccccccccccccccccccccc$	
Parent File	String Block Type (0)			
Name		String Blo	ck Length	
		Parent Fil	e Name	
Parent File SHA Hash		String Bloc	ek Type (0)	
Sintinusii		String Blo	ck Length	
		Parent File S	SHA Hash	
Event Description		String Bloc	ek Type (0)	
Description		String Blo	ck Length	
		Event Des	scription	
	Device ID			
	Connection Instance Connection Counter			
	Connection Event Timestamp			
	Direction	Direction Source IP Address		
		Source IP Address, continued		
		Source IP Address, continued		
		Source IP Add	ress, continued	
	Source IP, cont.]	Destination IP Address	
		Destination IP A	ddress, continued	
	Destination IP Address, continued			
		Destination IP Address, continued		
	Destination IP, cont	Application ID		
	App. ID, cont.	User ID		
	User ID, cont.	Access Control Policy UUID		

Byte	0	1	2	3
Bit	0 1 2 3 4 5 6 7	$\begin{array}{c ccccccccccccccccccccccccccccccccccc$	$\begin{array}{cccccccccccccccccccccccccccccccccccc$	$\begin{array}{cccccccccccccccccccccccccccccccccccc$
		Access Control Polic	cy UUID, continued	
		Access Control Polic	cy UUID, continued	
		Access Control Polic	cy UUID, continued	
URI	AC Pol UUID, cont.	Disposition	Retro. Disposition	Str. Block Type (0)
	String	g Block Type (0), conti	inued	String Block Length
	Strin	g Block Length, contin	nued	URI
	Source Port Destination Port			ion Port
	Source Country Destination Country			
	Web Application ID			
		Client App	lication ID	
	Action	Protocol	Threat Score	IOC Number
	IOC Number, cont.		Security Context	
	Security Context, continued			
		Security Conte	ext, continued	
		Security Conte	ext, continued	
	Security Cont., cont.			

The following table describes the fields in the malware event data block.

Table B-14	Malware Event Data Block for 5.3.1 Fields

Field	Data Type	Description
Malware Event Block Type	uint32	Initiates a malware event data block. This value is always 44.
Malware Event Block Length	uint32	Total number of bytes in the malware event data block, including eight bytes for the malware event block type and length fields, plus the number of bytes of data that follows.
Agent UUID	uint8[16]	The internal unique ID of the AMP for Endpoints agent reporting the malware event.
Cloud UUID	uint8[16]	The internal unique ID of the Cisco Advanced Malware Protection cloud from which the malware event originated.

Field	Data Type	Description	
Malware Event Timestamp	uint32	The malware event generation timestamp.	
Event Type ID	uint32	The internal ID of the malware event type.	
Event Subtype ID	uint32	The internal ID of the action that led to malware detection.	
Detector ID	uint8	The internal ID of the detection technology that detected the malware.	
String Block Type	uint32	Initiates a String data block containing the detection name. This value is always 0.	
String Block Length	uint32	The number of bytes included in the Detection Name String data block, including eight bytes for the block type and header fields plus the number of bytes in the Detection Name field.	
Detection Name	string	The name of the detected or quarantined malware.	
String Block Type	uint32	Initiates a String data block containing the username. This value is always 0.	
String Block Length	uint32	The number of bytes included in the User String data block, including eight bytes for the block type and header fields plus the number of bytes in the User field.	
User	string	The user of the computer where the Cisco Agent is installed and where the malware event occurred. Note that these users are not tied to user discovery.	
String Block Type	uint32	Initiates a String data block containing the file name. This value is always 0.	
String Block Length	uint32	The number of bytes included in the File Name String data block, including eight bytes for the block type and header fields plus the number of bytes in the File Name field.	
File Name	string	The name of the detected or quarantined file.	
String Block Type	uint32	Initiates a String data block containing the file path. This value is always 0.	
String Block Length	uint32	The number of bytes included in the File Path String data block, including eight bytes for the block type and header fields plus the number of bytes in the File Path field.	
File Path	string	The file path, not including the file name, of the detected or quarantined file.	
String Block Type	uint32	Initiates a String data block containing the file SHA hash. This value is always 0.	
String Block Length	uint32	The number of bytes included in the File SHA Hash String data block, including eight bytes for the block type and header fields plus the number of bytes in the File SHA Hash field.	
File SHA Hash	string	The rendered string of the SHA-256 hash value of the detected or quarantined file.	

Table B-14	Malware Event Data Block for 5.3.1 Fields (continued)

Field	Data Type	Description	
File Size	uint32	The size in bytes of the detected or quarantined file.	
File Type	uint8	The file type of the detected or quarantined file. The meaning of this field is transmitted in the metadata with thi event. See AMP for Endpoints File Type Metadata, page 3-39 for more information.	
File Timestamp	uint32	UNIX timestamp (seconds since 01/01/1970) of the creation of the detected or quarantined file.	
String Block Type	uint32	Initiates a String data block containing the parent file name. This value is always 0.	
String Block Length	uint32	The number of bytes included in the Parent File Name Strin data block, including eight bytes for the block type and header fields plus the number of bytes in the Parent File Name field.	
Parent File Name	string	The name of the file accessing the detected or quarantined file when detection occurred.	
String Block Type	uint32	Initiates a String data block containing the parent file SHA hash. This value is always 0.	
String Block Length	uint32	The number of bytes included in the Parent File SHA Hash String data block, including eight bytes for the block type and header fields plus the number of bytes in the Parent File SHA Hash field.	
Parent File SHA Hash	string	The SHA-256 hash value of the parent file accessing the detected or quarantined file when detection occurred.	
String Block Type	uint32	Initiates a String data block containing the event description This value is always 0.	
String Block Length	uint32	The number of bytes included in the Event Description String data block, including eight bytes for the block type and header fields plus the number of bytes in the Event Description field.	
Event Description	string	The additional event information associated with the event type.	
Device ID	uint32	ID for the device that generated the event.	
Connection Instance	uint16	Snort instance on the device that generated the event. Used to link the event with a connection or IDS event.	
Connection Counter	uint16	Value used to distinguish between connection events that happen during the same second.	
Connection Event Timestamp	uint32	Timestamp of the connection event.	

 Table B-14
 Malware Event Data Block for 5.3.1 Fields (continued)

Field	Data Type	Description	
Direction	uint8	Indicates whether the file was uploaded or downloaded. Can have the following values:	
		• 1 — Download	
		• 2 — Upload	
		Currently the value depends on the protocol (for example, if the connection is HTTP it is a download).	
Source IP Address	uint8[16]	IPv4 or IPv6 address for the source of the connection.	
Destination IP Address	uint8[16]	IPv4 or IPv6 address for the destination of the connection.	
Application ID	uint32	ID number that maps to the application using the file transfer.	
User ID	uint32	Identification number for the user logged into the destination host, as identified by the system.	
Access Control Policy UUID	uint8[16]	Identification number that acts as a unique identifier for the access control policy that triggered the event.	
Disposition	uint8	The malware status of the file. Possible values include:	
		• 1 — CLEAN The file is clean and does not contain malware.	
		• 2 — UNKNOWN It is unknown whether the file contains malware.	
		• 3 — MALWARE The file contains malware.	
		• 4 — UNAVAILABLE The software was unable to send a request to the Cisco cloud for a disposition, or the Cisco cloud services did not respond to the request.	
		• 5 — CUSTOM SIGNATURE The file matches a user-defined hash, and is treated in a fashion designated by the user.	
Retrospective Disposition	uint8	Disposition of the file if the disposition is updated. If the disposition is not updated, this field contains the same value as the Disposition field. The possible values are the same as the Disposition field.	
String Block Type	uint32	Initiates a String data block containing the URI. This value is always 0.	
String Block Length	uint32	The number of bytes included in the URI data block, including eight bytes for the block type and header fields plus the number of bytes in the URI field.	
URI	string	URI of the connection.	
Source Port	uint16	Port number for the source of the connection.	
Destination Port	uint16	Port number for the destination of the connection.	
Source Country	uint16	Code for the country of the source host.	
Destination Country	uint 16	Code for the country of the destination host.	

 Table B-14
 Malware Event Data Block for 5.3.1 Fields (continued)

Field

Field Data Type Description		Description	
Web Application ID	uint32	The internal identification number of the detected web application, if applicable.	
Client Application ID	uint32	The internal identification number of the detected client application, if applicable.	
Action	uint8	The action taken on the file based on the file type. Can have the following values:	
		• 1 — Detect	
		• 2 — Block	
		• 3 — Malware Cloud Lookup	
		• 4 — Malware Block	
		• 5 — Malware Allow List	
Protocol	uint8	IANA protocol number specified by the user. For exam	
		• 1 — ICMP	
		• 4 — IP	
		• 6 — TCP	
		• 17 — UDP	
		This is currently only TCP.	
Threat Score	uint8	A numeric value from 0 to 100 based on the potentially malicious behaviors observed during dynamic analysis.	
IOC Number	uint16	ID number of the compromise associated with this event.	
Security Context	uint8(16)	ID number for the security context (virtual firewall) that the traffic passed through. Note that the system only populates this field for ASA FirePOWER devices in multi-context mode.	

Description

Data Type

Malware Event Data Block 5.4.x

The eStreamer service uses the malware event data block to store information on malware events. These events contain information on malware detected or quarantined within a cloud, the detection method, and hosts and users affected by the malware. The malware event data block has a block type of 47 in the series 2 group of blocks. It supersedes block 44 and is superseded by block . Fields for SSL and file archive support have been added.

You request the event as part of the malware event record by setting the malware event flag—bit 30 in the request flags field—in the request message with an event version of 6 and an event code of 101.

The following graphic shows the structure of the malware event data block:

Byte	0	1	2	3		
Bit	0 1 2 3 4 5 6 7	$\begin{array}{c ccccccccccccccccccccccccccccccccccc$	$\begin{array}{cccccccccccccccccccccccccccccccccccc$	$\begin{array}{cccccccccccccccccccccccccccccccccccc$		
	Malware Event Block Type (47)					
	Malware Event Block Length					
		Agent	UUID			
	Agent UUID, continued					
		Agent UUID	, continued			
		Agent UUID	, continued			
		Cloud	UUID			
		Cloud UUID	, continued			
		Cloud UUID	, continued			
	Cloud UUID, continued					
	Malware Event Timestamp					
	Event Type ID					
	Event Subtype ID					
Detection Name	Detector ID		String Block Type (0)			
	String Block Type (0), cont.	String Block Length				
String Block Detection Name Length, cont.						
User	String Block Type (0)					
	String Block Length					
	User					
File Name	String Block Type (0)					
		String Bloo	ck Length			
	File Name					

Byte	0	1	2	3		
Bit	$\begin{array}{c ccccccccccccccccccccccccccccccccccc$					
File Path	String Block Type (0)					
	String Block Length					
		File P	Path			
File SHA Hash	String Block Type (0)					
Hash		String Blo	ck Length			
		File SHA	A Hash			
		File	Size			
		File	Гуре			
		File Tin	nestamp			
Parent File Name		String Bloc	ek Type (0)			
	String Block Length					
	Parent File Name					
Parent File SHA Hash	String Block Type (0)					
	String Block Length					
	Parent File SHA Hash					
Event Description	String Block Type (0)					
		String Blo	ck Length			
	Event Description					
	Device ID					
	Connection Instance Connection Counter					
	Connection Event Timestamp					
	Direction Source IP Address					
	Source IP Address, continued					
	Source IP Address, continued					
	Source IP Address, continued Source IP, cont. Destination IP Address					

Byte	0	1	2	3
Bit	0 1 2 3 4 5 6 7	$\begin{array}{c ccccccccccccccccccccccccccccccccccc$	$\begin{array}{cccccccccccccccccccccccccccccccccccc$	$\begin{array}{cccccccccccccccccccccccccccccccccccc$
	Destination IP Address, continued			
	Destination IP Address, continued			
	Destination IP Address, continued			
	Destination IP, cont		Application ID	
	App. ID, cont.		User ID	
	User ID, cont.	Acc	cess Control Policy UU	IID
		Access Control Polic	cy UUID, continued	
		Access Control Polic	cy UUID, continued	
		Access Control Polic	cy UUID, continued	
URI	AC Pol UUID, cont.	Disposition	Retro. Disposition	Str. Block Type (0)
	String	g Block Type (0), conti	nued	String Block Length
	Strin	g Block Length, contir	nued	URI
	Source Port Destination Port			ion Port
	Source Country Destina		Destinatio	n Country
	Web Application ID			
	Client Application ID			
	Action	Protocol	Threat Score	IOC Number
	IOC Number, cont.		Security Context	
		Security Conte	ext, continued	
		Security Conte	ext, continued	
		Security Conte	ext, continued	
	Security Cont., cont.	SS	L Certificate Fingerpri	nt
		SSL Certificate Fin	gerprint, continued	
		SSL Certificate Fin	gerprint, continued	

Byte	0	1	2	3
Bit	0 1 2 3 4 5 6 7	$8 \ 9 \ 1 \ 1 \ 1 \ 1 \ 1 \ 1 \ 1 \ 1 \ 1$	$\begin{array}{cccccccccccccccccccccccccccccccccccc$	$\begin{array}{cccccccccccccccccccccccccccccccccccc$
		SSL Certificate Fin	gerprint, continued	
		SSL Certificate Fin	gerprint, continued	
	SSL Cert Fpt, cont.	SSL Actu	al Action	SSL Flow Status
Archive SHA	SSL Flow Stat., cont.		String Block Type (0)	
	Str. Blk Type, cont.		String Block Type (0)	
	Str. Length, cont.		Archive SHA	
Archive Name	String Block Type (0)			
	String Block Length			
	Archive Name			
<u>.</u>	Archive Depth			

The following table describes the fields in the malware event data block.

Field	Data Type	Description
Malware Event Block Type	uint32	Initiates a malware event data block. This value is always 47.
Malware Event Block Length	uint32	Total number of bytes in the malware event data block, including eight bytes for the malware event block type and length fields, plus the number of bytes of data that follows.
Agent UUID	uint8[16]	The internal unique ID of the AMP for Endpoints agent reporting the malware event.
Cloud UUID	uint8[16]	The internal unique ID of the Cisco Advanced Malware Protection cloud from which the malware event originated.
Malware Event Timestamp	uint32	The malware event generation timestamp.
Event Type ID	uint32	The internal ID of the malware event type.
Event Subtype ID	uint32	The internal ID of the action that led to malware detection.
Detector ID	uint8	The internal ID of the detection technology that detected the malware.
String Block Type	uint32	Initiates a String data block containing the detection name. This value is always 0.

Field	Data Type	Description
String Block Length	uint32	The number of bytes included in the Detection Name String data block, including eight bytes for the block type and header fields plus the number of bytes in the Detection Name field.
Detection Name	string	The name of the detected or quarantined malware.
String Block Type	uint32	Initiates a String data block containing the username. This value is always 0.
String Block Length	uint32	The number of bytes included in the User String data block, including eight bytes for the block type and header fields plus the number of bytes in the User field.
User	string	The user of the computer where the Cisco Agent is installed and where the malware event occurred. Note that these users are not tied to user discovery.
String Block Type	uint32	Initiates a String data block containing the file name. This value is always 0.
String Block Length	uint32	The number of bytes included in the File Name String data block, including eight bytes for the block type and header fields plus the number of bytes in the File Name field.
File Name	string	The name of the detected or quarantined file.
String Block Type	uint32	Initiates a String data block containing the file path. This value is always 0.
String Block Length	uint32	The number of bytes included in the File Path String data block, including eight bytes for the block type and header fields plus the number of bytes in the File Path field.
File Path	string	The file path, not including the file name, of the detected or quarantined file.
String Block Type	uint32	Initiates a String data block containing the file SHA hash. This value is always 0.
String Block Length	uint32	The number of bytes included in the File SHA Hash String data block, including eight bytes for the block type and header fields plus the number of bytes in the File SHA Hash field.
File SHA Hash	string	The rendered string of the SHA-256 hash value of the detected or quarantined file.
File Size	uint32	The size in bytes of the detected or quarantined file.
File Type	uint8	The file type of the detected or quarantined file. The meaning of this field is transmitted in the metadata with this event. See AMP for Endpoints File Type Metadata, page 3-39 for more information.
File Timestamp	uint32	UNIX timestamp (seconds since 01/01/1970) of the creation of the detected or quarantined file.
String Block Type	uint32	Initiates a String data block containing the parent file name. This value is always 0.

 Table B-15
 Malware Event Data Block for 5.4.x Fields (continued)

Field	Data Type	Description
String Block Length	uint32	The number of bytes included in the Parent File Name String data block, including eight bytes for the block type and header fields plus the number of bytes in the Parent File Name field.
Parent File Name	string	The name of the file accessing the detected or quarantined file when detection occurred.
String Block Type	uint32	Initiates a String data block containing the parent file SHA hash. This value is always 0.
String Block Length	uint32	The number of bytes included in the Parent File SHA Hash String data block, including eight bytes for the block type and header fields plus the number of bytes in the Parent File SHA Hash field.
Parent File SHA Hash	string	The SHA-256 hash value of the parent file accessing the detected or quarantined file when detection occurred.
String Block Type	uint32	Initiates a String data block containing the event description. This value is always 0.
String Block Length	uint32	The number of bytes included in the Event Description String data block, including eight bytes for the block type and header fields plus the number of bytes in the Event Description field.
Event Description	string	The additional event information associated with the event type.
Device ID	uint32	ID for the device that generated the event.
Connection Instance	uint16	Snort instance on the device that generated the event. Used to link the event with a connection or IDS event.
Connection Counter	uint16	Value used to distinguish between connection events that happen during the same second.
Connection Event Timestamp	uint32	Timestamp of the connection event.
Direction	uint8	 Indicates whether the file was uploaded or downloaded. Can have the following values: 1 — Download 2 — Upload Currently the value depends on the protocol (for example, if the second discrete second disc
Course ID A data	uint0[16]	the connection is HTTP it is a download).
Source IP Address Destination IP Address	uint8[16] uint8[16]	IPv4 or IPv6 address for the source of the connection.IPv4 or IPv6 address for the destination of the connection.
Application ID	uint32	ID number that maps to the application using the file transfer.
User ID	uint32	Identification number for the user logged into the destination host, as identified by the system.

 Table B-15
 Malware Event Data Block for 5.4.x Fields (continued)

Field	Data Type	Description
Access Control Policy UUID	uint8[16]	Identification number that acts as a unique identifier for the access control policy that triggered the event.
Disposition	uint8	The malware status of the file. Possible values include:
		• 1 — CLEAN The file is clean and does not contain malware.
		• 2 — UNKNOWN It is unknown whether the file contains malware.
		• 3 — MALWARE The file contains malware.
		• 4 — UNAVAILABLE The software was unable to send a request to the Cisco cloud for a disposition, or the Cisco cloud services did not respond to the request.
		• 5 — CUSTOM SIGNATURE The file matches a user-defined hash, and is treated in a fashion designated by the user.
Retrospective Disposition	uint8	Disposition of the file if the disposition is updated. If the disposition is not updated, this field contains the same value as the Disposition field. The possible values are the same as the Disposition field.
String Block Type	uint32	Initiates a String data block containing the URI. This value is always 0.
String Block Length	uint32	The number of bytes included in the URI data block, including eight bytes for the block type and header fields plus the number of bytes in the URI field.
URI	string	URI of the connection.
Source Port	uint16	Port number for the source of the connection.
Destination Port	uint16	Port number for the destination of the connection.
Source Country	uint16	Code for the country of the source host.
Destination Country	uint 16	Code for the country of the destination host.
Web Application ID	uint32	The internal identification number of the detected web application, if applicable.
Client Application ID	uint32	The internal identification number of the detected client application, if applicable.

Table B-15 Malware Event Data Block for 5.4.x Fields (continued)

Field	Data Type	Description
Action	uint8	The action taken on the file based on the file type. Can have the following values:
		• 1 — Detect
		• 2 — Block
		• 3 — Malware Cloud Lookup
		• 4 — Malware Block
		• 5 — Malware Allow List
		• 6 — Cloud Lookup Timeout
		• 7 — Custom Detection
		• 8 — Custom Detection Block
		• 9 — Archive Block (Depth Exceeded)
		• 10 — Archive Block (Encrypted)
		• 11 — Archive Block (Failed to Inspect)
Protocol	uint8	IANA protocol number specified by the user. For example:
		• 1 — ICMP
		• 4 — IP
		• 6 — TCP
		• 17 — UDP
		This is currently only TCP.
Threat Score	uint8	A numeric value from 0 to 100 based on the potentially malicious behaviors observed during dynamic analysis.
IOC Number	uint16	ID number of the compromise associated with this event.
Security Context	uint8(16)	ID number for the security context (virtual firewall) that the traffic passed through. Note that the system only populates this field for ASA FirePOWER devices in multi-context mode.
SSL Certificate Fingerprint	uint8[20]	SHA1 hash of the SSL Server certificate.

 Table B-15
 Malware Event Data Block for 5.4.x Fields (continued)

Field	Data Type	Description
SSL Actual Action	uint16	The action performed on the connection based on the SSL Rule. This may differ from the expected action, as the action as specified in the rule may be impossible. Possible values include:
		• 0 — 'Unknown'
		• 1 — 'Do Not Decrypt'
		• 2 — 'Block'
		• 3 — 'Block With Reset'
		• 4 — 'Decrypt (Known Key)'
		• 5 — 'Decrypt (Replace Key)'
		• 6 — 'Decrypt (Resign)'

Table B-15	Malware Event Data Block for 5.4.x Fields (continued)
	manvare Event Data Dioek for 5.4.X ricius (continuea)

Field	Data Type	Description
SSL Flow Status	uint16	Status of the SSL Flow. These values describe the reason
		behind the action taken or the error message seen.
		Possible values include:
		• 0 — 'Unknown'
		• 1 — 'No Match'
		• 2 — 'Success'
		• 3 — 'Uncached Session'
		• 4 — 'Unknown Cipher Suite'
		• 5 — 'Unsupported Cipher Suite'
		• 6 — 'Unsupported SSL Version'
		• 7 — 'SSL Compression Used'
		• 8 — 'Session Undecryptable in Passive Mode'
		• 9 — 'Handshake Error'
		• 10 — 'Decryption Error'
		• 11 — 'Pending Server Name Category Lookup'
		• 12 — 'Pending Common Name Category Lookup'
		• 13 — 'Internal Error'
		• 14 — 'Network Parameters Unavailable'
		• 15 — 'Invalid Server Certificate Handle'
		• 16 — 'Server Certificate Fingerprint Unavailable'
		• 17 — 'Cannot Cache Subject DN'
		• 18 — 'Cannot Cache Issuer DN'
		• 19 — 'Unknown SSL Version'
		• 20 — 'External Certificate List Unavailable'
		• 21 — 'External Certificate Fingerprint Unavailable'
		• 22 — 'Internal Certificate List Invalid'
		• 23 — 'Internal Certificate List Unavailable'
		• 24 — 'Internal Certificate Unavailable'
		• 25 — 'Internal Certificate Fingerprint Unavailable'
		• 26 — 'Server Certificate Validation Unavailable'
		• 27 — 'Server Certificate Validation Failure'
		• 28 — 'Invalid Action'
String Block Type	uint32	Initiates a String data block containing the Archive SHA. This value is always 0.

Table B-15 Malware Event Data Block for 5.4.x Fields (continued	Table B-15	Malware Event Data Block for 5.4.x Fields (continued)
---	------------	---

Field	Data Type	Description
String Block Length	uint32	The number of bytes included in the Archive SHA String data block, including eight bytes for the block type and header fields plus the number of bytes in the intrusion policy name.
Archive SHA	string	SHA1 hash of the parent archive in which the file is contained.
String Block Type	uint32	Initiates a String data block containing the Archive Name. This value is always 0.
String Block Length	uint32	The number of bytes included in the Archive Name String data block, including eight bytes for the block type and header fields plus the number of bytes in the intrusion policy name.
Archive Name	string	Name of the parent archive.
Archive Depth	uint8	Number of layers in which the file is nested. For example, if a text file is in a zip archive, this has a value of 1.

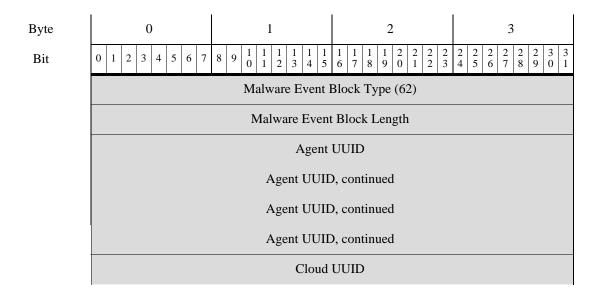
Table B-15 Malware Event Data Block for 5.4.x Fields (continued)

Malware Event Data Block 6.x

The eStreamer service uses the malware event data block to store information on malware events. These events contain information on malware detected or quarantined within a cloud, the detection method, and hosts and users affected by the malware. The malware event data block has a block type of 62 in the series 2 group of blocks. It supersedes block 47. A field for HTTP response has been added. It is superseded by block 80.

You request the event as part of the malware event record by setting the malware event flag—bit 30 in the request flags field—in the request message with an event version of 7 and an event code of 101.

The following graphic shows the structure of the malware event data block.



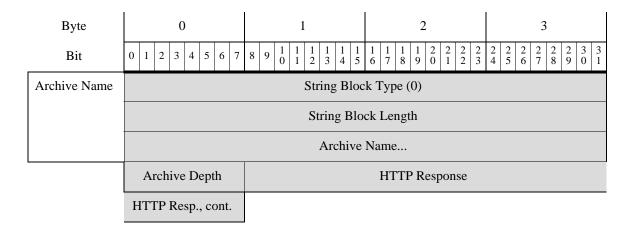
1

Byte	0	1	2	3						
Bit	0 1 2 3 4 5 6 7	$\begin{array}{c ccccccccccccccccccccccccccccccccccc$	$\begin{array}{c ccccccccccccccccccccccccccccccccccc$	$\begin{array}{cccccccccccccccccccccccccccccccccccc$						
		Cloud UUI	D, continued							
		Cloud UUI	D, continued							
		Cloud UUI	D, continued							
		Malware Eve	ent Timestamp							
		Event '	Гуре ID							
		Event Su	ıbtype ID							
Detection Name	Detector ID		String Block Type (0)							
	String Block Type (0), cont.		String Block Length							
	String Block Length, cont.		Detection Name							
User		String Blo	ck Type (0)							
		String Blo	ock Length							
		Us	er							
File Name		String Blo	ck Type (0)							
		String Blo	ock Length							
		File N	Jame							
File Path		String Blo	ck Type (0)							
		String Blo	ock Length							
		File	Path							
File SHA Hash		String Blo	ck Type (0)							
	String Block Length									
	File SHA Hash									
	File Size									
		File	Туре							
		File Ti	nestamp							

Byte	ĺ			()				1	1					2 3																				
Bit	0	1	2	3	4	5	6	7	7 8	9		1 0	1 1	1 2	1 3	1 4	1 5	1 6			1 1 8 9		2 0	2 1	2 2	2 3	2 4		2 5	2 6	2 7	2 8	2 9	3 0	3 1
Parent File Name					<u> </u>								e l	Stri	in	g B	loc	ck	Ty	pe	: (0)				<u></u>									
Name														St	rir	ng E	B lo	ck	c Le	en	gth														
														Pa	are	ent	Fil	e	Nai	ne	e														
Parent File SHA Hash													e.	Str	in	g B	loc	ck	Ту	pe	: (0)													
														St	rir	ng E	Blo	ck	c Le	en	gth														
													Pa	are	ent	Fil	e S	SH	IA	Ha	ash	•••													
Event Description													ŝ	Str	in	g B	loc	k	Ту	pe	: (0)													
														St	rir	ng E	Blo	ck	c Le	en	gth														
														Ev	ve	nt E)es	sci	ript	io	n														
		Device ID																																	
					С	on	nec	ti	on	Ins	ta	nce	,										Co	nı	nec	tic	on (C	our	ite	r				
												Co	oni	nec	cti	on	Ev	en	nt T	in	iest	tai	mp												
			D	Dire	ctio	on					Source IP Address																								
												Sc	our	rce	II	PA	dd	re	ss,	co	nti	nu	ied												
																			ss,																
									_			Sc	our	rce	II	PA	dd	re	ss,	00	nti	nu	ied												
		So	ur	ce]	IP,	co	nt.]	De	esti	na	tio	n]	IP .	Ac	ldr	es	5								
											D)est	in	ati	on	IP	A	dd	lres	s,	coi	nti	nue	ed											
	Destination IP Address, continued																																		
											D)est	in	ati	on	IP	A	dd	lres	s,	cor	nti	nu	ed											
		De	est	tina co	tio nt	n I	P,												А	p	plic	cat	tior	ı I	D										
		Aj	pp	p. II	D, c	cor	nt.														Us	er	ID												
		U	se	er II), c	con	nt.									A	Aco	ce	ss (Co	ntr	ol	Po	lic	y	U	JII)							

Byte	0	1	2	3
Bit	0 1 2 3 4 5 6 7	$8 \ 9 \ \begin{array}{c} 1 \\ 0 \end{array} \begin{array}{c} 1 \\ 1 \end{array} \begin{array}{c} 1 \\ 2 \end{array} \begin{array}{c} 1 \\ 3 \end{array} \begin{array}{c} 1 \\ 4 \end{array} \begin{array}{c} 1 \\ 5 \end{array}$	$\begin{array}{cccccccccccccccccccccccccccccccccccc$	$\begin{array}{c ccccccccccccccccccccccccccccccccccc$
		Access Control Poli	cy UUID, continued	
		Access Control Poli	cy UUID, continued	
		Access Control Poli	cy UUID, continued	
URI	AC Pol UUID, cont.	Disposition	Retro. Disposition	Str. Block Type (0)
	String	g Block Type (0), cont	inued	String Block Length
	Strin	g Block Length, conti	nued	URI
	Source	e Port	Destinat	ion Port
	Source (Country	Destinatio	n Country
		Web Appl	lication ID	
		Client App	lication ID	
	Action	Protocol	Threat Score	IOC Number
	IOC Number, cont.		Security Context	
		Security Cont	ext, continued	
		Security Cont	ext, continued	
		Security Cont	ext, continued	
	Security Cont., cont.	SS	SL Certificate Fingerpri	int
		SSL Certificate Fir	gerprint, continued	
		SSL Certificate Fir	gerprint, continued	
		SSL Certificate Fir	gerprint, continued	
		SSL Certificate Fir	gerprint, continued	
	SSL Cert Fpt, cont.	SSL Actu	al Action	SSL Flow Status
Archive SHA	SSL Flow Stat., cont.		String Block Type (0)	
	Str. Blk Type, cont.		String Block Type (0)	
	Str. Length, cont.		Archive SHA	

ſ



The following table describes the fields in the malware event data block.

 Table B-16
 Malware Event Data Block for 6.x Fields

Field	Data Type	Description					
Malware Event Block Type	uint32	Initiates a malware event data block. This value is always 62.					
Malware Event Block Length	uint32	Total number of bytes in the malware event data block, including eight bytes for the malware event block type and length fields, plus the number of bytes of data that follows.					
Agent UUID	uint8[16]	The internal unique ID of the AMP for Endpoints agent reporting the malware event.					
Cloud UUID	uint8[16]	The internal unique ID of the AMP cloud from which the malware event originated.					
Malware Event Timestamp	uint32	The malware event generation timestamp.					
Event Type ID	uint32	The internal ID of the malware event type.					
Event Subtype ID	uint32	The internal ID of the action that led to malware detection.					
Detector ID	uint8	The internal ID of the detection technology that detected the malware.					
String Block Type	uint32	Initiates a String data block containing the detection name. This value is always 0.					
String Block Length	uint32	The number of bytes included in the Detection Name String data block, including eight bytes for the block type and header fields plus the number of bytes in the Detection Name field.					
Detection Name	string	The name of the detected or quarantined malware.					
String Block Type	uint32	Initiates a String data block containing the username. This value is always 0.					
String Block Length	uint32	The number of bytes included in the User String data block, including eight bytes for the block type and header fields plus the number of bytes in the User field.					

1

Field	Data Type	Description			
User	string	The user of the computer where the Cisco Agent is installed and where the malware event occurred. Note that these users are not tied to user discovery.			
String Block Type	uint32	Initiates a String data block containing the file name. This value is always 0.			
String Block Length	uint32	The number of bytes included in the File Name String data block, including eight bytes for the block type and header fields plus the number of bytes in the File Name field.			
File Name	string	The name of the detected or quarantined file.			
String Block Type	uint32	Initiates a String data block containing the file path. This value is always 0.			
String Block Length	uint32	The number of bytes included in the File Path String data block, including eight bytes for the block type and header fields plus the number of bytes in the File Path field.			
File Path	string	The file path, not including the file name, of the detected or quarantined file.			
String Block Type	uint32	Initiates a String data block containing the file SHA hash. This value is always 0.			
String Block Length	uint32	The number of bytes included in the File SHA Hash String data block, including eight bytes for the block type and header fields plus the number of bytes in the File SHA Has field.			
File SHA Hash	string	The rendered string of the SHA-256 hash value of the detected or quarantined file.			
File Size	uint32	The size in bytes of the detected or quarantined file.			
File Type	uint32	The file type of the detected or quarantined file. The meaning of this field is transmitted in the metadata with this event. See AMP for Endpoints File Type Metadata, page 3-39 for more information.			
File Timestamp	uint32	UNIX timestamp (seconds since 01/01/1970) of the creation of the detected or quarantined file.			
String Block Type	uint32	Initiates a String data block containing the parent file name. This value is always 0.			
String Block Length	uint32	The number of bytes included in the Parent File Name String data block, including eight bytes for the block type and header fields plus the number of bytes in the Parent File Name field.			
Parent File Name	string	The name of the file accessing the detected or quarantined file when detection occurred.			
String Block Type	uint32	Initiates a String data block containing the parent file SHA hash. This value is always 0.			

Table B-16	Malware Event Data Block for 6.x Fields (continued)

Γ

Field	Data Type	Description
String Block Length	uint32	The number of bytes included in the Parent File SHA Hash String data block, including eight bytes for the block type and header fields plus the number of bytes in the Parent File SHA Hash field.
Parent File SHA Hash	string	The SHA-256 hash value of the parent file accessing the detected or quarantined file when detection occurred.
String Block Type	uint32	Initiates a String data block containing the event description. This value is always 0.
String Block Length	uint32	The number of bytes included in the Event Description String data block, including eight bytes for the block type and header fields plus the number of bytes in the Event Description field.
Event Description	string	The additional event information associated with the event type.
Device ID	uint32	ID for the device that generated the event.
Connection Instance	uint16	Snort instance on the device that generated the event. Used to link the event with a connection or IDS event.
Connection Counter	uint16	Value used to distinguish between connection events that happen during the same second.
Connection Event Timestamp	uint32	Timestamp of the connection event.
Direction	uint8	Indicates whether the file was uploaded or downloaded. Can have the following values:
		• 1 — Download
		• 2 — Upload
		Currently the value depends on the protocol (for example, if the connection is HTTP it is a download).
Source IP Address	uint8[16]	IPv4 or IPv6 address for the source of the connection.
Destination IP Address	uint8[16]	IPv4 or IPv6 address for the destination of the connection.
Application ID	uint32	ID number that maps to the application using the file transfer.
User ID	uint32	Identification number for the user logged into the destination host, as identified by the system.
Access Control Policy UUID	uint8[16]	Identification number that acts as a unique identifier for the access control policy that triggered the event.

 Table B-16
 Malware Event Data Block for 6.x Fields (continued)

Field	Data Type	Description			
Disposition	uint8	The malware status of the file. Possible values include:			
		• 1 — CLEAN The file is clean and does not contain malware.			
		• 2 — UNKNOWN It is unknown whether the file contains malware.			
		• 3 — MALWARE The file contains malware.			
		• 4 — UNAVAILABLE The software was unable to send a request to the AMP cloud for a disposition, or the AMP cloud services did not respond to the request.			
		• 5 — CUSTOM SIGNATURE The file matches a user-defined hash, and is treated in a fashion designated by the user.			
Retrospective Disposition	uint8	Disposition of the file if the disposition is updated. If the disposition is not updated, this field contains the same value as the Disposition field. The possible values are the same as the Disposition field.			
String Block Type	uint32	Initiates a String data block containing the URI. This value is always 0.			
String Block Length	uint32	The number of bytes included in the URI data block, including eight bytes for the block type and header fields plus the number of bytes in the URI field.			
URI	string	URI of the connection.			
Source Port	uint16	Port number for the source of the connection.			
Destination Port	uint16	Port number for the destination of the connection.			
Source Country	uint16	Code for the country of the source host.			
Destination Country	uint 16	Code for the country of the destination host.			
Web Application ID	uint32	The internal identification number of the detected web application, if applicable.			
Client Application ID	uint32	The internal identification number of the detected client application, if applicable.			

Field

Γ

lioia	Dutu Type	Description
Action	uint8	The action taken on the file based on the file type. Can have the following values:
		• 1 — Detect
		• 2 — Block
		• 3 — Malware Cloud Lookup
		• 4 — Malware Block
		• 5 — Malware Allow List
		• 6 — Cloud Lookup Timeout
		• 7 — Custom Detection
		• 8 — Custom Detection Block
		• 9 — Archive Block (Depth Exceeded)
		• 10 — Archive Block (Encrypted)
		• 11 — Archive Block (Failed to Inspect)
Protocol	uint8	IANA protocol number specified by the user. For example:
		• 1 — ICMP
		• 4 — IP
		• 6 — TCP
		• 17 — UDP
		This is currently only TCP.
Threat Score	uint8	A numeric value from 0 to 100 based on the potentially malicious behaviors observed during dynamic analysis.
IOC Number	uint16	ID number of the compromise associated with this event.
Security Context	uint8(16)	ID number for the security context (virtual firewall) that the traffic passed through. Note that the system only populates this field for ASA FirePOWER devices in multi-context mode.
SSL Certificate Fingerprint	uint8[20]	SHA1 hash of the SSL Server certificate.

Table B-16 Malware Event Data Block for 6.x Fields (continued)

Description

Data Type

Field	Data Type	Description
SSL Actual Action	uint16	The action performed on the connection based on the SSL Rule. This may differ from the expected action, as the action as specified in the rule may be impossible. Possible values include:
		• 0 — 'Unknown'
		• 1 — 'Do Not Decrypt'
		• 2 — 'Block'
		• 3 — 'Block With Reset'
		• 4 — 'Decrypt (Known Key)'
		• 5 — 'Decrypt (Replace Key)'
		• 6 — 'Decrypt (Resign)'

Table B-16	Malware Event Data Block for 6.x Fields (continued)

Γ

Field	Data Type	Description
SSL Flow Status	uint16	Status of the SSL Flow. These values describe the reason behind the action taken or the error message seen. Possible values include:
		• 0 — 'Unknown'
		• 1 — 'No Match'
		• 2 — 'Success'
		• 3 — 'Uncached Session'
		• 4 — 'Unknown Cipher Suite'
		• 5 — 'Unsupported Cipher Suite'
		• 6 — 'Unsupported SSL Version'
		• 7 — 'SSL Compression Used'
		• 8 — 'Session Undecryptable in Passive Mode'
		• 9 — 'Handshake Error'
		• 10 — 'Decryption Error'
		• 11 — 'Pending Server Name Category Lookup'
		• 12 — 'Pending Common Name Category Lookup'
		• 13 — 'Internal Error'
		• 14 — 'Network Parameters Unavailable'
		• 15 — 'Invalid Server Certificate Handle'
		• 16 — 'Server Certificate Fingerprint Unavailable'
		• 17 — 'Cannot Cache Subject DN'
		• 18 — 'Cannot Cache Issuer DN'
		• 19 — 'Unknown SSL Version'
		• 20 — 'External Certificate List Unavailable'
		• 21 — 'External Certificate Fingerprint Unavailable'
		• 22 — 'Internal Certificate List Invalid'
		• 23 — 'Internal Certificate List Unavailable'
		• 24 — 'Internal Certificate Unavailable'
		• 25 — 'Internal Certificate Fingerprint Unavailable'
		• 26 — 'Server Certificate Validation Unavailable'
		• 27 — 'Server Certificate Validation Failure'
		• 28 — 'Invalid Action'
String Block Type	uint32	Initiates a String data block containing the Archive SHA. This value is always 0.

 Table B-16
 Malware Event Data Block for 6.x Fields (continued)

Field	Data Type	Description
String Block Length	uint32	The number of bytes included in the Archive SHA String data block, including eight bytes for the block type and header fields plus the number of bytes in the intrusion policy name.
Archive SHA	string	SHA1 hash of the parent archive in which the file is contained.
String Block Type	uint32	Initiates a String data block containing the Archive Name. This value is always 0.
String Block Length	uint32	The number of bytes included in the Archive Name String data block, including eight bytes for the block type and header fields plus the number of bytes in the intrusion policy name.
Archive Name	string	Name of the parent archive.
Archive Depth	uint8	Number of layers in which the file is nested. For example, if a text file is in a zip archive, this has a value of 1.
HTTP Response	uint32	Response code of the HTTP Request.

 Table B-16
 Malware Event Data Block for 6.x Fields (continued)

Legacy Discovery Data Structures

- Legacy Discovery Event Header, page B-108
- Legacy Server Data Blocks, page B-110
- Legacy Client Application Data Blocks, page B-111
- Legacy Scan Result Data Blocks, page B-112
- Legacy Host Profile Data Blocks, page B-137
- Legacy OS Fingerprint Data Blocks, page B-144

Legacy Discovery Event Header

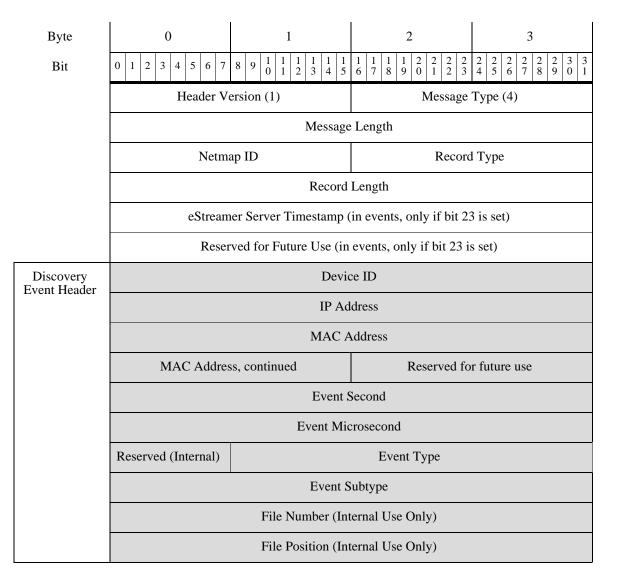
Discovery Event Header 5.0 - 5.1.1.x

Discovery and connection event messages contain a discovery event header. It conveys the type and subtype of the event, the time the event occurred, the device on which the event occurred, and the structure of the event data in the message. This header is followed by the actual host discovery, user, or connection event data. The structures associated with the different event type/subtype values are described in Host Discovery Structures by Event Type, page 4-44.

The event type and event subtype fields of the discovery event header identify the structure of the transmitted event message. Once the structure of the event data block is determined, your program can parse the message appropriately.

1

The shaded rows in the following diagram illustrate the format of the discovery event header.



The following table describes the discovery event header.

Table B-17 Discovery Event Header Fields

I

Field	Data Types	Description
Device ID	uint32	ID number of the device that generated the discovery event. You can obtain the metadata for the device by requesting Version 3 and 4 metadata. See Managed Device Record Metadata, page 3-34 for more information.
IP Address	uint32	IP address of the host involved in the event.
MAC Address	uint8[6]	MAC address of the host involved in the event.
Reserved for future use	byte[2]	Two bytes of padding with values set to 0.
Event Second	uint32	UNIX timestamp (seconds since 01/01/1970) that the system generated the event.

Field	Data Types	Description
Event Microsecond	uint32	Microsecond (one millionth of a second) increment that the system generated the event.
Reserved (Internal)	byte	Internal data from Cisco and can be disregarded.
Event Type	uint32	Event type (1000 for new events, 1001 for change events, 1002 for user input events, 1050 for full host profile). See Host Discovery Structures by Event Type, page 4-44 for a list of available event types.
Event Subtype	uint32	Event subtype. See Host Discovery Structures by Event Type, page 4-44 for a list of available event subtypes.
File Number	byte[4]	Serial file number. This field is for Cisco internal use and can be disregarded.
File Position	byte[4]	Event's position in the serial file. This field is for Cisco internal use and can be disregarded.

Table B-17	Discovery Event Header Fields (continued)
------------	---

Legacy Server Data Blocks

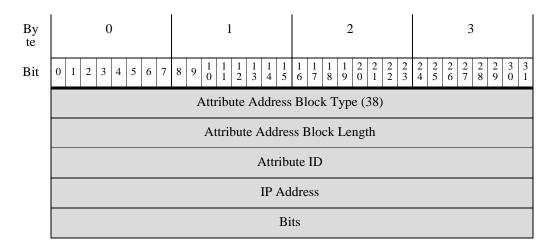
For more information, see the following sections:

• Attribute Address Data Block for 5.0 - 5.1.1.x, page B-110

Attribute Address Data Block for 5.0 - 5.1.1.x

The Attribute Address data block contains an attribute list item and is used within an Attribute Definition data block. It has a block type of 38.

The following diagram shows the basic structure of an Attribute Address data block:



The following table describes the fields of the Attribute Address data block.

Field	Data Type	Description
Attribute Address Block Type	uint32	Initiates an Attribute Address data block. This value is always 38.
Attribute Address Block Length	uint32	Number of bytes in the Attribute Address data block, including eight bytes for the attribute address block type and length, plus the number of bytes in the attribute address data that follows.
Attribute ID	uint32	Identification number of the affected attribute, if applicable.
IP Address	uint8[4]	IP address of the host, if the address was automatically assigned, in IP address octets.
Bits	uint32	Contains the significant bits used to calculate the netmask if an IP address was automatically assigned.

Table B-18Attribute Address Data Block Fields

Legacy Client Application Data Blocks

For more information, see the following sections:

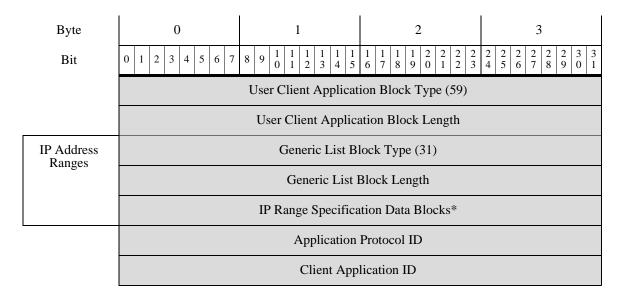
• User Client Application Data Block for 5.0 - 5.1, page B-111

User Client Application Data Block for 5.0 - 5.1

I

The User Client Application data block contains information about the source of the client application data, the identification number for the user who added the data, and the lists of IP address range data blocks. The User Client Application data block has a block type of 59.

The following diagram shows the basic structure of a User Client Application data block:



Version	String Block Type (0)
	String Block Length
	Version

The following table describes the fields of the User Client Application data block.

 Table B-19
 User Client Application Data Block Fields

Field	Number of Bytes	Description
User Client Application Block Type	uint32	Initiates a User Client Application data block. This value is always .
User Client Application Block Length	uint32	Total number of bytes in the User Client Application data block, including eight bytes for the user client application block type and length fields, plus the number of bytes of user client application data that follows.
Generic List Block Type	uint32	Initiates a Generic List data block comprising IP Range Specification data blocks conveying IP address range data. This value is always 31.
Generic List Block Length	uint32	Number of bytes in the Generic List data block, including the list header and all encapsulated IP Range Specification data blocks.
IP Range Specification Data Blocks *	variable	IP Range Specification data blocks containing information about the IP address ranges for the user input. See Table 4-59User Server Data Block Fields, page 4-103 for a description of this data block.
Application Protocol ID	uint32	The internal identification number for the application protocol, if applicable.
Client Application ID	uint32	The internal identification number of the detected client application, if applicable.
String Block Type	uint32	Initiates a String data block that contains the client application version. This value is always 0.
String Block Length	uint32	Number of bytes in the client application version String data block, including the string block type and length fields, plus the number of bytes in the version.
Version	string	Client application version.

Legacy Scan Result Data Blocks

For more information, see the following sections:

- Scan Result Data Block 5.0 5.1.1.x, page B-113
- User Product Data Block for 5.0.x, page B-115
- User Information Data Block for 5.x, page B-135

B-113

Scan Result Data Block 5.0 - 5.1.1.x

ſ

The Scan Result data block describes a vulnerability and is used within Add Scan Result events (event type 1002, subtype 11). The Scan Result data block has a block type of 102.

The following diagram shows the format of a Scan Result data block:

Byte	0 1	2 3	
Bit	$\begin{array}{c ccccccccccccccccccccccccccccccccccc$	$ \begin{array}{c ccccccccccccccccccccccccccccccccccc$	
	Scan Result Blo	ock Type (102)	
	Scan Result F	Block Length	
	User	r ID	
	Scan	Туре	
	IP Ad	dress	
	Port	Protocol	
	Flag	List Block Type (11)	Scan Vulnerability
	List Block Type (11)	List Block Length	List
Vulnerability List	List Block Length	Scan Vulnerability Block Type (109)	
	Scan Vulnerability Block Type (109)	Scan Vulnerability Block Length	
	Scan Vulnerability Block Length	Vulnerability Data	
	List Block	Generic Scan Results List	
	List Bloc		
Scan Results List	Generic Scan Result		
	Generic Scan Res		
	Generic Sca		
User Product List	Generic List B		
	Generic List I		
	User Product Data Blocks*		

The following table describes the fields of the Scan Result data block.

1

Field	Data Type	Description	
Scan Result Block Type	uint32	Initiates a Scan Result data block. This value is always 102.	
Scan Result Block Length	uint32	Number of bytes in the Scan Vulnerability data block, including eight bytes for the scan vulnerability block type and length fields, plus the number of bytes of scan vulnerability data that follows.	
User ID	uint32	Contains the user identification number for the user who imported the scan result or ran the scan that produced the scan result.	
Scan Type	uint32	Indicates how the results were added to the system.	
IP Address	uint32	IP address of the host affected by the vulnerabilities in the result, in IP address octets.	
Port	uint16	Port used by the sub-server affected by the vulnerabilities in the results.	
Protocol	uint16	IANA protocol number. For example:	
		• 1 — ICMP	
		• 4 — IP	
		• 6 — TCP	
		• 17 — UDP	
Flag	uint16	Reserved	
List Block Type	uint32	Initiates a List data block comprising Scan Vulnerability data blocks conveying transport Scan Vulnerability data. This value is always 11.	
List Block Length	uint32	Number of bytes in the list. This number includes the eight bytes of the list block type and length fields, plus all encapsulated Scan Vulnerability data blocks.	
		This field is followed by zero or more Scan Vulnerability data blocks.	
Scan Vulnerability Block Type	uint32	Initiates a Scan Vulnerability data block describing a vulnerability detected during a scan. This value is always 109.	
Scan Vulnerability Block Length	uint32	Number of bytes in the Scan Vulnerability data block, including eight bytes for the scan vulnerability block type and length fields, plus the number of bytes in the scan vulnerability data that follows.	
Vulnerability Data	string	Information relating to each vulnerability.	
List Block Type	uint32	Initiates a List data block comprising Scan Vulnerability data blocks conveying transport Scan Vulnerability data. This value is always 11.	
List Block Length	uint32	Number of bytes in the list. This number includes the eight bytes of the list block type and length fields, plus all encapsulated Scan Vulnerability data blocks.	
		This field is followed by zero or more Scan Vulnerability data blocks	
Generic Scan Results Block Type	uint32	Initiates a Generic Scan Results data block describing server and operating system data detected during a scan. This value is always 108	

Field	Data Type	Description
Generic Scan Results Block Length	uint32	Number of bytes in the Generic Scan Results data block, including eight bytes for the generic scan results block type and length fields, plus the number of bytes in the scan result data that follows.
Generic Scan Results Data	string	Information relating to each scan result.
Generic List Block Type	uint32	Initiates a Generic List data block comprising User Product data blocks conveying host input data from a third party application. This value is always 31.
Generic List Block Length	uint32	Number of bytes in the Generic List data block, including the list header and all encapsulated User Product data blocks.
User Product Data Blocks *	variable	User Product data blocks containing host input data. See User Product Data Block 5.1+, page 4-170 for a description of this data block.

User Product Data Block for 5.0.x

The User Product data block conveys host input data imported from a third party application, including third party application string mappings. This data block is used in Connection Statistics Data Block 6.0.x, page B-211 and User Server and Operating System Messages, page 4-57. The User Product data block has a block type of 65 for 4.10.x, and a block type of 118 for 5.0 - 5.0.x. The block types have the same structure.

Note

I

An asterisk(*) next to a data block name in the following diagram indicates that multiple instances of the data block may occur.

The following diagram shows the format of the User Product data block:

Byte	0 1 2	3	
Bit	0 1 2 3 4 5 6 7 8 9 1 1 1 1 1 1 1 1 1 1 1 1 1 2 2 2 2 2 2	$\begin{array}{cccccccccccccccccccccccccccccccccccc$	
	User Product Data Block Type (65 118)		
	User Product Block Length		
	Source ID		
	Source Type		
IP Address Ranges	Generic List Block Type (31)		
Tunges	Generic List Block Length		
	IP Range Specification Data Blocks*		

Byte	0	1	2	3
Bit	0 1 2 3 4 5 6 7	$\begin{array}{c ccccccccccccccccccccccccccccccccccc$	$\begin{array}{cccccccccccccccccccccccccccccccccccc$	$\begin{array}{c ccccccccccccccccccccccccccccccccccc$
	Port Protocol			tocol
		Drop Use	r Product	
Custom Vendor String		String Bloc	k Type (0)	
vendor String	String Block Length			
		Custom Ven	dor String	
Custom Product String		String Bloc	k Type (0)	
110000000000000000000000000000000000000		String Bloc	ck Length	
		Custom Prod	uct String	
Custom Version String		String Bloc	k Type (0)	
	String Block Length			
	Custom Version String			
	Software ID			
	Server ID			
Vendor ID				
	Product ID			
Major Version String	String Block Type (0)			
	String Block Length			
		Major Versi	on String	
Minor Version String	String Block Type (0)			
	String Block Length			
	Minor Version String			
Revision String	String Block Type (0)			
	String Block Length			
Revision String				

Byte	0	1	2	3
Bit	0 1 2 3 4 5 6 7	$\begin{array}{c ccccccccccccccccccccccccccccccccccc$	$\begin{array}{c ccccccccccccccccccccccccccccccccccc$	$\begin{array}{c ccccccccccccccccccccccccccccccccccc$
To Major	String Block Type (0) String Block Length			
String				
		To Major Ve	rsion String	
To Minor String		String Bloo	ck Type (0)	
Sung		String Blo	ock Length	
		To Minor Ve	rsion String	
To Revision String		String Bloc	ck Type (0)	
Sung		String Blo	ock Length	
		To Revisio	on String	
Build String		String Bloc	ck Type (0)	
	String Block Length			
		Build S	String	
Patch String		String Bloo	ck Type (0)	
		String Blo	ock Length	
		Patch S	String	
Extension String		String Bloo	ck Type (0)	
buing		String Blo	ock Length	
		Extension	n String	
OS UUID		Operating S	ystem UUID	
		Operating Syst	em UUID cont.	
	Operating System UUID cont.			
		Operating Syst	em UUID cont.	
List of Fixes		Generic List B	lock Type (31)	
Generic List Block Length				
		Fix List Da	ata Blocks*	

The following table describes the components of the User Product data block.

1

Field	Data Type	Description
User Product Data Block Type	uint32	Initiates a User Product data block. This value is 65 for version 4.10.x and 118 for version 5.0 - 5.0.x.
User Product Block Length	uint32	Total number of bytes in the User Product data block, including eight bytes for the user product block type and length fields, plus the number of bytes in the user product data that follows.
Source ID	uint32	Identification number of the source that imported the data.
Source Type	uint32	The source type of the source that supplied the data.
Generic List Block Type	uint32	Initiates a Generic List data block comprising IP Range Specification data blocks conveying IP address range data. This value is always 31.
Generic List Block Length	uint32	Number of bytes in the Generic List data block, including the list header and all encapsulated IP Range Specification data blocks.
IP Range Specification Data Blocks *	variable	IP Range Specification data blocks containing information about the IP address ranges for the user input. See IP Address Range Data Block for 5.2+, page 4-95 for a description of this data block.
Port	uint16	Port specified by the user.
Protocol	uint16	IANA protocol number specified by the user. For example:
		• 1 — ICMP
		• 4 — IP
		• 6 — TCP
		• 17 — UDP
Drop User	uint32	Indicates whether the user OS definition was deleted from the host:
Product		• 0 — No
		• 1 — Yes
String Block Type	uint32	Initiates a String data block containing the custom vendor name specified in the user input. This value is always 0.
String Block Length	uint32	Number of bytes in the custom vendor String data block, including eight bytes for the block type and length fields, plus the number of bytes in the vendor name.
Custom Vendor Name	string	The custom vendor name specified in the user input.
String Block Type	uint32	Initiates a String data block containing the custom product name specified in the user input. This value is always 0.
String Block Length	uint32	Number of bytes in the custom product String data block, including eight bytes for the block type and length fields, plus the number of bytes in the product name.
Custom Product Name	string	The custom product name specified in the user input.
String Block Type	uint32	Initiates a String data block containing the custom version specified in the user input. This value is always 0.

Table B-21 User Product Data Block Fields for 4.10.x, 5.0-5.0

Field	Data Type	Description
String Block Length	uint32	Number of bytes in the custom version String data block, including eight bytes for the block type and length fields, plus the number of bytes in the version.
Custom Version	string	The custom version specified in the user input.
Software ID	uint32	The identifier for a specific revision of a server or operating system in the Cisco database.
Server ID	uint32	The Cisco application identifier for the application protocol on the host server specified in user input.
Vendor ID	uint32	The identifier for the vendor of a third party operating system specified when the third party operating system is mapped to a Cisco 3D operating system definition.
Product ID	uint32	The product identification string of a third party operating system string specified when the third party operating system string is mapped to a Cisco 3D operating system definition.
String Block Type	uint32	Initiates a String data block containing the major version number of the Cisco 3D operating system definition that a third party operating system string in the user input is mapped to. This value is always 0.
String Block Length	uint32	Number of bytes in the major String data block, including eight bytes for the block type and length fields, plus the number of bytes in the version.
Major Version	string	Major version of the Cisco 3D operating system definition that a third party operating system string is mapped to.
String Block Type	uint32	Initiates a String data block containing the minor version number of the Cisco 3D operating system definition that a third party operating system string is mapped to. This value is always 0.
String Block Length	uint32	Number of bytes in the minor String data block, including eight bytes for the block type and length fields, plus the number of bytes in the version.
Minor Version	string	Minor version number of the Cisco 3D operating system definition that a third party operating system string in the user input is mapped to.
String Block Type	uint32	Initiates a String data block containing the revision number of the Cisco operating system definition that a third party operating system string in the user input is mapped to. This value is always 0.
String Block Length	uint32	Number of bytes in the revision String data block, including eight bytes for the block type and length fields, plus the number of bytes in the revision number.
Revision	string	Revision number of the Cisco 3D operating system definition that a third party operating system string in the user input is mapped to.
String Block Type	uint32	Initiates a String data block containing the last major version of the Cisco 3D operating system definition that a third party operating system string is mapped to. This value is always 0.

 Table B-21
 User Product Data Block Fields for 4.10.x, 5.0-5.0.x (continued)

1

Field	Data Type	Description
String Block Length	uint32	Number of bytes in the To Major String data block, including eight bytes for the block type and length fields, plus the number of bytes in the version.
To Major	string	Last version number in a range of major version numbers of the Cisco 3D operating system definition that a third party operating system string in the user input is mapped to.
String Block Type	uint32	Initiates a String data block containing the last minor version of the Cisco 3D operating system definition that a third party operating system string is mapped to. This value is always 0.
String Block Length	uint32	Number of bytes in the To Minor String data block, including eight bytes for the block type and length fields, plus the number of bytes in the version.
To Minor	string	Last version number in a range of minor version numbers of the Cisco 3D operating system definition that a third party operating system string in the user input is mapped to.
String Block Type	uint32	Initiates a String data block containing the Last revision number of the Cisco 3D operating system definition that a third party operating system string is mapped to. This value is always 0.
String Block Length	uint32	Number of bytes in the To Revision String data block, including eight bytes for the block type and length fields, plus the number of bytes in the revision number.
To Revision	string	Last revision number in a range of revision numbers of the Cisco 3D operating system definitions that a third party operating system string in the user input is mapped to.
String Block Type	uint32	Initiates a String data block containing the build number of the Cisco 3D operating system that the third party operating system string is mapped. This value is always 0.
String Block Length	uint32	Number of bytes in the build String data block, including eight bytes for the block type and length fields, plus the number of bytes in the build number.
Build	string	Build number of the Cisco 3D operating system that the third party operating system string in the user input is mapped to.
String Block Type	uint32	Initiates a String data block containing the patch number of the Cisco 3D operating system that the third party operating system string is mapped to. This value is always 0.
String Block Length	uint32	Number of bytes in the patch String data block, including eight bytes for the block type and length fields, plus the number of bytes in the patch number.
Patch	string	Patch number of the Cisco 3D operating system that the third party operating system string in the user input is mapped to.
String Block Type	uint32	Initiates a String data block containing the extension number of the Cisco 3D operating system that the third party operating system string is mapped. This value is always 0.

Table B-21	User Product Data Block Fields for 4.10.x, 5.0-5.0.x (continued)
	···· ···· ··· ··· ··· · · · · · · · ·

Field	Data Type	Description
String Block Length	uint32	Number of bytes in the extension String data block, including eight bytes for the block type and length fields, plus the number of bytes in the extension number.
Extension	string	Extension number of the Cisco 3D operating system that the third party operating system string in the user input is mapped to.
UUID	uint8 [x16]	Contains the unique identification number for the operating system.
Generic List Block Type	uint32	Initiates a Generic List data block comprising Fix List data blocks conveying user input data regarding what fixes have been applied to hosts in the specified IP address ranges. This value is always 31.
Generic List Block Length	uint32	Number of bytes in the Generic List data block, including the list header and all encapsulated Fix List data blocks.
Fix List Data Blocks *	variable	Fix List data blocks containing information about fixes applied to the hosts. See Fix List Data Block, page 4-102 for a description of this data block.

Table B-21 User Product Data Block Fields for 4.10.x, 5.0-5.0.x (continued)

Legacy User Login Data Blocks

See the following sections for more information:

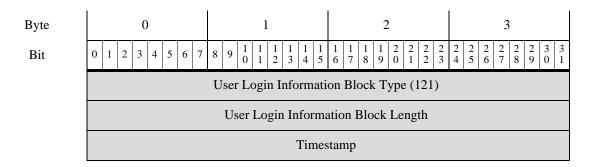
- User Login Information Data Block for 5.0 5.0.2, page B-121
- User Login Information Data Block 5.1-5.4.x, page B-123
- User Login Information Data Block 6.0.x, page B-125
- User Login Information Data Block 6.1.x, page B-128
- User Information Data Block for 5.x, page B-135

User Login Information Data Block for 5.0 - 5.0.2

The User Login Information data block is used in User Information Update messages and conveys changes in login information for a detected user. For more information, see User Information Update Message Block, page 4-62.

The User Login Information data block has a block type of 121 for version 5.0 - 5.0.2.

The graphic below shows the format of the User Login Information data block:



Byte	0 1 2 3		
Bit	0 1 2 3 4 5 6 7 8 9 1 1 1 1 1 1 1 1 1 1 1 1 1 1 2 2 2 2 2		
	IP Address		
User Name	String Block Type (0)		
Tunie	String Block Length		
	User Name		
	User ID		
	Application ID		
Email	String Block Type (0)		
	String Block Length		
	Email		

The following table describes the components of the User Login Information data block.

Table B-22	User Login Information Data Block Fields 5.0 - 5.0.2
------------	--

Field	Data Type	Description
User Login Information Block Type	uint32	Initiates a User Login Information data block. This value is 121 for version 5.0 - 5.0.2.
User Login Information Block Length	uint32	Total number of bytes in the User Login Information data block, including eight bytes for the user login information block type and length fields, plus the number of bytes in the user login information data that follows.
Timestamp	uint32	Timestamp of the event.
IP Address	uint8[4]	IP address from the host where the user was detected logging in, in IP address octets.
String Block Type	uint32	Initiates a String data block containing the username for the user. This value is always 0.
String Block Length	uint32	Number of bytes in the username String data block, including eight bytes for the block type and length fields, plus the number of bytes in the username.
Username	string	The user name for the user.
User ID	uint32	Identification number of the user.
Application ID	uint32	The application ID for the application protocol used in the connection that the login information was derived from.
String Block Type	uint32	Initiates a String data block containing the email address for the user. This value is always 0.

Field	Data Type	Description
String Block Length	uint32	Number of bytes in the email address String data block, including eight bytes for the block type and length fields, plus the number of bytes in the email address.
Email	string	The email address for the user.

Table B-22	User Login Information Data Block Fields 5.0 - 5.0.2 (continued)

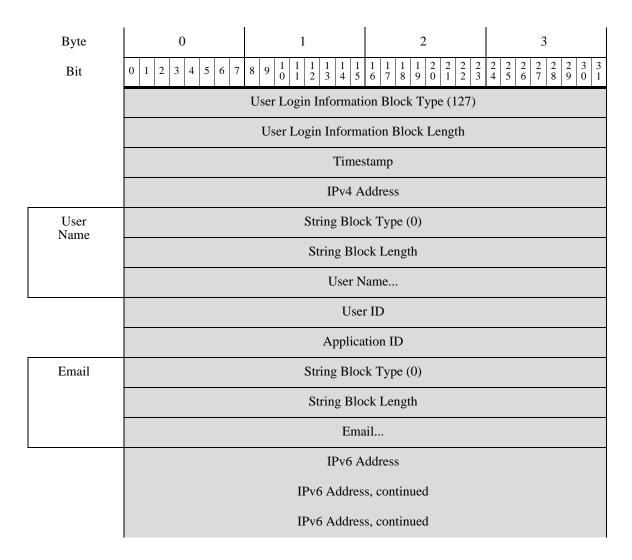
User Login Information Data Block 5.1-5.4.x

I

The User Login Information data block is used in User Information Update messages and conveys changes in login information for a detected user. For more information, see User Account Update Message Data Block, page 4-178.

The User Login Information data block has a block type of 73 for version 4.7 - 4.10.x, a block type of 121 in the series 1 group of blocks for version 5.0 - 5.0.2, and a block type of 127 in the series 1 group of blocks for version 5.1-5.4.x.

The graphic below shows the format of the User Login Information data block:



Byte	0	1	2	3
Bit	0 1 2 3 4 5 6 7	$\begin{array}{c ccccccccccccccccccccccccccccccccccc$	$\begin{array}{cccccccccccccccccccccccccccccccccccc$	$\begin{array}{cccccccccccccccccccccccccccccccccccc$
		IPv6 Addres	s, continued	
Reported By	Login Type		String Block Type (0)	
	String Block Type (0), cont.	String Block Length		
	String Block Length		Reported By	

The following table describes the components of the User Login Information data block.

 Table B-23
 User Login Information Data Block Fields

Field	Data Type	Description	
User Login Information Block Type	uint32	Initiates a User Login Information data block. This value is 127 for version 5.1+.	
User Login Information Block Length	uint32	Total number of bytes in the User Login Information data block, including eight bytes for the user login information block type and length fields, plus the number of bytes in the user login information data that follows.	
Timestamp	uint32	Timestamp of the event.	
IPv4 Address	uint32	This field is reserved but no longer populated. The IPv4 address is stored in the IPv6 Address field. See IP Addresses, page 1-4 for more information.	
String Block Type	uint32	Initiates a String data block containing the username for the user This value is always 0.	
String Block Length	uint32	Number of bytes in the username String data block, including eight bytes for the block type and length fields, plus the number of bytes in the username.	
Username	string	The user name for the user.	
User ID	uint32	Identification number of the user.	
Application ID	uint32	The application ID for the application protocol used in the connection that the login information was derived from.	
String Block Type	uint32	Initiates a String data block containing the email address for the user. This value is always 0.	
String Block Length	uint32	Number of bytes in the email address String data block, including eight bytes for the block type and length fields, plus the number of bytes in the email address.	
Email	string	The email address for the user.	
IPv6 Address	uint8[16]	IPv6 address from the host where the user was detected logging in, in IP address octets.	

Field	Data Type	Description	
Login Type	uint8	The type of user login detected.	
String Block Type	uint32	Initiates a String data block containing the Reported By value. This value is always 0.	
String Block Length	uint32	Number of bytes in the Reported By String data block, including eight bytes for the block type and length fields, plus the number of bytes in the Reported By field.	
Reported By	string	The name of the Active Directory server reporting a login.	

Table B-23	User Login Information Data Block Fields (continued)
------------	--

User Login Information Data Block 6.0.x

The User Login Information data block is used in User Information Update messages and conveys changes in login information for a detected user. For more information, see User Account Update Message Data Block, page 4-178.

he User Login Information data block has a block type of 159 for version 6.0.x. It has new ISE integration endpoint profile, Security Intelligence fields.

The User Login Information data block has a block type of 73 for version 4.7 - 4.10.x, a block type of 121 in the series 1 group of blocks for version 5.0 - 5.0.2, and a block type of 127 in the series 1 group of blocks for version 5.1+. See User Login Information Data Block 5.1-5.4.x, page B-123 for more information.

The graphic below shows the format of the User Login Information data block:

Byte	0	1	2	3	
Bit	0 1 2 3 4 5 6 7	$8 \ 9 \ 1 \ 1 \ 1 \ 1 \ 1 \ 1 \ 1 \ 1 \ 1$	$\begin{array}{cccccccccccccccccccccccccccccccccccc$	$\begin{array}{cccccccccccccccccccccccccccccccccccc$	
	User Login Information Block Type (159)				
	User Login Information Block Length				
	Timestamp				
	IPv4 Address				
User Name	String Block Type (0)				
i (unite	String Block Length				
		User N	ame		
Domain	String Block Type (0)				
	String Block Length				
		Doma	ain		
		User	r ID		

Byte	0	1	2 3		
Bit	0 1 2 3 4 5 6 7	$\begin{array}{c ccccccccccccccccccccccccccccccccccc$	$\begin{array}{cccccccccccccccccccccccccccccccccccc$		
	Realm ID				
	Endpoint Profile ID				
	Security Group ID				
		Prote	ocol		
Email		String Bloc	k Type (0)		
		String Blo	ck Length		
		Ema	ul		
	IPv6 Address				
	IPv6 Address, continued				
	IPv6 Address, continued				
	IPv6 Address, continued				
	Location IPv6 Address				
	Location IPv6 Address, continued				
	Location IPv6 Address, continued				
	Location IPv6 Address, continued				
Reported By	Login Type	Auth. Type	String Block Type (0)		
	String Block	Гуре (0), cont.	String Block Length		
	String Block	Length, cont.	Reported By		

The following table describes the components of the User Login Information data block.

 Table B-24
 User Login Information Data Block Fields

Field	Data Type	Description
User Login Information Block Type	uint32	Initiates a User Login Information data block. This value is 159 for version 6.0.x.
User Login Information Block Length	uint32	Total number of bytes in the User Login Information data block, including eight bytes for the user login information block type and length fields, plus the number of bytes in the user login information data that follows.
Timestamp	uint32	Timestamp of the event.

Field Data Type		Description	
IPv4 Address	uint32	This field is reserved but no longer populated. The IPv4 address is stored in the IPv6 Address field. See IP Addresses, page 1-4 for more information.	
String Block Type	uint32	Initiates a String data block containing the username for the user. This value is always 0.	
String Block Length	uint32	Number of bytes in the username String data block, including eight bytes for the block type and length fields, plus the number of bytes in the username.	
Username	string	The user name for the user.	
String Block Type	uint32	Initiates a String data block containing the domain. This value is always 0.	
String Block Length	uint32	Number of bytes in the username String data block, including eight bytes for the block type and length fields, plus the number of bytes in the domain.	
Domain	string	Domain in which the user logged in.	
User ID	uint32	Identification number of the user.	
Realm ID	uint32	Integer ID which corresponds to an identity realm.	
Endpoint Profile ID	uint32	ID number of the type of device used by the connection endpoint This is unique for each DC and resolved in metadata.	
Security Group ID	uint32	ID number of the network traffic group.	
Protocol	uint32	 Protocol used to detect or report the user. Possible values are: 165 - FTP 426 - SIP 547 - AOL Instant Messenger 683 - IMAP 710 - LDAP 767 - NTP 773 - Oracle Database 788 - POP3 1755 - MDNS 	
String Block Type	uint32	Initiates a String data block containing the email address for the user. This value is always 0.	
String Block Length	uint32	Number of bytes in the email address String data block, including eight bytes for the block type and length fields, plus the number of bytes in the email address.	
Email	string	The email address for the user.	
IPv6 Address	uint8[16]	IPv6 address from the host where the user was detected logging in, in IP address octets.	
Location IPv6 Address	uint8[16]	Most recent IP address on which the user logged in. Can be either an IPv4 or IPv6 address.	

 Table B-24
 User Login Information Data Block Fields (continued)

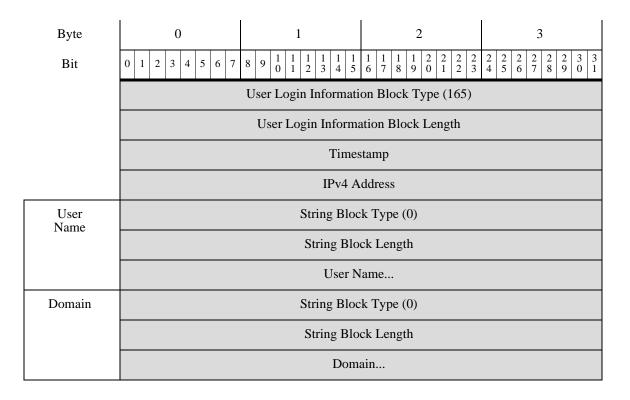
Field	Data Type	Description	
Login Type	uint8	The type of user login detected.	
Authentication Type	uint8	Type of authentication used by the user. Values may be:	
		• 0 - no authorization required	
		• 1 - passive authentication, AD agent, or ISE session	
		• 2 - captive portal successful authentication	
		• 3 - captive portal guest authentication	
		• 4 - captive portal failed authentication	
String Block Type	uint32	Initiates a String data block containing the Reported By value. This value is always 0.	
String Block Length	uint32	Number of bytes in the Reported By String data block, including eight bytes for the block type and length fields, plus the number of bytes in the Reported By field.	
Reported By	string	The name of the Active Directory server reporting a login.	

Table B-24	User Login Information Data Block Fields (continued)
I ADIE D-24	Oser Login information Data Block Fields (continued)

User Login Information Data Block 6.1.x

The User Login Information data block has a block type of 165 in the series 1 group of blocks for version 6.1+. It has new port and tunneling fields. It supersedes block type 159. See User Login Information Data Block 6.0.x, page B-125 for more information. It is superseded by block type 167.

The graphic below shows the format of the User Login Information data block:



Byte	0	1	2 3
Bit	0 1 2 3 4 5 6 7	$\begin{array}{c ccccccccccccccccccccccccccccccccccc$	$\begin{array}{c ccccccccccccccccccccccccccccccccccc$
		User	ID
		Realr	n ID
		Endpoint I	Profile ID
		Security (Group ID
		Proto	ocol
	Ро	ort	Range Start
	Start	Port	End Port
Email	String Block Type (0)		
	String Block Length		
	Email		
	IPv6 Address		
	IPv6 Address, continued		
	IPv6 Address, continued		
	IPv6 Address, continued		
	Location IPv6 Address		
	Location IPv6 Address, continued		
	Location IPv6 Address, continued		
	Location IPv6 Address, continued		
Reported By	Login Type	Auth. Type	String Block Type (0)
	String Block T	••	String Block Length
	String Block Length, cont.		Reported By

The following table describes the components of the User Login Information data block.

1

Field Data Type Description		Description	
User Login Information Block Type	uint32	Initiates a User Login Information data block. This value is 165 for version 6.1+.	
User Login Information Block Length	uint32	Total number of bytes in the User Login Information data block, including eight bytes for the user login information block type and length fields, plus the number of bytes in the user login information data that follows.	
Timestamp	uint32	Timestamp of the event.	
IPv4 Address	uint32	This field is reserved but no longer populated. The IPv4 address is stored in the IPv6 Address field. See IP Addresses, page 1-4 for more information.	
String Block Type	uint32	Initiates a String data block containing the username for the user. This value is always 0.	
String Block Length	uint32	Number of bytes in the username String data block, including eight bytes for the block type and length fields, plus the number of bytes in the username.	
Username	string	The user name for the user.	
String Block Type	uint32	Initiates a String data block containing the domain. This value is always 0.	
String Block Length	uint32	Number of bytes in the username String data block, including eight bytes for the block type and length fields, plus the number of bytes in the domain.	
Domain	string	Domain in which the user logged in.	
User ID	uint32	Identification number of the user.	
Realm ID	uint32	Integer ID which corresponds to an identity realm.	
Endpoint Profile ID	uint32	ID number of the type of device used by the connection endpoint. This is unique for each DC and resolved in metadata.	
Security Group ID	uint32	ID number of the network traffic group.	
Protocol	uint32	Protocol used to detect or report the user. Possible values are:	
		• 165 - FTP	
		• 426 - SIP	
		• 547 - AOL Instant Messenger	
		• 683 - IMAP	
		• 710 - LDAP	
		• 767 - NTP	
		• 773 - Oracle Database	
		• 788 - POP3	
		• 1755 - MDNS	
Port	uint16	The port number on which the user was detected.	

Table B-25	User Login Information Data Block Fields
------------	--

Field	Data Type	Description	
Range Start	uint16	The start port in the port range used by the TS Agent.	
Start Port	uint16	The start port in the range the TS Agent assigned to the individual user.	
End Port	uint16	The end port in the range the TS Agent assigned to the individual user.	
String Block Type	uint32	Initiates a String data block containing the email address for the user. This value is always 0.	
String Block Length	uint32	Number of bytes in the email address String data block, including eight bytes for the block type and length fields, plus the number of bytes in the email address.	
Email	string	The email address for the user.	
IPv6 Address	uint8[16]	IPv6 address from the host where the user was detected logging in, in IP address octets.	
Location IPv6 Address	uint8[16]	Most recent IP address on which the user logged in. Can be either an IPv4 or IPv6 address.	
Login Type	uint8	The type of user login detected.	
Authentication Type	uint8	Type of authentication used by the user. Values may be:	
		• 0 - no authorization required	
		• 1 - passive authentication, AD agent, or ISE session	
		• 2 - captive portal successful authentication	
		• 3 - captive portal guest authentication	
		• 4 - captive portal failed authentication	
String Block Type	uint32	Initiates a String data block containing the Reported By value. This value is always 0.	
String Block Length	uint32	Number of bytes in the Reported By String data block, including eight bytes for the block type and length fields, plus the number of bytes in the Reported By field.	
Reported By	string	The name of the Active Directory server reporting a login.	

User Login Information Data Block 6.1.x

ſ

The User Login Information data block is used in User Information Update messages and conveys changes in login information for a detected user. For more information, see User Information Update Message Block, page 4-62.

The User Login Information data block has a block type of 165 in the series 1 group of blocks for version 6.1x. It has new port and tunneling fields. It supersedes block type 159. It is superseded by block type 167. See User Login Information Data Block 6.0.x, page B-125 for more information.

The graphic below shows the format of the User Login Information data block:

Byte	0 1	2 3		
Bit	$\begin{array}{c ccccccccccccccccccccccccccccccccccc$			
	User Login Information Block Type (165)			
	User Login Information Block Length			
	Timestamp			
	IF	Pv4 Address		
User Name	String	Block Type (0)		
	String	g Block Length		
	U	ser Name		
Domain	String	Block Type (0)		
	String	g Block Length		
	Domain			
	User ID			
	Realm ID			
	Endpoint Profile ID			
	Security Group ID			
	Protocol			
	Port Range Start			
	Start Port End Port			
Email	String Block Type (0)			
	String Block Length			
	Email			
	IPv6 Address			
	IPv6 Address, continued IPv6 Address, continued			
	IPv6 Address, continued			
	Location IPv6 Address			

Byte	0	1	2	3	
Bit	0 1 2 3 4 5 6 7	$\begin{array}{c ccccccccccccccccccccccccccccccccccc$	$\begin{array}{cccccccccccccccccccccccccccccccccccc$	$\begin{array}{c ccccccccccccccccccccccccccccccccccc$	
	Location IPv6 Address, continued				
		Location IPv6 Ac	ldress, continued		
	Location IPv6 Address, continued				
Reported By	Login Type Auth. Type		String Block Type (0)		
	String Block Type (0), cont. String Block Length				
	String Block Length, cont. Reported By			ed By	
Domain	String Block Type (0)				
	String Block Length				
	Description				

The following table describes the components of the User Login Information data block.

Field	Data Type	Description	
User Login Information Block Type	uint32	Initiates a User Login Information data block. This value is 165 for version 6.2+.	
User Login Information Block Length	uint32	Total number of bytes in the User Login Information data block, including eight bytes for the user login information block type and length fields, plus the number of bytes in the user login information data that follows.	
Timestamp	uint32	Timestamp of the event.	
IPv4 Address	uint32	This field is reserved but no longer populated. The IPv4 address is stored in the IPv6 Address field. See IP Addresses, page 1-4 for more information.	
String Block Type	uint32	Initiates a String data block containing the username for the user. This value is always 0.	
String Block Length	uint32	Number of bytes in the username String data block, including eight bytes for the block type and length fields, plus the number of bytes in the username.	
Username	string	The user name for the user.	
String Block Type	uint32	Initiates a String data block containing the domain. This value is always 0.	
String Block Length	uint32	Number of bytes in the username String data block, including eight bytes for the block type and length fields, plus the number of bytes in the domain.	

Table B-26 User Lo	in Information Data	a Block Fields
--------------------	---------------------	----------------

1

Field	Data Type	Description	
Domain	string	Domain in which the user logged in.	
User ID	uint32	Identification number of the user.	
Realm ID	uint32	Integer ID which corresponds to an identity realm.	
Endpoint Profile ID	uint32	ID number of the type of device used by the connection endpoint. This is unique for each DC and resolved in metadata.	
Security Group ID	uint32	ID number of the network traffic group.	
Protocol	uint32	Protocol used to detect or report the user. Possible values are:	
		• 165 - FTP	
		• 426 - SIP	
		• 547 - AOL Instant Messenger	
		• 683 - IMAP	
		• 710 - LDAP	
		• 767 - NTP	
		• 773 - Oracle Database	
		• 788 - POP3	
		• 1755 - MDNS	
Port	uint16	The port number on which the user was detected.	
Range Start	uint16	The start port in the port range used by the TS Agent.	
Start Port	uint16	The start port in the range the TS Agent assigned to the individual user.	
End Port	uint16	The end port in the range the TS Agent assigned to the individual user.	
String Block Type	uint32	Initiates a String data block containing the email address for the user. This value is always 0.	
String Block Length	uint32	Number of bytes in the email address String data block, including eight bytes for the block type and length fields, plus the number of bytes in the email address.	
Email	string	The email address for the user.	
IPv6 Address	uint8[16]	IPv6 address from the host where the user was detected logging in, in IP address octets.	
Location IPv6 Address	uint8[16]	Most recent IP address on which the user logged in. Can be either an IPv4 or IPv6 address.	
Login Type	uint8	The type of user login detected.	
Authentication Type	uint8	Type of authentication used by the user. Values may be:	
		• 0 - no authorization required	
		• 1 - passive authentication, AD agent, or ISE session	
		• 2 - captive portal successful authentication	
		• 3 - captive portal guest authentication	
		• 4 - captive portal failed authentication	

Field	Data Type	Description	
String Block Type	uint32	Initiates a String data block containing the Reported By value. This value is always 0.	
String Block Length	uint32	Number of bytes in the Reported By String data block, including eight bytes for the block type and length fields, plus the number of bytes in the Reported By field.	
Reported By	string	The name of the Active Directory server reporting a login.	

Table B-26	User Login Information Data Block Fields (continued)
------------	--

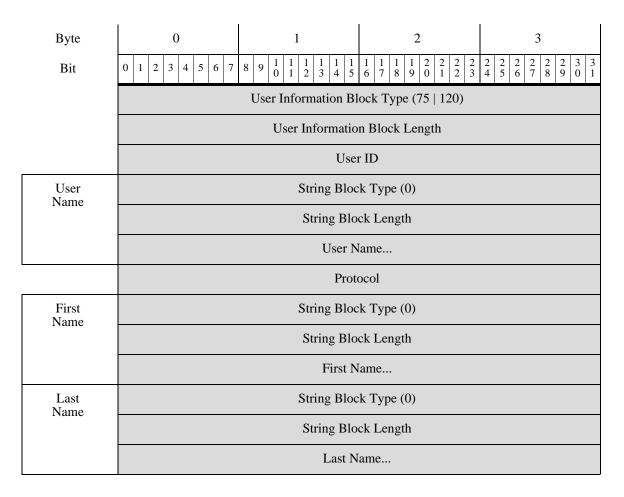
User Information Data Block for 5.x

I

The User Information data block is used in User Modification messages and conveys information for a user detected, removed, or dropped. For more information, see User Modification Messages, page 4-61

The User Information data block has a block type of 75 in the series 1 group of blocks for version 4.7 - 4.10.x and a block type of 120 in the series 1 group of blocks for 5.x. The structures are the same for block types 75 and 120.

The following diagram shows the format of the User Information data block:



Byte	0 1 2 3		
Bit	0 1 2 3 4 5 6 7 8 9 1 1 1 1 1 1 1 1 1 1 1 1 1 2 2 2 2 2 2	3 1	
Email	String Block Type (0)		
	String Block Length		
	Email		
Department	String Block Type (0)		
	String Block Length		
	Department		
Phone	String Block Type (0)		
	String Block Length		
	Phone		

The following table describes the components of the User Information data block.

Field	Data Type	Description	
User Information Block Type	uint32	Initiates a User Information data block. This value is 75 for version 4.7 - 4.10.x and a value of 120 for 5.0+.	
User Information Block Length	uint32	Total number of bytes in the User Information data block, including eight bytes for the user information block type and length fields plus the number of bytes in the user information data that follows.	
User ID	uint32	Identification number of the user.	
String Block Type	uint32	Initiates a String data block containing the username for the user. This value is always 0.	
String Block Length	uint32	Number of bytes in the username String data block, including eight bytes for the block type and length fields plus the number of bytes in the username.	
Username	string	The username for the user.	
Protocol	uint32	The protocol for the packet containing the user information.	
String Block Type	uint32	Initiates a String data block containing the first name of the user. This value is always 0.	
String Block Length	uint32	Number of bytes in the first name String data block, including eight bytes for the block type and length fields plus the number of bytes in the first name.	
First Name	string	The first name for the user.	
String Block Type	uint32	Initiates a String data block containing the last name for the user. This value is always 0.	

 Table B-27
 User Information Data Block Fields

Field	Data Type	Description	
String Block Length	uint32	Number of bytes in the user last name String data block, including eight bytes for the block type and length fields, plus the number of bytes in the last name.	
Last Name	string	The last name for the user.	
String Block Type	uint32	Initiates a String data block containing the email address for the user. This value is always 0.	
String Block Length	uint32	Number of bytes in the email address String data block, including eight bytes for the block type and length fields, plus the number of bytes in the email address.	
Email	string	The email address for the user.	
String Block Type	uint32	Initiates a String data block containing the department for the user. This value is always 0.	
String Block Length	uint32	Number of bytes in the department String data block, including eight bytes for the block type and length fields, plus the number of bytes in the department.	
Department	string	The department for the user.	
String Block Type	uint32	Initiates a String data block containing the phone number for the user. This value is always 0.	
String Block Length	uint32	Number of bytes in the phone number String data block, including eight bytes for the block type and length fields, plus the number of bytes in the phone number.	
Phone	string	The phone number for the user.	

Table B-27	User Information Data Block Fields (continued)

Legacy Host Profile Data Blocks

See the following sections for more information:

• Host Profile Data Block for 5.0 - 5.0.2, page B-137

Host Profile Data Block for 5.0 - 5.0.2

The following diagram shows the format of a Host Profile data block in versions 5.0 to 5.0.2. The Host Profile data block also does not include a host criticality value, but does include a VLAN presence indicator. In addition, a Host Profile data block can convey a NetBIOS name for the host. This Host Profile data block has a block type of 91.



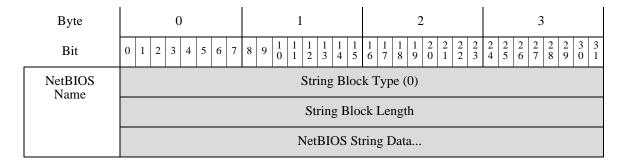
ſ

An asterisk(*) next to a block type field in the following diagram indicates the message may contain zero or more instances of the series 1 data block.

1

Byte	0	1	2	3	
Bit	0 1 2 3 4 5 6 7	8 9 1 1 1 1 1 1 1 1 0 1 2 3 4 5	$\begin{array}{cccccccccccccccccccccccccccccccccccc$	$\begin{array}{cccccccccccccccccccccccccccccccccccc$	
		Host Profile Bl	lock Type (91)		
		Host Profile I	Block Length		
		IP Ad	dress		
Server Fingerprints	Hops	Primary/Secondary	Generic List B	lock Type (31)	
	Generic List Block	k Type, continued	Generic List l	Block Length	
	Generic List Block	Length, continued	Server Fingerpri	nt Data Blocks*	
Client Fingerprints		Generic List B	lock Type (31)		
6° 1		Generic List l	Block Length		
		Client Fingerpri	nt Data Blocks*		
SMB Fingerprints		Generic List B	lock Type (31)		
	Generic List Block Length				
	SMB Fingerprint Data Blocks*				
DHCP Fingerprints	Generic List Block Type (31)				
	Generic List Block Length				
	DHCP Fingerprint Data Blocks*				
	List Block Type (11)			List of TCP Servers	
	List Block Length				
TCP Server Block*	Server Block Type (36)				
	Server Block Length				
	TCP Server Data				
	List Block Type (11)			List of UDP Servers	
	List Block Length				
UDP Server Block*		Server Block	x Type (36)*		
	Server Block Length				
	UDP Server Data				

Byte	0	1 2	3	
Bit	0 1 2 3 4 5 6 7	8 9 1 1 1 1 1 1 1 1 1 1 1 1 1 1 2 2 2 2 2	$\begin{array}{cccccccccccccccccccccccccccccccccccc$	
		List Block Type (11)		List of Network
		List Block Length		Protocols
Network Protocol		Protocol Block Type (4)*		
Block*		Protocol Block Length		
		Network Protocol Data		
		List Block Type (11)		List of Transport
		List Block Length		Protocols
Transport Protocol		Protocol Block Type (4)*		
Block*		Protocol Block Length		
		Transport Protocol Data		
	List Block Type (11)			List of MAC Addresses
MAC Address Block*				
	MAC Address Data			
	Host Last Seen			
		Host Type		
	VLAN Presence	VLAN ID	VLAN Type	
	VLAN Priority	Generic List Block Type (31)	List of Client Applications
	Generic List Block Type, continued	Generic List Block Leng	th	
Client App Data	Generic List Block Length, continued	Client Application Block Type	* (112)*	
	Client App Block Type (29)*, con't	Client Application Block Le	ength	
	Client Application Block Length, con't	Client Application Data.		



The following table describes the fields of the host profile data block returned by version 4.9 to version 5.0.2.

Field	Data Type	Description		
Host Profile Block Type	uint32	Initiates the Host Profile data block for 4.9 to 5.0.2. This data block has a block type of 91.		
Host Profile Block Length	uint32	Number of bytes in the Host Profile data block, including eight bytes for the host profile block type and length fields, plus the number of bytes included in the host profile data that follows.		
IP Address	uint8[4]	IP address of the host described in the profile, in IP address octets.		
Hops	uint8	Number of hops from the host to the device.		
Primary/ Secondary	uint8	Indicates whether the host is in the primary or secondary network of the device that detected it:		
		• 0 — Host is in the primary network.		
		• 1 — Host is in the secondary network.		
Generic List Block Type	uint32	Initiates a Generic List data block comprising Operating System Fingerprint data blocks conveying fingerprint data identified using a server fingerprint. This value is always 31.		
Generic List Block Length	uint32	Number of bytes in the Generic List data block, including the list header and all encapsulated Operating System Fingerprint data blocks.		
Operating System Fingerprint (Server Fingerprint) Data Blocks *	variable	Operating System Fingerprint data blocks containing information about the operating system on a host identified using a server fingerprint. See Operating System Fingerprint Data Block for 5.0 - 5.0.2, page B-144 for a description of this data block.		
Generic List Block Type	uint32	Initiates a Generic List data block comprising Operating System Fingerprint data blocks conveying fingerprint data identified using a client fingerprint. This value is always 31.		
Generic List Block Length	uint32	Number of bytes in the Generic List data block, including the list header and all encapsulated Operating System Fingerprint data blocks.		

 Table B-28
 Host Profile Data Block for 5.0 - 5.0.2 Fields

Field	Data Type	Description	
Operating System Fingerprint (Client Fingerprint) Data Blocks *	variable	Operating System Fingerprint data blocks containing information about the operating system on a host identified using a client fingerprint. See Operating System Fingerprint Data Block for 5.0 - 5.0.2, page B-144 for a description of this data block.	
Generic List Block Type	uint32	Initiates a Generic List data block comprising Operating System Fingerprint data blocks conveying fingerprint data identified using an SMB fingerprint. This value is always 31.	
Generic List Block Length	uint32	Number of bytes in the Generic List data block, including the list header and all encapsulated Operating System Fingerprint data blocks.	
Operating System Fingerprint (SMB Fingerprint) Data Blocks *	variable	Operating System Fingerprint data blocks containing information about the operating system on a host identified using an SMB fingerprint. See Operating System Fingerprint Data Block for 5.0 - 5.0.2, page B-144 for a description of this data block.	
Generic List Block Type	uint32	Initiates a Generic List data block comprising Operating System Fingerprint data blocks conveying fingerprint data identified using a DHCP fingerprint. This value is always 31.	
Generic List Block Length	uint32	Number of bytes in the Generic List data block, including the list header and all encapsulated Operating System Fingerprint data blocks.	
Operating System Fingerprint (DHCP Fingerprint) Data Blocks *	variable	Operating System Fingerprint data blocks containing information about the operating system on a host identified using a DHCP fingerprint. See Operating System Fingerprint Data Block for 5.0 - 5.0.2, page B-144 for a description of this data block.	
List Block Type	uint32	Initiates a List data block comprising Server data blocks conveying TCP server data. This value is always 11.	
List Block Length	uint32	Number of bytes in the list. This number includes the eight bytes of the list block type and length fields, plus all encapsulated Server data blocks.	
		This field is followed by zero or more Server data blocks.	
Server Block Type	uint32	Initiates a Server data block. This value is always 89.	
Server Block Length	uint32	Number of bytes in the Server data block, including eight bytes for the server block type and length fields, plus the number of bytes of TCP server data that follows.	
TCP Server Data	variable	Data fields describing a TCP server (as documented for earlier versions of the product).	
List Block Type	uint32	Initiates a List data block comprising Server data blocks conveying UDP server data. This value is always 11.	

 Table B-28
 Host Profile Data Block for 5.0 - 5.0.2 Fields (continued)

1

Field	Data Type	Description	
List Block Length	uint32	Number of bytes in the list. This number includes the eight bytes of the list block type and length fields, plus all encapsulated Server data blocks.	
		This field is followed by zero or more Server data blocks.	
Server Block Type	uint32	Initiates a Server data block describing a UDP server. This value is always 89.	
Server Block Length	uint32	Number of bytes in the Server data block, including eight bytes for the server block type and length fields, plus the number of bytes of UDP server data that follows.	
UDP Server Data	variable	Data fields describing a UDP server (as documented for earlier versions of the product).	
List Block Type	uint32	Initiates a List data block comprising Protocol data blocks conveying network protocol data. This value is always 11.	
List Block Length	uint32	Number of bytes in the list. This number includes the eight bytes of the list block type and length fields, plus all encapsulated Protocol data blocks.	
		This field is followed by zero or more Protocol data blocks.	
Protocol Block Type	uint32	Initiates a Protocol data block describing a network protocol. This value is always 4.	
Protocol Block Length	uint32	Number of bytes in the Protocol data block, including eight bytes for the protocol block type and length fields, plus the number of bytes in the protocol data that follows.	
Network Protocol Data	uint16	Data field containing a network protocol number, as documented in Protocol Data Block, page 4-75.	
List Block Type	uint32	Initiates a List data block comprising Protocol data blocks conveying transport protocol data. This value is always 11.	
List Block Length	uint32	Number of bytes in the list. This number includes the eight bytes of the list block type and length fields, plus all encapsulated Protocol data blocks.	
		This field is followed by zero or more transport protocol data blocks.	
Protocol Block Type	uint32	Initiates a Protocol data block describing a transport protocol. This value is always 4.	
Protocol Block Length	uint32	Number of bytes in the protocol data block, including eight bytes for the protocol block type and length, plus the number of bytes in the protocol data that follows.	
Transport Protocol Data	variable	Data field containing a transport protocol number, as documented in Protocol Data Block, page 4-75.	
List Block Type	uint32	Initiates a List data block comprising MAC Address data blocks. This value is always 11.	
List Block Length	uint32	Number of bytes in the list, including the list header and all encapsulated MAC Address data blocks.	

Field	Data Type	Description	
Host MAC Address Block Type	uint32	Initiates a Host MAC Address data block. This value is always 95.	
Host MAC Address Block Length	uint32	Number of bytes in the Host MAC Address data block, including eight bytes for the Host MAC address block type and length fields, plus the number of bytes in the Host MAC address data that follows.	
Host MAC Address Data	variable	Host MAC address data fields described in Host MAC Address 4.9+, page 4-115.	
Host Last Seen	uint32	UNIX timestamp that represents the last time the system detected host activity.	
Host Type	uint32	Indicates the host type. The following values may appear:	
		• 0 — Host	
		• 1 — Router	
		• 2 — Bridge	
		• 3 — NAT device	
		• 4 — LB (load balancer)	
VLAN Presence	uint8	Indicates whether a VLAN is present:	
		• 0—Yes	
		• 1 — No	
VLAN ID	uint16	VLAN identification number that indicates which VLAN the host is a member of.	
VLAN Type	uint8	Type of packet encapsulated in the VLAN tag.	
VLAN Priority	uint8	Priority value included in the VLAN tag.	
Generic List Block Type	uint32	Initiates a Generic List data block comprising Client Application data blocks conveying client application data. This value is always 31.	
Generic List Block Length	uint32	Number of bytes in the Generic List data block, including the list header and all encapsulated client application data blocks.	
Client Application Block Type	uint32	Initiates a client application block. This value is always 5.	
Client Application Block Length	uint32	Number of bytes in the client application block, including eight bytes for the client application block type and length fields, plus the number of bytes in the client application data that follows.	
Client Application Data	variable	Client application data fields describing a client application, as documented in Host Client Application Data Block for 5.0+, page 4-155.	
String Block Type	uint32	Initiates a string data block for the NetBIOS name. This value is set to 0 to indicate string data.	

 Table B-28
 Host Profile Data Block for 5.0 - 5.0.2 Fields (continued)

I

Field	Data Type	Description
String Block Length	uint32	Indicates the number of bytes in the NetBIOS name data block, including eight bytes for the string block type and length, plus the number of bytes in the NetBIOS name.
NetBIOS String Data	Variable	Contains the NetBIOS name of the host described in the host profile.

Table B-28 Host Profile Data Block for 5.0 - 5.0.2 Fields (continued)

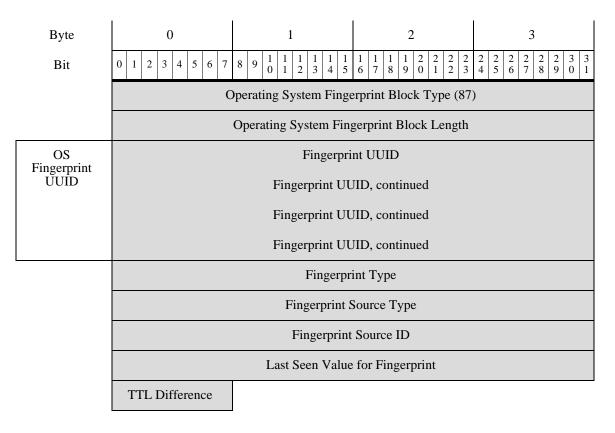
Legacy OS Fingerprint Data Blocks

See the following sections for more information:

• Operating System Fingerprint Data Block for 5.0 - 5.0.2, page B-144

Operating System Fingerprint Data Block for 5.0 - 5.0.2

The Operating System Fingerprint data block has a block type of 87. The block includes a fingerprint Universally Unique Identifier (UUID), as well as the fingerprint type, the fingerprint source type, and the fingerprint source ID. The following diagram shows the format of an Operating System Fingerprint data block for version 5.0 to version 5.0.2.



The following table describes the fields of the operating system fingerprint data block.

Field	Data Type	Description
Operating System Fingerprint Data Block Type	uint32	Initiates the operating system data block. This value is always 87.
Operating System Data Block Length	uint32	Number of bytes in the Operating System Fingerprint data block. This value should always be 41: eight bytes for the data block type and length fields, sixteen bytes for the fingerprint UUID value, four bytes for the fingerprint type, four bytes for the fingerprint source type, four bytes for the fingerprint source ID, four bytes for the last seen value, and one byte for the TTL difference.
Fingerprint UUID	uint8[16]	Fingerprint identification number, in octets, that acts as a unique identifier for the operating system. The fingerprint UUID maps to the operating system name, vendor, and version in the vulnerability database (VDB).
Fingerprint Type	uint32	Indicates the type of fingerprint.
Fingerprint Source Type	uint32	Indicates the type (i.e., user or scanner) of the source that supplied the operating system fingerprint.
Fingerprint Source ID	uint32	Indicates the ID of the source that supplied the operating system fingerprint.
Last Seen	uint32	Indicates when the fingerprint was last seen in traffic.
TTL Difference	uint8	Indicates the difference between the TTL value in the fingerprint and the TTL value seen in the packet used to fingerprint the host.

Table B-29	Operating System Fingerprint Data Block Fields
------------	---

Legacy Connection Data Structures

ſ

For more information, see the following sections:

- Connection Statistics Data Block 5.0 5.0.2, page B-146
- Connection Statistics Data Block 5.1, page B-150
- Connection Statistics Data Block 5.2.x, page B-156
- Connection Chunk Data Block for 5.0 5.1, page B-162
- Connection Chunk Data Block for 5.1.1-6.0.x, page B-163
- Connection Statistics Data Block 5.1.1.x, page B-165
- Connection Statistics Data Block 5.3, page B-171
- Connection Statistics Data Block 5.3.1, page B-178
- Connection Statistics Data Block 5.4, page B-185
- Connection Statistics Data Block 5.4.1, page B-198
- Connection Statistics Data Block 6.0.x, page B-211
- Connection Statistics Data Block 6.1.x, page B-226
- Connection Statistics Data Block 6.2-6.7.x, page B-243

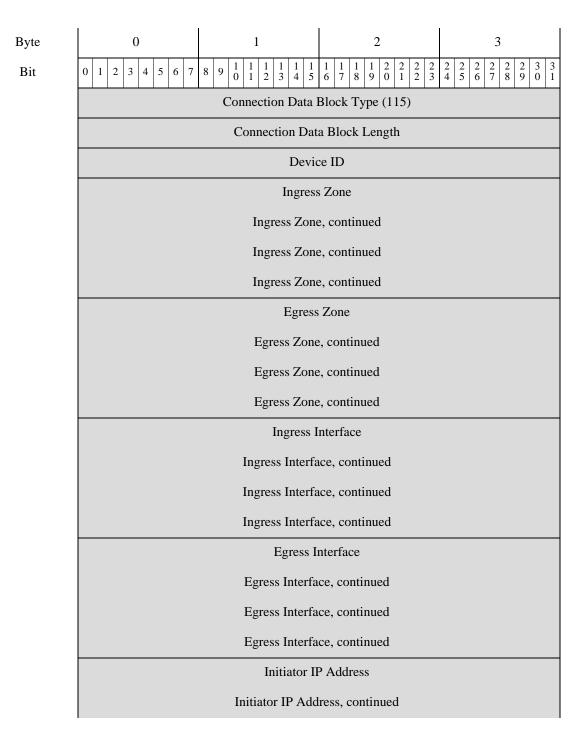
::

Connection Statistics Data Block 5.0 - 5.0.2

The Connection Statistics data block is used in Connection Data messages. The Connection Statistics data block for version 5.0 - 5.0.2 has a block type of 115.

For more information on the Connection Statistics Data message, see Connection Statistics Data Message, page 4-53.

The following diagram shows the format of a Connection Statistics data block for 5.0 - 5.0.2:



Γ

Byte	0	1	2	3					
Bit	0 1 2 3 4 5 6 7	$\begin{array}{c ccccccccccccccccccccccccccccccccccc$	$\begin{array}{cccccccccccccccccccccccccccccccccccc$	$\begin{array}{cccccccccccccccccccccccccccccccccccc$					
	Initiator IP Address, continued								
		Initiator IP Address, continued							
		Responder	IP Address						
		Responder IP Ad	dress, continued						
		Responder IP Ad	dress, continued						
		Responder IP Ad	dress, continued						
		Policy R	evision						
		Policy Revision	on, continued						
		Policy Revision	on, continued						
		Policy Revision	on, continued						
		Rule ID							
	Rule Action								
	Initiator Port Responder Port								
	TCP	Flags	Protocol	NetFlow Source					
		NetFlow Sour	ce, continued						
	NetFlow Source, continued								
	NetFlow Source, continued								
	NetFlow Source, continued First Pkt Time								
	First Packet Timestamp, continued Last Pkt Time								
	Last Packet Timestamp, continued Packets Sent								
	Packets Sent, continued								
	Packets Sent, continued Packets Rcvd								
		Packets Receiv							
	Pac	ckets Received, continu		Bytes Sent					
		Bytes Sent,							
	Pac	ckets Received, continu	led	Bytes Rcvd					

Byte Bit	0 1 2 3 4 5 6 7 8 9 1 <th1< th=""> <th1< th=""> <th1< th=""> <th1< th=""></th1<></th1<></th1<></th1<>	3 2 2 2 2 2 2 2 3 3 4 5 6 7 8 9 0 1				
	Bytes Received, continued					
	Bytes Received, continued	User ID				
	User ID, continued	Application Protocol ID				
	Application Protocol ID, continued	URL Category				
	URL Category, continued	URL Reputation				
	URL Reputation, continued	Client App ID				
	Client Application ID, continued Web App ID					
	Web Application ID, continued String Block Typ (0)					
Client App URL	String Block Type, continued	String Block Length				
	String Block Length, continued	Client Application URL				
NetBIOS Name	String Block Type (0)					
ivanie	String Block Length					
	NetBIOS Name					
Client App Version	String Block Type (0)					
PP · Oloron	String Block Length					
	Client Application Version					

The following table describes the fields of the Connection Statistics data block for 5.0 - 5.0.2.

Field	Data Type	Description
Connection Statistics Data Block Type	uint32	Initiates a Connection Statistics data block for 5.0 to 5.0.2. The value is always 115.
Connection Statistics Data Block Length	uint32	Number of bytes in the Connection Statistics data block, including eight bytes for the connection statistics block type and length fields, plus the number of bytes in the connection data that follows.
Device ID	uint32	The device that detected the connection event.
Ingress Zone	uint8[16]	Ingress security zone in the event that triggered the policy violation.

Field	Data Type	Description
Egress Zone	uint8[16]	Egress security zone in the event that triggered the policy violation.
Ingress Interface	uint8[16]	Interface for the inbound traffic.
Egress Interface	uint8[16]	Interface for the outbound traffic.
Initiator IP Address	uint8[16]	IP address of the host that initiated the session described in the connection event, in IP address octets.
Responder IP Address	uint8[16]	IP address of the host that responded to the initiating host, in IP address octets.
Policy Revision	uint8[16]	Revision number of the rule associated with the triggered correlation event, if applicable.
Rule ID	uint32	Internal identifier for the rule that triggered the event, if applicable.
Rule Action	uint32	The action selected in the user interface for that rule (allow, block, and so forth).
Initiator Port	uint16	Port used by the initiating host.
Responder Port	uint16	Port used by the responding host.
TCP Flags	uint16	Indicates any TCP flags for the connection event.
Protocol	uint8	The IANA-specified protocol number.
NetFlow Source	uint8[16]	IP address of the NetFlow-enabled device that exported the data for the connection
First Packet Timestamp	uint32	UNIX timestamp of the date and time the first packet was exchanged in the session.
Last Packet Timestamp	uint32	UNIX timestamp of the date and time the last packet was exchanged in the session.
Packets Sent	uint64	Number of packets transmitted by the initiating host.
Packets Received	uint64	Number of packets transmitted by the responding host.
Bytes Sent	uint64	Number of bytes transmitted by the initiating host.
Bytes Received	uint64	Number of bytes transmitted by the responding host.
User ID	uint32	Internal identification number for the user who last logged into the host that generated the traffic.
Application Protocol ID	uint32	Application ID of the application protocol.
URL Category	uint32	The internal identification number of the URL category.
URL Reputation	uint32	The internal identification number for the URL reputation.
Client Application ID	uint32	The internal identification number of the detected client application, if applicable.
Web Application ID	uint32	The internal identification number of the detected web application, if applicable.
String Block Type	uint32	Initiates a String data block for the client application URL. This value is always 0.

 Table B-30
 Connection Statistics Data Block 5.0 - 5.0.2 Fields (continued)

Field	Data Type	Description
String Block Length	uint32	Number of bytes in the client application URL String data block, including eight bytes for the string block type and length fields, plus the number of bytes in the client application URL string.
Client Application URL	string	URL the client application accessed, if applicable (/files/index.html, for example).
String Block Type	uint32	Initiates a String data block for the host NetBIOS name. This value is always 0.
String Block Length	uint32	Number of bytes in the String data block, including eight bytes for the string block type and length fields, plus the number of bytes in the NetBIOS name string.
NetBIOS Name	string	Host NetBIOS name string.
String Block Type	uint32	Initiates a String data block for the client application version. This value is always 0.
String Block Length	uint32	Number of bytes in the String data block for the client application version, including eight bytes for the string block type and length, plus the number of bytes in the version.
Client Application Version	string	Client application version.

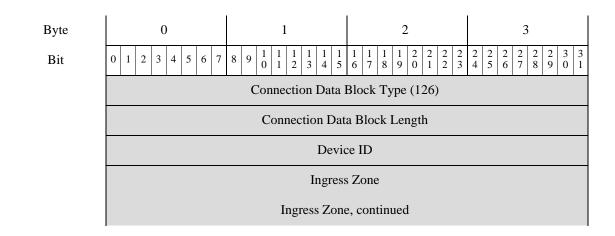
 Table B-30
 Connection Statistics Data Block 5.0 - 5.0.2 Fields (continued)

Connection Statistics Data Block 5.1

The Connection Statistics data block is used in Connection Data messages. Changes to the Connection data block between 5.0.2 and 5.1 include the addition of new fields with configuration parameters introduced in 5.1 (rule action reason, monitor rules, Security Intelligence source/destination, Security Intelligence layer). The Connection Statistics data block for version 5.1 has a block type of 126.

For more information on the Connection Statistics Data message, see Connection Statistics Data Message, page 4-53.

The following diagram shows the format of a Connection Statistics data block for 5.1:



Byte	0 1 2 3						
Bit	0 1 2 3 4 5 6 7 8 9 1 1 1 1 1 1 1 1 1 1 1 1 1 1 1 2 2 2 2						
	Ingress Zone, continued						
	Ingress Zone, continued						
	Egress Zone						
	Egress Zone, continued						
	Egress Zone, continued						
	Egress Zone, continued						
	Ingress Interface						
	Ingress Interface, continued						
	Ingress Interface, continued						
	Ingress Interface, continued						
	Egress Interface						
	Egress Interface, continued						
	Egress Interface, continued						
	Egress Interface, continued						
	Initiator IP Address						
	Initiator IP Address, continued						
	Initiator IP Address, continued						
	Initiator IP Address, continued						
	Responder IP Address						
	Responder IP Address, continued						
	Responder IP Address, continued						
	Responder IP Address, continued						
	Policy Revision						
	Policy Revision, continued						
	Policy Revision, continued						
	Policy Revision, continued						

Firepower eStreamer Integration Guide

Byte

Bit

0		2					3				
0 1 2 3 4 5 6 7	$8 \ 9 \ 1 \ 1 \ 1 \ 1 \ 1 \ 1 \ 1 \ 1 \ 4$	$\begin{array}{ccccccccc} 1 & 1 & 1 & 1 & 1 \\ 5 & 6 & 7 & 8 \end{array}$		$\begin{array}{ccc} 2 & 2 \\ 1 & 2 \end{array}$	2 3	$\begin{array}{c c}2&2\\4&5\end{array}$	2 6	2 7	2 2 8 9	3 0	3 1
Rule ID											
Rule A	Rule ActionRule Reason										
Initiato	r Port]	Respo	ono	der Po	ort				
TCP	Flags	Pr	otocol	[Ne	tFl	ow	Sou	rce	
	NetFlow Sc	urce, contir	nued								
	NetFlow Sc	urce, contir	nued								
	NetFlow Sc	urce, contir	nued								
Ne	tFlow Source, contin	ued				Fi	rst	Pkt	t Tir	ne	
First P	acket Timestamp, co	ntinued				L	ast	Pkt	Tin	ne	
Last P	acket Timestamp, co	ntinued					Γra	nitia nsm 'ack	nitte	d	
Initiator Transmitted Packets, continued											
Initiator Transmitted Packets, continued			-	Fra	spor nsm ack	nden nitte ets	r d				
	Responder Transmi	ted Packet	s, con	tinue	d	1					
Responder Transmitted Packets, continued			Initiator Transmitted Bytes			s					
Initiator Transmitted Bytes, continued											
Initiator Transmitted Bytes, continued			Tra	Re:	spoi nitte	ndei ed B	yte	s			
Responder Transmitted Bytes, continued											
Responder Transmitted Bytes, continued				User ID							
	User ID, continued]	Apj Pro	plicatoco	atio ol II	n)		
Applic	ntinued				U	RL	Ca	tego	ory		
U	RL Category, contin	ied				UF	RL I	Rep	outat	ion	
UR	L Reputation, conti	ued				C	lier	nt A	vbb]	D	
Clien	Application ID, con	tinued				V	Veł	o Ap	pp I	D	

Byte	0	1	2	3			
Bit	0 1 2 3 4 5 6 7	$\begin{array}{c ccccccccccccccccccccccccccccccccccc$	$\begin{array}{cccccccccccccccccccccccccccccccccccc$	$\begin{array}{cccccccccccccccccccccccccccccccccccc$			
	Web	Application ID, contin	ued	String Block Type (0)			
Client App URL	Stri	ng Block Type, continu	ied	String Block Length			
	Strin	ng Block Length, contin	ued	Client Application URL			
NetBIOS Name		String Block	k Type (0)				
		String Bloc	ck Length				
		NetBIOS	Name				
Client App Version		String Block Type (0)					
ripp version	String Block Length						
	Client Application Version						
	Monitor Rule 1						
	Monitor Rule 2						
	Monitor Rule 3						
	Monitor Rule 4						
	Monitor Rule 5						
	Monitor Rule 6						
		Monitor Rule 7					
		Monitor	Rule 8				
	Sec. Int. Src/Dst Sec. Int. Rep Layer						

The following table describes the fields of the Connection Statistics data block for 5.1.

 Table B-31
 Connection Statistics Data Block 5.1 Fields

Field	Data Type	Description
Connection Statistics Data Block Type	uint32	Initiates a Connection Statistics data block for 5.1. The value is always 126.
Connection Statistics Data Block Length	uint32	Number of bytes in the Connection Statistics data block, including eight bytes for the connection statistics block type and length fields, plus the number of bytes in the connection data that follows.

1

Field	Data Type	Description		
Device ID	uint32	The device that detected the connection event.		
Ingress Zone	uint8[16]	Ingress security zone in the event that triggered the policy violation.		
Egress Zone	uint8[16]	Egress security zone in the event that triggered the policy violation.		
Ingress Interface	uint8[16]	Interface for the inbound traffic.		
Egress Interface	uint8[16]	Interface for the outbound traffic.		
Initiator IP Address	uint8[16]	IP address of the host that initiated the session described in the connection event, in IP address octets.		
Responder IP Address	uint8[16]	IP address of the host that responded to the initiating host, in IP address octets.		
Policy Revision	uint8[16]	Revision number of the rule associated with the triggered correlation event, if applicable.		
Rule ID	uint32	Internal identifier for the rule that triggered the event, if applicable.		
Rule Action	uint16	The action selected in the user interface for that rule (allow, block, and so forth).		
Rule Reason	uint16	The reason the rule triggered the event.		
Initiator Port	uint16	Port used by the initiating host.		
Responder Port	uint16	Port used by the responding host.		
TCP Flags	uint16	Indicates any TCP flags for the connection event.		
Protocol	uint8	The IANA-specified protocol number.		
NetFlow Source	uint8[16]	IP address of the NetFlow-enabled device that exported the data f the connection.		
First Packet Timestamp	uint32	UNIX timestamp of the date and time the first packet was exchange in the session.		
Last Packet Timestamp	uint32	UNIX timestamp of the date and time the last packet was exchanged in the session.		
Initiator Transmitted Packets	uint64	Number of packets transmitted by the initiating host.		
Responder Transmitted Packets	uint64	Number of packets transmitted by the responding host.		
Initiator Transmitted Bytes	uint64	Number of bytes transmitted by the initiating host.		
Responder Transmitted Bytes	uint64	Number of bytes transmitted by the responding host.		
User ID	uint32	Internal identification number for the user who last logged into the host that generated the traffic.		
Application Protocol ID	uint32	Application ID of the application protocol.		
URL Category	uint32	The internal identification number of the URL category.		

Table B-31 Connection Statistics Data Block 5.1 Fields
--

Field	Data Type	Description	
URL Reputation	uint32	The internal identification number for the URL reputation.	
Client Application ID	uint32	The internal identification number of the detected client application, if applicable.	
Web Application ID	uint32	The internal identification number of the detected web application, if applicable.	
String Block Type	uint32	Initiates a String data block for the client application URL. This value is always 0.	
String Block Length	uint32	Number of bytes in the client application URL String data block, including eight bytes for the string block type and length fields, plus the number of bytes in the client application URL string.	
Client Application URL	string	URL the client application accessed, if applicable (/files/index.html, for example).	
String Block Type	uint32	Initiates a String data block for the host NetBIOS name. This value is always 0.	
String Block Length	uint32	Number of bytes in the String data block, including eight bytes for the string block type and length fields, plus the number of bytes in the NetBIOS name string.	
NetBIOS Name	string	Host NetBIOS name string.	
String Block Type	uint32	Initiates a String data block for the client application version. This value is always 0.	
String Block Length	uint32	Number of bytes in the String data block for the client application version, including eight bytes for the string block type and length, plus the number of bytes in the version.	
Client Application Version	string	Client application version.	
Monitor Rule 1	uint32	The ID of the first monitor rule associated with the connection event.	
Monitor Rule 2	uint32	The ID of the second monitor rule associated with the connection event.	
Monitor Rule 3	uint32	The ID of the third monitor rule associated with the connection event.	
Monitor Rule 4	uint32	The ID of the fourth monitor rule associated with the connection event.	
Monitor Rule 5	uint32	The ID of the fifth monitor rule associated with the connection event.	
Monitor Rule 6	uint32	The ID of the sixth monitor rule associated with the connection event.	
Monitor Rule 7	uint32	The ID of the seventh monitor rule associated with the connection event.	
Monitor Rule 8	uint32	The ID of the eighth monitor rule associated with the connection event.	

 Table B-31
 Connection Statistics Data Block 5.1 Fields (continued)

Field	Data Type	Description
Security Intelligence Source/ Destination	uint8	Whether the source or destination IP address matched the IP block list.
Security Intelligence Layer	uint8	The IP layer that matched the IP block list.

Table B-31 Connection Statistics Data Block 5.1 Fields (continued)

Connection Statistics Data Block 5.2.x

The connection statistics data block is used in connection data messages. Changes to the connection data block between versions 5.1.1 and 5.2 include the addition of new fields to support geolocation. The connection statistics data block for version 5.2.x has a block type of 144 in the series 1 group of blocks. It deprecates block type 137, Connection Statistics Data Block 5.1.1.x, page B-165.

For more information on the Connection Statistics Data message, see Connection Statistics Data Message, page 4-53.

The following diagram shows the format of a Connection Statistics data block for 5.2.x:

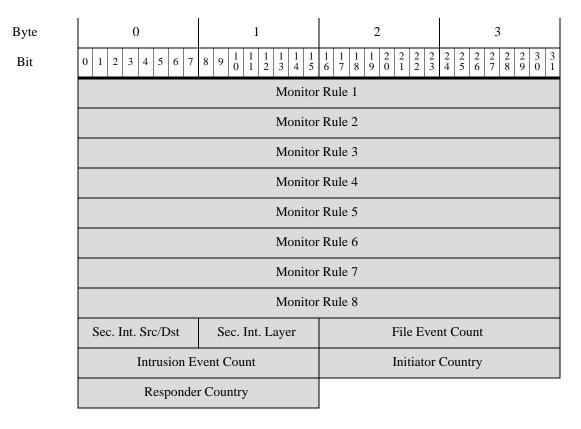
Byte	0	1	2		3
Bit	0 1 2 3 4 5 6 7	$\begin{array}{c ccccccccccccccccccccccccccccccccccc$	$\begin{array}{cccccccccccccccccccccccccccccccccccc$	$\begin{array}{cccccccccccccccccccccccccccccccccccc$	$\begin{array}{c ccccccccccccccccccccccccccccccccccc$
		Connection Data	Block Type (144)		
	Connection Data Block Length				
		Devic	e ID		
		Ingress	Zone		
		Ingress Zone	e, continued		
	Ingress Zone, continued				
	Ingress Zone, continued				
		Egress	Zone		
		Egress Zone	e, continued		
		Egress Zone	e, continued		
		Egress Zone	e, continued		
		Ingress I	nterface		
		Ingress Interfa	ce, continued		

::

Byte	0	1	2	3			
Bit	0 1 2 3 4 5 6 7 8 9 1 1 1 1 1 1 1 1 1 1 1 1 1 2 3 4 5 6 7 8 9 0 1 2 2 2 2 2 2 2 2 2 2 2 2 2 2 2 2 2 2						
	Ingress Interface, continued						
	Ingress Interface, continued						
		Egress 1	interface				
		Egress Interfa	ace, continued				
		Egress Interfa	ace, continued				
		Egress Interfa	ace, continued				
		Initiator I	P Address				
		Initiator IP Add	lress, continued				
		Initiator IP Add	lress, continued				
		Initiator IP Add	lress, continued				
		Responder	IP Address				
		Responder IP A	ddress, continued				
		Responder IP A	ddress, continued				
		Responder IP A	ldress, continued				
			Revision				
			on, continued				
			on, continued				
			on, continued				
			e ID				
	Rule A			Reason			
				der Port			
	ТСР І	-	Protocol	NetFlow Source			
			rce, continued				
			rce, continued				
	Na		rce, continued	Instance ID			
	Ne	etFlow Source, continu	eu	Instance ID			

Byte	0	1	2	3
Bit	0 1 2 3 4 5 6 7	$\begin{array}{c ccccccccccccccccccccccccccccccccccc$	$\begin{array}{cccccccccccccccccccccccccccccccccccc$	$\begin{array}{cccccccccccccccccccccccccccccccccccc$
	Instance ID, cont.	Counter	First Pkt Time	
	First F	acket Timestamp, conti	nued	Last Pkt Time
	Last F	Packet Timestamp, contin	nued	Initiator Tx Packets
		Initiator Transmitted	Packets, continued	
	Initiator	Transmitted Packets, co	ntinued	Resp. Tx Packets
		Responder Transmitted	d Packets, continued	
	Responder	r Transmitted Packets, c	ontinued	Initiator Tx Bytes
		Initiator Transmitted	Bytes, continued	
	Initiator	Transmitted Bytes, con	tinued	Resp. Tx Bytes
	Responder Transmitted Bytes, continued			
	Responder Transmitted Bytes, continuedUser IDUser ID, continuedApplication Protor IDApplication Protocol ID, continuedURL CategoryURL Category, continuedURL ReputationURL Reputation, continuedClient App ID			
	Clien	Client Application ID, continued		
Client URL	Web	Application ID, continu	ued	Str. Block Type (0)
	Stri	ng Block Type, continue	ed	String Block Length
	Strin	ng Block Length, continu	ued	Client App. URL
NetBIOS Name				
T (unite	String Block Length			
		NetBIOS 1	Name	
Client App Version		String Block	x Type (0)	
-rr		String Block	k Length	
		Client Applicati	ion Version	

I



The following table describes the fields of the Connection Statistics data block for 5.2.x:

 Table B-32
 Connection Statistics Data Block 5.2.x Fields

Field	Data Type	Description
Connection Statistics Data Block Type	uint32	Initiates a Connection Statistics data block for 5.2.x. The value is always 144.
Connection Statistics Data Block Length	uint32	Number of bytes in the Connection Statistics data block, including eight bytes for the connection statistics block type and length fields, plus the number of bytes in the connection data that follows.
Device ID	uint32	The device that detected the connection event.
Ingress Zone	uint8[16]	Ingress security zone in the event that triggered the policy violation.
Egress Zone	uint8[16]	Egress security zone in the event that triggered the policy violation.
Ingress Interface	uint8[16]	Interface for the inbound traffic.
Egress Interface	uint8[16]	Interface for the outbound traffic.
Initiator IP Address	uint8[16]	IP address of the host that initiated the session described in the connection event, in IP address octets.
Responder IP Address	uint8[16]	IP address of the host that responded to the initiating host, in IP address octets.

Field	Data Type	Description	
Policy Revision	uint8[16]	Revision number of the rule associated with the triggered correlation event, if applicable.	
Rule ID	uint32	Internal identifier for the rule that triggered the event, if applicable.	
Rule Action	uint16	The action selected in the user interface for that rule (allow, block, and so forth).	
Rule Reason	uint16	The reason the rule triggered the event.	
Initiator Port	uint16	Port used by the initiating host.	
Responder Port	uint16	Port used by the responding host.	
TCP Flags	uint16	Indicates any TCP flags for the connection event.	
Protocol	uint8	The IANA-specified protocol number.	
NetFlow Source	uint8[16]	IP address of the NetFlow-enabled device that exported the data for the connection.	
Instance ID	uint16	Numerical ID of the Snort instance on the managed device that generated the event.	
Connection Counter	uint16	Value used to distinguish between connection events that happen during the same second.	
First Packet Timestamp	uint32	UNIX timestamp of the date and time the first packet was exchanged in the session.	
Last Packet Timestamp	uint32	UNIX timestamp of the date and time the last packet was exchanged in the session.	
Initiator Transmitted Packets	uint64	Number of packets transmitted by the initiating host.	
Responder Transmitted Packets	uint64	Number of packets transmitted by the responding host.	
Initiator Transmitted Bytes	uint64	Number of bytes transmitted by the initiating host.	
Responder Transmitted Bytes	uint64	Number of bytes transmitted by the responding host.	
User ID	uint32	Internal identification number for the user who last logged into the host that generated the traffic.	
Application Protocol ID	uint32	Application ID of the application protocol.	
URL Category	uint32	The internal identification number of the URL category.	
URL Reputation	uint32	The internal identification number for the URL reputation.	
Client Application ID	uint32	The internal identification number of the detected client application, if applicable.	
Web Application ID	uint32	The internal identification number of the detected web application, if applicable.	
String Block Type	uint32	Initiates a String data block for the client application URL. This value is always 0.	

 Table B-32
 Connection Statistics Data Block 5.2.x Fields (continued)

Field	Data Type	Description	
String Block Length	uint32	Number of bytes in the client application URL String data block, including eight bytes for the string block type and length fields, plus the number of bytes in the client application URL string.	
Client Application URL	string	URL the client application accessed, if applicable (/files/index.html, for example).	
String Block Type	uint32	Initiates a String data block for the host NetBIOS name. This value is always 0.	
String Block Length	uint32	Number of bytes in the String data block, including eight bytes for the string block type and length fields, plus the number of bytes in the NetBIOS name string.	
NetBIOS Name	string	Host NetBIOS name string.	
String Block Type	uint32	Initiates a String data block for the client application version. This value is always 0.	
String Block Length	uint32	Number of bytes in the String data block for the client application version, including eight bytes for the string block type and length, plus the number of bytes in the version.	
Client Application Version	string	Client application version.	
Monitor Rule 1	uint32	The ID of the first monitor rule associated with the connectio event.	
Monitor Rule 2	uint32	The ID of the second monitor rule associated with the connection event.	
Monitor Rule 3	uint32	The ID of the third monitor rule associated with the connective event.	
Monitor Rule 4	uint32	The ID of the fourth monitor rule associated with the connection event.	
Monitor Rule 5	uint32	The ID of the fifth monitor rule associated with the connection event.	
Monitor Rule 6	uint32	The ID of the sixth monitor rule associated with the connection event.	
Monitor Rule 7	uint32	The ID of the seventh monitor rule associated with the connection event.	
Monitor Rule 8	uint32	The ID of the eighth monitor rule associated with the connection event.	
Security Intelligence Source/ Destination	uint8	Whether the source or destination IP address matched the IP block list.	
Security Intelligence Layer	uint8	The IP layer that matched the IP block list.	
File Event Count	uint16	Value used to distinguish between file events that happen during the same second.	

 Table B-32
 Connection Statistics Data Block 5.2.x Fields (continued)

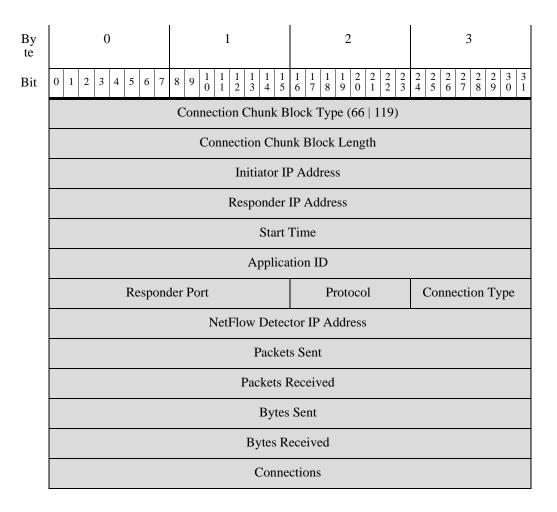
Field	Data Type	Description
Intrusion Event Count	uint16	Value used to distinguish between intrusion events that happen during the same second.
Initiator Country	uint16	Code for the country of the initiating host.
Responder Country	uint16	Code for the country of the responding host.

Table B-32	Connection Statistics Data Block 5.2.x Fields (continued)

Connection Chunk Data Block for 5.0 - 5.1

The Connection Chunk data block conveys connection data detected by a NetFlow device. The Connection Chunk data block has a block type of 66 for pre-4.10.1 versions. For versions 5.0 - 5.1, it has a block type of 119.

The following diagram shows the format of the Connection Chunk data block:



The following table describes the components of the Connection Chunk data block:

Field	Data Type	Description		
Connection Chunk Block Type	uint32	Initiates a Connection Chunk data block. This value is 66 for versions before 4.10.1 and a value of 119 for version 5.0.		
Connection Chunk Block Length	uint32	Total number of bytes in the Connection Chunk data block, including eight bytes for the connection chunk block type and length fields, plus the number of bytes in the connection chunk data that follows.		
Initiator IP Address	uint8[4]	IP address of the host that initiated the connection, in IP address octets.		
Responder IP Address	uint8[4]	IP address of the host responding in the connection, in IP address octets.		
Start Time	uint32	The starting time for the connection chunk.		
Application ID	uint32	Application identification number for the application protocol used in the connection.		
Responder Port	uint16	The port used by the responder in the connection chunk.		
Protocol	uint8	The protocol for the packet containing the user information.		
Connection Type	uint8	The type of connection.		
Source Device IP Address	uint8[4]	IP address of the NetFlow device that detected the connection, in IP address octets.		
Packets Sent	uint32	The number of packets sent in the connection chunk.		
Packets Received	uint32	The number of packets received in the connection chunk.		
Bytes Sent	uint32	The number of bytes sent in the connection chunk.		
Bytes Received	uint32	The number of bytes received in the connection chunk.		
Connections	uint32	The number of sessions made in the connection chunk.		

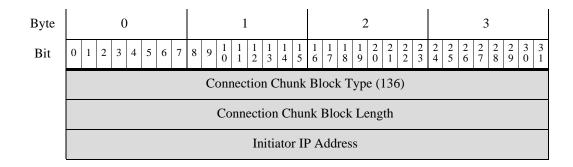
Table B-33	Connection Chunk Data Block Fields

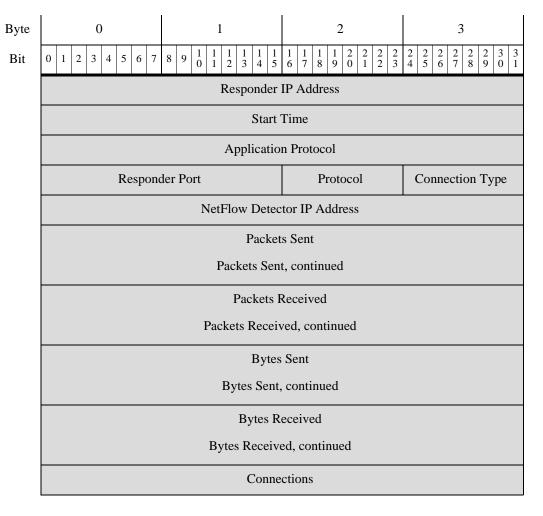
Connection Chunk Data Block for 5.1.1-6.0.x

I

The Connection Chunk data block conveys connection data. It stores connection log data that aggregates over a five-minute period. The Connection Chunk data block has a block type of 136 in the series 1 group of blocks. It supersedes block type 119.

The following diagram shows the format of the Connection Chunk data block:





The following table describes the components of the Connection Chunk data block.

Table B-34Connection Chunk Data Block Fields

Field	Data Type	Description	
Connection Chunk Block Type	uint32	Initiates a Connection Chunk data block. This value is always 136.	
Connection Chunk Block Length	uint32	Total number of bytes in the Connection Chunk data block, including eight bytes for the connection chunk block type and length fields, plus the number of bytes in the connection chunk data that follows.	
Initiator IP Address	uint8(4)	IP address of the initiator of this type of connection. This is used with the responder IP address to identify identical connections.	
Responder IP Address	uint8(4)	IP address of the responder to this type of connection. This is used with the initiator IP address to identify identical connections.	
Start Time	uint32	The starting time for the connection chunk.	
Application Protocol	uint32	Identification number for the protocol used in the connection.	
Responder Port	uint16	The port used by the responder in the connection chunk.	

Field	Data Type	Description	
Protocol	uint8	The protocol for the packet containing the user information.	
Connection Type	uint8	The type of connection.	
NetFlow Detector IP Address	uint8[4]	IP address of the NetFlow device that detected the connection, in IP address octets.	
Packets Sent	uint64	The number of packets sent in the connection chunk.	
Packets Received	uint64	The number of packets received in the connection chunk.	
Bytes Sent	uint64	The number of bytes sent in the connection chunk.	
Bytes Received	uint64	The number of bytes received in the connection chunk.	
Connections	uint32	The number of connections over a five-minute period.	

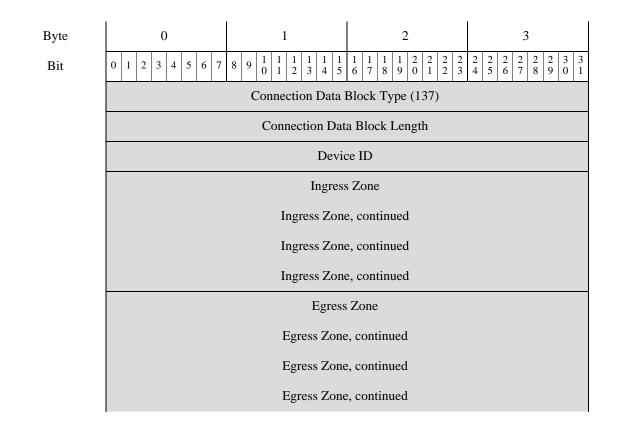
Table B-34	Connection	Chunk Data	Block	Fields	(continued)
		• • • • • • • • • • • •			,,

Connection Statistics Data Block 5.1.1.x

The connection statistics data block is used in connection data messages. Changes to the connection data block between versions 5.1 and 5.1.1 include the addition of new fields to identify associated intrusion events. The connection statistics data block for version 5.1.1.x has a block type of 137. It deprecates block type 126, Connection Statistics Data Block 5.1, page B-150.

For more information on the Connection Statistics Data message, see Connection Statistics Data Message, page 4-53.

The following diagram shows the format of a Connection Statistics data block for 5.1.1:



1

Byte	0 1	2	3		
Bit	0 1 2 3 4 5 6 7 8 9 1 1 1 1 1 1 1 1 5	$\begin{array}{cccccccccccccccccccccccccccccccccccc$	$\begin{array}{cccccccccccccccccccccccccccccccccccc$		
	Ingress I	nterface			
	Ingress Interfa	ce, continued			
	Ingress Interfa	ce, continued			
	Ingress Interface, continued				
	Egress Interface				
	Egress Interfa	ce, continued			
	Egress Interfa	ce, continued			
	Egress Interfa	ce, continued			
	Initiator IF	P Address			
	Initiator IP Address, continued				
	Initiator IP Address, continued				
	Initiator IP Address, continued				
	Responder IP Address				
	Responder IP Address, continued				
	Responder IP Address, continued				
	Responder IP Address, continued				
	Policy Revision				
	Policy Revisio	on, continued			
	Policy Revisio	on, continued			
	Policy Revision, continued				
	Rule ID				
	Rule Action Rule Reason				
	Initiator Port	Respond	ler Port		
	TCP Flags	Protocol	NetFlow Source		
	NetFlow Sour	ce, continued			
	NetFlow Sour	ce, continued			

Byte	0	1		2	3
Bit	0 1 2 3 4 5 6 7	8 9 1		$\begin{array}{cccccccccccccccccccccccccccccccccccc$	$\begin{array}{cccccccccccccccccccccccccccccccccccc$
		NetFlow S	ource, conti	nued	
	Ne	etFlow Source, cont	inued		Instance ID
	Instance ID, cont.	Conne	ction Counte	er	First Pkt Time
	First I	Packet Timestamp,	continued		Last Pkt Time
	Last F	Packet Timestamp, o	continued		Initiator Tx Packets
		Initiator Transmi	itted Packets	s, continued	
	Initiator	Transmitted Packet	s, continued		Resp. Tx Packets
		Responder Transm	nitted Packe	ts, continued	
	Responder Transmitted Packets, continued				Initiator Tx Bytes
	Initiator Transmitted Bytes, continued				
	Initiator Transmitted Bytes, continued				Resp. Tx Bytes
	Responder Transmitted Bytes, continued				
	Responder Transmitted Bytes, continued				User ID
	User ID, continued				Application Prot. ID
	Applic	cation Protocol ID,	continued		URL Category
	U	RL Category, conti	nued		URL Reputation
	UI	RL Reputation, con	tinued		Client App ID
	Clier	Client Application ID, continued			Web App ID
Client URL	Web	Application ID, co	ontinued		Str. Block Type (0)
OIL	Stri	ng Block Type, cor	ntinued		String Block Length
	Strir	ng Block Length, co	ontinued		Client App. URL
NetBIOS Name		String I	Block Type ((0)	
1 valle		String	Block Lengt	th	
		NetB	IOS Name		

Byte	0	1	2	3
Bit	0 1 2 3 4 5 6 7	8 9 1 1 1 1 1 1 1 0 1 2 3 4 5	$\begin{array}{c ccccccccccccccccccccccccccccccccccc$	$\begin{array}{c ccccccccccccccccccccccccccccccccccc$
Client App Version	String Block Type (0)			
ripp version	String Block Length			
		Client Application Version		
		Monitor Rule 1		
	Monitor Rule 2			
	Monitor Rule 3			
	Monitor Rule 4			
	Monitor Rule 5			
	Monitor Rule 6			
	Monitor Rule 7			
	Monitor Rule 8			
	Sec. Int. Src/Dst	Sec. Int. Layer	File Ever	nt Count
	Intrusion Event Count			

The following table describes the fields of the Connection Statistics data block for 5.1.1.x.

 Table B-35
 Connection Statistics Data Block 5.1.1.x Fields

Field	Data Type	Description
Connection Statistics Data Block Type	uint32	Initiates a Connection Statistics data block for 5.1.1.x. The value is always 137.
Connection Statistics Data Block Length	uint32	Number of bytes in the Connection Statistics data block, including eight bytes for the connection statistics block type and length fields, plus the number of bytes in the connection data that follows.
Device ID	uint32	The device that detected the connection event.
Ingress Zone	uint8[16]	Ingress security zone in the event that triggered the policy violation.
Egress Zone	uint8[16]	Egress security zone in the event that triggered the policy violation.
Ingress Interface	uint8[16]	Interface for the inbound traffic.
Egress Interface	uint8[16]	Interface for the outbound traffic.

Field	Data Type	Description	
Initiator IP Address	uint8[16]	IP address of the host that initiated the session described in the connection event, in IP address octets.	
Responder IP Address	uint8[16]	IP address of the host that responded to the initiating host, in IP address octets.	
Policy Revision	uint8[16]	Revision number of the rule associated with the triggered correlation event, if applicable.	
Rule ID	uint32	Internal identifier for the rule that triggered the event, if applicable.	
Rule Action	uint16	The action selected in the user interface for that rule (allow, block, and so forth).	
Rule Reason	uint16	The reason the rule triggered the event.	
Initiator Port	uint16	Port used by the initiating host.	
Responder Port	uint16	Port used by the responding host.	
TCP Flags	uint16	Indicates any TCP flags for the connection event.	
Protocol	uint8	The IANA-specified protocol number.	
NetFlow Source	uint8[16]	IP address of the NetFlow-enabled device that exported the data for the connection.	
Instance ID	uint16	Numerical ID of the Snort instance on the managed device that generated the event.	
Connection Counter	uint16	Value used to distinguish between connection events that happe during the same second.	
First Packet Timestamp	uint32	UNIX timestamp of the date and time the first packet was exchanged in the session.	
Last Packet Timestamp	uint32	UNIX timestamp of the date and time the last packet was exchanged in the session.	
Initiator Transmitted Packets	uint64	Number of packets transmitted by the initiating host.	
Responder Transmitted Packets	uint64	Number of packets transmitted by the responding host.	
Initiator Transmitted Bytes	uint64	Number of bytes transmitted by the initiating host.	
Responder Transmitted Bytes	uint64	Number of bytes transmitted by the responding host.	
User ID	uint32	Internal identification number for the user who last logged into the host that generated the traffic.	
Application Protocol ID	uint32	Application ID of the application protocol.	
URL Category	uint32	The internal identification number of the URL category.	
URL Reputation	uint32	The internal identification number for the URL reputation.	

 Table B-35
 Connection Statistics Data Block 5.1.1.x Fields (continued)

Field	Data Type	Description	
Client Application ID	uint32	The internal identification number of the detected client application, if applicable.	
Web Application ID	uint32	The internal identification number of the detected web application, if applicable.	
String Block Type	uint32	Initiates a String data block for the client application URL. This value is always 0.	
String Block Length	uint32	Number of bytes in the client application URL String data block, including eight bytes for the string block type and length fields, plus the number of bytes in the client application URL string.	
Client Application URL	string	URL the client application accessed, if applicable (/files/index.html, for example).	
String Block Type	uint32	Initiates a String data block for the host NetBIOS name. This value is always 0.	
String Block Length	uint32	Number of bytes in the String data block, including eight bytes for the string block type and length fields, plus the number of bytes in the NetBIOS name string.	
NetBIOS Name	string	Host NetBIOS name string.	
String Block Type	uint32	Initiates a String data block for the client application version. Thi value is always 0.	
String Block Length	uint32	Number of bytes in the String data block for the client application version, including eight bytes for the string block type and length plus the number of bytes in the version.	
Client Application Version	string	Client application version.	
Monitor Rule 1	uint32	The ID of the first monitor rule associated with the connection event.	
Monitor Rule 2	uint32	The ID of the second monitor rule associated with the connection event.	
Monitor Rule 3	uint32	The ID of the third monitor rule associated with the connection event.	
Monitor Rule 4	uint32	The ID of the fourth monitor rule associated with the connection event.	
Monitor Rule 5	uint32	The ID of the fifth monitor rule associated with the connection event.	
Monitor Rule 6	uint32	The ID of the sixth monitor rule associated with the connection event.	
Monitor Rule 7	uint32	The ID of the seventh monitor rule associated with the connection event.	
Monitor Rule 8	uint32	The ID of the eighth monitor rule associated with the connection event.	

Table B-35	Connection Statistics Data Block 5.1.1.x Fields (continued)

Field	Data Type	Description
Security Intelligence Source/ Destination	uint8	Whether the source or destination IP address matched the IP block list.
Security Intelligence Layer	uint8	The IP layer that matched the IP block list.
File Event Count	uint16	Value used to distinguish between file events that happen during the same second.
Intrusion Event Count	uint16	Value used to distinguish between intrusion events that happen during the same second.

Table B-35 Connection Statistics Data Block 5.1.1.x Fields (continued)

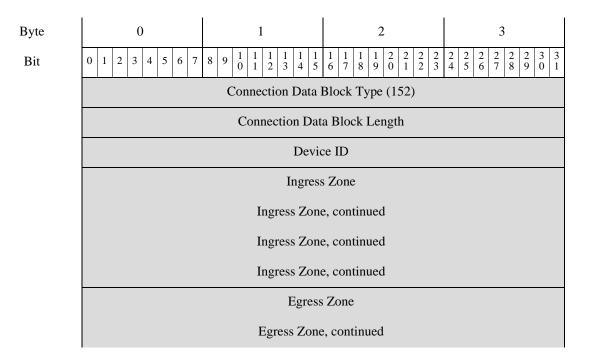
Connection Statistics Data Block 5.3

The connection statistics data block is used in connection data messages. Changes to the connection data block between versions 5.2.x and 5.3 include the addition of new fields for NetFlow information. The connection statistics data block for version 5.3 has a block type of 152 in the series 1 group of blocks. It deprecates block type 144, Connection Statistics Data Block 5.2.x, page B-156.

You request connection event records by setting the extended event flag—bit 30 in the Request Flags field—in the request message with an event version of 10 and an event code of 71. See Request Flags, page 2-11. If you enable bit 23, an extended event header is included in the record.

For more information on the Connection Statistics Data message, see Connection Statistics Data Message, page 4-53.

The following diagram shows the format of a Connection Statistics data block for 5.3+:



Firepower eStreamer Integration Guide

Byte	0	1	2	3	
Bit	it $0 \ 1 \ 2 \ 3 \ 4 \ 5 \ 6 \ 7 \ 8 \ 9 \ 0 \ 1 \ 1 \ 2 \ 3 \ 4 \ 5 \ 6 \ 7 \ 8 \ 9 \ 0 \ 1 \ 1 \ 1 \ 1 \ 1 \ 1 \ 1 \ 1 \ 1$				
	Egress Zone, continued				
	Egress Zone, continued				
	Ingress Interface				
	Ingress Interface, continued				
	Ingress Interface, continued				
	Ingress Interface, continued				
		Egress I	nterface		
	Egress Interface, continued				
	Egress Interface, continued				
	Egress Interface, continued				
	Initiator IP Address				
		Initiator IP Add			
		Initiator IP Add			
		Initiator IP Add Responder			
		Responder IP Ad			
	Responder IP Address, continued				
	Responder IP Address, continued				
	Policy Revision				
	Policy Revision, continued				
		Policy Revision	on, continued		
	Policy Revision, continued Rule ID Rule Action Rule Reason				
	Initiato	or Port	Respond	ler Port	
	TCP	Flags	Protocol	NetFlow Source	



Byte	0	1	2	3	
Bit	0 1 2 3 4 5 6 7	$\begin{array}{c ccccccccccccccccccccccccccccccccccc$	$\begin{array}{cccccccccccccccccccccccccccccccccccc$	$\begin{array}{cccccccccccccccccccccccccccccccccccc$	
	NetFlow Source, continued				
	NetFlow Source, continued				
	NetFlow Source, continued				
	NetFlow Source, continued Instance ID				
	Instance ID, cont.	First Pkt Time			
	First	Packet Timestamp, cont	inued	Last Pkt Time	
	Last]	Packet Timestamp, cont	inued	Initiator Tx Packets	
	Initiator Transmitted Packets, continued				
	Initiator Transmitted Packets, continued Resp. Tx Packets				
	Responder Transmitted Packets, continued				
	Responder Transmitted Packets, continued Initiator Tx Bytes				
	Initiator Transmitted Bytes, continued				
	Initiato	r Transmitted Bytes, con	ntinued	Resp. Tx Bytes	
	Responder Transmitted Bytes, continued				
	Responder Transmitted Bytes, continued User II User ID, continued Application ID ID				
	Appli	cation Protocol ID, cont	inued	URL Category	
	τ	URL Reputation			
	U	RL Reputation, continue	ed	Client App ID	
	Clier	nt Application ID, contin	nued	Web App ID	
Client URL	Wel	Application ID, contin	ued	Str. Block Type (0)	
0.112	Str	ing Block Type, continu	led	String Block Length	
	Stri	ng Block Length, contin	ued	Client App. URL	

Byte	0	1	2	3	
Bit	0 1 2 3 4 5 6 7 8 9 1 1 2 3 4 5 6 7 8 9 3 1 1 2 3 4 5 6 7 8 9 0 1 1 2 3 4 5 6 7 8 9 0 1 2 3 4 5 6 7 8 9 0 1 2 3 4 5 6 7 8 9 0 0 1 2 2 2 2 2 2 2 2 2 2 2 2 2 2 2 2 2				
NetBIOS Name	String Block Type (0)				
Ivanie	String Block Length				
	NetBIOS Name				
Client App Version	String Block Type (0)				
App version	String Block Length				
	Client Application Version				
	Monitor Rule 1				
	Monitor Rule 2				
	Monitor Rule 3				
	Monitor Rule 4				
	Monitor Rule 5				
	Monitor Rule 6				
	Monitor Rule 7				
	Monitor Rule 8				
	Sec. Int. Src/Dst Sec. Int. Layer File Event Count			nt Count	
	Intrusion Event Count Initiator Country			Country	
	Responder Country IOC Number			umber	
	Source Autonomous System				
	Destination Autonomous System				
	SNM	IP In	SNM	P Out	
	Source TOS	Destination TOS	Source Mask	Destination Mask	

The following table describes the fields of the Connection Statistics data block for 5.3.

Field	Data Type	Description	
Connection Statistics Data Block Type	uint32	Initiates a Connection Statistics data block for 5.3. The value is always 152.	
Connection Statistics Data Block Length	uint32	Number of bytes in the Connection Statistics data block, including eight bytes for the connection statistics block type and length fields, plus the number of bytes in the connection data that follows.	
Device ID	uint32	The device that detected the connection event.	
Ingress Zone	uint8[16]	Ingress security zone in the event that triggered the policy violation.	
Egress Zone	uint8[16]	Egress security zone in the event that triggered the policy violation.	
Ingress Interface	uint8[16]	Interface for the inbound traffic.	
Egress Interface	uint8[16]	Interface for the outbound traffic.	
Initiator IP Address	uint8[16]	IP address of the host that initiated the session described in the connection event, in IP address octets.	
Responder IP Address	uint8[16]	IP address of the host that responded to the initiating host, in IP address octets.	
Policy Revision	uint8[16]	Revision number of the rule associated with the triggered correlation event, if applicable.	
Rule ID	uint32	Internal identifier for the rule that triggered the event, if applicable.	
Rule Action	uint16	The action selected in the user interface for that rule (allow, block, and so forth).	
Rule Reason	uint16	The reason the rule triggered the event.	
Initiator Port	uint16	Port used by the initiating host.	
Responder Port	uint16	Port used by the responding host.	
TCP Flags	uint16	Indicates any TCP flags for the connection event.	
Protocol	uint8	The IANA-specified protocol number.	
NetFlow Source	uint8[16]	IP address of the NetFlow-enabled device that exported the data for the connection.	
Instance ID	uint16	Numerical ID of the Snort instance on the managed device that generated the event.	
Connection Counter	uint16	Value used to distinguish between connection events that happen during the same second.	
First Packet Timestamp	uint32	UNIX timestamp of the date and time the first packet was exchanged in the session.	
Last Packet Timestamp	uint32	UNIX timestamp of the date and time the last packet was exchanged in the session.	

Table B-36	Connection Statistics Data Block 5.3+ Fields

Field	Data Type	Description	
Initiator Transmitted Packets	uint64	Number of packets transmitted by the initiating host.	
Responder Transmitted Packets	uint64	Number of packets transmitted by the responding host.	
Initiator Transmitted Bytes	uint64	Number of bytes transmitted by the initiating host.	
Responder Transmitted Bytes	uint64	Number of bytes transmitted by the responding host.	
User ID	uint32	Internal identification number for the user who last logged into the host that generated the traffic.	
Application Protocol ID	uint32	Application ID of the application protocol.	
URL Category	uint32	The internal identification number of the URL category.	
URL Reputation	uint32	The internal identification number for the URL reputation.	
Client Application ID	uint32	The internal identification number of the detected client application, if applicable.	
Web Application ID	uint32	The internal identification number of the detected web application, if applicable.	
String Block Type	uint32	Initiates a String data block for the client application URL. This value is always 0.	
String Block Length	uint32	Number of bytes in the client application URL String data block, including eight bytes for the string block type and length fields, plus the number of bytes in the client application URL string.	
Client Application URL	string	URL the client application accessed, if applicable (/files/index.html, for example).	
String Block Type	uint32	Initiates a String data block for the host NetBIOS name. This value is always 0.	
String Block Length	uint32	Number of bytes in the String data block, including eight bytes for the string block type and length fields, plus the number of bytes in the NetBIOS name string.	
NetBIOS Name	string	Host NetBIOS name string.	
String Block Type	uint32	Initiates a String data block for the client application version. Th value is always 0.	
String Block Length	uint32	Number of bytes in the String data block for the client application version, including eight bytes for the string block type and length plus the number of bytes in the version.	
Client Application Version	string	Client application version.	

 Table B-36
 Connection Statistics Data Block 5.3+ Fields (continued)

Field	Data Type	Description	
Monitor Rule 1	uint32	The ID of the first monitor rule associated with the connection event.	
Monitor Rule 2	uint32	The ID of the second monitor rule associated with the connection event.	
Monitor Rule 3	uint32	The ID of the third monitor rule associated with the connection event.	
Monitor Rule 4	uint32	The ID of the fourth monitor rule associated with the connection event.	
Monitor Rule 5	uint32	The ID of the fifth monitor rule associated with the connection event.	
Monitor Rule 6	uint32	The ID of the sixth monitor rule associated with the connection event.	
Monitor Rule 7	uint32	The ID of the seventh monitor rule associated with the connection event.	
Monitor Rule 8	uint32	The ID of the eighth monitor rule associated with the connection event.	
Security Intelligence Source/ Destination	uint8	Whether the source or destination IP address matched the IP block list.	
Security Intelligence Layer	uint8	The IP layer that matched the IP block list.	
File Event Count	uint16	Value used to distinguish between file events that happen during the same second.	
Intrusion Event Count	uint16	Value used to distinguish between intrusion events that happen during the same second.	
Initiator Country	uint16	Code for the country of the initiating host.	
Responder Country	uint 16	Code for the country of the responding host.	
IOC Number	uint16	ID Number of the compromise associated with this event.	
Source Autonomous System	uint32	Autonomous system number of the source, either origin or peer.	
Destination Autonomous System	uint32	Autonomous system number of the destination, either origin or peer.	
SNMP Input	uint16	SNMP index of the input interface.	
SNMP Output	uint16	SNMP index of the output interface.	
Source TOS	uint8	Type of Service byte setting for the incoming interface.	
Destination TOS	uint8	Type of Service byte setting for the outgoing interface.	

 Table B-36
 Connection Statistics Data Block 5.3+ Fields (continued)

Field	Data Type	Description
Source Mask	uint8	Source address prefix mask.
Destination Mask	uint8	Destination address prefix mask.

Table B-36 Connection Statistics Data Block 5.3+ Fields (continued
--

Connection Statistics Data Block 5.3.1

The connection statistics data block is used in connection data messages. The only changes to the connection data block between versions 5.3 and 5.3.1 is the addition of a security context field. The connection statistics data block for version 5.3.1 has a block type of 154 in the series 1 group of blocks. It deprecates block type 152, Connection Statistics Data Block 5.3, page B-171.

You request connection event records by setting the extended event flag—bit 30 in the Request Flags field—in the request message with an event version of 11 and an event code of 71. See Request Flags, page 2-11. If you enable bit 23, an extended event header is included in the record.For more information on the Connection Statistics Data message, see Connection Statistics Data Message, page 4-53.

The following diagram shows the format of a Connection Statistics data block for 5.3.1:

Byte	0 1 2 3					
Bit	0 1 2 3 4 5 6 7 8 9 1 1 1 1 1 1 1 1 1 1 1 1 2 2 2 2 2 2 2					
	Connection Data Block Type (154)					
	Connection Data Block Length					
	Device ID					
	Ingress Zone					
	Ingress Zone, continued					
	Ingress Zone, continued					
	Ingress Zone, continued					
	Egress Zone					
	Egress Zone, continued					
	Egress Zone, continued					
	Egress Zone, continued					
	Ingress Interface					
	Ingress Interface, continued					
	Ingress Interface, continued					
	Ingress Interface, continued					

::

Byte	0	1	2	3
Bit	0 1 2 3 4 5 6 7 8 9 1 1 1 1 1 1 1 1 1 1 1 2 1 1 1 1 1 2			
	Egress Interface			
	Egress Interface, continued			
	Egress Interface, continued			
	Egress Interface, continued			
	Initiator IP Address			
	Initiator IP Address, continued			
		Initiator IP Add	lress, continued	
		Initiator IP Add	lress, continued	
	Responder IP Address			
	Responder IP Address, continued			
	Responder IP Address, continued			
	Responder IP Address, continued			
		Policy F		
		Policy Revisi		
	Policy Revision, continued			
	Policy Revision, continued			
	Rule ID			
	Rule Action Rule Reason			
	Initiator Port Responder Port TCP Flags Protocol NetFlow Source			
	NetFlow Source, continued			
	NetFlow Source, continued			
	NetFlow Source, continued			
	NetFlow Source, continued Instance ID			
	Instance ID, cont.	Connectio		First Pkt Time
	First P	acket Timestamp, con	tinued	Last Pkt Time

Byte	0								1							2							3					
Bit	0	1	2	3	4	56		7 8	9	$\begin{array}{c} 1 \\ 0 \end{array}$	1 1	$\begin{array}{ccc} 1 & 1 \\ 2 & 3 \end{array}$	1 4	1 5	1 6	1 7	1 1 8 9)	$ \begin{array}{c c} 2 & 2 \\ 0 & 1 \end{array} $	2 2	2 3	2 4	$\begin{bmatrix} 2\\5 \end{bmatrix}$	2	2 7	$ \begin{array}{c} 2 \\ 8 \\ 9 \end{array} $	$\begin{array}{c c}3&3\\0&1\end{array}$	
	Last Packet Timestamp, continued															Initiator Tx Packets												
	Initiator Transmitted Packets, continued Initiator Transmitted Packets, continued																											
															Resp. Tx Packets													
	Responder Transmitted Packets, continued Responder Transmitted Packets, continued Initiator Transmitted Bytes, continued Initiator Transmitted Bytes, continued													_]														
															Initiator Tx Bytes													
														-														
														Resp. Tx Bytes														
	Responder Transmitted Bytes, continued																											
	Responder Transmitted Bytes, continued													User ID														
	User ID, continued														Application Prot. ID													
	Application Protocol ID, continued														URL Category													
	URL Category, continued														URL Reputation													
	URL Reputation, continued													Client App ID														
		Client Application ID, continued															Web App ID											
Client URL	Web Application ID, continued String Block Type, continued												Str. Block Type (0)															
											String Block Length																	
	String Block Length, continued												Client App. URL															
NetBIOS Name	String Block Type (0)																											
	String Block Length																											
	NetBIOS Name																											
Client App Version												Strin	g B	loc	kЛ	Гуре	e (0))										
												Strii	ng E	Bloo	ck	Len	gth											
				_						(Clie	ent A						on						_				
	Monitor Rule 1																											
	Monitor Rule 2																											

Γ

Byte

Bit

0	1	2	3
0 1 2 3 4 5 6 7	$8 \ 9 \ \frac{1}{0} \ \frac{1}{1} \ \frac{1}{2} \ \frac{1}{3} \ \frac{1}{4} \ \frac{1}{5}$	$\begin{array}{c ccccccccccccccccccccccccccccccccccc$	$\begin{array}{cccccccccccccccccccccccccccccccccccc$
	Monitor	Rule 3	
	Monitor	Rule 4	
	Monitor	Rule 5	
	Monitor	Rule 6	
	Monitor	Rule 7	
	Monitor	Rule 8	
Sec. Int. Src/Dst Sec. Int. Layer		File Event Count	
Intrusion Event Count		Initiator Country	
Responder Country		IOC N	umber
Source Autonomous System			
	Destination Autonomous System		
SNM	IP In	SNMP Out	
Source TOS	Destination TOS	Source Mask	Destination Mask
Security Context			
Security Context, continued			
Security Context, continued			
Security Context, continued			

The following table describes the fields of the Connection Statistics data block for 5.3.1.

Table B-37	Connection Statistics Data Block 5.3.1 Fields

Field	Data Type	Description
Connection Statistics Data Block Type	uint32	Initiates a Connection Statistics data block for 5.3.1+. The value is always 154.
Connection Statistics Data Block Length	uint32	Number of bytes in the Connection Statistics data block, including eight bytes for the connection statistics block type and length fields, plus the number of bytes in the connection data that follows.
Device ID	uint32	The device that detected the connection event.

Field	Data Type	Description	
Ingress Zone	uint8[16]	Ingress security zone in the event that triggered the policy violation.	
Egress Zone	uint8[16]	Egress security zone in the event that triggered the policy violation.	
Ingress Interface	uint8[16]	Interface for the inbound traffic.	
Egress Interface	uint8[16]	Interface for the outbound traffic.	
Initiator IP Address	uint8[16]	IP address of the host that initiated the session described in the connection event, in IP address octets.	
Responder IP Address	uint8[16]	IP address of the host that responded to the initiating host, in IP address octets.	
Policy Revision	uint8[16]	Revision number of the rule associated with the triggered correlation event, if applicable.	
Rule ID	uint32	Internal identifier for the rule that triggered the event, if applicable.	
Rule Action	uint16	The action selected in the user interface for that rule (allow, block, and so forth).	
Rule Reason	uint16	The reason the rule triggered the event.	
Initiator Port	uint16	Port used by the initiating host.	
Responder Port	uint16	Port used by the responding host.	
TCP Flags	uint16	Indicates any TCP flags for the connection event.	
Protocol	uint8	The IANA-specified protocol number.	
NetFlow Source	uint8[16]	IP address of the NetFlow-enabled device that exported the data for the connection.	
Instance ID	uint16	Numerical ID of the Snort instance on the managed device that generated the event.	
Connection Counter	uint16	Value used to distinguish between connection events that happen during the same second.	
First Packet Timestamp	uint32	UNIX timestamp of the date and time the first packet was exchanged in the session.	
Last Packet Timestamp	uint32	UNIX timestamp of the date and time the last packet was exchanged in the session.	
Initiator Transmitted Packets	uint64	Number of packets transmitted by the initiating host.	
Responder Transmitted Packets	uint64	Number of packets transmitted by the responding host.	
Initiator Transmitted Bytes	uint64	Number of bytes transmitted by the initiating host.	
Responder Transmitted Bytes	uint64	Number of bytes transmitted by the responding host.	

 Table B-37
 Connection Statistics Data Block 5.3.1 Fields (continued)

Field	Data Type	Description	
User ID	uint32	Internal identification number for the user who last logged into the host that generated the traffic.	
Application Protocol ID	uint32	Application ID of the application protocol.	
URL Category	uint32	The internal identification number of the URL category.	
URL Reputation	uint32	The internal identification number for the URL reputation.	
Client Application ID	uint32	The internal identification number of the detected client application, if applicable.	
Web Application ID	uint32	The internal identification number of the detected web application, if applicable.	
String Block Type	uint32	Initiates a String data block for the client application URL. This value is always 0.	
String Block Length	uint32	Number of bytes in the client application URL String data block, including eight bytes for the string block type and length fields, plus the number of bytes in the client application URL string.	
Client Application URL	string	URL the client application accessed, if applicable (/files/index.html, for example).	
String Block Type	uint32	Initiates a String data block for the host NetBIOS name. This value is always 0.	
String Block Length	uint32	Number of bytes in the String data block, including eight bytes for the string block type and length fields, plus the number of bytes in the NetBIOS name string.	
NetBIOS Name	string	Host NetBIOS name string.	
String Block Type	uint32	Initiates a String data block for the client application version. This value is always 0.	
String Block Length	uint32	Number of bytes in the String data block for the client application version, including eight bytes for the string block type and length, plus the number of bytes in the version.	
Client Application Version	string	Client application version.	
Monitor Rule 1	uint32	The ID of the first monitor rule associated with the connection event.	
Monitor Rule 2	uint32	The ID of the second monitor rule associated with the connection event.	
Monitor Rule 3	uint32	The ID of the third monitor rule associated with the connection event.	
Monitor Rule 4	uint32	The ID of the fourth monitor rule associated with the connection event.	
Monitor Rule 5	uint32	The ID of the fifth monitor rule associated with the connection event.	

 Table B-37
 Connection Statistics Data Block 5.3.1 Fields (continued)

Field	Data Type	Description	
Monitor Rule 6	uint32	The ID of the sixth monitor rule associated with the connection event.	
Monitor Rule 7	uint32	The ID of the seventh monitor rule associated with the connection event.	
Monitor Rule 8	uint32	The ID of the eighth monitor rule associated with the connection event.	
Security Intelligence Source/ Destination	uint8	Whether the source or destination IP address matched the IP block list.	
Security Intelligence Layer	uint8	The IP layer that matched the IP block list.	
File Event Count	uint16	Value used to distinguish between file events that happen during the same second.	
Intrusion Event Count	uint16	Value used to distinguish between intrusion events that happen during the same second.	
Initiator Country	uint16	Code for the country of the initiating host.	
Responder Country	uint 16	Code for the country of the responding host.	
IOC Number	uint16	ID Number of the compromise associated with this event.	
Source Autonomous System	uint32	Autonomous system number of the source, either origin or peer.	
Destination Autonomous System	uint32	Autonomous system number of the destination, either origin or peer.	
SNMP Input	uint16	SNMP index of the input interface.	
SNMP Output	uint16	SNMP index of the output interface.	
Source TOS	uint8	Type of Service byte setting for the incoming interface.	
Destination TOS	uint8	Type of Service byte setting for the outgoing interface.	
Source Mask	uint8	Source address prefix mask.	
Destination Mask	uint8	Destination address prefix mask.	
Security Context	uint8(16)	ID number for the security context (virtual firewall) that the traffi passed through. Note that the system only populates this field for ASA FirePOWER devices in multi-context mode.	

 Table B-37
 Connection Statistics Data Block 5.3.1 Fields (continued)

The connection statistics data block is used in connection data messages. Several new fields have been added to the Connection Statistics Data Block for 5.4. Fields have been added to support SSL connections, HTTP redirection, and network analysis policies. The connection statistics data block for version 5.4 has a block type of 155 in the series 1 group of blocks. It deprecates block type 154, Connection Statistics Data Block 5.3.1, page B-178.

You request connection event records by setting the extended event flag—bit 30 in the Request Flags field—in the request message with an event version of 12 and an event code of 71. See Request Flags, page 2-11. If you enable bit 23, an extended event header is included in the record.

For more information on the Connection Statistics Data message, see Connection Statistics Data Message, page 4-53.

The following diagram shows the format of a Connection Statistics data block for 5.4:

Byte	0	1	2	3
Bit	0 1 2 3 4 5 6 7	$\begin{array}{c ccccccccccccccccccccccccccccccccccc$	$\begin{array}{cccccccccccccccccccccccccccccccccccc$	$\begin{array}{cccccccccccccccccccccccccccccccccccc$
		Connection Data E	Block Type (155)	
	Connection Data Block Length			
		Device ID		
		Ingress	Zone	
		Ingress Zone	, continued	
		Ingress Zone	, continued	
	Ingress Zone, continued			
	Egress Zone			
	Egress Zone, continued			
	Egress Zone, continued			
	Egress Zone, continued			
	Ingress Interface			
	Ingress Interface, continued			
	Ingress Interface, continued			
	Ingress Interface, continued			
		Egress In	terface	
		Egress Interfac	e, continued	

I

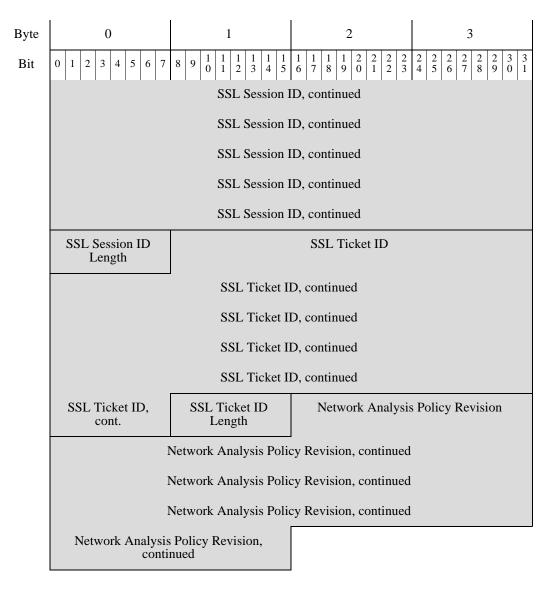
Byte	0	1	2	3
Bit	0 1 2 3 4 5 6 7	$8 \ 9 \ 1 \ 1 \ 1 \ 1 \ 1 \ 1 \ 1 \ 1 \ 1$	$\begin{array}{cccccccccccccccccccccccccccccccccccc$	$\begin{array}{cccccccccccccccccccccccccccccccccccc$
	Egress Interface, continued			
		Egress Interface, continued		
		Initiator I	P Address	
		Initiator IP Add	lress, continued	
		Initiator IP Add	lress, continued	
		Initiator IP Add	lress, continued	
		Responder	IP Address	
		Responder IP Ad	ldress, continued	
		Responder IP Ad	ldress, continued	
		Responder IP Ad	ldress, continued	
	Policy Revision			
	Policy Revision, continued			
		Policy Revisi	on, continued	
		Policy Revisi	on, continued	
		Rule ID		
	Rule Action Rule Reason			
	Initiato	r Port	Respon	der Port
	ТСР І	Flags	Protocol	NetFlow Source
		NetFlow Sour	ce, continued	
		NetFlow Source, continued		
		NetFlow Sour	ce, continued	
	Ne	tFlow Source, continu	ed	Instance ID
	Instance ID, cont.	Connectio		First Pkt Time
	First P	acket Timestamp, con	tinued	Last Pkt Time
	Last P	acket Timestamp, con	tinued	Initiator Tx Packets

Byte	0 1 2		3		
Bit	$\begin{array}{c ccccccccccccccccccccccccccccccccccc$	$\begin{array}{cccc} 2 & 2 & 2 \\ 1 & 2 & 3 \end{array}$	$\begin{array}{cccccccccccccccccccccccccccccccccccc$		
	Initiator Transmitted Packets, continued				
	Initiator Transmitted Packets, continued Resp. Tx Packets				
	Responder Transmitted Packets, con	ntinued			
	Responder Transmitted Packets, continued		Initiator Tx Bytes		
	Initiator Transmitted Bytes, conti	nued			
	Initiator Transmitted Bytes, continued		Resp. Tx Bytes		
	Responder Transmitted Bytes, con-	tinued			
	Responder Transmitted Bytes, continued		User ID		
	User ID, continued		Application Prot. ID		
	Application Protocol ID, continued URL Category				
	URL Category, continued URL Reputation				
	URL Reputation, continued Client App ID				
	Client Application ID, continued		Web App ID		
	Web Application ID, continued		Str. Block Type (0)		
Client URL	String Block Type, continued		String Block Length		
	String Block Length, continued		Client App. URL		
S	String Block Type (0)				
NetBIOS Name	String Block Length				
Ž	NetBIOS Name				
sion	String Block Type (0)				
Client App Version	String Block Length				
Api	Client Application Version				
	Monitor Rule 1				
	Monitor Rule 2				
	Monitor Rule 3				

Byte	0	1	2	3	
Bit	0 1 2 3 4 5 6 7	$\begin{array}{c ccccccccccccccccccccccccccccccccccc$	$\begin{array}{cccccccccccccccccccccccccccccccccccc$	$\begin{array}{c ccccccccccccccccccccccccccccccccccc$	
		Monitor	Rule 4		
	Monitor Rule 5 Monitor Rule 6 Monitor Rule 7				
		Monitor	Rule 8		
	Sec. Int. Src/Dst	Sec. Int. Layer	File Ever	nt Count	
	Intrusion E	vent Count	Initiator	Country	
	Responde	r Country	IOC N	umber	
		Source Autono			
		Destination Auto	-		
	SNM		SNMI		
	Source TOS	Destination TOS	Source Mask	Destination Mask	
	Security Context Security Context, continued Security Context, continued				
Security Context, continued		1 T			
l Host	VLA		String Block Type (0)		
Referenceo	String Block Typ		String Block Length Referenced Host		
Refe	String Block Length, continued		Kelelence	-u 110st	
ant	String Block Type (0) String Block Length User Agent				
User Agent					
Use					
trer		String Bloc	k Type (0)		
HTTP Referrer		String Blo	ck Length		
HTTF		HTTP R	eferrer		

Byte	0	1	2	3
Bit	0 1 2 3 4 5 6 7	$\begin{array}{c ccccccccccccccccccccccccccccccccccc$	$\begin{array}{cccccccccccccccccccccccccccccccccccc$	$\begin{array}{cccccccccccccccccccccccccccccccccccc$
	SSL Certificate Fingerprint			
	SSL Certificate Fingerprint, continued			
	SSL Certificate Fingerprint, continued			
		SSL Certificate Fingerprint, continued		
		SSL Certificate Fingerprint, continued		
		SSL Po	olicy ID	
		SSL Policy I	D, continued	
		SSL Policy I	D, continued	
			D, continued	
		SSL R		
	SSL Cipł	ner Suite	SSL Version	SSL Srv Cert. Stat.
	SSL Srv Cert. Stat., cont.	SSL Actu	al Action	SSL Expected Action
	SSL Expected Action, cont.	SSL Flo	w Status	SSL Flow Error
	SSL Flow Error, continued SSL Flow Messages			
	SSL	Flow Messages, contin	nued	SSL Flow Flags
		SSL Flow Fla	igs, continued	
ames	SS	L Flow Flags, continu	ed	String Block Type (0)
SSL Server Names	String	g Block Type (0), cont	inued	String Block Length
SSL S	Strin	g Block Length, conti	nued	SSL Server Name
		SSL URL	Category	
		SSL See	ssion ID	
		SSL Session	ID, continued	
		SSL Session	ID, continued	

I



The following table describes the fields of the Connection Statistics data block for 5.4+.

Table B-38 Connection Statistics Data Block 5.4+ Fields

Field	Data Type	Description
Connection Statistics Data Block Type	uint32	Initiates a Connection Statistics data block for 5.4+. The value is always 155.
Connection Statistics Data Block Length	uint32	Number of bytes in the Connection Statistics data block, including eight bytes for the connection statistics block type and length fields, plus the number of bytes in the connection data that follows.
Device ID	uint32	The device that detected the connection event.

Field	Data Type	Description			
Ingress Zone	uint8[16]	Ingress security zone in the event that triggered the policy violation.			
Egress Zone	uint8[16]	Egress security zone in the event that triggered the policy violation.			
Ingress Interface	uint8[16]	Interface for the inbound traffic.			
Egress Interface	uint8[16]	Interface for the outbound traffic.			
Initiator IP Address	uint8[16]	IP address of the host that initiated the session described in the connection event, in IP address octets.			
Responder IP Address	uint8[16]	IP address of the host that responded to the initiating host, in IP address octets.			
Policy Revision	uint8[16]	Revision number of the rule associated with the triggered correlation event, if applicable.			
Rule ID	uint32	Internal identifier for the rule that triggered the event, if applicable.			
Rule Action	uint16	The action selected in the user interface for that rule (allow, block, and so forth).			
Rule Reason	uint16	The reason the rule triggered the event.			
Initiator Port	uint16	Port used by the initiating host.			
Responder Port	uint16	Port used by the responding host.			
TCP Flags	uint16	Indicates any TCP flags for the connection event.			
Protocol	uint8	The IANA-specified protocol number.			
NetFlow Source	uint8[16]	IP address of the NetFlow-enabled device that exported the data for the connection.			
Instance ID	uint16	Numerical ID of the Snort instance on the managed device that generated the event.			
Connection Counter	uint16	Value used to distinguish between connection events that happen during the same second.			
First Packet Timestamp	uint32	UNIX timestamp of the date and time the first packet was exchanged in the session.			
Last Packet Timestamp	uint32	UNIX timestamp of the date and time the last packet was exchanged in the session.			
Initiator Transmitted Packets	uint64	Number of packets transmitted by the initiating host.			
Responder Transmitted Packets	uint64	Number of packets transmitted by the responding host.			
Initiator Transmitted Bytes	uint64	Number of bytes transmitted by the initiating host.			
Responder Transmitted Bytes	uint64	Number of bytes transmitted by the responding host.			

 Table B-38
 Connection Statistics Data Block 5.4+ Fields (continued)

Field	Data Type	Description		
User ID	uint32	Internal identification number for the user who last logged into the host that generated the traffic.		
Application Protocol ID	uint32	Application ID of the application protocol.		
URL Category	uint32	The internal identification number of the URL category.		
URL Reputation	uint32	The internal identification number for the URL reputation.		
Client Application ID	uint32	The internal identification number of the detected client application, if applicable.		
Web Application ID	uint32	The internal identification number of the detected web application, if applicable.		
String Block Type	uint32	Initiates a String data block for the client application URL. This value is always 0.		
String Block Length	uint32	Number of bytes in the client application URL String data block, including eight bytes for the string block type and length fields, plus the number of bytes in the client application URL string.		
Client Application URL	string	URL the client application accessed, if applicable (/files/index.html, for example).		
String Block Type	uint32	Initiates a String data block for the host NetBIOS name. This value is always 0.		
String Block Length	uint32	Number of bytes in the String data block, including eight bytes for the string block type and length fields, plus the number of bytes in the NetBIOS name string.		
NetBIOS Name	string	Host NetBIOS name string.		
String Block Type	uint32	Initiates a String data block for the client application version. This value is always 0.		
String Block Length	uint32	Number of bytes in the String data block for the client application version, including eight bytes for the string block type and length, plus the number of bytes in the version.		
Client Application Version	string	Client application version.		
Monitor Rule 1	uint32	The ID of the first monitor rule associated with the connection event.		
Monitor Rule 2	uint32	The ID of the second monitor rule associated with the connection event.		
Monitor Rule 3	uint32	The ID of the third monitor rule associated with the connection event.		
Monitor Rule 4	uint32	The ID of the fourth monitor rule associated with the connection event.		
Monitor Rule 5	uint32	The ID of the fifth monitor rule associated with the connection event.		

 Table B-38
 Connection Statistics Data Block 5.4+ Fields (continued)

Field	Description				
Monitor Rule 6	uint32	The ID of the sixth monitor rule associated with the connection event.			
Monitor Rule 7	uint32	The ID of the seventh monitor rule associated with the connection event.			
Monitor Rule 8	uint32	The ID of the eighth monitor rule associated with the connection event.			
Security Intelligence Source/ Destination	uint8	Whether the source or destination IP address matched the IP block list.			
Security Intelligence Layer	uint8	The IP layer that matched the IP block list.			
File Event Count	uint16	Value used to distinguish between file events that happen during the same second.			
Intrusion Event Count	uint16	Value used to distinguish between intrusion events that happen during the same second.			
Initiator Country	uint16	Code for the country of the initiating host.			
Responder Country	uint 16	Code for the country of the responding host.			
IOC Number	uint16	ID Number of the compromise associated with this event.			
Source Autonomous System	uint32	Autonomous system number of the source, either origin or peer.			
Destination Autonomous System	uint32	Autonomous system number of the destination, either origin or peer.			
SNMP Input	uint16	SNMP index of the input interface.			
SNMP Output	uint16	SNMP index of the output interface.			
Source TOS	uint8	Type of Service byte setting for the incoming interface.			
Destination TOS	uint8	Type of Service byte setting for the outgoing interface.			
Source Mask	uint8	Source address prefix mask.			
Destination Mask	uint8	Destination address prefix mask.			
Security Context	uint8(16)	ID number for the security context (virtual firewall) that the traffic passed through. Note that the system only populates this field for ASA FirePOWER devices in multi-context mode.			
VLAN ID	uint16	VLAN identification number that indicates which VLAN the host is a member of.			
String Block Type	uint32	Initiates a String data block containing the Referenced Host. This value is always 0.			
String Block Length	uint32	The number of bytes included in the Referenced Host String data block, including eight bytes for the block type and header fields plus the number of bytes in the Referenced Host field.			

 Table B-38
 Connection Statistics Data Block 5.4+ Fields (continued)

Field	Data Type	Description		
Referenced Host	string	Host name information provided in HTTP or DNS.		
String Block Type	uint32	Initiates a String data block containing the User Agent. This value is always 0.		
String Block Length	uint32	The number of bytes included in the User Agent String data block, including eight bytes for the block type and header fields plus the number of bytes in the User Agent field.		
User Agent	string	Information from the UserAgent header field in the session.		
String Block Type	uint32	Initiates a String data block containing the HTTP Referrer. This value is always 0.		
String Block Length	uint32	The number of bytes included in the HTTP Referrer String data block, including eight bytes for the block type and header fields plus the number of bytes in the HTTP Referrer field.		
HTTP Referrer	string	The site from which a page originated. This is found int he Referred header information in HTTP traffic.		
SSL Certificate Fingerprint	uint8[20]	SHA1 hash of the SSL Server certificate.		
SSL Policy ID	uint8[16]	ID number of the SSL policy that handled the connection.		
SSL Rule ID	uint32	ID number of the SSL rule or default action that handled the connection.		
SSL Cipher Suite	uint16	Encryption suite used by the SSL connection. The value is stored in decimal format. See www.iana.org/assignments/tls-parameters/tls-parameters. xhtml for the cipher suite designated by the value.		
SSL Version	uint8	The SSL or TLS protocol version used to encrypt the connection.		
SSL Server	uint16	The status of the SSL certificate. Possible values include:		
Certificate Status		• 0 — Not checked — The server certificate status was not evaluated.		
		• 1 — Unknown — The server certificate status could not be determined.		
		• 2 — Valid — The server certificate is valid.		
		• 4 — Self-signed — The server certificate is self-signed.		
		• 16 — Invalid Issuer — The server certificate has an invalid issuer.		
	• 32 — Invalid Signature — The server certificate signature.			
		• 64 — Expired — The server certificate is expired.		
		• 128 — Not valid yet — The server certificate is not yet valid.		
		• 256 — Revoked — The server certificate has been revoked.		

Table B-38	Connection Statistics Data Block 5.4+ Fields (continued)
10010 2 00	

Field	Data Type	Description		
SSL Actual Action	uint16	The action performed on the connection based on the SSL Rule. This may differ from the expected action, as the action as specified in the rule may be impossible. Possible values include:		
		• 0 — 'Unknown'		
		• 1 — 'Do Not Decrypt'		
		• 2 — 'Block'		
		• 3 — 'Block With Reset'		
		• 4 — 'Decrypt (Known Key)'		
		• 5 — 'Decrypt (Replace Key)'		
		• 6 — 'Decrypt (Resign)'		
SSL Expected Action	uint16	The action which should be performed on the connection based on the SSL Rule. Possible values include:		
		• 0 — 'Unknown'		
		• 1 — 'Do Not Decrypt'		
		• 2 — 'Block'		
		• 3 — 'Block With Reset'		
		• 4 — 'Decrypt (Known Key)'		
		• 5 — 'Decrypt (Replace Key)'		
		• 6 — 'Decrypt (Resign)'		

Table B-38 Connection Statistics Data Block 5.4+ Fields (continued)

1

Field	Data Type	Description		
SSL Flow Status	uint16	Status of the SSL Flow. These values describe the reason		
		behind the action taken or the error message seen. Possible		
		values include:		
		 0 — 'Unknown' 1 — 'No Match' 		
		• 2 — 'Success'		
		• 3 — 'Uncached Session'		
		• 4 — 'Unknown Cipher Suite'		
		 5 — 'Unsupported Cipher Suite' 		
		• 6 — 'Unsupported SSL Version'		
		• 7 — 'SSL Compression Used'		
		• 8 — 'Session Undecryptable in Passive Mode'		
		• 9 — 'Handshake Error'		
		• 10 — 'Decryption Error'		
		• 11 — 'Pending Server Name Category Lookup'		
		• 12 — 'Pending Common Name Category Lookup'		
		• 13 — 'Internal Error'		
		• 14 — 'Network Parameters Unavailable'		
		• 15 — 'Invalid Server Certificate Handle'		
		• 16 — 'Server Certificate Fingerprint Unavailable'		
		• 17 — 'Cannot Cache Subject DN'		
		• 18 — 'Cannot Cache Issuer DN'		
		• 19 — 'Unknown SSL Version'		
		• 20 — 'External Certificate List Unavailable'		
		• 21 — 'External Certificate Fingerprint Unavailable'		
		• 22 — 'Internal Certificate List Invalid'		
		• 23 — 'Internal Certificate List Unavailable'		
		• 24 — 'Internal Certificate Unavailable'		
		• 25 — 'Internal Certificate Fingerprint Unavailable'		
		• 26 — 'Server Certificate Validation Unavailable'		
		• 27 — 'Server Certificate Validation Failure'		
		• 28 — 'Invalid Action'		
SSL Flow Error	uint32	Detailed SSL error code. These values may be needed for suppor purposes.		

Field	Data Type	Description
SSL Flow Messages	uint32	The messages exchanged between client and server during the SSL handshake. See http://tools.ietf.org/html/rfc5246 for more information.
		0x00000001 — NSE_MTHELLO_REQUEST
		0x00000002 — NSE_MTCLIENT_ALERT
		0x00000004 — NSE_MTSERVER_ALERT
		ox0000008 — NSE_MTCLIENT_HELLO
		0x00000010 — NSE_MTSERVER_HELLO
		0x00000020 — NSE_MTSERVER_CERTIFICATE
		• 0x00000040 — NSE_MTSERVER_KEY_EXCHANGE
		0x00000080 — NSE_MTCERTIFICATE_REQUEST
		0x00000100 — NSE_MTSERVER_HELLO_DONE
		• 0x00000200 — NSE_MTCLIENT_CERTIFICATE
		• 0x00000400 — NSE_MTCLIENT_KEY_EXCHANGE
		• 0x00000800 — NSE_MTCERTIFICATE_VERIFY
		• 0x00001000 — NSE_MTCLIENT_CHANGE_CIPHER_SPEC
		• 0x00002000 — NSE_MTCLIENT_FINISHED
		• 0x00004000 — NSE_MTSERVER_CHANGE_CIPHER_SPEC
		ox00008000 — NSE_MTSERVER_FINISHED
		0x00010000 — NSE_MTNEW_SESSION_TICKET
		• 0x00020000 — NSE_MTHANDSHAKE_OTHER
		• 0x00040000 — NSE_MTAPP_DATA_FROM_CLIENT
		• 0x00080000 — NSE_MTAPP_DATA_FROM_SERVER
SSL Flow Flags	uint64	The debugging level flags for an encrypted connection. Possible values include:
		• 0x0000001 — NSE_FLOW_VALID - must be set for other fields to be valid
		ox00000002 — NSE_FLOWINITIALIZED - internal structures ready for processing
		• 0x00000004 — NSE_FLOWINTERCEPT - SSL session has been intercepted
String Block Type	uint32	Initiates a String data block containing the SSL Server Name. This value is always 0.

 Table B-38
 Connection Statistics Data Block 5.4+ Fields (continued)

Field	Data Type	Description	
String Block Length	uint32	The number of bytes included in the SSL Server Name String data block, including eight bytes for the block type and header fields plus the number of bytes in the SSL Server Name field.	
SSL Server Name	string	Name provided in the server name indication in the SSL Client Hello.	
SSL URL Category	uint32	Category of the flow as identified from the server name and certificate common name.	
SSL Session ID	uint8[32]	Value of the session ID used during the SSL handshake when the client and server agree to do session reuse	
SSL Session ID Length	uint8	Length of the SSL Session ID. While the session ID cannot exceed 32 bytes, it may be less than 32 bytes.	
SSL Ticket ID	uint8[20]	Hash of the session ticket used when the client and server agree to use a session ticket.	
SSL Ticket ID Length	uint8	Length of the SSL Ticket ID. While the ticket ID cannot exceed 20 bytes, it may be less than 20 bytes.	
Network Analysis Policy revision	uint8[16]	Revision of the Network Analysis Policy associated with the connection event.	

Table B-38 Connection Statistics Data Block 5.4+ Fields (continued)

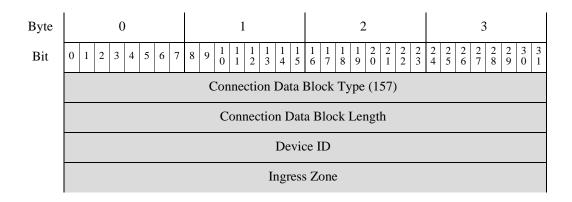
Connection Statistics Data Block 5.4.1

The connection statistics data block is used in connection data messages. Several new fields have been added to the Connection Statistics Data Block for 5.4. Fields have been added to support SSL connections, HTTP redirection, and network analysis policies. The connection statistics data block for version 5.4+ has a block type of 157 in the series 1 group of blocks. It deprecates block type 155, Connection Statistics Data Block 5.3.1, page B-178.

You request connection event records by setting the extended event flag—bit 30 in the Request Flags field—in the request message with an event version of 12 and an event code of 71. See Request Flags, page 2-11. If you enable bit 23, an extended event header is included in the record.

For more information on the Connection Statistics Data message, see Connection Statistics Data Message, page 4-53.

The following diagram shows the format of a Connection Statistics data block for 5.4+:



Byte	0	1	2	3		
Bit	0 1 2 3 4 5 6 7	$\begin{array}{c ccccccccccccccccccccccccccccccccccc$	$\begin{array}{c ccccccccccccccccccccccccccccccccccc$	$\begin{array}{cccccccccccccccccccccccccccccccccccc$		
		Ingress Zon	e, continued			
	Ingress Zone, continued					
	Ingress Zone, continued					
		Egress	s Zone			
	Egress Zone, continued					
		Egress Zone	e, continued			
		Egress Zone	e, continued			
		Ingress I	Interface			
		Ingress Interfa	ace, continued			
		Ingress Interfa	ace, continued			
	Ingress Interface, continued					
	Egress Interface					
	Egress Interface, continued					
	Egress Interface, continued					
	Egress Interface, continued					
	Initiator IP Address					
		Initiator IP Add	lress, continued			
		Initiator IP Add	,			
		Initiator IP Add				
		Responder				
		Responder IP Ad				
	Responder IP Address, continued					
		Responder IP Ad				
			Revision			
		Policy Revisi				
		Policy Revisi	on, continued			

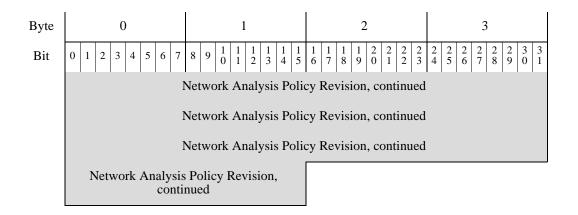
Byte	0	1	2	3
Bit	0 1 2 3 4 5 6 7	$8 \ 9 \ \frac{1}{0} \ \frac{1}{1} \ \frac{1}{2} \ \frac{1}{3} \ \frac{1}{4} \ \frac{1}{5}$	$\begin{array}{cccccccccccccccccccccccccccccccccccc$	$\begin{array}{c ccccccccccccccccccccccccccccccccccc$
		on, continued		
		Rule	e ID	
	Rule A	Action	Rule R	leason
	Initiato	or Port	Respond	ler Port
	TCP	Flags	Protocol	NetFlow Source
		NetFlow Sour	ce, continued	
		NetFlow Sour	ce, continued	
		NetFlow Sour	ce, continued	
	Ne	Instance ID		
	Instance ID, cont.	Connectio	n Counter	First Pkt Time
	First Packet Timestamp, continued			Last Pkt Time
	Last Packet Timestamp, continued			Initiator Tx Packets
		J		
	Initiator Transmitted Packets, continued			Resp. Tx Packets
	Responder Transmitted Packets, continued			,
	Responder Transmitted Packets, continued			Initiator Tx Bytes
		Initiator Transmitte	ed Bytes, continued	
	Initiator Transmitted Bytes, continued			Resp. Tx Bytes
	Responder Transmitted Bytes, continued			
	Responder Transmitted Bytes, continued			User ID
	User ID, continued			Application Prot. ID
	Application Protocol ID, continued			URL Category
	URL Category, continued			URL Reputation
	UF	RL Reputation, continu	ed	Client App ID
	Clien	t Application ID, conti	nued	Web App ID

Byte	0	1	2	3					
Bit	0 1 2 3 4 5 6 7	8	$\begin{array}{cccccccccccccccccccccccccccccccccccc$	$\begin{array}{cccccccccccccccccccccccccccccccccccc$					
	Web	Application ID, contir	nued	Str. Block Type (0)					
Client URL	Stri	ng Block Type, continu	ued	String Block Length					
	Strin	g Block Length, contir	nued	Client App. URL					
S		String Bloc	k Type (0)						
NetBIOS Name		String Blo	ck Length						
ž		NetBIOS	Name						
ion		String Bloc	k Type (0)						
Client App Version	String Block Length								
App	Client Application Version								
	Monitor Rule 1								
		Monitor	Rule 2						
		Monitor	Rule 3						
		Monitor	Rule 4						
		Monitor	Rule 5						
		Monitor	Rule 6						
		Monitor	Rule 7						
		Monitor	Rule 8						
	Sec. Int. Src/Dst	Sec. Int. Layer	File Eve	File Event Count					
	Intrusion E	vent Count	Initiator	Country					
	Responder Country IOC Number								
	Source Autonomous System								
		Destination Auto	onomous System						
	SNM	P In	SNM	P Out					
	Source TOS	Destination TOS	Source Mask Destination Mask						
	Security Context								

1

Byte	0	1	2	3				
Bit	0 1 2 3 4 5 6 7	$\begin{array}{c ccccccccccccccccccccccccccccccccccc$	$\begin{array}{cccccccccccccccccccccccccccccccccccc$	$\begin{array}{cccccccccccccccccccccccccccccccccccc$				
		Security Context, continued						
		Security Conte	ext, continued					
		Security Conte	ext, continued					
lost	VLA	N ID	String Bloc	k Type (0)				
nced H	String Block Typ	be (0), continued	String Blo	ck Length				
Referenced Host	String Block Le	ngth, continued	Reference	ed Host				
ent		String Bloc	k Type (0)					
User Agent	String Block Length							
Use	User Agent							
trer	String Block Type (0)							
HTTP Referrer	String Block Length							
HTTH	HTTP Referrer							
	SSL Certificate Fingerprint							
		SSL Certificate Fin	gerprint, continued					
		SSL Certificate Fin	gerprint, continued					
		SSL Certificate Fin	gerprint, continued					
		SSL Certificate Fin	gerprint, continued					
		SSL Po	licy ID					
		SSL Policy I	D, continued					
		SSL Policy I	D, continued					
		SSL Policy I	D, continued					
		SSL R	ule ID					
	SSL Cipl	ner Suite	SSL Version	SSL Srv Cert. Stat.				
	S	SL Srv Cert. Stat., con	t.	SSL Actual Action				
	SSL Actual Action, cont.SSL Expected ActionSSL Flow Status							

Byte				0						1						2					3													
Bit	0 1 2 3 4 5 6 7			8		9	1 1) 1		1 2	1 3	1 4	1 5	1 6	1 7	1	1 1 3 9	2 0		$ \begin{array}{c} 2 \\ 2 \\ 1 \end{array} $ 2	23		2 4	2 5	2 6	2 7	2 8	2 9	3 0	3 1					
	SS	SL I		ow on		tati	us	5,		SSL Flow Error																								
	S	SL	Fl	ow	' E	erro	or	,										S	SL	F	low	M	es	ssag	es									
				on				-																										
	S	SL		lov Con		Ms.	g												SS	L	, Flo)W	Fl	lags										
												S	SI	L	Flo	w l	Fla	ags	, co	n	tinu	ed												
ames	S	SL] co		ow tin			gs	,										St	ring	g]	Blo	ck '	Ту	ype	(0)									
SSL Server Names	Str	ring (0),	; E co	8loo ont	ck int	Ty ueo	yr d	e										S	trin	g	Blo	ock	L	.eng	gth									
S TSS	String Block Length, continued												S	SL	S	erv	er l	Na	ame	·														
	SSL URL Category																																	
										SSL Session ID																								
												S	SI	L	Ses	sic	n	ID	, co	n	tinu	ed												
												S	SI	L	Ses	sic	n	ID	, co	n	tinu	ed												
												S	SI	L	Ses	sic	n	ID	, co	n	tinu	ed												
												S	SI	L	Ses	sic	n	ID	, co	n	tinu	ed												
										SSL Session ID, continued																								
												S	SI	L	Ses	sic	n	ID	, co	n	tinu	ed												
										SSL Session ID, continued																								
	SSL Session ID Length				SSL Ticket ID																													
						SSL Ticket ID, continued																												
						SSL Ticket ID, continued																												
										SSL Ticket ID, continued																								
												S	SS	SL	. Ti	cke	et 1	ID,	cor	nt	inue	ed												
	S	SSL		ick on		II),				SS	L T Le			et II h	D			ľ	Ne	etw	ork	A	Anal	lysi	s	Po	lic	су	Re	vis	ior	1	



The following table describes the fields of the Connection Statistics data block for 5.4+.

Table B-39 Connection Statistics Data Block 5.4+ Fields

Field	Data Type	Description
Connection Statistics Data Block Type	uint32	Initiates a Connection Statistics data block for 5.4+. The value is always 157.
Connection Statistics Data Block Length	uint32	Number of bytes in the Connection Statistics data block, including eight bytes for the connection statistics block type and length fields, plus the number of bytes in the connection data that follows.
Device ID	uint32	The device that detected the connection event.
Ingress Zone	uint8[16]	Ingress security zone in the event that triggered the policy violation.
Egress Zone	uint8[16]	Egress security zone in the event that triggered the policy violation.
Ingress Interface	uint8[16]	Interface for the inbound traffic.
Egress Interface	uint8[16]	Interface for the outbound traffic.
Initiator IP Address	uint8[16]	IP address of the host that initiated the session described in the connection event, in IP address octets.
Responder IP Address	uint8[16]	IP address of the host that responded to the initiating host, in IP address octets.
Policy Revision	uint8[16]	Revision number of the rule associated with the triggered correlation event, if applicable.
Rule ID	uint32	Internal identifier for the rule that triggered the event, if applicable.
Rule Action	uint16	The action selected in the user interface for that rule (allow, block, and so forth).
Rule Reason	uint16	The reason the rule triggered the event.
Initiator Port	uint16	Port used by the initiating host.
Responder Port	uint16	Port used by the responding host.

Field	Data Type	Description					
TCP Flags	uint16	Indicates any TCP flags for the connection event.					
Protocol	uint8	The IANA-specified protocol number.					
NetFlow Source	uint8[16]	IP address of the NetFlow-enabled device that exported the data for the connection.					
Instance ID	uint16	Numerical ID of the Snort instance on the managed device that generated the event.					
Connection Counter	uint16	Value used to distinguish between connection events that happen during the same second.					
First Packet Timestamp	uint32	UNIX timestamp of the date and time the first packet was exchanged in the session.					
Last Packet Timestamp	uint32	UNIX timestamp of the date and time the last packet was exchanged in the session.					
Initiator Transmitted Packets	uint64	Number of packets transmitted by the initiating host.					
Responder Transmitted Packets	uint64	Number of packets transmitted by the responding host.					
Initiator Transmitted Bytes	uint64	Number of bytes transmitted by the initiating host.					
Responder Transmitted Bytes	uint64	Number of bytes transmitted by the responding host.					
User ID	uint32	Internal identification number for the user who last logged into the host that generated the traffic.					
Application Protocol ID	uint32	Application ID of the application protocol.					
URL Category	uint32	The internal identification number of the URL category.					
URL Reputation	uint32	The internal identification number for the URL reputation.					
Client Application ID	uint32	The internal identification number of the detected client application, if applicable.					
Web Application ID	uint32	The internal identification number of the detected web application, if applicable.					
String Block Type	uint32	Initiates a String data block for the client application URL. This value is always 0.					
String Block Length	uint32	Number of bytes in the client application URL String data block, including eight bytes for the string block type and length fields, plus the number of bytes in the client application URL string.					
Client Application URL	string	URL the client application accessed, if applicable (/files/index.html, for example).					
String Block Type	uint32	Initiates a String data block for the host NetBIOS name. This value is always 0.					

Table B-39	Connection Statistics Data Block 5.4+ Fields (continued)
	Connection Otalistics Data Diock 5.44 Theras (Continued)

Field	Data Type	Description
String Block Length	uint32	Number of bytes in the String data block, including eight bytes for the string block type and length fields, plus the number of bytes in the NetBIOS name string.
NetBIOS Name	string	Host NetBIOS name string.
String Block Type	uint32	Initiates a String data block for the client application version. This value is always 0.
String Block Length	uint32	Number of bytes in the String data block for the client application version, including eight bytes for the string block type and length, plus the number of bytes in the version.
Client Application Version	string	Client application version.
Monitor Rule 1	uint32	The ID of the first monitor rule associated with the connection event.
Monitor Rule 2	uint32	The ID of the second monitor rule associated with the connection event.
Monitor Rule 3	uint32	The ID of the third monitor rule associated with the connection event.
Monitor Rule 4	uint32	The ID of the fourth monitor rule associated with the connection event.
Monitor Rule 5	uint32	The ID of the fifth monitor rule associated with the connection event.
Monitor Rule 6	uint32	The ID of the sixth monitor rule associated with the connection event.
Monitor Rule 7	uint32	The ID of the seventh monitor rule associated with the connection event.
Monitor Rule 8	uint32	The ID of the eighth monitor rule associated with the connection event.
Security Intelligence Source/ Destination	uint8	Whether the source or destination IP address matched the IP block list.
Security Intelligence Layer	uint8	The IP layer that matched the IP block list.
File Event Count	uint16	Value used to distinguish between file events that happen during the same second.
Intrusion Event Count	uint16	Value used to distinguish between intrusion events that happen during the same second.
Initiator Country	uint16	Code for the country of the initiating host.
Responder Country	uint 16	Code for the country of the responding host.
IOC Number	uint16	ID Number of the compromise associated with this event.

 Table B-39
 Connection Statistics Data Block 5.4+ Fields (continued)

Field	Data Type	Description
Source Autonomous System	uint32	Autonomous system number of the source, either origin or peer.
Destination Autonomous System	uint32	Autonomous system number of the destination, either origin or peer.
SNMP Input	uint16	SNMP index of the input interface.
SNMP Output	uint16	SNMP index of the output interface.
Source TOS	uint8	Type of Service byte setting for the incoming interface.
Destination TOS	uint8	Type of Service byte setting for the outgoing interface.
Source Mask	uint8	Source address prefix mask.
Destination Mask	uint8	Destination address prefix mask.
Security Context	uint8(16)	ID number for the security context (virtual firewall) that the traffic passed through. Note that the system only populates this field for ASA FirePOWER devices in multi-context mode.
VLAN ID	uint16	VLAN identification number that indicates which VLAN the host is a member of.
String Block Type	uint32	Initiates a String data block containing the Referenced Host. This value is always 0.
String Block Length	uint32	The number of bytes included in the Referenced Host String data block, including eight bytes for the block type and header fields plus the number of bytes in the Referenced Host field.
Referenced Host	string	Host name information provided in HTTP or DNS.
String Block Type	uint32	Initiates a String data block containing the User Agent. This value is always 0.
String Block Length	uint32	The number of bytes included in the User Agent String data block, including eight bytes for the block type and header fields plus the number of bytes in the User Agent field.
User Agent	string	Information from the UserAgent header field in the session.
String Block Type	uint32	Initiates a String data block containing the HTTP Referrer. This value is always 0.
String Block Length	uint32	The number of bytes included in the HTTP Referrer String data block, including eight bytes for the block type and header fields plus the number of bytes in the HTTP Referrer field.
HTTP Referrer	string	The site from which a page originated. This is found int he Referred header information in HTTP traffic.
SSL Certificate Fingerprint	uint8[20]	SHA1 hash of the SSL Server certificate.
SSL Policy ID	uint8[16]	ID number of the SSL policy that handled the connection.
SSL Rule ID	uint32	ID number of the SSL rule or default action that handled the connection.

Table B-39	Connection Statistics Data Block 5.4+ Fields (continued)
14010 0 00	

Field	Data Type	Description
SSL Cipher Suite	uint16	Encryption suite used by the SSL connection. The value is stored in decimal format. See www.iana.org/assignments/tls-parameters/tls-parameters. xhtml for the cipher suite designated by the value.
SSL Version	uint8	The SSL or TLS protocol version used to encrypt the connection.
SSL Server	uint32	The status of the SSL certificate. Possible values include:
Certificate Status		• 0 — Not checked — The server certificate status was not evaluated.
		• 1 — Unknown — The server certificate status could not be determined.
		• 2 — Valid — The server certificate is valid.
		• 4 — Self-signed — The server certificate is self-signed.
		• 16 — Invalid Issuer — The server certificate has an invalid issuer.
		• 32 — Invalid Signature — The server certificate has an invalid signature.
		• 64 — Expired — The server certificate is expired.
		• 128 — Not valid yet — The server certificate is not yet valid
		• 256 — Revoked — The server certificate has been revoked.
SSL Actual Action	uint16	The action performed on the connection based on the SSL Rule. This may differ from the expected action, as the action as specified in the rule may be impossible. Possible values include:
		• 0 — 'Unknown'
		• 1 — 'Do Not Decrypt'
		• 2 — 'Block'
		• 3 — 'Block With Reset'
		• 4 — 'Decrypt (Known Key)'
		• 5 — 'Decrypt (Replace Key)'
		• 6 — 'Decrypt (Resign)'
SSL Expected Action	uint16	The action which should be performed on the connection based on the SSL Rule. Possible values include:
		• 0 — 'Unknown'
		• 1 — 'Do Not Decrypt'
		• 2 — 'Block'
		• 3 — 'Block With Reset'
		• 4 — 'Decrypt (Known Key)'
		• 5 — 'Decrypt (Replace Key)'
		• 6 — 'Decrypt (Resign)'

 Table B-39
 Connection Statistics Data Block 5.4+ Fields (continued)

Field	Data Type	Description
SSL Flow Status	uint16	Status of the SSL Flow. These values describe the reason
		behind the action taken or the error message seen. Possible
		values include:
		• 0 — 'Unknown'
		• 1 — 'No Match'
		• 2 — 'Success'
		• 3 — 'Uncached Session'
		• 4 — 'Unknown Cipher Suite'
		• 5 — 'Unsupported Cipher Suite'
		• 6 — 'Unsupported SSL Version'
		• 7 — 'SSL Compression Used'
		• 8 — 'Session Undecryptable in Passive Mode'
		• 9 — 'Handshake Error'
		• 10 — 'Decryption Error'
		• 11 — 'Pending Server Name Category Lookup'
		• 12 — 'Pending Common Name Category Lookup'
		• 13 — 'Internal Error'
		• 14 — 'Network Parameters Unavailable'
		• 15 — 'Invalid Server Certificate Handle'
		• 16 — 'Server Certificate Fingerprint Unavailable'
		• 17 — 'Cannot Cache Subject DN'
		• 18 — 'Cannot Cache Issuer DN'
		• 19 — 'Unknown SSL Version'
		• 20 — 'External Certificate List Unavailable'
		• 21 — 'External Certificate Fingerprint Unavailable'
		• 22 — 'Internal Certificate List Invalid'
		• 23 — 'Internal Certificate List Unavailable'
		• 24 — 'Internal Certificate Unavailable'
		• 25 — 'Internal Certificate Fingerprint Unavailable'
		• 26 — 'Server Certificate Validation Unavailable'
		• 27 — 'Server Certificate Validation Failure'
		• 28 — 'Invalid Action'
SSL Flow Error	uint32	Detailed SSL error code. These values may be needed for suppo purposes.

 Table B-39
 Connection Statistics Data Block 5.4+ Fields (continued)

Field	Data Type	Description
SSL Flow Messages	uint32	The messages exchanged between client and server during the SSL handshake. See http://tools.ietf.org/html/rfc5246 for more information.
		• 0x0000001 — NSE_MTHELLO_REQUEST
		• 0x0000002 — NSE_MTCLIENT_ALERT
		• 0x00000004 — NSE_MTSERVER_ALERT
		ox0000008 — NSE_MTCLIENT_HELLO
		• 0x00000010 — NSE_MTSERVER_HELLO
		• 0x0000020 — NSE_MTSERVER_CERTIFICATE
		• 0x00000040 — NSE_MTSERVER_KEY_EXCHANGE
		0x0000080 — NSE_MTCERTIFICATE_REQUEST
		• 0x00000100 — NSE_MTSERVER_HELLO_DONE
		• 0x00000200 — NSE_MTCLIENT_CERTIFICATE
		• 0x00000400 — NSE_MTCLIENT_KEY_EXCHANGE
		• 0x00000800 — NSE_MTCERTIFICATE_VERIFY
		• 0x00001000 — NSE_MTCLIENT_CHANGE_CIPHER_SPEC
		• 0x00002000 — NSE_MTCLIENT_FINISHED
		• 0x00004000 — NSE_MTSERVER_CHANGE_CIPHER_SPEC
		• 0x00008000 — NSE_MTSERVER_FINISHED
		• 0x00010000 — NSE_MTNEW_SESSION_TICKET
		• 0x00020000 — NSE_MTHANDSHAKE_OTHER
		• 0x00040000 — NSE_MTAPP_DATA_FROM_CLIENT
		• 0x00080000 — NSE_MTAPP_DATA_FROM_SERVER
SSL Flow Flags	uint64	The debugging level flags for an encrypted connection. Possible values include:
		• 0x0000001 — NSE_FLOWVALID - must be set for other fields to be valid
		 0x0000002 — NSE_FLOWINITIALIZED - internal structures ready for processing
		• 0x0000004 — NSE_FLOWINTERCEPT - SSL session has been intercepted
String Block Type	uint32	Initiates a String data block containing the SSL Server Name. This value is always 0.

 Table B-39
 Connection Statistics Data Block 5.4+ Fields (continued)

Field	Data Type	Description
String Block Length	uint32	The number of bytes included in the SSL Server Name String data block, including eight bytes for the block type and header fields plus the number of bytes in the SSL Server Name field.
SSL Server Name	string	Name provided in the server name indication in the SSL Client Hello.
SSL URL Category	uint32	Category of the flow as identified from the server name and certificate common name.
SSL Session ID	uint8[32]	Value of the session ID used during the SSL handshake when the client and server agree to do session reuse
SSL Session ID Length	uint8	Length of the SSL Session ID. While the session ID cannot exceed 32 bytes, it may be less than 32 bytes.
SSL Ticket ID	uint8[20]	Hash of the session ticket used when the client and server agree to use a session ticket.
SSL Ticket ID Length	uint8	Length of the SSL Ticket ID. While the ticket ID cannot exceed 20 bytes, it may be less than 20 bytes.
Network Analysis Policy revision	uint8[16]	Revision of the Network Analysis Policy associated with the connection event.

Table B-39 Connection Statistics Data Block 5.4+ Fields (continued)

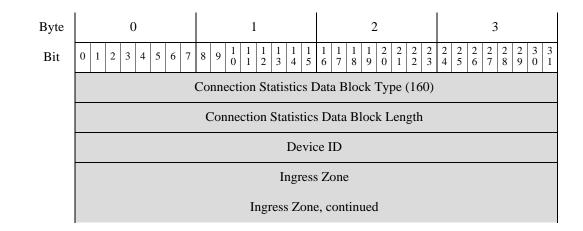
Connection Statistics Data Block 6.0.x

7

The connection statistics data block is used in connection data messages. Several new fields have been added to the Connection Statistics Data Block for 6.0. Fields have been added to support ISE Integration and Multiple Network Maps. The connection statistics data block for version 6.0.x has a block type of 160 in the series 1 group of blocks. It supersedes block type 157, Connection Statistics Data Block 5.4.1, page B-198. New fields have been added to support DNS lookup and Security Intelligence.

You request connection event records by setting the extended event flag—bit 30 in the Request Flags field—in the request message with an event version of 13 and an event code of 71. See Request Flags, page 2-11. If you enable bit 23, an extended event header is included in the record.

The following diagram shows the format of a Connection Statistics data block for 6.0.x:



Byte	0	1	2	3				
Bit	0 1 2 3 4 5 6 7 8 9 1 1 1 1 1 1 1 1 1 1 1 1 1 1 1 2 3 4 5 6 7 8 9 0 1 1 2 3 4 5 6 7 8 9 0 1 1 2 3 4 5 6 7 8 9 0 1 2 2 2 2 2 2 2 2 2 2 2 2 2 2 2 2 2 2							
	Ingress Zone, continued							
	Ingress Zone, continued							
	Egress Zone							
	Egress Zone, continued							
	Egress Zone, continued							
	Egress Zone, continued							
	Ingress Interface							
		Ingress Interfa	ace, continued					
		Ingress Interfa	ace, continued					
		Ingress Interfa	ace, continued					
	Egress Interface							
	Egress Interface, continued							
	Egress Interface, continued							
	Egress Interface, continued							
	Initiator IP Address							
	Initiator IP Address, continued							
	Initiator IP Address, continued							
		Initiator IP Add	ress, continued					
		Responder	IP Address					
		Responder IP Ad	dress, continued					
	Responder IP Address, continued							
	Responder IP Address, continued							
	Policy Revision							
	Policy Revision, continued							
	Policy Revision, continued							
	Policy Revision, continued							

									I					
Byte	0		1	1 1	2	-	2 2	2	2 2	2	3	2	2	3 3
Bit	0 1 2 3 4 5 6 7	8 9 0 1 2 3 4	5		1 1 8 9	2 0	$\begin{array}{c c} 2 & 2 \\ 1 & 2 \end{array}$	2 3	$\begin{array}{c c} 2 & 2 \\ 4 & 5 \end{array}$	2 6	27	2 8	2 9	$ \begin{array}{c c} 3 & 3 \\ 0 & 1 \end{array} $
	Rule ID													
		Rule Action			Rule Reason									
		Rule Reason, cont.							or Po					
		Responder Port						<u>P</u>]	Flags					
	Protocol				Flow	/ So	ource							
	NetFlow Source, continued													
	NetFlow Source, continued													
		NetFlow Se	our	ce, cor	tinu	ed								
,				Connection Counter										
	Cx Counter, cont.	First Packet Timestamp												
	First Pkt Time, cont.	Last Packet Timestamp												
	Last Pkt Time, cont.	Initiator Transmitted Packets												
	Initiator Transmitted Packets, continued													
	Initiator Tx Pkt, cont.	Responder Transmitted Packets												
		Responder Transmitted Packets, continued												
	Res. Tx Pkts, cont. Initiator Transmitted Bytes													
	Initiator Transmitted Bytes, continued													
	Initiator Tx Bts, cont.	Responder Transmitted Bytes												
		Responder Transmitted Bytes, continued												
	Res. Tx Bts, cont.	User ID												
	User ID, continued	Application Protocol ID												
	App Prot ID, cont.			UR	LC	ateg	gory							
	URL Category, cont.			URI	L Re	put	ation							

1

Byte	0	1	2 3				
Bit	0 1 2 3 4 5 6 7	$\begin{array}{c ccccccccccccccccccccccccccccccccccc$	$\begin{array}{cccccccccccccccccccccccccccccccccccc$				
	URL Rep, cont.	Client Application ID					
	Client App ID, cont.	Web Application ID					
	Web App ID, cont.	String. Block Type (0)					
Client URL	Str. Block Type, cont.	String Block Length					
	Str. Block Len., cont.	Client App. URL					
S		String Bloc	k Type (0)				
NetBIOS Name	String Block Length						
ž		NetBIOS Name					
sion	String Block Type (0)						
Client App Version	String Block Length						
App		Client Application Version					
	Monitor Rule 1						
	Monitor Rule 2						
	Monitor Rule 3						
	Monitor Rule 4						
		Monitor	Rule 5				
	Monitor Rule 6						
	Monitor Rule 7						
	Monitor Rule 8						
	Sec. Int. Src/Dst Sec. Int. Layer File Event Count						
	Intrusion E	vent Count	Initiator Country				
	Responde	r Country	IOC Number				
		omous System					
	Destination Autonomous System						
	SNM	IP In	SNMP Out				

Byte	0	1 2		3				
Bit	0 1 2 3 4 5 6 7	8	$\begin{array}{cccccccccccccccccccccccccccccccccccc$	$\begin{array}{cccccccccccccccccccccccccccccccccccc$				
	Source TOS	Destination TOS	Source Mask	Destination Mask				
		Security	Context					
		Security Conte	ext, continued					
	Security Context, continued							
		Security Conte	ext, continued					
Host	VLA	N ID	String Bloc	k Type (0)				
nced H	String Block Typ	be (0), continued	String Bloo	ck Length				
Referenced Host	String Block Le	ngth, continued	Referenced Host					
ent	String Block Type (0)							
User Agent	String Block Length							
Use		User A	gent					
urrer	String Block Type (0)							
HTTP Referrer		String Blo	ck Length					
HTTH	HTTP Referrer							
	SSL Certificate Fingerprint							
	SSL Certificate Fingerprint, continued							
	SSL Certificate Fingerprint, continued							
	SSL Certificate Fingerprint, continued							
	SSL Certificate Fingerprint, continued							
	SSL Policy ID							
	SSL Policy ID, continued							
	SSL Policy ID, continued							
	SSL Policy ID, continued							
	SSL Rule ID							
	SSL Cipher SuiteSSL VersionSSL Srv Cert. Stat.							

Byte	0	1	2	3				
Bit	0 1 2 3 4 5 6 7	$8 \ 9 \ 1 \ 1 \ 1 \ 1 \ 1 \ 1 \ 1 \ 1 \ 1$	$\begin{array}{cccccccccccccccccccccccccccccccccccc$					
	S	SL Srv Cert. Stat., con	t.	SSL Actual Action				
	SSL actual Action cont.	SSL Expec	SSL Flow Status					
	SSL Flow Status, cont.							
	SSL Flow Error, cont.		SSL Flow Messages					
	SSL Flow Msg, cont.							
		SSL Flow 1	Flags, cont.					
ames	SSL Flow Flags, continued	String Block Type (0)						
SSL Server Names	String Block Type (0), continued	String Block Length						
SSL S	String Block Length, continued	SSL Server Name						
	SSL URL Category							
	SSL Session ID							
		SSL Session	SSL Session ID, continued					
		SSL Session						
		SSL Session						
	SSL Session ID, continued							
	SSL Session ID, continued							
	SSL Session ID, continued							
	SSL Session ID, continued							
	SSL Session ID Length SSL Ticket ID							
		SSL Ticket I	D, continued					
		SSL Ticket ID, continued						
	SSL Ticket ID, continued							

Byte	0	1	2	3	
Bit	0 1 2 3 4 5 6 7	$\begin{array}{c ccccccccccccccccccccccccccccccccccc$	$\begin{array}{cccccccccccccccccccccccccccccccccccc$	$\begin{array}{c ccccccccccccccccccccccccccccccccccc$	
		SSL Ticket I	D, continued		
	SSL Ticket ID, cont.	SSL Ticket ID Length	Network Analysis Policy Revision		
]	Network Analysis Polic	cy Revision, continued	I	
]	Network Analysis Polic	cy Revision, continued	I	
]	Network Analysis Polic	cy Revision, continued	l	
	Network Analysis conti		Endpoint	Profile ID	
	Endpoint Profile	e ID, continued	Security	Group ID	
	Security Group	ID, continued	Locatio	on IPv6	
	Location IPv6, continued				
	Location IPv6, continued				
	Location IPv6, continued				
	Location IPv	6, continued	HTTP Response		
	HTTP Respon	se, continued	String Block Type (0)		
	String Block Typ	be (0), continued	String Block Length		
	String Block Le	ngth, continued	DNS Query		
	DNS Rec	ord Type	DNS Response Type		
	DNS TTL				
	Sinkhole UUID				
	Sinkhole UUID, continued				
	Sinkhole UUID, continued				
	Sinkhole UUID, continued				
		Security Intelligence List 1			
		Security Intell	ligence List 2		

1

The following table describes the fields of the Connection Statistics data block for 6.0.x.

Table B-40 Connection Statistics Data Block 6.0.x Fields

Field	Data Type	Description
Connection Statistics Data Block Type	uint32	Initiates a Connection Statistics data block for 6.0+. The value is always 160.
Connection Statistics Data Block Length	uint32	Number of bytes in the Connection Statistics data block, including eight bytes for the connection statistics block type and length fields, plus the number of bytes in the connection data that follows.
Device ID	uint32	The device that detected the connection event.
Ingress Zone	uint8[16]	Ingress security zone in the event that triggered the policy violation.
Egress Zone	uint8[16]	Egress security zone in the event that triggered the policy violation.
Ingress Interface	uint8[16]	Interface for the inbound traffic.
Egress Interface	uint8[16]	Interface for the outbound traffic.
Initiator IP Address	uint8[16]	IP address of the host that initiated the session described in the connection event, in IP address octets.
Responder IP Address	uint8[16]	IP address of the host that responded to the initiating host, in IP address octets.
Policy Revision	uint8[16]	Revision number of the rule associated with the triggered correlation event, if applicable.
Rule ID	uint32	Internal identifier for the rule that triggered the event, if applicable.
Rule Action	uint16	The action selected in the user interface for that rule (allow, block, and so forth).
Rule Reason	uint32	The reason the rule triggered the event.
Initiator Port	uint16	Port used by the initiating host.
Responder Port	uint16	Port used by the responding host.
TCP Flags	uint16	Indicates any TCP flags for the connection event.
Protocol	uint8	The IANA-specified protocol number.
NetFlow Source	uint8[16]	IP address of the NetFlow-enabled device that exported the data for the connection.
Instance ID	uint16	Numerical ID of the Snort instance on the managed device that generated the event.
Connection Counter	uint16	Value used to distinguish between connection events that happen during the same second.
First Packet Timestamp	uint32	UNIX timestamp of the date and time the first packet was exchanged in the session.
Last Packet Timestamp	uint32	UNIX timestamp of the date and time the last packet was exchanged in the session.

Field	Data Type	Description
Initiator Transmitted Packets	uint64	Number of packets transmitted by the initiating host.
Responder Transmitted Packets	uint64	Number of packets transmitted by the responding host.
Initiator Transmitted Bytes	uint64	Number of bytes transmitted by the initiating host.
Responder Transmitted Bytes	uint64	Number of bytes transmitted by the responding host.
User ID	uint32	Internal identification number for the user who last logged into the host that generated the traffic.
Application Protocol ID	uint32	Application ID of the application protocol.
URL Category	uint32	The internal identification number of the URL category.
URL Reputation	uint32	The internal identification number for the URL reputation.
Client Application ID	uint32	The internal identification number of the detected client application, if applicable.
Web Application ID	uint32	The internal identification number of the detected web application, if applicable.
String Block Type	uint32	Initiates a String data block for the client application URL. This value is always 0.
String Block Length	uint32	Number of bytes in the client application URL String data block, including eight bytes for the string block type and length fields, plus the number of bytes in the client application URL string.
Client Application URL	string	URL the client application accessed, if applicable (/files/index.html, for example).
String Block Type	uint32	Initiates a String data block for the host NetBIOS name. This value is always 0.
String Block Length	uint32	Number of bytes in the String data block, including eight bytes for the string block type and length fields, plus the number of bytes in the NetBIOS name string.
NetBIOS Name	string	Host NetBIOS name string.
String Block Type	uint32	Initiates a String data block for the client application version. This value is always 0.
String Block Length	uint32	Number of bytes in the String data block for the client application version, including eight bytes for the string block type and length, plus the number of bytes in the version.
Client Application Version	string	Client application version.

 Table B-40
 Connection Statistics Data Block 6.0.x Fields (continued)

Field	Data Type	Description
Monitor Rule 1 uint32		The ID of the first monitor rule associated with the connection event.
Monitor Rule 2	uint32	The ID of the second monitor rule associated with the connection event.
Monitor Rule 3	uint32	The ID of the third monitor rule associated with the connection event.
Monitor Rule 4	uint32	The ID of the fourth monitor rule associated with the connection event.
Monitor Rule 5	uint32	The ID of the fifth monitor rule associated with the connection event.
Monitor Rule 6	uint32	The ID of the sixth monitor rule associated with the connection event.
Monitor Rule 7	uint32	The ID of the seventh monitor rule associated with the connection event.
Monitor Rule 8	uint32	The ID of the eighth monitor rule associated with the connection event.
Security Intelligence Source/ Destination	uint8	Whether the source or destination IP address matched the IP block list.
Security Intelligence Layer	uint8	The IP layer that matched the IP block list.
File Event Count	uint16	Value used to distinguish between file events that happen during the same second.
Intrusion Event Count	uint16	Value used to distinguish between intrusion events that happen during the same second.
Initiator Country	uint16	Code for the country of the initiating host.
Responder Country	uint 16	Code for the country of the responding host.
IOC Number	uint16	ID Number of the compromise associated with this event.
Source Autonomous System	uint32	Autonomous system number of the source, either origin or peer.
Destination Autonomous System	uint32	Autonomous system number of the destination, either origin or peer.
SNMP Input	uint16	SNMP index of the input interface.
SNMP Output	uint16	SNMP index of the output interface.
Source TOS	uint8	Type of Service byte setting for the incoming interface.
Destination TOS	uint8	Type of Service byte setting for the outgoing interface.
Source Mask uint8		Source address prefix mask.

 Table B-40
 Connection Statistics Data Block 6.0.x Fields (continued)

Field	Data Type	Description
Destination Mask	uint8	Destination address prefix mask.
Security Context	uint8(16)	ID number for the security context (virtual firewall) that the traffic passed through. Note that the system only populates this field for ASA FirePOWER devices in multi-context mode.
VLAN ID	uint16	VLAN identification number that indicates which VLAN the host is a member of.
String Block Type	uint32	Initiates a String data block containing the Referenced Host. This value is always 0.
String Block Length	uint32	The number of bytes included in the Referenced Host String data block, including eight bytes for the block type and header fields plus the number of bytes in the Referenced Host field.
Referenced Host	string	Host name information provided in HTTP or DNS.
String Block Type	uint32	Initiates a String data block containing the User Agent. This value is always 0.
String Block Length	uint32	The number of bytes included in the User Agent String data block, including eight bytes for the block type and header fields plus the number of bytes in the User Agent field.
User Agent	string	Information from the UserAgent header field in the session.
String Block Type	uint32	Initiates a String data block containing the HTTP Referrer. This value is always 0.
String Block Length	uint32	The number of bytes included in the HTTP Referrer String data block, including eight bytes for the block type and header fields plus the number of bytes in the HTTP Referrer field.
HTTP Referrer	string	The site from which a page originated. This is found int he Referred header information in HTTP traffic.
SSL Certificate Fingerprint	uint8[20]	SHA1 hash of the SSL Server certificate.
SSL Policy ID	uint8[16]	ID number of the SSL policy that handled the connection.
SSL Rule ID	uint32	ID number of the SSL rule or default action that handled the connection.
SSL Cipher Suite	uint16	Encryption suite used by the SSL connection. The value is stored in decimal format. See www.iana.org/assignments/tls-parameters/tls-parameters. xhtml for the cipher suite designated by the value.
SSL Version	uint8	The SSL or TLS protocol version used to encrypt the connection.

 Table B-40
 Connection Statistics Data Block 6.0.x Fields (continued)

Field	Data Type	Description
SSL Server	uint32	The status of the SSL certificate. Possible values include:
Certificate Status		• 0 — Not checked — The server certificate status was not evaluated.
		• 1 — Unknown — The server certificate status could not be determined.
		• 2 — Valid — The server certificate is valid.
		• 4 — Self-signed — The server certificate is self-signed.
		• 16 — Invalid Issuer — The server certificate has an invalid issuer.
		• 32 — Invalid Signature — The server certificate has an invalid signature.
		• 64 — Expired — The server certificate is expired.
		• 128 — Not valid yet — The server certificate is not yet valid.
		• 256 — Revoked — The server certificate has been revoked.
SSL Actual Action	uint16	The action performed on the connection based on the SSL Rule. This may differ from the expected action, as the action as specified in the rule may be impossible. Possible values include:
		• 0 — 'Unknown'
		• 1 — 'Do Not Decrypt'
		• 2 — 'Block'
		• 3 — 'Block With Reset'
		• 4 — 'Decrypt (Known Key)'
		• 5 — 'Decrypt (Replace Key)'
		• 6 — 'Decrypt (Resign)'
SSL Expected Action	uint16	The action which should be performed on the connection based on the SSL Rule. Possible values include:
		• 0 — 'Unknown'
		• 1 — 'Do Not Decrypt'
		• 2 — 'Block'
		• 3 — 'Block With Reset'
		• 4 — 'Decrypt (Known Key)'
		• 5 — 'Decrypt (Replace Key)'
		• 6 — 'Decrypt (Resign)'

Field	Data Type	Description
SSL Flow Status	uint16	Status of the SSL Flow. These values describe the reason
		behind the action taken or the error message seen. Possible
		values include:
		• 0 — 'Unknown'
		• 1 — 'No Match'
		• 2 — 'Success'
		• 3 — 'Uncached Session'
		• 4 — 'Unknown Cipher Suite'
		• 5 — 'Unsupported Cipher Suite'
		• 6 — 'Unsupported SSL Version'
		• 7 — 'SSL Compression Used'
		• 8 — 'Session Undecryptable in Passive Mode'
		• 9 — 'Handshake Error'
		• 10 — 'Decryption Error'
		• 11 — 'Pending Server Name Category Lookup'
		• 12 — 'Pending Common Name Category Lookup'
		• 13 — 'Internal Error'
		• 14 — 'Network Parameters Unavailable'
		• 15 — 'Invalid Server Certificate Handle'
		• 16 — 'Server Certificate Fingerprint Unavailable'
		• 17 — 'Cannot Cache Subject DN'
		• 18 — 'Cannot Cache Issuer DN'
		• 19 — 'Unknown SSL Version'
		• 20 — 'External Certificate List Unavailable'
		• 21 — 'External Certificate Fingerprint Unavailable'
		• 22 — 'Internal Certificate List Invalid'
		• 23 — 'Internal Certificate List Unavailable'
		• 24 — 'Internal Certificate Unavailable'
		• 25 — 'Internal Certificate Fingerprint Unavailable'
		• 26 — 'Server Certificate Validation Unavailable'
		• 27 — 'Server Certificate Validation Failure'
		• 28 — 'Invalid Action'
SSL Flow Error	uint32	Detailed SSL error code. These values may be needed for support purposes.

 Table B-40
 Connection Statistics Data Block 6.0.x Fields (continued)

Field	Data Type	Description
SSL Flow Messages	uint32	The messages exchanged between client and server during the SSL handshake. See http://tools.ietf.org/html/rfc5246 for more information.
		• 0x00000001 — NSE_MTHELLO_REQUEST
		• 0x00000002 — NSE_MTCLIENT_ALERT
		• 0x00000004 — NSE_MTSERVER_ALERT
		0x0000008 — NSE_MTCLIENT_HELLO
		0x00000010 — NSE_MTSERVER_HELLO
		0x00000020 — NSE_MTSERVER_CERTIFICATE
		• 0x00000040 — NSE_MTSERVER_KEY_EXCHANGE
		0x00000080 — NSE_MTCERTIFICATE_REQUEST
		0x00000100 — NSE_MTSERVER_HELLO_DONE
		0x00000200 — NSE_MTCLIENT_CERTIFICATE
		0x00000400 — NSE_MTCLIENT_KEY_EXCHANGE
		0x00000800 — NSE_MTCERTIFICATE_VERIFY
		• 0x00001000 — NSE_MTCLIENT_CHANGE_CIPHER_SPEC
		• 0x00002000 — NSE_MTCLIENT_FINISHED
		0x00004000 — NSE_MTSERVER_CHANGE_CIPHER_SPEC
		• 0x00008000 — NSE_MTSERVER_FINISHED
		• 0x00010000 — NSE_MTNEW_SESSION_TICKET
		• 0x00020000 — NSE_MTHANDSHAKE_OTHER
		• 0x00040000 — NSE_MTAPP_DATA_FROM_CLIENT
		• 0x00080000 — NSE_MTAPP_DATA_FROM_SERVER
SSL Flow Flags	uint64	The debugging level flags for an encrypted connection. Possible values include:
		• 0x00000001 — NSE_FLOWVALID - must be set for other fields to be valid
		• 0x00000002 — NSE_FLOWINITIALIZED - internal structures ready for processing
		• 0x00000004 — NSE_FLOWINTERCEPT - SSL session has been intercepted
String Block Type	uint32	Initiates a String data block containing the SSL Server Name. This value is always 0.

 Table B-40
 Connection Statistics Data Block 6.0.x Fields (continued)

Field	Data Type	Description
String Block uint32 Length		The number of bytes included in the SSL Server Name String data block, including eight bytes for the block type and header fields plus the number of bytes in the SSL Server Name field.
SSL Server Name	string	Name provided in the server name indication in the SSL Client Hello.
SSL URL Category	uint32	Category of the flow as identified from the server name and certificate common name.
SSL Session ID	uint8[32]	Value of the session ID used during the SSL handshake when the client and server agree to do session reuse
SSL Session ID Length	uint8	Length of the SSL Session ID. While the session ID cannot exceed 32 bytes, it may be less than 32 bytes.
SSL Ticket ID	uint8[20]	Hash of the session ticket used when the client and server agree to use a session ticket.
SSL Ticket ID Length	uint8	Length of the SSL Ticket ID. While the ticket ID cannot exceed 20 bytes, it may be less than 20 bytes.
Network Analysis Policy revision	uint8[16]	Revision of the Network Analysis Policy associated with the connection event.
Endpoint Profile ID	uint32	ID number of the type of device used by the connection endpoint as identified by ISE. This is unique for each DC and resolved in metadata.
Security Group ID	uint32	ID number assigned to the user by ISE based on policy.
Location IPv6	uint8[16]	IP address of the interface communicating with ISE. Can be IPv4 or IPv6.
HTTP Response	uint32	Response code of the HTTP Request.
String Block Type	uint32	Initiates a String data block for the DNS query. This value is always 0.
		Number of bytes in the String data block, including eight bytes for the string block type and length fields, plus the number of bytes in the DNS query string.
DNS Query	string	The content of the query sent to the DNS server.
DNS Record Type	uint16	The numerical value for the type of DNS record.

Table B-40	Connection Statistics Data Block 6.0.x Fields (continued)
	Connection Otalistics Data Diotk 0.0.x Theras (continued)

Field	Data Type	Description
DNS Response	uint16	0 — NoError — No Error
Туре		1 — FormErr — Format Error
		2 — ServFail — Server Failure
		3 — NXDomain — Non-Existent Domain
		4 — NotImp — Not Implemented
		5 — Refused — Query Refused
		6 — YXDomain — Name Exists when it should not
		7 — YXRRSet — RR Set Exists when it should not
		8 — NXRRSet — RR Set that should exist does not
		9 — NotAuth — Not Authorized
		10 — NotZone — Name not contained in zone
		16 — BADSIG — TSIG Signature Failure
		17 — BADKEY — Key not recognized
		18 — BADTIME — Signature out of time window
		19 — BADMODE — Bad TKEY Mode
		20 — BADNAME — Duplicate key name
		21 — BADALG — Algorithm not supported
		22 — BADTRUNC — Bad Truncation
		3841 — NXDOMAIN — NXDOMAIN response from firewall
		3842 — SINKHOLE — Sinkhole response from firewall
DNS TTL	uint32	The time to live for the DNS response, in seconds.
Sinkhole UUID	uin8[16]	Revision UUID associated with this sinkhole object.
Security Intelligence List 1	uint32	Security Intelligence List associated with the event. This maps to a Security Intelligence list in associated metadata. There may be two Security Intelligence lists associated with the connection.
Security Intelligence List 2	uint32	Security Intelligence List associated with the event. This maps to a Security Intelligence list in associated metadata. There may be two Security Intelligence lists associated with the connection.

 Table B-40
 Connection Statistics Data Block 6.0.x Fields (continued)

Connection Statistics Data Block 6.1.x

The connection statistics data block is used in connection data messages. Several new fields have been added to the Connection Statistics Data Block for 6.1.x. Fields have been added to support ISE Integration and Multiple Network Maps. The connection statistics data block for version 6.1+ has a block type of 163 in the series 1 group of blocks. It supersedes block type 160, Connection Statistics Data Block 6.0.x, page B-211. New fields have been added to support DNS lookup and Security Intelligence. It is superseded by block type 168, Connection Statistics Data Block 6.2+, page 4-118,

You request connection event records by setting the extended event flag—bit 30 in the Request Flags field—in the request message with an event version of 13 and an event code of 71. See Request Flags, page 2-11. If you enable bit 23, an extended event header is included in the record.

For more information on the Connection Statistics Data message, see Connection Statistics Data Message, page 4-53.

The following diagram shows the format of a Connection Statistics data block for 6.1+:

Byte 0 2 3 1 2 7 1 9 2 1 2 6 2 8 $1 \\ 0$ 1 20 2 2 23 2 4 2 5 3 1 4 2 3 Bit 0 1 2 3 4 5 6 7 8 9 8 1 2 3 6 Connection Statistics Data Block Type (163) Connection Statistics Data Block Length Device ID Ingress Zone Ingress Zone, continued Ingress Zone, continued Ingress Zone, continued Egress Zone Egress Zone, continued Egress Zone, continued Egress Zone, continued Ingress Interface Ingress Interface, continued Ingress Interface, continued Ingress Interface, continued **Egress Interface** Egress Interface, continued Egress Interface, continued Egress Interface, continued Initiator IP Address Initiator IP Address, continued

Byte	0 1		2	3		
Bit	0 1 2 3 4 5 6 7	$8 \ 9 \ 1 \ 1 \ 1 \ 2 \ 3 \ 4 \ 5$	$\begin{array}{cccccccccccccccccccccccccccccccccccc$	$\begin{array}{cccccccccccccccccccccccccccccccccccc$		
	Initiator IP Address, continued					
		Initiator IP Address, continued				
		Responder	IP Address			
		Responder IP Ad	dress, continued			
		Responder IP Ad	dress, continued			
		Responder IP Ad	dress, continued			
		Original Clier	nt IP Address			
		Original Client IP A	Address, continued			
		Original Client IP A	Address, continued			
		Original Client IP A	Address, continued			
		Policy Revision				
	Policy Revision, continued					
	Policy Revision, continued					
	Policy Revision, continued					
		Rule	e ID			
		Tunnel I	Rule ID			
	Rule A	Action	Rule R	eason		
	Rule Reas	son, cont.	Initiato	or Port		
	Respond	ler Port	TCP I	Flags		
	Protocol		NetFlow Source			
		NetFlow Sour	ce, continued			
		NetFlow Source, continued				
		NetFlow Sour	ce, continued			
	NetFlow Src., cont.	Instan	ce ID	Connection Counter		
	Cx Ctr, cont.	F	First Packet Timestamp			

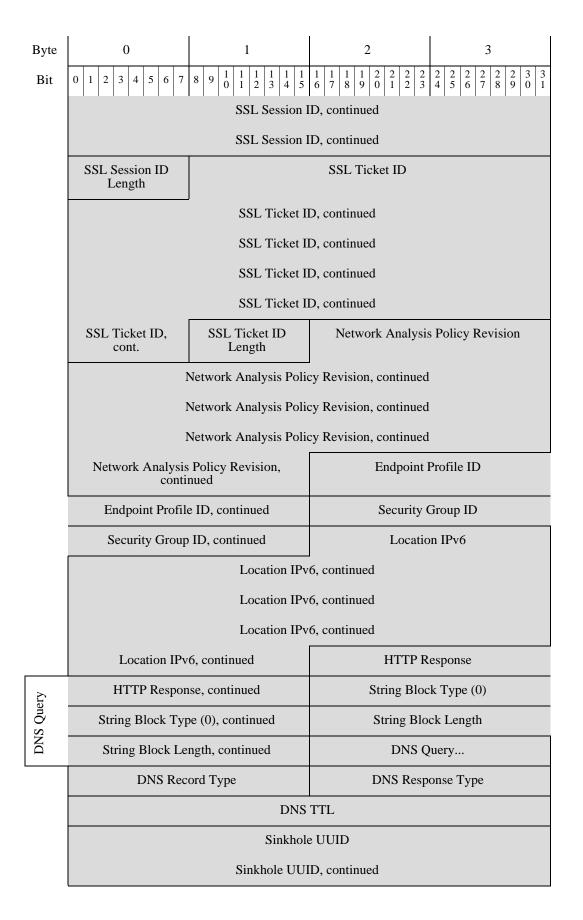
Byte	0	1 2 3
Bit	0 1 2 3 4 5 6 7	8 9 1 1 1 1 1 1 1 1 1 2 2 2 2 2 2 2 2 2 2 2 2 2 2 2 2 2 2 2 3 3 3 3 3 3 1 1 1 1 1 1 2 1 2 3
	First Pkt Time, cont.	Last Packet Timestamp
	Last Pkt Time, cont.	Initiator Transmitted Packets
		Initiator Transmitted Packets, continued
	Init. Tx Pkt, cont.	Responder Transmitted Packets
		Responder Transmitted Packets, continued
	Resp. Tx Pkt, cont.	Initiator Transmitted Bytes
		Initiator Transmitted Bytes, continued
	Init. Tx Bytes, cont.	Responder Transmitted Packets
		Responder Transmitted Bytes, continued
	Resp. Tx. Bytes, cont.	Initiator Packets Dropped
		Initiator Packets Dropped, continued.
	Init. Pkt. Drop, cont.	Responder Packets Dropped
		Responder Packets Dropped, continued.
	Resp. Pkt. Drop, cont.	Initiator Bytes Dropped
		Initiator Bytes Dropped, continued.
	Init. Byte Drop, cont.	Responder Bytes Dropped
		Responder Bytes Dropped, continued.
	Rsp. Byte Drop, cont.	QOS Applied Interface
		QOS Applied Interface, continued
		QOS Applied Interface, continued
		QOS Applied Interface, continued
	QOS Intf., cont.	QOS Rule ID

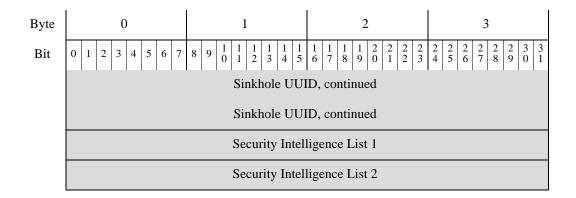
1

Byte	0	1	2 3		
Bit	$\begin{array}{c ccccccccccccccccccccccccccccccccccc$		$ \begin{array}{cccccccccccccccccccccccccccccccccccc$		
	QOS Rule ID, cont.	User ID			
	User ID, cont.	Application Protocol ID			
	App Prot. ID, cont.		URL Category		
	URL Category, cont.		URL Reputation		
	URL Rep., cont.		Client Application ID		
_	Client App ID, cont.		Web Application ID		
	Web App. ID, cont.		Str. Block Type (0)		
Client URL	Str. Block Type, cont.		String Block Length		
	Str. Block Len., cont.		Client App. URL		
S	String Block Type (0)				
NetBIOS Name	String Block Length				
Z	NetBIOS Name				
t sion	String Block Type (0)				
Client App Version		String Block Length			
Ap		Client Applica	ation Version		
		Monitor	r Rule 1		
		Monitor	r Rule 2		
		Monitor			
		Monitor			
	Monitor Rule 5				
	Monitor Rule 6				
			r Rule 7		
		Monitor			
	Sec. Int. Src/Dst Sec. Int. Layer File Event Count				

Byte	0	0 1		3	
Bit	0 1 2 3 4 5 6 7	$\begin{array}{c ccccccccccccccccccccccccccccccccccc$	$\begin{array}{cccccccccccccccccccccccccccccccccccc$	$\begin{array}{c ccccccccccccccccccccccccccccccccccc$	
	Intrusion E	vent Count	Initiator	Country	
	Responder	r Country	Original Cli	ent Country	
	IOC N	umber	Source Autono	omous System	
	Source Autonomous	System, continued	Destination Auto	onomous System	
	Destination Auto	nomous System	SNM	IP In	
	SNMI	P Out	Source TOS	Destination TOS	
	Source Mask	Destination Mask	Security	Context	
		Security	Context		
		Security Conte	ext, continued		
	Security Context, continued				
	Security Context, continued VLAN ID				
Host		String Bloc	k Type (0)		
nced	String Block Length				
Referenced Host	Referenced Host				
ent	String Block Type (0)				
User Agent		String Blo	ck Length		
Use		User A	gent		
errer		String Bloc	k Type (0)		
HTTP Referrer		String Blo	ck Length		
ITTH		HTTP Re	eferrer		
		SSL Certificat	te Fingerprint		
		SSL Certificate Fin	gerprint, continued		
	SSL Certificate Fingerprint, continued				
		SSL Certificate Fin	gerprint, continued		
		SSL Certificate Fin	gerprint, continued		

Byte	0	1	2	3		
Bit	0 1 2 3 4 5 6 7	$\begin{array}{c ccccccccccccccccccccccccccccccccccc$	$\begin{array}{cccccccccccccccccccccccccccccccccccc$	$\begin{array}{cccccccccccccccccccccccccccccccccccc$		
	SSL Policy ID					
		SSL Policy I	D, continued			
		SSL Policy I	D, continued			
		SSL Policy I	D, continued			
		SSL R	ule ID			
	SSL Cipl	her Suite	SSL Version	SSL Srv Cert. Stat.		
	S	SL Srv Cert. Stat., con	t.	SSL Actual Action		
	SSL Actual Action, cont.	SSL Expec	eted Action	SSL Flow Status		
	SSL Flow Status, cont.		SSL Flow Error			
	SSL Flow Error, continued		SSL Flow Messages			
	SSL Flow Messages, continued		SSL Flow Flags			
		SSL Flow Fla	gs, continued			
ames	SSL Flow Flags, continued		String Block Type (0)			
Server Names	String Block Type (0), continued	ing Block Type String Block Length 0), continued				
S TSS	String Block Length, continued		SSL Server Name			
		SSL URL	Category			
		SSL Ses	ssion ID			
		SSL Session I	ID, continued			
	SSL Session ID, continued					
	SSL Session ID, continued					
		SSL Session I	ID, continued			
		SSL Session I	ID, continued			





The following table describes the fields of the Connection Statistics data block for 6.1.x.

 Table B-41
 Connection Statistics Data Block 6.1+ Fields

Field	Data Type	Description	
Connection Statistics Data Block Type	uint32	Initiates a Connection Statistics data block for 6.1.x. The value is always 163.	
Connection Statistics Data Block Length	uint32	Number of bytes in the Connection Statistics data block, including eight bytes for the connection statistics block type and length fields, plus the number of bytes in the connection data that follows.	
Device ID	uint32	The device that detected the connection event.	
Ingress Zone	uint8[16]	Ingress security zone in the event that triggered the policy violation.	
Egress Zone	uint8[16]	Egress security zone in the event that triggered the policy violation.	
Ingress Interface	uint8[16]	Interface for the inbound traffic.	
Egress Interface	uint8[16]	Interface for the outbound traffic.	
Initiator IP Address	uint8[16]	IP address of the host that initiated the session described in the connection event, in IP address octets.	
Responder IP Address	uint8[16]	IP address of the host that responded to the initiating host, in IP address octets.	
Original Client IP Address	uint8[16]	IP address of the host behind the proxy that originated the request, in IP address octets.	
Policy Revision	uint8[16]	Revision number of the rule associated with the triggered correlation event, if applicable.	
Rule ID uint32		Internal identifier for the rule that triggered the event, if applicable.	
Tunnel Rule ID	uint32	Internal identifier for the tunnel rule that triggered the event, if applicable.	
Rule Action	uint16	The action selected in the user interface for that rule (allow, block, and so forth).	

Field	Data Type	Description	
Rule Reason	uint32	The reason the rule triggered the event.	
Initiator Port	uint16	Port used by the initiating host.	
Responder Port	uint16	Port used by the responding host.	
TCP Flags	uint16	Indicates any TCP flags for the connection event.	
Protocol	uint8	The IANA-specified protocol number.	
NetFlow Source	uint8[16]	IP address of the NetFlow-enabled device that exported the data for the connection.	
Instance ID	uint16	Numerical ID of the Snort instance on the managed device that generated the event.	
Connection Counter	uint16	Value used to distinguish between connection events that happen during the same second.	
First Packet Timestamp	uint32	UNIX timestamp of the date and time the first packet was exchanged in the session.	
Last Packet Timestamp	uint32	UNIX timestamp of the date and time the last packet was exchanged in the session.	
Initiator Transmitted Packets	uint64	Number of packets transmitted by the initiating host.	
Responder Transmitted Packets	uint64	Number of packets transmitted by the responding host.	
Initiator Transmitted Bytes	uint64	Number of bytes transmitted by the initiating host.	
Responder Transmitted Bytes	uint64	Number of bytes transmitted by the responding host.	
Initiator Packets Dropped	uint64	Number of packets dropped from the session initiator due to rate limiting.	
Responder Packets Dropped	uint64	Number of packets dropped from the session responder due to rate limiting.	
Initiator Bytes Dropped	uint64	Number of bytes dropped from the session initiator due to rate limiting.	
Responder Bytes Dropped	uint64	Number of bytes dropped from the session responders due to rate limiting.	
QOS Applied Interfaceuint8[16]For rate-limited connections, the name of the interface on rate limiting is applied.		For rate-limited connections, the name of the interface on which rate limiting is applied.	
QOS Rule ID	uint32	Internal ID number of the Quality of Service rule applied to the connection, if applicable.	
User ID	uint32	Internal identification number for the user who last logged into the host that generated the traffic.	
Application Protocol ID	uint32	Application ID of the application protocol.	

 Table B-41
 Connection Statistics Data Block 6.1+ Fields (continued)

Field	Data Type	Description	
URL Category	uint32	The internal identification number of the URL category.	
URL Reputation	uint32	The internal identification number for the URL reputation.	
Client Application ID	uint32	The internal identification number of the detected client application, if applicable.	
Web Application ID	uint32	The internal identification number of the detected web application, if applicable.	
String Block Type	uint32	Initiates a String data block for the client application URL. This value is always 0.	
String Block Length	uint32	Number of bytes in the client application URL String data block, including eight bytes for the string block type and length fields, plus the number of bytes in the client application URL string.	
Client Application URL	string	URL the client application accessed, if applicable (/files/index.html, for example).	
String Block Type	uint32	Initiates a String data block for the host NetBIOS name. This value is always 0.	
String Block Length	uint32	Number of bytes in the String data block, including eight bytes for the string block type and length fields, plus the number of bytes in the NetBIOS name string.	
NetBIOS Name	string	Host NetBIOS name string.	
String Block Type	uint32	Initiates a String data block for the client application version. This value is always 0.	
String Block Length	uint32	Number of bytes in the String data block for the client application version, including eight bytes for the string block type and length, plus the number of bytes in the version.	
Client Application Version	string	Client application version.	
Monitor Rule 1	uint32	The ID of the first monitor rule associated with the connection event.	
Monitor Rule 2	uint32	The ID of the second monitor rule associated with the connection event.	
Monitor Rule 3	uint32	The ID of the third monitor rule associated with the connection event.	
Monitor Rule 4	uint32	The ID of the fourth monitor rule associated with the connection event.	
Monitor Rule 5	uint32	The ID of the fifth monitor rule associated with the connection event.	
Monitor Rule 6	uint32	The ID of the sixth monitor rule associated with the connection event.	
Monitor Rule 7 uint32		The ID of the seventh monitor rule associated with the connection event.	

 Table B-41
 Connection Statistics Data Block 6.1+ Fields (continued)

Γ

Field	Data Type	Description	
Monitor Rule 8	uint32	The ID of the eighth monitor rule associated with the connection event.	
Security Intelligence Source/ Destination	uint8	Whether the source or destination IP address matched the IP block list.	
Security Intelligence Layer	uint8	The IP layer that matched the IP block list.	
File Event Count	uint16	Value used to distinguish between file events that happen during the same second.	
Intrusion Event Count	uint16	Value used to distinguish between intrusion events that happen during the same second.	
Initiator Country	uint16	Code for the country of the initiating host.	
Responder Country	uint 16	Code for the country of the responding host.	
Original Client Country	uint 16	Code for the country of the host behind the proxy which originated the request.	
IOC Number	uint16	ID Number of the compromise associated with this event.	
Source Autonomous System	uint32	Autonomous system number of the source, either origin or peer.	
Destination Autonomous System	uint32	Autonomous system number of the destination, either origin or peer.	
SNMP Input	uint16	SNMP index of the input interface.	
SNMP Output	uint16	SNMP index of the output interface.	
Source TOS	uint8	Type of Service byte setting for the incoming interface.	
Destination TOS	uint8	Type of Service byte setting for the outgoing interface.	
Source Mask	uint8	Source address prefix mask.	
Destination Mask	uint8	Destination address prefix mask.	
Security Context	uint8(16)	ID number for the security context (virtual firewall) that the traffic passed through. Note that the system only populates this field for ASA FirePOWER devices in multi-context mode.	
VLAN ID	uint16	VLAN identification number that indicates which VLAN the host is a member of.	
String Block Type	uint32	Initiates a String data block containing the Referenced Host. This value is always 0.	
String Block Length	uint32	The number of bytes included in the Referenced Host String data block, including eight bytes for the block type and header fields plus the number of bytes in the Referenced Host field.	
Referenced Host	string	Host name information provided in HTTP or DNS.	

 Table B-41
 Connection Statistics Data Block 6.1+ Fields (continued)

Field	Data Type	Description	
String Block Type	uint32	Initiates a String data block containing the User Agent. This value is always 0.	
String Block Length	uint32	The number of bytes included in the User Agent String data block, including eight bytes for the block type and header fields plus the number of bytes in the User Agent field.	
User Agent	string	Information from the UserAgent header field in the session.	
String Block Type	uint32	Initiates a String data block containing the HTTP Referrer. This value is always 0.	
String Block Length	uint32	The number of bytes included in the HTTP Referrer String data block, including eight bytes for the block type and header fields plus the number of bytes in the HTTP Referrer field.	
HTTP Referrer	string	The site from which a page originated. This is found int he Referred header information in HTTP traffic.	
SSL Certificate Fingerprint	uint8[20]	SHA1 hash of the SSL Server certificate.	
SSL Policy ID	uint8[16]	ID number of the SSL policy that handled the connection.	
SSL Rule ID	uint32	ID number of the SSL rule or default action that handled the connection.	
SSL Cipher Suite	uint16	Encryption suite used by the SSL connection. The value is stored in decimal format. See www.iana.org/assignments/tls-parameters/tls-parameters. xhtml for the cipher suite designated by the value.	
SSL Version	uint8	The SSL or TLS protocol version used to encrypt the connection.	
SSL Server	uint32	The status of the SSL certificate. Possible values include:	
Certificate Status		• 0 — Not checked — The server certificate status was not evaluated.	
		• 1 — Unknown — The server certificate status could not be determined.	
		• 2 — Valid — The server certificate is valid.	
		• 4 — Self-signed — The server certificate is self-signed.	
		• 16 — Invalid Issuer — The server certificate has an invalid issuer.	
		• 32 — Invalid Signature — The server certificate has an invalid signature.	
		• 64 — Expired — The server certificate is expired.	
		• 128 — Not valid yet — The server certificate is not yet valid.	
		• 256 — Revoked — The server certificate has been revoked.	

 Table B-41
 Connection Statistics Data Block 6.1+ Fields (continued)

Field	Data Type	Description
SSL Actual Action	uint16	The action performed on the connection based on the SSL Rule. This may differ from the expected action, as the action as specified in the rule may be impossible. Possible values include:
		• 0 — 'Unknown'
		• 1 — 'Do Not Decrypt'
		• 2 — 'Block'
		• 3 — 'Block With Reset'
		• 4 — 'Decrypt (Known Key)'
		• 5 — 'Decrypt (Replace Key)'
		• 6 — 'Decrypt (Resign)'
SSL Expected Action	uint16	The action which should be performed on the connection based on the SSL Rule. Possible values include:
		• 0 — 'Unknown'
		• 1 — 'Do Not Decrypt'
		• 2 — 'Block'
		• 3 — 'Block With Reset'
		• 4 — 'Decrypt (Known Key)'
		• 5 — 'Decrypt (Replace Key)'
		• 6 — 'Decrypt (Resign)'

Table B-41 Connection Statistics Data Block 6.1+ Fields (continued)

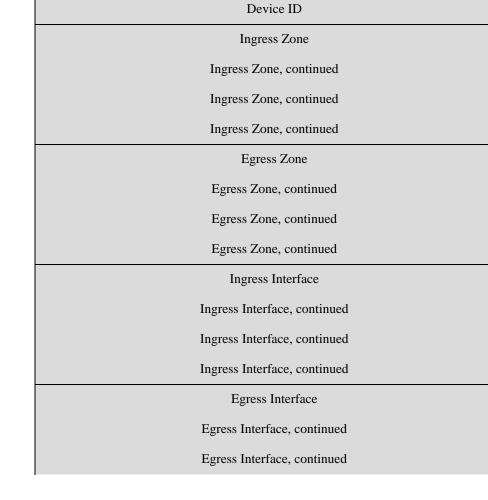
Field	Data Type	Description
SSL Flow Status	uint16	Status of the SSL Flow. These values describe the reason
		behind the action taken or the error message seen. Possible
		values include:
		• 0 — 'Unknown'
		• 1 — 'No Match'
		• 2 — 'Success'
		• 3 — 'Uncached Session'
		• 4 — 'Unknown Cipher Suite'
		• 5 — 'Unsupported Cipher Suite'
		• 6 — 'Unsupported SSL Version'
		• 7 — 'SSL Compression Used'
		• 8 — 'Session Undecryptable in Passive Mode'
		• 9 — 'Handshake Error'
		• 10 — 'Decryption Error'
		• 11 — 'Pending Server Name Category Lookup'
		• 12 — 'Pending Common Name Category Lookup'
		• 13 — 'Internal Error'
		• 14 — 'Network Parameters Unavailable'
		• 15 — 'Invalid Server Certificate Handle'
		• 16 — 'Server Certificate Fingerprint Unavailable'
		• 17 — 'Cannot Cache Subject DN'
		• 18 — 'Cannot Cache Issuer DN'
		• 19 — 'Unknown SSL Version'
		• 20 — 'External Certificate List Unavailable'
		• 21 — 'External Certificate Fingerprint Unavailable'
		• 22 — 'Internal Certificate List Invalid'
		• 23 — 'Internal Certificate List Unavailable'
		• 24 — 'Internal Certificate Unavailable'
		• 25 — 'Internal Certificate Fingerprint Unavailable'
		• 26 — 'Server Certificate Validation Unavailable'
		• 27 — 'Server Certificate Validation Failure'
		• 28 — 'Invalid Action'
SSL Flow Error	uint32	Detailed SSL error code. These values may be needed for suppor purposes.

 Table B-41
 Connection Statistics Data Block 6.1+ Fields (continued)

Field	Data Type	Description
SSL Flow Messages	uint32	The messages exchanged between client and server during the SSL handshake. See http://tools.ietf.org/html/rfc5246 for more information.
		0x00000001 — NSE_MTHELLO_REQUEST
		• 0x00000002 — NSE_MTCLIENT_ALERT
		• 0x00000004 — NSE_MTSERVER_ALERT
		0x0000008 — NSE_MTCLIENT_HELLO
		• 0x00000010 — NSE_MTSERVER_HELLO
		0x00000020 — NSE_MTSERVER_CERTIFICATE
		• 0x00000040 — NSE_MTSERVER_KEY_EXCHANGE
		0x00000080 — NSE_MTCERTIFICATE_REQUEST
		0x00000100 — NSE_MTSERVER_HELLO_DONE
		0x00000200 — NSE_MTCLIENT_CERTIFICATE
		• 0x00000400 — NSE_MTCLIENT_KEY_EXCHANGE
		ox00000800 — NSE_MTCERTIFICATE_VERIFY
		• 0x00001000 — NSE_MTCLIENT_CHANGE_CIPHER_SPEC
		• 0x00002000 — NSE_MTCLIENT_FINISHED
		• 0x00004000 — NSE_MTSERVER_CHANGE_CIPHER_SPEC
		• 0x00008000 — NSE_MTSERVER_FINISHED
		• 0x00010000 — NSE_MTNEW_SESSION_TICKET
		• 0x00020000 — NSE_MT_HANDSHAKE_OTHER
		• 0x00040000 — NSE_MTAPP_DATA_FROM_CLIENT
		• 0x00080000 — NSE_MTAPP_DATA_FROM_SERVER
SSL Flow Flags	uint64	The debugging level flags for an encrypted connection. Possible values include:
		 0x0000001 — NSE_FLOWVALID - must be set for othe fields to be valid
		 0x00000002 — NSE_FLOWINITIALIZED - internal structures ready for processing
		• 0x00000004 — NSE_FLOWINTERCEPT - SSL session has been intercepted
String Block Type	uint32	Initiates a String data block containing the SSL Server Name. Thi value is always 0.

 Table B-41
 Connection Statistics Data Block 6.1+ Fields (continued)

Field	Data Type	Description
String Block Length	uint32	The number of bytes included in the SSL Server Name String data block, including eight bytes for the block type and header fields plus the number of bytes in the SSL Server Name field.
SSL Server Name	string	Name provided in the server name indication in the SSL Client Hello.
SSL URL Category	uint32	Category of the flow as identified from the server name and certificate common name.
SSL Session ID	uint8[32]	Value of the session ID used during the SSL handshake when the client and server agree to do session reuse
SSL Session ID Length	uint8	Length of the SSL Session ID. While the session ID cannot exceed 32 bytes, it may be less than 32 bytes.
SSL Ticket ID	uint8[20]	Hash of the session ticket used when the client and server agree to use a session ticket.
SSL Ticket ID Length	uint8	Length of the SSL Ticket ID. While the ticket ID cannot exceed 20 bytes, it may be less than 20 bytes.
Network Analysis Policy revision	uint8[16]	Revision of the Network Analysis Policy associated with the connection event.
Endpoint Profile ID	uint32	ID number of the type of device used by the connection endpoint as identified by ISE. This is unique for each DC and resolved in metadata.
Security Group ID	uint32	ID number assigned to the user by ISE based on policy.
Location IPv6	uint8[16]	IP address of the interface communicating with ISE. Can be IPv4 or IPv6.
HTTP Response	uint32	Response code of the HTTP Request.
String Block Type	uint32	Initiates a String data block for the DNS query. This value is always 0.
String Block Length	uint32	Number of bytes in the String data block, including eight bytes for the string block type and length fields, plus the number of bytes in the DNS query string.
DNS Query	string	The content of the query sent to the DNS server.
DNS Record Type	uint16	The numerical value for the type of DNS record.
DNS Response Type	uint16	The numerical value for the type of DNS response.
DNS TTL	uint32	The time to live for the DNS response, in seconds.
Sinkhole UUID	uin8[16]	Revision UUID associated with this sinkhole object.
Security Intelligence List 1	uint32	Security Intelligence List associated with the event. This maps to a Security Intelligence list in associated metadata. There may be two Security Intelligence lists associated with the connection.
Security Intelligence List 2	uint32	Security Intelligence List associated with the event. This maps to a Security Intelligence list in associated metadata. There may be two Security Intelligence lists associated with the connection.



Byte

Bit

The connection statistics data block is used in connection data messages. A third Security Intelligence field has been added to Connection Statistics Data Block for 6.2-6.7.x. The connection statistics data block for version 6.2-6.7.x has a block type of 168 in the series 1 group of blocks. It supersedes block type 163, Connection Statistics Data Block 6.1.x, page B-226. It is superseded by block type 173.

You request connection event records by setting the extended event flag—bit 30 in the Request Flags field—in the request message with an event version of 15 and an event code of 71. See Request Flags, page 2-11. If you enable bit 23, an extended event header is included in the record.

> 7

Connection Statistics Data Block Type (168)

Connection Statistics Data Block Length

9

0

1 2 3 4 5 6 7 8

For more information on the Connection Statistics Data message, see Connection Statistics Data Message, page 4-53.

The following diagram shows the format of a Connection Statistics data block for 6.2-6.7.x:

5

1 2

 $1\\0$

 1

0

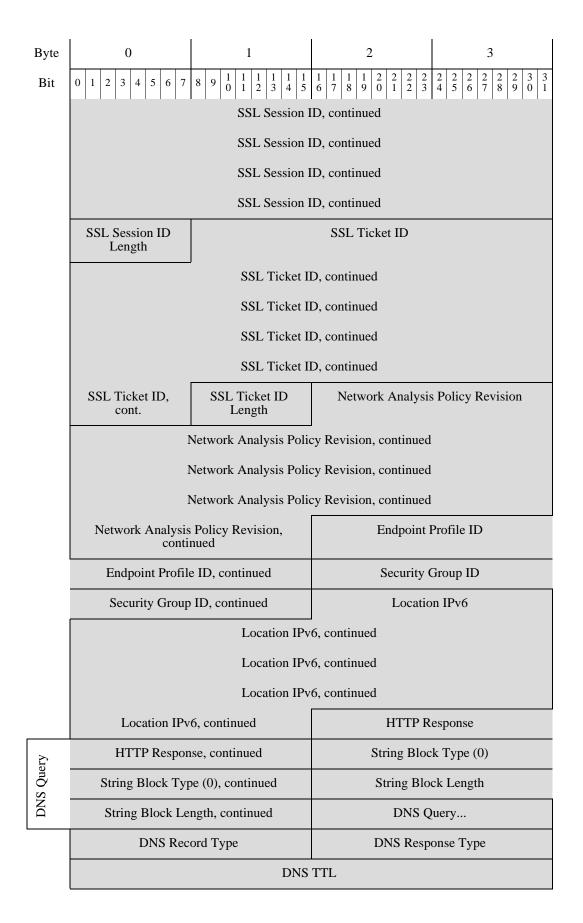
Byte	0	1	2 3									
Bit	0 1 2 3 4 5 6 7	$\begin{array}{c ccccccccccccccccccccccccccccccccccc$	$\begin{array}{c ccccccccccccccccccccccccccccccccccc$	$\begin{array}{c ccccccccccccccccccccccccccccccccccc$								
	Egress Interface, continued											
		Initiator I										
		Initiator IP Add	lress, continued									
		Initiator IP Add	lress, continued									
		Initiator IP Add	lress, continued									
		Responder	IP Address									
		Responder IP Ac	ldress, continued									
		Responder IP Ac	ldress, continued									
	Responder IP Address, continued											
	Original Client IP Address											
	Original Client IP Address, continued											
		Original Client IP	Address, continued									
		Original Client IP	Address, continued									
		Policy F	Revision									
		Policy Revisi	on, continued									
		Policy Revisi	on, continued									
		Policy Revisi	on, continued									
		Rule	e ID									
		Tunnel	Rule ID									
	Rule A	ction	Rule F									
	Rule Reas		Initiate									
	Respond	ler Port	ТСР	Flags								
	Protocol		NetFlow Source									
		NetFlow Sour										
		NetFlow Sour										
	NetFlow Source, continued											

Byte	0		1 2												3						
Bit	0 1 2 3 4 5 6 7			9 $\begin{bmatrix} 1\\ 0 \end{bmatrix}$	1 1	$\begin{array}{ccc} 1 & 1 \\ 2 & 3 \end{array}$	1 4		1 1 5 7	1 1 8 9	2 0	2 1	2 2	2 3	$\begin{array}{c} 2 \\ 4 \end{array}$	2 6	$\begin{bmatrix} 2\\7\\8 \end{bmatrix}$	2 2 3 9	3 0	3 1	
	NetFlow Src., cont.			e., Instance ID									Connection Counter								
	Cx Ctr, cont.							Fi	rst P	acke	t Ti	me	estai	mp							
	First Pkt Time, cont.			Last Packet Timestamp																	
	Last Pkt Time, cont.						Ι	nitia	tor '	Frans	smit	tec	d Pa	ıck	ets						
			In	itiat	or 7	Frans	mit	ted	Pack	ets, o	cont	tin	ued								
	Init. Tx Pkt, cont.						Re	espo	nder	Tra	nsm	itte	ed F	Pac	kets						
			Res	spon	der	Trar	ısm	ittec	l Pac	kets,	coi	ntii	nue	d							
	Resp. Tx Pkt, cont.							Initi	ator	Trar	ism	itte	ed B	y to	es						
			Ι	nitia	tor	Tran	ismi	itted	Byt	es, c	onti	nu	ed								
	Init. Tx Bytes, cont.						Re	espo	nder	· Trai	nsm	itte	ed F	Pac	kets						
		_	Re	espo	nde	er Tra	nsn	nitte	d By	vtes,	con	tin	ued								
	Resp. Tx. Bytes, cont.							Init	iato	r Pac	kets	s D	Drop	pe	d						
]	Initia	ator	Pacl	kets	Dro	oppe	d, co	ntin	ue	ed.								
	Init. Pkt. Drop, cont.]	Resp	ond	er Pa	icke	ts	Dro	pp	ed						
			R	espo	onde	er Pa	cket	ts D	ropp	ed, c	onti	inu	ied.								
	Resp. Pkt. Drop, cont.							In	itiato	or By	rtes	Dr	ropp	bed	l						
				Init	iato	or By	tes]	Droj	pped	, con	tinu	ied	1.								
	Init. Byte Drop, cont.							Res	pon	der B	yte	s E	Drop	ope	ed						
			F	Resp	onc	ler B	ytes	5 Dro	oppe	d, co	ontir	iue	ed.								
	Rsp. Byte Drop, cont.							Q	OS 4	Appli	ied]	Int	erfa	ice							
				QC	OS A	Appli	ed l	Inter	face	, con	tinu	ied	1								
				QC	OS A	Appli	ed]	Inter	face	, con	tinu	ied	1								

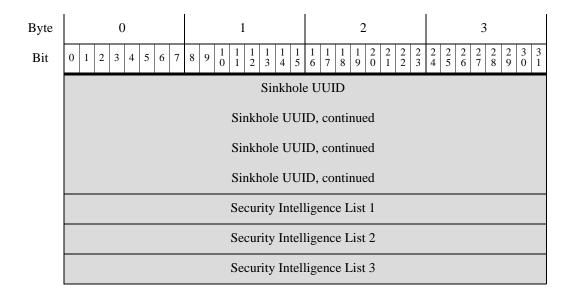
Byte	0	1 2 3								
Bit	0 1 2 3 4 5 6 7	8 9 1 1 1 1 1 1 1 1 1 1 2 3 3 3 3 3 3 1								
		QOS Applied Interface, continued								
	QOS Intf., cont.	QOS Rule ID								
	QOS Rule ID, cont.	User ID								
	User ID, cont.	Application Protocol ID								
	App Prot. ID, cont.	URL Category								
	URL Category, cont.	URL Reputation								
	URL Rep., cont.	Client Application ID								
	Client App ID, cont.	Web Application ID								
	Web App. ID, cont.	Str. Block Type (0)								
Client URL	Str. Block Type, cont.	String Block Length								
	Str. Block Len., cont.	Client App. URL								
S		String Block Type (0)								
NetBIOS Name		String Block Length								
ž		NetBIOS Name								
ion		String Block Type (0)								
Client App Version		String Block Length								
App		Client Application Version								
		Monitor Rule 1								
		Monitor Rule 2								
		Monitor Rule 3								
		Monitor Rule 4								
		Monitor Rule 5								
		Monitor Rule 6								
		Monitor Rule 7								

Byte	0			1							2								3	;		
Bit	$\begin{array}{c ccccccccccccccccccccccccccccccccccc$							$ \begin{array}{c ccccccccccccccccccccccccccccccccccc$								3 1						
	Monitor								itor	Rule	e 8											
	Sec. Int. Src/Dst Sec. Int. Layer]	File	Eve	ent	t C	ount				
	Intrusion Event Count]	Init	iator	C	Cou	intry				
	Res	sponde	r Co	ountr	у							(Orig	gina	ıl Cl	ie	nt (Coui	ıtry	7		
		IOC N	um	ber								So	urce	e A	uton	or	no	us S	yste	em		
	Source Autor	omous	s Sy	stem	1, C	ont	tinu	ied			D	esti	nat	ion	Aut	on	ion	nous	Sy	stem	1	
	Destinatio	n Auto	noi	mous	Sy	/ste	em								SNN	ЛF	P Ir	1				
		SNMI	9 O	ut							So	ource	e T	OS			D	Desti	nati	ion T	OS	;
	Source Mas	sk	Γ	Destir	nati	on	n Ma	ask	-					Sec	urity	, C	Cor	ntext				
	Security Context																					
	Security Context, continued																					
							-	Co	onte	ext, c	on	tinu	ied									
	Security	y Conte	ext,	cont	inu					VLAN ID ck Type (0)												
Referenced Host								-														
enced																						
Refer						ł	Ref	ere	nce	ed Ho	ost.											
ent						St	ring	g B	loc	k Ty	pe	(0)										
User Age						S	trin	ıg E	8100	ck Le	eng	gth										
Use							U	Jse	r A	gent.	••											
irrer						St	ring	g B	loc	k Ty	pe	(0)										
Refe						S	trin	ıg E	8100	ck Le	eng	gth										
HTTP Referrer							ΗT	TP	Re	eferre	er											
					SS	SL	Cei	rtifi	icat	e Fir	ige	erpri	int									
				SSL	Cei	rtif	fica	te l	Fing	gerpi	int	t, co	onti	nue	d							
				SSL	Ce	rtif	fica	te I	Fing	gerpi	int	t, co	onti	nue	d							
										9P		., •••										

Byte	0	1	2	3							
Bit	0 1 2 3 4 5 6 7	$\begin{array}{c ccccccccccccccccccccccccccccccccccc$	$\begin{array}{cccccccccccccccccccccccccccccccccccc$	$\begin{array}{c ccccccccccccccccccccccccccccccccccc$							
	SSL Certificate Fingerprint, continued										
	SSL Certificate Fingerprint, continued										
	SSL Policy ID										
	SSL Policy ID, continued										
	SSL Policy ID, continued										
		SSL Policy I	D, continued								
	SSL Rule ID										
	SSL Cipl	ner Suite	SSL Version	SSL Srv Cert. Stat.							
	S	SL Srv Cert. Stat., con	ıt.	SSL Actual Action							
	SSL Actual Action, cont.	SSL Expec	cted Action	SSL Flow Status							
	SSL Flow Status, cont.		SSL Flow Error								
	SSL Flow Error, continued		SSL Flow Messages								
	SSL Flow Messages, continued		SSL Flow Flags								
_		SSL Flow Fla	ags, continued								
ames	SSL Flow Flags, continued		String Block Type (0)								
SSL Server N ⁸	String Block Type (0), continued		String Block Length								
S TSS	String Block Length, continued		SSL Server Name								
		SSL URL	Category								
		SSL See	ssion ID								
		SSL Session	ID, continued								
		SSL Session	ID, continued								
		SSL Session	ID, continued								



I



The following table describes the fields of the Connection Statistics data block for 6.2-6.7.x.

Field	Data Type	Description
Connection Statistics Data Block Type	uint32	Initiates a Connection Statistics data block for 6.2-6.7.x. The value is always 168.
Connection Statistics Data Block Length	uint32	Number of bytes in the Connection Statistics data block, including eight bytes for the connection statistics block type and length fields, plus the number of bytes in the connection data that follows.
Device ID	uint32	The device that detected the connection event.
Ingress Zone	uint8[16]	Ingress security zone in the event that triggered the policy violation.
Egress Zone	uint8[16]	Egress security zone in the event that triggered the policy violation.
Ingress Interface	uint8[16]	Interface for the inbound traffic.
Egress Interface	uint8[16]	Interface for the outbound traffic.
Initiator IP Address	uint8[16]	IP address of the host that initiated the session described in the connection event, in IP address octets.
Responder IP Address	uint8[16]	IP address of the host that responded to the initiating host, in IP address octets.
Original Client IP Address	uint8[16]	IP address of the host behind the proxy that originated the request, in IP address octets.
Policy Revision	uint8[16]	Revision number of the rule associated with the triggered correlation event, if applicable.
Rule ID	uint32	Internal identifier for the rule that triggered the event, if applicable.

 Table B-42
 Connection Statistics Data Block 6.2-6.7.x Fields

Γ

Field	Data Type	Description
Tunnel Rule ID	uint32	Internal identifier for the tunnel rule that triggered the event, if applicable.
Rule Action	uint16	The action selected in the user interface for that rule (allow, block, and so forth).
Rule Reason	uint32	The reason the rule triggered the event.
Initiator Port	uint16	Port used by the initiating host.
Responder Port	uint16	Port used by the responding host.
TCP Flags	uint16	Indicates any TCP flags for the connection event.
Protocol	uint8	The IANA-specified protocol number.
NetFlow Source	uint8[16]	IP address of the NetFlow-enabled device that exported the data for the connection.
Instance ID	uint16	Numerical ID of the Snort instance on the managed device that generated the event.
Connection Counter	uint16	Value used to distinguish between connection events that happen during the same second.
First Packet Timestamp	uint32	UNIX timestamp of the date and time the first packet was exchanged in the session.
Last Packet Timestamp	uint32	UNIX timestamp of the date and time the last packet was exchanged in the session.
Initiator Transmitted Packets	uint64	Number of packets transmitted by the initiating host.
Responder Transmitted Packets	uint64	Number of packets transmitted by the responding host.
Initiator Transmitted Bytes	uint64	Number of bytes transmitted by the initiating host.
Responder Transmitted Bytes	uint64	Number of bytes transmitted by the responding host.
Initiator Packets Dropped	uint64	Number of packets dropped from the session initiator due to rate limiting.
Responder Packets Dropped	uint64	Number of packets dropped from the session responder due to rate limiting.
Initiator Bytes Dropped	uint64	Number of bytes dropped from the session initiator due to rate limiting.
Responder Bytes Dropped	uint64	Number of bytes dropped from the session responders due to rate limiting.
QOS Applied Interface	uint8[16]	For rate-limited connections, the name of the interface on which rate limiting is applied.
QOS Rule ID	uint32	Internal ID number of the Quality of Service rule applied to the connection, if applicable.

Table B-42 Connection Statistics Data Block 6.2-6.7.x Fields (continued)

Field	Data Type	Description
User ID	uint32	Internal identification number for the user who last logged into the host that generated the traffic.
Application Protocol ID	uint32	Application ID of the application protocol.
URL Category	uint32	The internal identification number of the URL category.
URL Reputation	uint32	The internal identification number for the URL reputation.
Client Application ID	uint32	The internal identification number of the detected client application, if applicable.
Web Application ID	uint32	The internal identification number of the detected web application, if applicable.
String Block Type	uint32	Initiates a String data block for the client application URL. This value is always 0.
String Block Length	uint32	Number of bytes in the client application URL String data block, including eight bytes for the string block type and length fields, plus the number of bytes in the client application URL string.
Client Application URL	string	URL the client application accessed, if applicable (/files/index.html, for example).
String Block Type	uint32	Initiates a String data block for the host NetBIOS name. This value is always 0.
String Block Length	uint32	Number of bytes in the String data block, including eight bytes for the string block type and length fields, plus the number of bytes in the NetBIOS name string.
NetBIOS Name	string	Host NetBIOS name string.
String Block Type	uint32	Initiates a String data block for the client application version. This value is always 0.
String Block Length	uint32	Number of bytes in the String data block for the client application version, including eight bytes for the string block type and length, plus the number of bytes in the version.
Client Application Version	string	Client application version.
Monitor Rule 1	uint32	The ID of the first monitor rule associated with the connection event.
Monitor Rule 2	uint32	The ID of the second monitor rule associated with the connection event.
Monitor Rule 3	uint32	The ID of the third monitor rule associated with the connection event.
Monitor Rule 4	uint32	The ID of the fourth monitor rule associated with the connection event.
Monitor Rule 5	uint32	The ID of the fifth monitor rule associated with the connection event.

 Table B-42
 Connection Statistics Data Block 6.2-6.7.x Fields (continued)

Γ

Field Data Type Description		Description	
Monitor Rule 6	uint32	The ID of the sixth monitor rule associated with the connection event.	
Monitor Rule 7	uint32	The ID of the seventh monitor rule associated with the connection event.	
Monitor Rule 8	uint32	The ID of the eighth monitor rule associated with the connection event.	
Security Intelligence Source/ Destination	uint8	Whether the source or destination IP address matched the IP block list.	
Security Intelligence Layer	uint8	The IP layer that matched the IP block list.	
File Event Count	uint16	Value used to distinguish between file events that happen during the same second.	
Intrusion Event Count	uint16	Value used to distinguish between intrusion events that happen during the same second.	
Initiator Country	uint16	Code for the country of the initiating host.	
Responder Country	uint 16	Code for the country of the responding host.	
Original Client Country	uint 16	Code for the country of the host behind the proxy which originated the request.	
IOC Number	uint16	ID Number of the compromise associated with this event.	
Source Autonomous System	uint32	Autonomous system number of the source, either origin or peer.	
Destination Autonomous System	uint32	Autonomous system number of the destination, either origin or peer.	
SNMP Input	uint16	SNMP index of the input interface.	
SNMP Output	uint16	SNMP index of the output interface.	
Source TOS	uint8	Type of Service byte setting for the incoming interface.	
Destination TOS	uint8	Type of Service byte setting for the outgoing interface.	
Source Mask	uint8	Source address prefix mask.	
Destination Mask	uint8	Destination address prefix mask.	
Security Context	uint8(16)	ID number for the security context (virtual firewall) that the traffic passed through. Note that the system only populates this field for ASA FirePOWER devices in multi-context mode.	
VLAN ID	uint16	VLAN identification number that indicates which VLAN the host is a member of.	
String Block Type	uint32	Initiates a String data block containing the Referenced Host. This value is always 0.	

 Table B-42
 Connection Statistics Data Block 6.2-6.7.x Fields (continued)

Field	Data Type	/pe Description		
String Block Length	uint32	The number of bytes included in the Referenced Host String data block, including eight bytes for the block type and header fields plus the number of bytes in the Referenced Host field.		
Referenced Host	string	Host name information provided in HTTP or DNS.		
String Block Type	uint32	Initiates a String data block containing the User Agent. This value is always 0.		
String Block Length	uint32	The number of bytes included in the User Agent String data block, including eight bytes for the block type and header fields plus the number of bytes in the User Agent field.		
User Agent	string	Information from the UserAgent header field in the session.		
String Block Type	uint32	Initiates a String data block containing the HTTP Referrer. This value is always 0.		
String Block Length	uint32	The number of bytes included in the HTTP Referrer String data block, including eight bytes for the block type and header fields plus the number of bytes in the HTTP Referrer field.		
HTTP Referrer	string	The site from which a page originated. This is found int he Referred header information in HTTP traffic.		
SSL Certificate Fingerprint	uint8[20]	SHA1 hash of the SSL Server certificate.		
SSL Policy ID	uint8[16]	ID number of the SSL policy that handled the connection.		
SSL Rule ID	uint32	ID number of the SSL rule or default action that handled the connection.		
SSL Cipher Suite	uint16	Encryption suite used by the SSL connection. The value is stored in decimal format. See www.iana.org/assignments/tls-parameters/tls-parameters. xhtml for the cipher suite designated by the value.		
SSL Version	uint8	The SSL or TLS protocol version used to encrypt the connection.		
SSL Server	uint32	The status of the SSL certificate. Possible values include:		
Certificate Status		• 0 — Not checked — The server certificate status was not evaluated.		
		• 1 — Unknown — The server certificate status could not be determined.		
		• 2 — Valid — The server certificate is valid.		
		• 4 — Self-signed — The server certificate is self-signed.		
		• 16 — Invalid Issuer — The server certificate has an invalid issuer.		
		• 32 — Invalid Signature — The server certificate has an invalid signature.		
		• 64 — Expired — The server certificate is expired.		
		• 128 — Not valid yet — The server certificate is not yet valid.		
		• 256 — Revoked — The server certificate has been revoked.		

 Table B-42
 Connection Statistics Data Block 6.2-6.7.x Fields (continued)

Field	Data Type	Description		
SSL Actual Action	uint16	The action performed on the connection based on the SSL Rule. This may differ from the expected action, as the action as specified in the rule may be impossible. Possible values include:		
		• 0 — 'Unknown'		
		• 1 — 'Do Not Decrypt'		
		• 2 — 'Block'		
		• 3 — 'Block With Reset'		
		• 4 — 'Decrypt (Known Key)'		
		• 5 — 'Decrypt (Replace Key)'		
		• 6 — 'Decrypt (Resign)'		
SSL Expected Action	uint16	The action which should be performed on the connection based on the SSL Rule. Possible values include:		
		• 0 — 'Unknown'		
		• 1 — 'Do Not Decrypt'		
		• 2 — 'Block'		
		• 3 — 'Block With Reset'		
		• 4 — 'Decrypt (Known Key)'		
		• 5 — 'Decrypt (Replace Key)'		
		• 6 — 'Decrypt (Resign)'		

 Table B-42
 Connection Statistics Data Block 6.2-6.7.x Fields (continued)

1

Field	Data Type	Description		
SSL Flow Status	uint16	Status of the SSL Flow. These values describe the reason		
		behind the action taken or the error message seen. Possible		
		values include:		
		• 0 — 'Unknown'		
		• 1 — 'No Match'		
		• 2 — 'Success'		
		• 3 — 'Uncached Session'		
		• 4 — 'Unknown Cipher Suite'		
		• 5 — 'Unsupported Cipher Suite'		
		• 6 — 'Unsupported SSL Version'		
		• 7 — 'SSL Compression Used'		
		• 8 — 'Session Undecryptable in Passive Mode'		
		• 9 — 'Handshake Error'		
		• 10 — 'Decryption Error'		
		• 11 — 'Pending Server Name Category Lookup'		
		• 12 — 'Pending Common Name Category Lookup'		
		• 13 — 'Internal Error'		
		• 14 — 'Network Parameters Unavailable'		
		• 15 — 'Invalid Server Certificate Handle'		
		• 16 — 'Server Certificate Fingerprint Unavailable'		
		• 17 — 'Cannot Cache Subject DN'		
		• 18 — 'Cannot Cache Issuer DN'		
		• 19 — 'Unknown SSL Version'		
		• 20 — 'External Certificate List Unavailable'		
		• 21 — 'External Certificate Fingerprint Unavailable'		
		• 22 — 'Internal Certificate List Invalid'		
		• 23 — 'Internal Certificate List Unavailable'		
		• 24 — 'Internal Certificate Unavailable'		
		• 25 — 'Internal Certificate Fingerprint Unavailable'		
		• 26 — 'Server Certificate Validation Unavailable'		
		• 27 — 'Server Certificate Validation Failure'		
		• 28 — 'Invalid Action'		
SSL Flow Error	uint32	Detailed SSL error code. These values may be needed for suppor purposes.		

Table B-42	Connection Statistics Data Block 6.2-6.7.x Fields (continued)

Field	Data Type	Description
SSL Flow Messages	uint32	The messages exchanged between client and server during the SSI handshake. See http://tools.ietf.org/html/rfc5246 for more information.
		• 0x00000001 — NSE_MTHELLO_REQUEST
		• 0x00000002 — NSE_MTCLIENT_ALERT
		• 0x00000004 — NSE_MTSERVER_ALERT
		ox00000008 — NSE_MTCLIENT_HELLO
		• 0x00000010 — NSE_MTSERVER_HELLO
		• 0x0000020 — NSE_MTSERVER_CERTIFICATE
		• 0x00000040 — NSE_MTSERVER_KEY_EXCHANGE
		0x0000080 — NSE_MTCERTIFICATE_REQUEST
		0x00000100 — NSE_MTSERVER_HELLO_DONE
		• 0x00000200 — NSE_MTCLIENT_CERTIFICATE
		• 0x00000400 — NSE_MTCLIENT_KEY_EXCHANGE
		• 0x00000800 — NSE_MTCERTIFICATE_VERIFY
		0x00001000 — NSE_MTCLIENT_CHANGE_CIPHER_SPEC
		• 0x00002000 — NSE_MTCLIENT_FINISHED
		• 0x00004000 — NSE_MTSERVER_CHANGE_CIPHER_SPEC
		• 0x00008000 — NSE_MTSERVER_FINISHED
		• 0x00010000 — NSE_MTNEW_SESSION_TICKET
		• 0x00020000 — NSE_MT_HANDSHAKE_OTHER
		• 0x00040000 — NSE_MTAPP_DATA_FROM_CLIENT
		• 0x00080000 — NSE_MTAPP_DATA_FROM_SERVER
SSL Flow Flags	uint64	The debugging level flags for an encrypted connection. Possible values include:
		• 0x00000001 — NSE_FLOWVALID - must be set for othe fields to be valid
		 0x00000002 — NSE_FLOWINITIALIZED - internal structures ready for processing
		• 0x00000004 — NSE_FLOWINTERCEPT - SSL session has been intercepted
String Block Type	uint32	Initiates a String data block containing the SSL Server Name. Thi value is always 0.

 Table B-42
 Connection Statistics Data Block 6.2-6.7.x Fields (continued)

1

Field	Data Type	Description		
String Block Length	uint32	The number of bytes included in the SSL Server Name String data block, including eight bytes for the block type and header fields plus the number of bytes in the SSL Server Name field.		
SSL Server Name	string	Name provided in the server name indication in the SSL Client Hello.		
SSL URL Category	uint32	Category of the flow as identified from the server name and certificate common name.		
SSL Session ID	uint8[32]	Value of the session ID used during the SSL handshake when the client and server agree to do session reuse		
SSL Session ID Length	uint8	Length of the SSL Session ID. While the session ID cannot exceed 32 bytes, it may be less than 32 bytes.		
SSL Ticket ID	uint8[20]	Hash of the session ticket used when the client and server agree to use a session ticket.		
SSL Ticket ID Length	uint8	Length of the SSL Ticket ID. While the ticket ID cannot exceed 20 bytes, it may be less than 20 bytes.		
Network Analysis Policy revision	uint8[16]	Revision of the Network Analysis Policy associated with the connection event.		
Endpoint Profile ID	uint32	ID number of the type of device used by the connection endpoint as identified by ISE. This is unique for each DC and resolved in metadata.		
Security Group ID	uint32	ID number assigned to the user by ISE based on policy.		
Location IPv6	uint8[16]	IP address of the interface communicating with ISE. Can be IPv ² or IPv6.		
HTTP Response	uint32	Response code of the HTTP Request.		
String Block Type	uint32	Initiates a String data block for the DNS query. This value is always 0.		
String Block Length	uint32	Number of bytes in the String data block, including eight bytes for the string block type and length fields, plus the number of bytes in the DNS query string.		
DNS Query	string	The content of the query sent to the DNS server.		
DNS Record Type	uint16	The numerical value for the type of DNS record.		
DNS Response Type	uint16	The numerical value for the type of DNS response.		
DNS TTL	uint32	The time to live for the DNS response, in seconds.		
Sinkhole UUID	uin8[16]	Revision UUID associated with this sinkhole object.		
Security Intelligence List 1	uint32	Security Intelligence List associated with the event. This maps to a Security Intelligence list in associated metadata. There may be three Security Intelligence lists associated with the connection.		

Table B-42	Connection Statistics Data Block 6.2-6.7.x Fields (continued)

Field	Data Type	Description
Security Intelligence List 2	uint32	Security Intelligence List associated with the event. This maps to a Security Intelligence list in associated metadata. There may be three Security Intelligence lists associated with the connection.
Security Intelligence List 3	uint32	Security Intelligence List associated with the event. This maps to a Security Intelligence list in associated metadata. There may be three Security Intelligence lists associated with the connection.

Table B-42 Connection Statistics Data Block 6.2-6.7.x Fields (continued)

Legacy File Event Data Structures

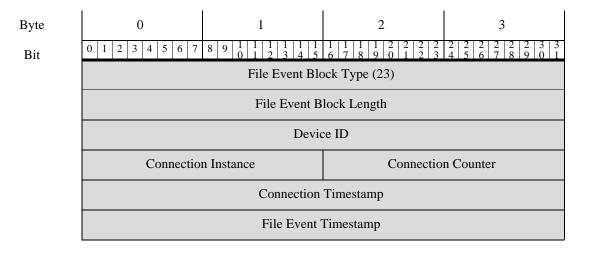
The following topics describe other legacy file event data structures:

- File Event for 5.1.1.x, page B-259
- File Event for 5.2.x, page B-263
- File Event for 5.3, page B-267
- File Event for 5.3.1, page B-273
- File Event for 5.4.x, page B-279
- File Event SHA Hash for 5.1.1-5.2.x, page B-299

File Event for 5.1.1.x

The file event contains information on files that are sent over the network. This includes the connection information, whether the file is malware, and specific information to identify the file. The file event has a block type of 23 in the series 2 group of blocks.

The following graphic shows the structure of the File Event data block:



Byte	0	1	2 3	
Bit	0 1 2 3 4 5 6 7	$\begin{array}{c ccccccccccccccccccccccccccccccccccc$		
	Source IP Address			
		Source IP Add	ress, continued	
		Source IP Add	ress, continued	
		Source IP Add	ress, continued	
		Destination	IP Address	
		Destination IP Ac	ddress, continued	
		Destination IP Ac	ddress, continued	
		Destination IP Ac	ldress, continued	
	Disposition Action SHA Hash			
	SHA Hash, continued			
	SHA Hash, continued			
	SHA Hash, continued			
	SHA Hash, continued			
	SHA Hash, continued			
	SHA Hash, continued			
	SHA Hash, continued			
	SHA Hash,	continued	File Type ID	
File Name	File Type ID, cont.		String Block Type (0)	
	String Block Type (0), cont.		String Block Length	
	String Block Length, cont.		File Name	
		File Size		
		File Size,	continued	
	Direction		Application ID	
	App ID, cont. User ID			

Byte	0	1	2	3
Bit	0 1 2 3 4 5 6 7	8 9 1 1 1 1 1 1 0 1 2 3 4 5	$\begin{array}{c ccccccccccccccccccccccccccccccccccc$	$\begin{array}{c ccccccccccccccccccccccccccccccccccc$
URI	User ID, cont.	String Block Type (0)		
	String Block Type (0), cont.	String Block Length		
	String Block Length, cont.		URI	
Signature		String Block Type (0)		
	String Block Length			
	Signature			
	Source	e Port	Destinat	ion Port
	Protocol	Access Control Policy UUID		JID
	Access Control Policy UUID, continued			
	Access Control Policy UUID, continued			
	Access Control Policy UUID, continued			
	AC Pol UUID, cont.			

The following table describes the fields in the file event data block:

Table B-43 File Event Data Block Fields

Field	Data Type	Description
File Event Block Type	uint32	Initiates whether file event data block. This value is always 23.
File Event Block Length	uint32	Total number of bytes in the file event block, including eight bytes for the file event block type and length fields, plus the number of bytes of data that follows.
Device ID	uint32	ID for the device that generated the event.
Connection Instance	uint16	Snort instance on the device that generated the event. Used to link the event with a connection or intrusion event.
Connection Counter	uint16	Value used to distinguish between connection events that happen during the same second.
Connection Timestamp	uint32	UNIX timestamp (seconds since 01/01/1970) of the associated connection event.
File Event Timestamp	uint32	UNIX timestamp (seconds since 01/01/1970) of when the file type is identified and the file event generated.

Field	Data Type	Description
Source IP Address	uint8[16]	IPv4 or IPv6 address for the source of the connection.
Destination IP Address	uint8[16]	IPv4 or IPv6 address for the destination of the connection.
Disposition	uint8	The malware status of the file. Possible values include:
		• 1 — CLEAN — The file is clean and does not contain malware.
		• 2 — UNKNOWN — It is unknown whether the file contains malware.
		• 3 — MALWARE — The file contains malware.
		• 4 — CACHE_MISS — The software was unable to send a request to the Cisco cloud for a disposition.
		• 5 — NO_CLOUD_RESP — The Cisco cloud services did not respond to the request.
Action	uint8	The action taken on the file based on the file type. Can have the following values:
		• 1 — Detect
		• 2 — Block
		• 3 — Malware Cloud Lookup
		• 4 — Malware Block
		• 5 — Malware Allow List
SHA Hash	uint8[32]	SHA-256 hash of the file, in binary format.
File Type ID	uint32	ID number that maps to the file type.
File Name	string	Name of the file.
File Size	uint64	Size of the file in bytes.
Direction	uint8	Value that indicates whether the file was uploaded or downloaded. Can have the following values:
		• 1 — Download
		• 2 — Upload
		Currently the value depends on the protocol (for example, if the connection is HTTP it is a download).
Application ID	uint32	ID number that maps to the application using the file transfer.
User ID	uint32	ID number for the user logged into the destination host, as identified by the system.
URI	string	Uniform Resource Identifier (URI) of the connection.
Signature	string	SHA-256 hash of the file, in string format.
Source Port	uint16	Port number for the source of the connection.
Destination Port	uint16	Port number for the destination of the connection.

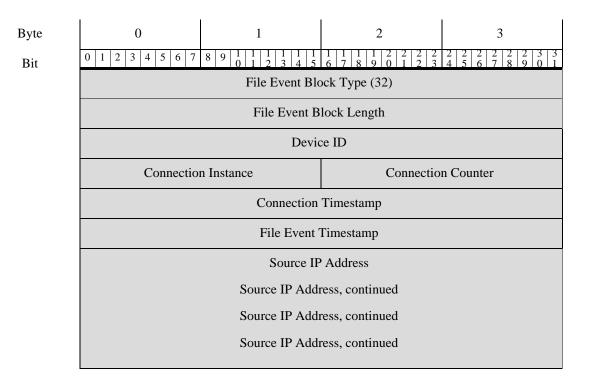
Field	Data Type	Description
Protocol	uint8	IANA protocol number specified by the user. For example:
		• 1 — ICMP
		• 4 — IP
		• 6 — TCP
		• 17 — UDP
		This is currently only TCP.
Access Control Policy UUID	uint8[16]	Unique identifier for the access control policy that triggered the event.

File Event for 5.2.x

I

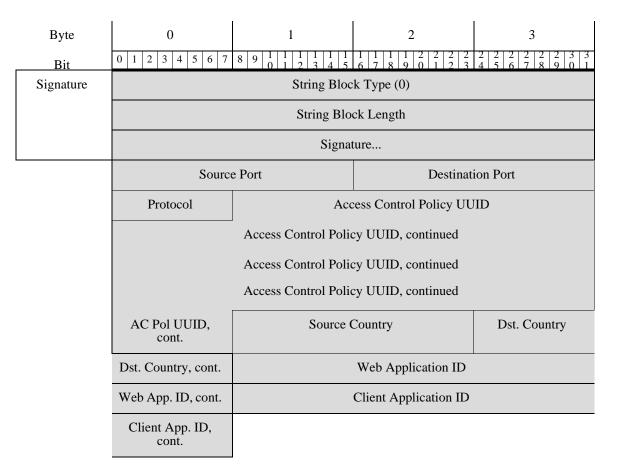
The file event contains information on files that are sent over the network. This includes the connection information, whether the file is malware, and specific information to identify the file. The file event has a block type of 32 in the series 2 group of blocks. It supersedes block type 23. New fields have been added to track source and destination country, as well as the client and web application instances.

The following graphic shows the structure of the File Event data block:



Byte	0	1	2 3										
Bit	0 1 2 3 4 5 6 7	8 9 1 1 1 1 1 1 1 0 1 2 3 4 5	1 1 1 2 2 2 2 2 2 2 2 3 3 6 7 8 9 0 1 2 3 4 5 6 7 8 9 0 1										
	Destination IP Address												
	Destination IP Address, continued												
	Destination IP Address, continued												
	Destination IP Address, continued												
	Disposition Action SHA Hash												
		SHA Hash,	continued										
		SHA Hash,	continued										
	SHA Hash, continued												
	SHA Hash, continued												
	SHA Hash, continued												
	SHA Hash, continued												
	SHA Hash, continued												
	SHA Hash, continued File Type ID												
File Name	File Type	ID, cont.	String Block Type (0)										
	String Block T	Ype (0), cont.	String Block Length										
	String Block	Length, cont.	File Name										
		File	Size										
	File Size, continued												
	Direction Application ID												
	App ID, cont.	User ID											
URI	User ID, cont.		String Block Type (0)										
	String Block Type (0), cont.		String Block Length										
	String Block Length, cont.		URI										

I



The following table describes the fields in the file event data block:

Table B-44File Event Data Block Fields

Field	Data Type	Description
File Event Block Type	uint32	Initiates whether file event data block. This value is always 23.
File Event Block Length	uint32	Total number of bytes in the file event block, including eight bytes for the file event block type and length fields, plus the number of bytes of data that follows.
Device ID	uint32	ID for the device that generated the event.
Connection Instance	uint16	Snort instance on the device that generated the event. Used to link the event with a connection or intrusion event.
Connection Counter	uint16	Value used to distinguish between connection events that happen during the same second.
Connection Timestamp	uint32	UNIX timestamp (seconds since 01/01/1970) of the associated connection event.
File Event Timestamp	uint32	UNIX timestamp (seconds since 01/01/1970) of when the file type is identified and the file event generated.
Source IP Address	uint8[16]	IPv4 or IPv6 address for the source of the connection.

1

	-	Description
Destination IP Address	uint8[16]	IPv4 or IPv6 address for the destination of the connection.
Disposition	uint8	The malware status of the file. Possible values include:
		• 1 — CLEAN — The file is clean and does not contain malware.
		• 2 — NEUTRAL — It is unknown whether the file contains malware.
		• 3 — MALWARE — The file contains malware.
		• 4 — CACHE_MISS — The software was unable to send a request to the Cisco cloud for a disposition, or the Cisco cloud services did not respond to the request.
Action	uint8	The action taken on the file based on the file type. Can have the following values:
		• 1 — Detect
		• 2 — Block
		• 3 — Malware Cloud Lookup
		• 4 — Malware Block
		• 5 — Malware Allow List
SHA Hash	uint8[32]	SHA-256 hash of the file, in binary format.
File Type ID	uint32	ID number that maps to the file type.
File Name	string	Name of the file.
File Size	uint64	Size of the file in bytes.
Direction	uint8	Value that indicates whether the file was uploaded or downloaded. Can have the following values:
		• 1 — Download
		• 2 — Upload
		Currently the value depends on the protocol (for example, if the connection is HTTP it is a download).
Application ID	uint32	ID number that maps to the application using the file transfer.
User ID	uint32	ID number for the user logged into the destination host, as identified by the system.
URI	string	Uniform Resource Identifier (URI) of the connection.
Signature	string	SHA-256 hash of the file, in string format.
Source Port	uint16	Port number for the source of the connection.
Destination Port	uint16	Port number for the destination of the connection.

Table B-44	File Event Data Block Fields (continued)
------------	--

Field	Data Type	Description						
Protocol	uint8	IANA protocol number specified by the user. For example:						
		• 1 — ICMP						
		• 4 — IP						
		• 6—TCP						
		• 17 — UDP						
		This is currently only TCP.						
Access Control Policy UUID	uint8[16]	Unique identifier for the access control policy that triggered the event.						
Source Country	uint16	Code for the country of the source host.						
Destination Country	uint16	Code for the country of the destination host.						
WebApplication ID	uint32	The internal identification number for the web application, if applicable.						
Client Application ID	uint32	The internal identification number for the client application, if applicable.						

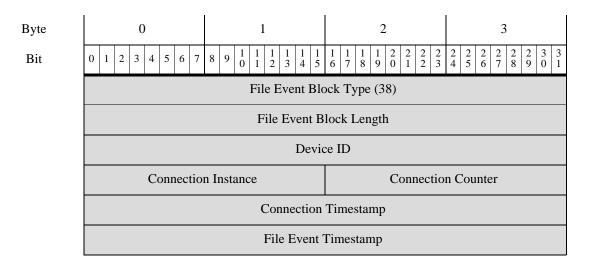
 Table B-44
 File Event Data Block Fields (continued)

File Event for 5.3

The file event contains information on files that are sent over the network. This includes the connection information, whether the file is malware, and specific information to identify the file. The file event has a block type of 38 in the series 2 group of blocks. It supersedes block type 32. New fields have been added to track dynamic file analysis and file storage.

You request file event records by setting the file event flag—bit 30 in the Request Flags field—in the request message with an event version of 3 and an event code of 111. See Request Flags, page 2-11. If you enable bit 23, an extended event header is included in the record.

The following graphic shows the structure of the File Event data block.



Byte				C)			1									2								3							
Bit	0 1 2 3 4 5 6 7							8	9	1 C	1 1		$\begin{array}{c c}1 & 1\\2 & 3\end{array}$	1 4	1	1 6		1 7		1 9	2 0	2 1	2 2	2 3	2 4	2 5	2 6	2 7	2 8	2 9	3 0	3 1
													So	urc	e I	P A	٨d	dre	ess													
											Soi	1re	ce I	P A	١d٥	lre	ss,	c	onti	nı	ied											
											Sοι	1re	ce I	P A	٨do	dre	ss,	c	onti	nı	ied											
											Soi	1ro	ce I	P A	١d٥	lre	ss,	c	onti	nı	ied											
												D	esti	nat	io	n II	P <i>A</i>	٩d	dre	ss												
]	De	esti	na	atio	n II	PA	dd	re	ss,	co	nti	inu	ed										
]	De	esti	na	atio	n II	P A	dd	re	ss,	co	nti	inu	ed										
]	De	esti	na	atio	n II	PA	dd	re	ss,	co	nti	inu	ed										
	Disposition SPERC Dispositi										n]	Fil	le :	Sto	ra	ge	Sta	atu	s	File Analysis Status										
	Archive File Status Threat Score Action											SH	[A	Has	sh																	
		SHA Hash, continued																														
		SHA Hash, continued																														
		SHA Hash, continued																														
												S	SHA	H	asl	1, c	on	ntir	nue	d												
												S	SHA	Н	asl	1, C	on	ntir	nue	d												
												S	SHA	Η	asl	1, C	on	ntir	nue	d												
												S	SHA	Η	asl	1, C	on	ntir	nue	d												
								SF	ΙA	н	ash	. (con	tinı	iec	1											File	T	me	ID)	
File Name																													-			_
The Pullic		File Type ID, cont. String Block Type (0)																														
		String Block Type (0), cont. String Block Length																														
							S	trin	g E	3 10	ock	L	eng	th,	сс	ont.											File	N	ame	e		
														F	ile	e Si	ze	;														
	File Size, continued																															
			Di	irec	ctio	n											1	Ap	plie	cat	tio	ı I	D									
		A	pp	ID) , cc	ont.													Us	er	· IE)										

	I	1		1										
Byte	0	1	2	3										
Bit	0 1 2 3 4 5 6 7	$8 \ 9 \ \frac{1}{0} \ \frac{1}{1} \ \frac{1}{2} \ \frac{1}{3} \ \frac{1}{4} \ \frac{1}{5}$	$\begin{array}{cccccccccccccccccccccccccccccccccccc$	$\begin{array}{c ccccccccccccccccccccccccccccccccccc$										
URI	User ID, cont.	String Block Type (0)												
	String Block Type (0), cont.	String Block Length												
	String Block Length, cont.	URI												
Signature		String Block Type (0)												
	String Block Length													
	Signature													
	Source	e Port	Destinati	on Port										
	Protocol	Acc	Access Control Policy UUID											
		Access Control Polic	cy UUID, continued											
		Access Control Polic	cy UUID, continued											
		Access Control Polic	cy UUID, continued											
	AC Pol UUID, cont.	Source (Country	Dst. Country										
	Dst. Country, cont.	Web Application ID												
	Web App. ID, cont.	Client Application ID												
	Client App. ID, cont.													

The following table describes the fields in the file event data block.

Γ

Field	Data Type	Description
File Event Block Type	uint32	Initiates whether file event data block. This value is always 23.
File Event Block Length	uint32	Total number of bytes in the file event block, including eight bytes for the file event block type and length fields, plus the number of bytes of data that follows.
Device ID	uint32	ID for the device that generated the event.
Connection Instance	uint16	Snort instance on the device that generated the event. Used to link the event with a connection or intrusion event.

Field	Data Type	Description	
Connection Counter	uint16	Value used to distinguish between connection events that happen during the same second.	
Connection Timestamp	uint32	UNIX timestamp (seconds since 01/01/1970) of the associated connection event.	
File Event Timestamp	uint32	UNIX timestamp (seconds since 01/01/1970) of when the file type is identified and the file event generated.	
Source IP Address	uint8[16]	IPv4 or IPv6 address for the source of the connection.	
Destination IP Address	uint8[16]	IPv4 or IPv6 address for the destination of the connection.	
Disposition	uint8	The malware status of the file. Possible values include:	
		• 1 — CLEAN The file is clean and does not contain malware.	
		• 2 — UNKNOWN It is unknown whether the file contains malware.	
		• 3 — MALWARE The file contains malware.	
		• 4 — UNAVAILABLE The software was unable to send a request to the Cisco cloud for a disposition, or the Cisco cloud services did not respond to the request.	
		• 5 — CUSTOM SIGNATURE The file matches a user-defined hash, and is treated in a fashion designated by the user.	
SPERO Disposition	uint8	Indicates whether the SPERO signature was used in file analysis. If the value is 1, 2, or 3, SPERO analysis was used. If there is any other value SPERO analysis was not used.	
File Storage Status	uint8	The storage status of the file. Possible values are:	
		• 1 — File Stored	
		• 2 — File Stored	
		• 3 — Unable to Store File	
		• 4 — Unable to Store File	
		• 5 — Unable to Store File	
		• 6 — Unable to Store File	
		• 7 — Unable to Store File	
		• 8 — File Size is Too Large	
		• 9 — File Size is Too Small	
		• 10 — Unable to Store File	
		• 11 — File Not Stored, Disposition Unavailable	

Table B-45	File Event Data	Block Fields	(continued)
------------	-----------------	---------------------	-------------

Field	Data Type	Description
File Analysis Status	uint8	Indicates whether the file was sent for dynamic analysis. Possible values are:
		• 0 — File Not Sent for Analysis
		• 1 — Sent for Analysis
		• 2 — Sent for Analysis
		• 4 — Sent for Analysis
		• 5 — Failed to Send
		• 6 — Failed to Send
		• 7 — Failed to Send
		• 8 — Failed to Send
		• 9 — File Size is Too Small
		• 10 — File Size is Too Large
		• 11 — Sent for Analysis
		• 12 — Analysis Complete
		• 13 — Failure (Network Issue)
		• 14 — Failure (Rate Limit)
		• 15 — Failure (File Too Large)
		• 16 — Failure (File Read Error)
		• 17 — Failure (Internal Library Error)
		• 19 — File Not Sent, Disposition Unavailable
		• 20 — Failure (Cannot Run File)
		• 21 — Failure (Analysis Timeout)
		• 22 — Sent for Analysis
		• 23 — File Not Supported
Archive File Status	uint8	This is always 0.
Threat Score	uint8	A numeric value from 0 to 100 based on the potentially malicious behaviors observed during dynamic analysis.
Action	uint8	The action taken on the file based on the file type. Can have the following values:
		• 1 — Detect
		• 2 — Block
		• 3 — Malware Cloud Lookup
		• 4 — Malware Block
		• 5 — Malware Allow List
SHA Hash	uint8[32]	SHA-256 hash of the file, in binary format.

Table B-45 File Event Data Block Fields (continued)

1

Field	Data Type	Description	
File Type ID	uint32	ID number that maps to the file type. The meaning of this field is transmitted in the metadata with this event. See AMP for Endpoints File Type Metadata, page 3-39 for more information.	
File Name	string	Name of the file.	
File Size	uint64	Size of the file in bytes.	
Direction	uint8	Value that indicates whether the file was uploaded or downloaded. Can have the following values:	
		• 1 — Download	
		• 2 — Upload	
		Currently the value depends on the protocol (for example, if the connection is HTTP it is a download).	
Application ID	uint32	ID number that maps to the application using the file transfer.	
User ID	uint32	ID number for the user logged into the destination host, as identified by the system.	
URI	string	Uniform Resource Identifier (URI) of the connection.	
Signature	string	SHA-256 hash of the file, in string format.	
Source Port	uint16	Port number for the source of the connection.	
Destination Port	uint16	Port number for the destination of the connection.	
Protocol	uint8	IANA protocol number specified by the user. For example:	
		• 1 — ICMP	
		• 4 — IP	
		• 6 — TCP	
		• 17 — UDP	
		This is currently only TCP.	
Access Control Policy UUID	uint8[16]	Unique identifier for the access control policy that triggered the event.	
Source Country	uint16	Code for the country of the source host.	
Destination Country	uint16	Code for the country of the destination host.	
Web Application ID	uint32	The internal identification number for the web application, if applicable.	
Client Application ID	uint32	The internal identification number for the client application, if applicable.	

 Table B-45
 File Event Data Block Fields (continued)

0 1 6 9 1 2 4 0 $\frac{1}{2}$ 5 7 õ File Event Block Type (43) File Event Block Length Device ID **Connection Instance Connection Counter**

File Event for 5.3.1

The file event contains information on files that are sent over the network. This includes the connection information, whether the file is malware, and specific information to identify the file. The file event has a block type of 43 in the series 2 group of blocks. It supersedes block type 38. A security context field has been added.

You request file event records by setting the file event flag—bit 30 in the Request Flags field—in the request message with an event version of 4 and an event code of 111. See Request Flags, page 2-11. If you enable bit 23, an extended event header is included in the record.

The following graphic shows the structure of the File Event data block.

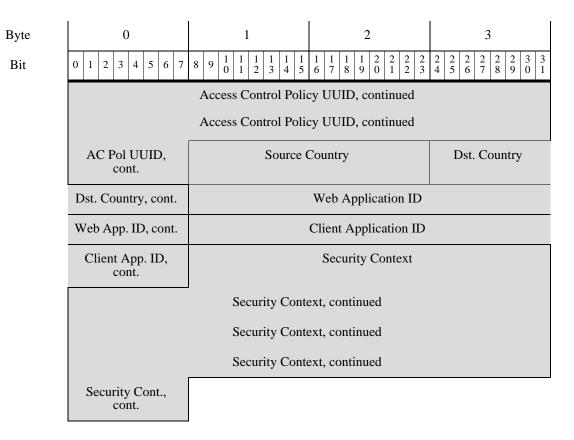
Connection Timestamp					
	File Event Timestamp				
	Source IP	Address			
	Source IP Add	ress, continued			
	Source IP Add	ress, continued			
Source IP Address, continued					
Destination ID Address					
Destination IP Address					
Destination IP Address, continued					
Destination IP Address, continued					
Destination IP Address, continued					
Disposition	SPERO Disposition	File Storage Status	File Analysis Status		
Archive File Status	Threat Score	Action	SHA Hash		

Byte

Bit

Byte	0	1	2	3
Bit	0 1 2 3 4 5 6 7	$\begin{array}{c ccccccccccccccccccccccccccccccccccc$	$\begin{array}{cccccccccccccccccccccccccccccccccccc$	$\begin{array}{c ccccccccccccccccccccccccccccccccccc$
		SHA Hash	, continued	
	SHA Hash, continued			
	SHA Hash, continued			
		SHA Hash	, continued	
		SHA Hash	, continued	
			, continued	
		SHA Hash	, continued	
		SHA Hash, continued		File Type ID
File Name	File Type ID, cont. String Block Type (0)		String Block Type (0)	
	String Block Type (0), cont. String Block Length			
	String Block Length, cont. File Name			File Name
	File Size			
	File Size, continued			
	Direction Application ID			
	App ID, cont.		User ID	
URI	User ID, cont.		String Block Type (0)	
	String Block Type (0), cont.		String Block Length	
	String Block Length, cont.		URI	
Signature	String Block Type (0)			
	String Block Length			
	Signature			
	Sourc	e Port	Destinat	ion Port
	Protocol	Ac	cess Control Policy UU	ЛD
		Access Control Poli	icy UUID, continued	

ſ



The following table describes the fields in the file event data block.

Field	Data Type	Description	
File Event Block Type	uint32	Initiates whether file event data block. This value is always 43.	
File Event Block Length	uint32	Total number of bytes in the file event block, including eight bytes for the file event block type and length fields plus the number of bytes of data that follows.	
Device ID	uint32	ID for the device that generated the event.	
Connection Instance	uint16	Snort instance on the device that generated the event. Used to link the event with a connection or intrusion event.	
Connection Counter	uint16	Value used to distinguish between connection events that happen during the same second.	
Connection Timestamp	uint32	UNIX timestamp (seconds since 01/01/1970) of the associated connection event.	
File Event Timestamp	uint32	UNIX timestamp (seconds since 01/01/1970) of when the file type is identified and the file event generated.	
Source IP Address	uint8[16]	IPv4 or IPv6 address for the source of the connection.	
Destination IP Address	uint8[16]	IPv4 or IPv6 address for the destination of the connection.	

Field	Data Type	Description
Disposition	uint8	The malware status of the file. Possible values include:
		• 1 — CLEAN The file is clean and does not contain malware.
		• 2 — UNKNOWN It is unknown whether the file contains malware.
		• 3 — MALWARE The file contains malware.
		• 4 — UNAVAILABLE The software was unable to send a request to the Cisco cloud for a disposition, or the Cisco cloud services did not respond to the request.
		• 5 — CUSTOM SIGNATURE The file matches a user-defined hash, and is treated in a fashion designated by the user.
SPERO Disposition	uint8	Indicates whether the SPERO signature was used in file analysis. If the value is 1, 2, or 3, SPERO analysis was used. If there is any other value SPERO analysis was not used.
File Storage Status	uint8	The storage status of the file. Possible values are:
		• 1 — File Stored
		• 2 — File Stored
		• 3 — Unable to Store File
		• 4 — Unable to Store File
		• 5 — Unable to Store File
		• 6 — Unable to Store File
		• 7 — Unable to Store File
		• 8 — File Size is Too Large
		• 9 — File Size is Too Small
		• 10 — Unable to Store File
		• 11 — File Not Stored, Disposition Unavailable

 Table B-46
 File Event Data Block Fields (continued)

Field	Data Type	Description
File Analysis Status	uint8	Indicates whether the file was sent for dynamic analysis. Possible values are:
		• 0 — File Not Sent for Analysis
		• 1 — Sent for Analysis
		• 2 — Sent for Analysis
		• 4 — Sent for Analysis
		• 5 — Failed to Send
		• 6 — Failed to Send
		• 7 — Failed to Send
		• 8 — Failed to Send
		• 9 — File Size is Too Small
		• 10 — File Size is Too Large
		• 11 — Sent for Analysis
		• 12 — Analysis Complete
		• 13 — Failure (Network Issue)
		• 14 — Failure (Rate Limit)
		• 15 — Failure (File Too Large)
		• 16 — Failure (File Read Error)
		• 17 — Failure (Internal Library Error)
		• 19 — File Not Sent, Disposition Unavailable
		• 20 — Failure (Cannot Run File)
		• 21 — Failure (Analysis Timeout)
		• 22 — Sent for Analysis
		• 23 — File Not Supported
		• 23 —File Transmit File Capacity Handled — File capacity handled (stored on the sensor) because file could not be submitted to the sandbox for analysis
		• 25 — File Transmit Server Limited Exceeded Capacity Handled — File capacity handled due to rate limiting on server
		• 26 — Communication Failure — File capacity handled due to cloud connectivity failure
		• 27 — Not Sent — File not sent due to configuration
		• 28 — Preclass No Match — File not sent for dynamic analysis since pre-classification didn't find any embedded or suspicious object in the file
		• 29 — Transmit Sent Sandbox Private Cloud — File sent to the private cloud for dynamic analysis
		• 30 — Transmit Not Send Sendbox Private Cloud - File not send to the private cloud for analysis Firepower eStreamer Integration Guide

B-277

Field	Data Type	Description
Archive File Status	uint8	This is always 0.
Threat Score	uint8	A numeric value from 0 to 100 based on the potentially malicious behaviors observed during dynamic analysis.
Action	uint8	The action taken on the file based on the file type. Can have the following values:
		• 1 — Detect
		• 2 — Block
		• 3 — Malware Cloud Lookup
		• 4 — Malware Block
		• 5 — Malware Allow List
SHA Hash	uint8[32]	SHA-256 hash of the file, in binary format.
File Type ID	uint32	ID number that maps to the file type. The meaning of this field is transmitted in the metadata with this event. See AMP for Endpoints File Type Metadata, page 3-39 for more information.
File Name	string	Name of the file.
File Size	uint64	Size of the file in bytes.
Direction	uint8	Value that indicates whether the file was uploaded or downloaded. Can have the following values:
		• 1 — Download
		• 2 — Upload
		Currently the value depends on the protocol (for example, if the connection is HTTP it is a download).
Application ID	uint32	ID number that maps to the application using the file transfer.
User ID	uint32	ID number for the user logged into the destination host, as identified by the system.
URI	string	Uniform Resource Identifier (URI) of the connection.
Signature	string	SHA-256 hash of the file, in string format.
Source Port	uint16	Port number for the source of the connection.
Destination Port	uint16	Port number for the destination of the connection.
Protocol	uint8	IANA protocol number specified by the user. For example:
		• 1 — ICMP
		• 4 — IP
		• 6 — TCP
		• 17 — UDP
		This is currently only TCP.

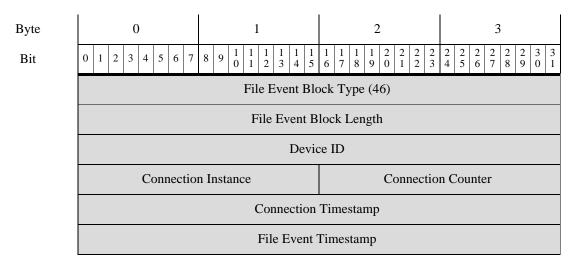
Field	Data Type	Description
Access Control Policy UUID	uint8[16]	Unique identifier for the access control policy that triggered the event.
Source Country	uint16	Code for the country of the source host.
Destination Country	uint16	Code for the country of the destination host.
Web Application ID	uint32	The internal identification number for the web application, if applicable.
Client Application ID	uint32	The internal identification number for the client application, if applicable.
Security Context	uint8(16)	ID number for the security context (virtual firewall) that the traffic passed through. Note that the system only populates this field for ASA FirePOWER devices in multi-context mode.

File Event for 5.4.x

The file event contains information on files that are sent over the network. This includes the connection information, whether the file is malware, and specific information to identify the file. The file event has a block type of 46 in the series 2 group of blocks. It supersedes block type 43. Fields for SSL and file archive support have been added.

You request file event records by setting the file event flag—bit 30 in the Request Flags field—in the request message with an event version of 5 and an event code of 111. See Request Flags, page 2-11. If you enable bit 23, an extended event header is included in the record.

The following graphic shows the structure of the File Event data block.



Byte				C)				1						2						3										
Bit	0	1	2	3	4	5 6	7	8	ç		$\begin{array}{ccc}1&1\\0&1\end{array}$	1 2	1 2 3	1 4	1 5	1 6	1 7	1 8	1 9	2 0	2 1	2 2	2 3	2 4	2 5	2 6	2 7	2 8	2 9	3 0	3 1
		Source IP Address																													
		Source IP Address, continued																													
		Source IP Address, continued																													
		Source IP Address, continued																													
		Destination IP Address																													
		Destination IP Address, continued Destination IP Address, continued																													
													tion																		
												<u> </u>												1							
		Ι	Dis	po	sitio	on					SPI ispo		.O tion			Fi	ile	Sto	ra	ge	Sta	atu	5		Fi		An Stat	aly: us	sis		
	Archive File Status					Th	rea	t S	core	è				A	ct	ion	ı				5	H	ΑI	Has	h						
	SHA Hash, continued																														
	SHA Hash, continued																														
	SHA Hash, continued																														
	SHA Hash, continued																														
	SHA Hash, continued																														
	SHA Hash, continued																														
	SHA Hash, continued																														
	SHA Hash, continued File Type ID																														
File Name	File Type ID, cont. String Block Type (0)																														
	String Block Type (0), cont.String Block Length																														
	String Block Length, cont. File Name																														
														Fi	le S	bize	e														
												ł	File	Siz	e, c	on	tin	uec	1												
			Di	rec	ctio	n											Ap	pli	ca	tio	n I	D									
		A	pp	IC) , co	ont.												U	sei	: II)										

Byte	0	1	2 3						
Bit	0 1 2 3 4 5 6 7	$8 \ 9 \ 1 \ 1 \ 1 \ 1 \ 1 \ 1 \ 1 \ 1 \ 1$	$\begin{array}{cccccccccccccccccccccccccccccccccccc$	$\begin{array}{cccccccccccccccccccccccccccccccccccc$					
URI	User ID, cont.		String Block Type (0)						
	String Block Type (0), cont.	String Block Length							
	String Block Length, cont.	URI							
Signature		String Block Type (0)							
		String Blo	ck Length						
		Signat	ure						
	Source	e Port	Destinat	ion Port					
	Protocol	Acc	ess Control Policy UU	ID					
		Access Control Polic	cy UUID, continued						
		Access Control Policy UUID, continued							
		Access Control Policy UUID, continued							
	AC Pol UUID, cont.	Source (Dst. Country						
	Dst. Country, cont.	Web Application ID							
	Web App. ID, cont.	Client Application ID							
	Client App. ID, cont.	Security Context							
		Security Context, continued							
		Security Context, continued							
		Security Context, continued							
	Security Cont., cont.	SSL Certificate Fingerprint							
		SSL Certificate Fingerprint, continued							
		SSL Certificate Fingerprint, continued							
		SSL Certificate Fingerprint, continued							
	SSL Certificate Fingerprint, continued								

Byte	0	1	2	3		
Bit	0 1 2 3 4 5 6 7	$\begin{array}{c ccccccccccccccccccccccccccccccccccc$	$\begin{array}{cccccccccccccccccccccccccccccccccccc$	$\begin{array}{cccccccccccccccccccccccccccccccccccc$		
	SSL Cert. Fpt., cont.	SSL Actu	al Action	SSL Flow Status		
Archive SHA	SSL Flow Stat., cont.		String Block Type (0)			
	Str. Blk Type, cont.	String Length				
	Str. Length, cont.	Archive SHA				
Archive Name	String Block Type (0)					
	String Block Length					
	Archive Name					
	Archive Depth					

The following table describes the fields in the file event data block.

Table B-47File Event Data Block for 5.4.x Fields
--

Field	Data Type	Description
File Event Block Type	uint32	Initiates whether file event data block. This value is always 46.
File Event Block Length	uint32	Total number of bytes in the file event block, including eight bytes for the file event block type and length fields, plus the number of bytes of data that follows.
Device ID	uint32	ID for the device that generated the event.
Connection Instance	uint16	Snort instance on the device that generated the event. Used to link the event with a connection or intrusion event.
Connection Counter	uint16	Value used to distinguish between connection events that happen during the same second.
Connection Timestamp	uint32	UNIX timestamp (seconds since 01/01/1970) of the associated connection event.
File Event Timestamp	uint32	UNIX timestamp (seconds since 01/01/1970) of when the file type is identified and the file event generated.
Source IP Address	uint8[16]	IPv4 or IPv6 address for the source of the connection.
Destination IP Address	uint8[16]	IPv4 or IPv6 address for the destination of the connection.

Field	Data Type	Description
Disposition	uint8	The malware status of the file. Possible values include:
		• 1 — CLEAN The file is clean and does not contain malware.
		• 2 — UNKNOWN It is unknown whether the file contains malware.
		• 3 — MALWARE The file contains malware.
		• 4 — UNAVAILABLE The software was unable to send a request to the Cisco cloud for a disposition, or the Cisco cloud services did not respond to the request.
		• 5 — CUSTOM SIGNATURE The file matches a user-defined hash, and is treated in a fashion designated by the user.
SPERO Disposition	uint8	Indicates whether the SPERO signature was used in file analysis. If the value is 1, 2, or 3, SPERO analysis was used. If there is any other value SPERO analysis was not used.
File Storage Status	uint8	The storage status of the file. Possible values are:
		• 1 — File Stored
		• 2 — File Stored
		• 3 — Unable to Store File
		• 4 — Unable to Store File
		• 5 — Unable to Store File
		• 6 — Unable to Store File
		• 7 — Unable to Store File
		• 8 — File Size is Too Large
		• 9 — File Size is Too Small
		• 10 — Unable to Store File
		• 11 — File Not Stored, Disposition Unavailable

TADIE B-47 FILE EVENT DATA BLOCK TOR 5.4.X FIELDS (CONTINUED)	Table B-47	File Event Data Block for 5.4.x Fields (continued)
---	------------	--

Field	Data Type	Description
File Analysis Status	uint8	Indicates whether the file was sent for dynamic analysis. Possible values are:
		• 0 — File Not Sent for Analysis
		• 1 — Sent for Analysis
		• 2 — Sent for Analysis
		• 4 — Sent for Analysis
		• 5 — Failed to Send
		• 6 — Failed to Send
		• 7 — Failed to Send
		• 8 — Failed to Send
		• 9 — File Size is Too Small
		• 10 — File Size is Too Large
		• 11 — Sent for Analysis
		• 12 — Analysis Complete
		• 13 — Failure (Network Issue)
		• 14 — Failure (Rate Limit)
		• 15 — Failure (File Too Large)
		• 16 — Failure (File Read Error)
		• 17 — Failure (Internal Library Error)
		• 19 — File Not Sent, Disposition Unavailable
		• 20 — Failure (Cannot Run File)
		• 21 — Failure (Analysis Timeout)
		• 22 — Sent for Analysis
		• 23 — File Not Supported

 Table B-47
 File Event Data Block for 5.4.x Fields (continued)

Field	Data Type	Description
Archive File Status	uint8	The status of an archive being inspected. Can have the following values:
		• 0 — N/A — File is not being inspected as an archive
		• 1 — Pending — Archive is being inspected
		• 2 — Extracted — Successfully inspected without any problems
		• 3 — Failed — Failed to inspect, insufficient system resources
		• 4 — Depth Exceeded — Successful, but archive exceeded the nested inspection depth
		• 5 — Encrypted — Partially Successful, Archive was or contains an archive that is encrypted
		• 6 — Not Inspectable — Partially Successful, File is possibly Malformed or Corrupt
Threat Score	uint8	A numeric value from 0 to 100 based on the potentially malicious behaviors observed during dynamic analysis.
Action	uint8	The action taken on the file based on the file type. Can have the following values:
		• 1 — Detect
		• 2 — Block
		• 3 — Malware Cloud Lookup
		• 4 — Malware Block
		• 5 — Malware Allow List
		• 6 — Cloud Lookup Timeout
		• 7 — Custom Detection
		• 8 — Custom Detection Block
		• 9 — Archive Block (Depth Exceeded)
		• 10 — Archive Block (Encrypted)
		• 11 — Archive Block (Failed to Inspect)
SHA Hash	uint8[32]	SHA-256 hash of the file, in binary format.
File Type ID	uint32	ID number that maps to the file type. The meaning of this field is transmitted in the metadata with this event. See AMP for Endpoints File Type Metadata, page 3-39 for more information.
File Name	string	Name of the file.
File Size	uint64	Size of the file in bytes.

Table B-47 File Event Data Block for 5.4.x Fields (continued)

Field	Data Type	Description
Direction	uint8	Value that indicates whether the file was uploaded or downloaded. Can have the following values:
		• 1 — Download
		• 2 — Upload
		Currently the value depends on the protocol (for example, if the connection is HTTP it is a download).
Application ID	uint32	ID number that maps to the application using the file transfer.
User ID	uint32	ID number for the user logged into the destination host, as identified by the system.
URI	string	Uniform Resource Identifier (URI) of the connection.
Signature	string	SHA-256 hash of the file, in string format.
Source Port	uint16	Port number for the source of the connection.
Destination Port	uint16	Port number for the destination of the connection.
Protocol	uint8	IANA protocol number specified by the user. For example:1 — ICMP
		• 4 — IP
		• 6 — TCP
		• 17 — UDP
	1.05161	This is currently only TCP.
Access Control Policy UUID	uint8[16]	Unique identifier for the access control policy that triggered the event.
Source Country	uint16	Code for the country of the source host.
Destination Country	uint16	Code for the country of the destination host.
Web Application ID	uint32	The internal identification number for the web application, if applicable.
Client Application ID	uint32	The internal identification number for the client application, if applicable.
Security Context	uint8(16)	ID number for the security context (virtual firewall) that the traffic passed through. Note that the system only populates this field for ASA FirePOWER devices in multi-context mode.
SSL Certificate Fingerprint	uint8[20]	SHA1 hash of the SSL Server certificate.

 Table B-47
 File Event Data Block for 5.4.x Fields (continued)

Field	Data Type	Description
SSL Actual Action	uint16	The action performed on the connection based on the SSL Rule. This may differ from the expected action, as the action as specified in the rule may be impossible. Possible values include:
		• 0 — 'Unknown'
		• 1 — 'Do Not Decrypt'
		• 2 — 'Block'
		• 3 — 'Block With Reset'
		• 4 — 'Decrypt (Known Key)'
		• 5 — 'Decrypt (Replace Key)'
		• 6 — 'Decrypt (Resign)'

Table B-47 File Event Data Block for 5.4.x Fields (continued)	Table B-47	File Event Data Block for 5.4.x Fields (continued)
---	------------	--

Field	Data Type	Description
SSL Flow Status	uint16	Status of the SSL Flow. These values describe the
		reason behind the action taken or the error message
		seen. Possible values include:
		• 0 — 'Unknown'
		• 1 — 'No Match'
		• 2 — 'Success'
		• 3 — 'Uncached Session'
		• 4 — 'Unknown Cipher Suite'
		• 5 — 'Unsupported Cipher Suite'
		• 6 — 'Unsupported SSL Version'
		• 7 — 'SSL Compression Used'
		• 8 — 'Session Undecryptable in Passive Mode'
		• 9 — 'Handshake Error'
		• 10 — 'Decryption Error'
		• 11 — 'Pending Server Name Category Lookup'
		• 12 — 'Pending Common Name Category Lookup'
		• 13 — 'Internal Error'
		• 14 — 'Network Parameters Unavailable'
		• 15 — 'Invalid Server Certificate Handle'
		• 16 — 'Server Certificate Fingerprint Unavailable'
		• 17 — 'Cannot Cache Subject DN'
		• 18 — 'Cannot Cache Issuer DN'
		• 19 — 'Unknown SSL Version'
		• 20 — 'External Certificate List Unavailable'
		• 21 — 'External Certificate Fingerprint Unavailable'
		• 22 — 'Internal Certificate List Invalid'
		• 23 — 'Internal Certificate List Unavailable'
		• 24 — 'Internal Certificate Unavailable'
		• 25 — 'Internal Certificate Fingerprint Unavailable'
		• 26 — 'Server Certificate Validation Unavailable'
		• 27 — 'Server Certificate Validation Failure'
		• 28 — 'Invalid Action'
String Block Type	uint32	Initiates a String data block containing the Archive SHA This value is always 0.

 Table B-47
 File Event Data Block for 5.4.x Fields (continued)

Field	Data Type	Description
String Block Length	uint32	The number of bytes included in the Archive SHA String data block, including eight bytes for the block type and header fields plus the number of bytes in the intrusion policy name.
Archive SHA	string	SHA1 hash of the parent archive in which the file is contained.
String Block Type	uint32	Initiates a String data block containing the Archive Name. This value is always 0.
String Block Length	uint32	The number of bytes included in the Archive Name String data block, including eight bytes for the block type and header fields plus the number of bytes in the intrusion policy name.
Archive Name	string	Name of the parent archive.
Archive Depth	uint8	Number of layers in which the file is nested. For example, if a text file is in a zip archive, this has a value of 1.

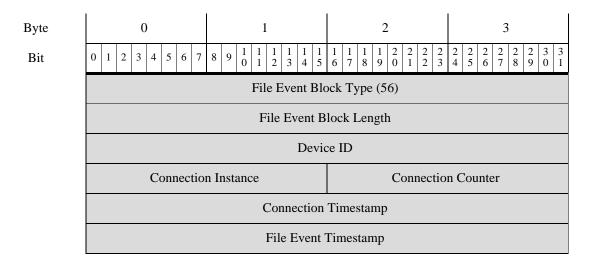
 Table B-47
 File Event Data Block for 5.4.x Fields (continued)

File Event for 6.x

The File Event data block contains information on files that are sent over the network. This includes the connection information, whether the file is malware, and specific information to identify the file. The file event has a block type of 56 in the series 2 group of blocks. It supersedes block type 46 and is superseded by block type 79. Fields for ISE integration, file analysis, local malware analysis, and capacity handling statuses have been added.

You request file event records by setting the file event flag—bit 30 in the Request Flags field—in the request message with an event version of 5 and an event code of 111. See Request Flags, page 2-11. If you enable bit 23, an extended event header is included in the record.

The following graphic shows the structure of the File Event data block.



Byte	0	1	2	3
Bit	0 1 2 3 4 5 6 7	$8 \ 9 \ \frac{1}{0} \ \frac{1}{1} \ \frac{1}{2} \ \frac{1}{3} \ \frac{1}{4} \ \frac{1}{5}$	$\begin{array}{cccccccccccccccccccccccccccccccccccc$	$\begin{array}{c ccccccccccccccccccccccccccccccccccc$
	Source IP Address			
	Source IP Address, continued			
		Source IP Add	ress, continued	
		Source IP Add	ress, continued	
		Destination	IP Address	
		Destination IP Ac	ldress, continued	
		Destination IP Ac	ddress, continued	
		Destination IP Ac	ldress, continued	
	Disposition	SPERO Disposition	File Storage Status	File Analysis Status
	Local Malware Analysis Stat.Archive File StatusThreat ScoreAction			Action
	SHA Hash			
	SHA Hash, continued			
	SHA Hash, continued			
	SHA Hash, continued			
	SHA Hash, continued			
	SHA Hash, continued			
	SHA Hash, continued			
	SHA Hash, continued			
	File Type ID			
File Name	String Block Type (0)			
	String Block Length			
	File Name			
		File	Size	
		File Size,	continued	
	Direction		Application ID	

Byte	0	1 2 3
Bit	0 1 2 3 4 5 6 7	8 9 1 1 1 1 1 1 1 1 1 2 2 2 2 2 2 2 2 2 2 2 2 2 2 2 3 3 3 3 1 1 1 1 1 2 2 2 2 2 2 2 2 3 3 3 1 1 1 1 2 3
	App ID, cont.	User ID
URI	User ID, cont.	String Block Type (0)
	String Block Type (0), cont.	String Block Length
	String Block Length, cont.	URI
Signature		String Block Type (0)
		String Block Length
		Signature
	Source	e Port Destination Port
	Protocol	Access Control Policy UUID
		Access Control Policy UUID, continued
		Access Control Policy UUID, continued
		Access Control Policy UUID, continued
	AC Pol UUID, cont.	Source Country Dst. Country
	Dst. Country, cont.	Web Application ID
	Web App. ID, cont.	Client Application ID
	Client App. ID, cont.	Security Context
		Security Context, continued
		Security Context, continued
		Security Context, continued
	Security Cont., cont.	SSL Certificate Fingerprint
		SSL Certificate Fingerprint, continued

Byte	0	1	2	3
Bit	0 1 2 3 4 5 6 7	8	$\begin{array}{cccccccccccccccccccccccccccccccccccc$	$\begin{array}{cccccccccccccccccccccccccccccccccccc$
	SSL Cert. Fpt., cont.	SSL Actu	al Action	SSL Flow Status
Archive SHA	SSL Flow Stat., cont.		String Block Type (0)	
	Str. Blk Type, cont.		String Length	
	Str. Length, cont.		Archive SHA	
Archive Name	String Block Type (0)			
	String Block Length			
	Archive Name			
	Archive Depth HTTP Response Code			
	HTTP Response Code			

The following table describes the fields in the file event data block.

 Table B-48
 File Event Data Block for 6.x Fields

Field	Data Type	Description
File Event Block Type	uint32	Initiates whether file event data block. This value is always 56.
File Event Block Length	uint32	Total number of bytes in the file event block, including eight bytes for the file event block type and length fields, plus the number of bytes of data that follows.
Device ID	uint32	ID for the device that generated the event.
Connection Instance	uint16	Snort instance on the device that generated the event. Used to link the event with a connection or intrusion event.
Connection Counter	uint16	Value used to distinguish between connection events that happen during the same second.
Connection Timestamp	uint32	UNIX timestamp (seconds since 01/01/1970) of the associated connection event.
File Event Timestamp	uint32	UNIX timestamp (seconds since 01/01/1970) of when the file type is identified and the file event generated.
Source IP Address	uint8[16]	IPv4 or IPv6 address for the source of the connection.
Destination IP Address	uint8[16]	IPv4 or IPv6 address for the destination of the connection.

Field	Data Type	Description
Disposition	uint8	The malware status of the file. Possible values include:
		• 1 — CLEAN The file is clean and does not contain malware.
		• 2 — UNKNOWN It is unknown whether the file contains malware.
		• 3 — MALWARE The file contains malware.
		• 4 — UNAVAILABLE The software was unable to send a request to the AMP cloud for a disposition, or the AMP cloud services did not respond to the request.
		• 5 — CUSTOM SIGNATURE The file matches a user-defined hash, and is treated in a fashion designated by the user.
SPERO Disposition	uint8	Indicates whether the SPERO signature was used in file analysis. If the value is 1, 2, or 3, SPERO analysis was used. If there is any other value SPERO analysis was not used.
File Storage Status	uint8	The storage status of the file. Possible values are:
		• 1 — File Stored
		• 2 — File Stored
		• 3 — Unable to Store File
		• 4 — Unable to Store File
		• 5 — Unable to Store File
		• 6 — Unable to Store File
		• 7 — Unable to Store File
		• 8 — File Size is Too Large
		• 9 — File Size is Too Small
		• 10 — Unable to Store File
		• 11 — File Not Stored, Disposition Unavailable

Field	Data Type	Description
File Analysis Status	uint8	Indicates whether the file was sent for dynamic analysis. Possible values are:
		• 0 — File Not Sent for Analysis
		• 1 — Sent for Analysis
		• 2 — Sent for Analysis
		• 4 — Sent for Analysis
		• 5 — Failed to Send
		• 6 — Failed to Send
		• 7 — Failed to Send
		• 8 — Failed to Send
		• 9 — File Size is Too Small
		• 10 — File Size is Too Large
		• 11 — Sent for Analysis
		• 12 — Analysis Complete
		• 13 — Failure (Network Issue)
		• 14 — Failure (Rate Limit)
		• 15 — Failure (File Too Large)
		• 16 — Failure (File Read Error)
		• 17 — Failure (Internal Library Error)
		• 19 — File Not Sent, Disposition Unavailable
		• 20 — Failure (Cannot Run File)
		• 21 — Failure (Analysis Timeout)
		• 22 — Sent for Analysis
		• 23 —File Transmit File Capacity Handled — File capacity handled (stored on the sensor) because file could not be submitted to the sandbox for analysis
		• 25 — File Transmit Server Limited Exceeded Capacity Handled — File capacity handled due to rate limiting on server
		• 26 — Communication Failure — File capacity handled due to cloud connectivity failure
		• 27 — Not Sent — File not sent due to configuration
		• 28 — Preclass No Match — File not sent for dynamic analysis since pre-classification didn't find any embedded or suspicious object in the file
		• 29 — Transmit Sent Sandbox Private Cloud — File sent to the private cloud for dynamic analysis
		• 30 — Transmit Not Send Sendbox Private Cloud - File not send to the private cloud for analysis

 Table B-48
 File Event Data Block for 6.x Fields (continued)

Field	Data Type	Description
Local Malware Analysis Status	uint8	The malware analysis status of the file. Possible values are:
		• 0 — File not Analyzed
		• 1 — Analysis Done
		• 2 — Analysis Failed
		• 3 — Manual Analysis Request
Archive File Status	uint8	The status of an archive being inspected. Can have the following values:
		• 0 — N/A — File is not being inspected as an archive
		• 1 — Pending — Archive is being inspected
		• 2 — Extracted — Successfully inspected without any problems
		• 3 — Failed — Failed to inspect, insufficient system resources
		• 4 — Depth Exceeded — Successful, but archive exceeded the nested inspection depth
		• 5 — Encrypted — Partially Successful, Archive was or contains an archive that is encrypted
		• 6 — Not Inspectable — Partially Successful, File is possibly Malformed or Corrupt
Threat Score	uint8	A numeric value from 0 to 100 based on the potentially malicious behaviors observed during dynamic analysis.
Action	uint8	The action taken on the file based on the file type. Can have the following values:
		• 1 — Detect
		• 2 — Block
		• 3 — Malware Cloud Lookup
		• 4 — Malware Block
		• 5 — Malware Allow List
		• 6 — Cloud Lookup Timeout
		• 7 — Custom Detection
		• 8 — Custom Detection Block
		• 9 — Archive Block (Depth Exceeded)
		• 10 — Archive Block (Encrypted)
		• 11 — Archive Block (Failed to Inspect)
SHA Hash	uint8[32]	SHA-256 hash of the file, in binary format.

Table B-48 File Event Data Block for 6.x Fields (continued)

Field	Data Type	Description
File Type ID	uint32	ID number that maps to the file type. The meaning of this field is transmitted in the metadata with this event. See AMP for Endpoints File Type Metadata, page 3-39 for more information.
File Name	string	Name of the file.
File Size	uint64	Size of the file in bytes.
Direction	uint8	Value that indicates whether the file was uploaded or downloaded. Can have the following values:
		• 1 — Download
		• 2 — Upload
		Currently the value depends on the protocol (for example, if the connection is HTTP it is a download).
Application ID	uint32	ID number that maps to the application using the file transfer.
User ID	uint32	ID number for the user logged into the destination host, as identified by the system.
URI	string	Uniform Resource Identifier (URI) of the connection.
Signature	string	SHA-256 hash of the file, in string format.
Source Port	uint16	Port number for the source of the connection.
Destination Port	uint16	Port number for the destination of the connection.
Protocol	uint8	IANA protocol number specified by the user. For example:
		• 1 — ICMP
		• 4 — IP
		• 6 — TCP
		• 17 — UDP
		This is currently only TCP.
Access Control Policy UUID	uint8[16]	Unique identifier for the access control policy that triggered the event.
Source Country	uint16	Code for the country of the source host.
Destination Country	uint16	Code for the country of the destination host.
Web Application ID	uint32	The internal identification number for the web application, if applicable.
Client Application ID	uint32	The internal identification number for the client application, if applicable.
Security Context	uint8(16)	ID number for the security context (virtual firewall) that the traffic passed through. Note that the system only populates this field for ASA FirePOWER devices in multi-context mode.

 Table B-48
 File Event Data Block for 6.x Fields (continued)

Field	Data Type	Description
SSL Certificate Fingerprint	uint8[20]	SHA1 hash of the SSL Server certificate.
SSL Actual Action	uint16	The action performed on the connection based on the SSL Rule. This may differ from the expected action, as the action as specified in the rule may be impossible. Possible values include:
		• 0 — 'Unknown'
		• 1 — 'Do Not Decrypt'
		• 2 — 'Block'
		• 3 — 'Block With Reset'
		• 4 — 'Decrypt (Known Key)'
		• 5 — 'Decrypt (Replace Key)'
		• 6 — 'Decrypt (Resign)'

 Table B-48
 File Event Data Block for 6.x Fields (continued)

Field	Data Type	Description
SSL Flow Status	uint16	Status of the SSL Flow. These values describe the
		reason behind the action taken or the error message
		seen. Possible values include:
		• 0 — 'Unknown'
		• 1 — 'No Match'
		• 2 — 'Success'
		• 3 — 'Uncached Session'
		• 4 — 'Unknown Cipher Suite'
		• 5 — 'Unsupported Cipher Suite'
		• 6 — 'Unsupported SSL Version'
		• 7 — 'SSL Compression Used'
		• 8 — 'Session Undecryptable in Passive Mode'
		• 9 — 'Handshake Error'
		• 10 — 'Decryption Error'
		• 11 — 'Pending Server Name Category Lookup'
		• 12 — 'Pending Common Name Category Lookup'
		• 13 — 'Internal Error'
		• 14 — 'Network Parameters Unavailable'
		• 15 — 'Invalid Server Certificate Handle'
		• 16 — 'Server Certificate Fingerprint Unavailable'
		• 17 — 'Cannot Cache Subject DN'
		• 18 — 'Cannot Cache Issuer DN'
		• 19 — 'Unknown SSL Version'
		• 20 — 'External Certificate List Unavailable'
		• 21 — 'External Certificate Fingerprint Unavailable'
		• 22 — 'Internal Certificate List Invalid'
		• 23 — 'Internal Certificate List Unavailable'
		• 24 — 'Internal Certificate Unavailable'
		• 25 — 'Internal Certificate Fingerprint Unavailable'
		• 26 — 'Server Certificate Validation Unavailable'
		• 27 — 'Server Certificate Validation Failure'
		• 28 — 'Invalid Action'
String Block Type	uint32	Initiates a String data block containing the Archive SHA This value is always 0.

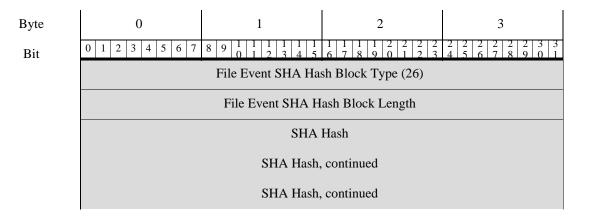
Field	Data Type	Description
String Block Length	uint32	The number of bytes included in the Archive SHA String data block, including eight bytes for the block type and header fields plus the number of bytes in the intrusion policy name.
Archive SHA	string	SHA1 hash of the parent archive in which the file is contained.
String Block Type	uint32	Initiates a String data block containing the Archive Name. This value is always 0.
String Block Length	uint32	The number of bytes included in the Archive Name String data block, including eight bytes for the block type and header fields plus the number of bytes in the intrusion policy name.
Archive Name	string	Name of the parent archive.
Archive Depth	uint8	Number of layers in which the file is nested. For example, if a text file is in a zip archive, this has a value of 1.
HTTP Response Code	uint32	HTTP Response Code

 Table B-48
 File Event Data Block for 6.x Fields (continued)

File Event SHA Hash for 5.1.1-5.2.x

The eStreamer service uses the File Event SHA Hash data block to contain metadata of the mapping of the SHA hash of a file to its filename. The block type is 26 in the series 2 list of data blocks. It can be requested if file log events have been requested in the extended requests—event code 111—and either bit 20 is set or metadata is requested with an event version of 4 and an event code of 21.

The following diagram shows the structure of a file event hash data block:



	SHA Hash, continued
	SHA Hash, continued
File Name	String Block Type (0)
	String Block Length
	File Name or Disposition

The following table describes the fields in the file event SHA hash data block.

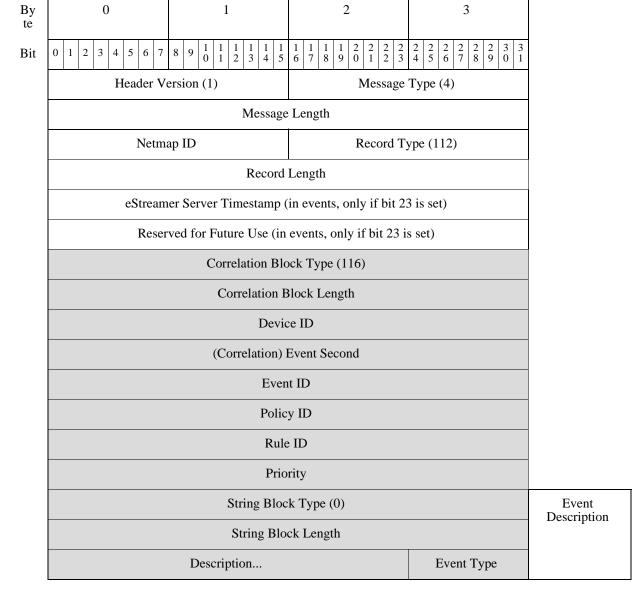
Table B-49	File Event SHA Hash 5.1.1-5.2.x Data Block Fields
------------	---

Field	Data Type	Description	
File Event SHA Hash Block Type	uint32	Initiates a File Event SHA Hash block. This value is always 26.	
File Event SHA Hash Block Length	uint32	Total number of bytes in the File Event SHA Hash block, including eight bytes for the File Event SHA Hash block type and length fields, plus the number of bytes of data that follows.	
SHA Hash	uint8[32]	The SHA-256 hash of the file in binary format.	
String Block Type	uint32	Initiates a String data block containing the descriptive name associated with the file. This value is always 0.	
String Block Length	uint32	The number of bytes included in the name String data block, including eight bytes for the block type and header fields plus the number of bytes in the Name field.	
File Name or Disposition	string	The descriptive name or disposition of the file. If the file is clean, this value is clean. If the file's disposition is unknown, the value is Neutral. If the file contains malware, the file name is given.	

Legacy Correlation Event Data Structures

The following topics describe other legacy correlation (compliance) data structures:

- Correlation Event for 5.0 5.0.2, page B-301
- Correlation Event for 5.1-5.3.x, page B-308



Correlation Event for 5.0 - 5.0.2

Correlation events (called compliance events in pre-5.0 versions) contain information about correlation policy violations. This message uses the standard eStreamer message header and specifies a record type of 112, followed by a correlation data block of type 116. Data block type 116 differs from its predecessor (block type 107) in including additional information about the associated security zone and interface.

You can request 5.0 correlation events from eStreamer only by extended request, for which you request event type code 31 and version code 7 in the Stream Request message (see <u>Submitting Extended</u> <u>Requests</u>, page 2-4 for information about submitting extended requests). You can optionally enable bit 23 in the flags field of the initial event stream request message, to include the extended event header. You can also enable bit 20 in the flags field to include user metadata.

Note that the record structure includes a String block type, which is a block in series 1. For information about series 1 blocks, see Understanding Discovery (Series 1) Blocks, page 4-62.

1

By te	0	1	2	3	
Bit	0 1 2 3 4 5 6 7	$\begin{array}{c ccccccccccccccccccccccccccccccccccc$	$\begin{array}{cccccccccccccccccccccccccccccccccccc$	$\begin{array}{c ccccccccccccccccccccccccccccccccccc$	
		Event De	evice ID		
		Signat	ure ID		
		Signature G	enerator ID		
		(Trigger) Ev	vent Second		
		(Trigger) Even	t Microsecond		
		Even	t ID		
		Event Defi	ned Mask		
	Event Impact Flags	IP Protocol	Network	Protocol	
		Source	ce IP		
	Source Host Type	Source V	LAN ID	Source OS Fprt UUID	Source OS Fprt UUID
		Source OS Fingerpri	nt UUID, continued		
		Source OS Fingerpri	nt UUID, continued		
		Source OS Fingerpri	nt UUID, continued		
	Source O	S Fingerprint UUID, c	ontinued	Source Criticality	
	Source Criticality, cont				
	Source User ID, cont	Source Port		Source Server ID	
	Sou	arce Server ID, continu	ed	Destination IP	
	Destination IP, continued Dest. Host Type				
	Dest. VLAN ID Destination OS Fingerprint U			ingerprint UUID	Dest OS Fingerprint
	Destination OS Fingerprint UUID, continued			ŬUID	
]				
]				
	Destination OS F conti				

I

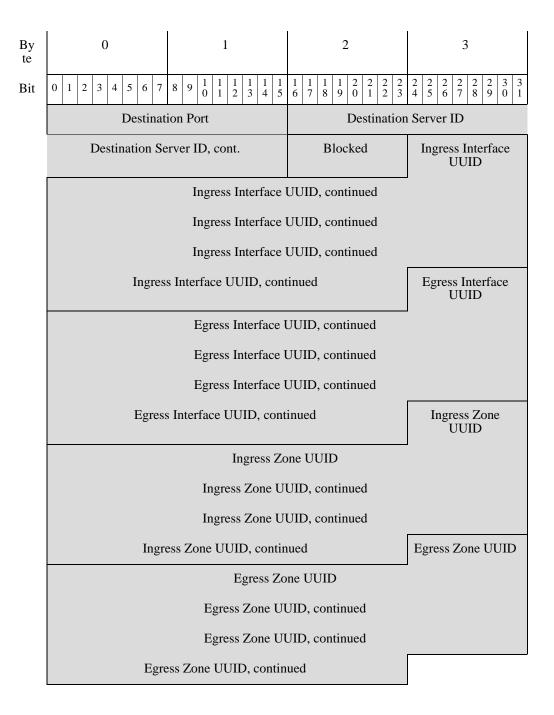


Table B-50 Correlation Event 5.0 - 5.0.2 Data Fields

Field	Data Type	Description
Correlation Block Type	uint32	Indicates a correlation event data block follows. This field always has a value of 107. See Understanding Discovery (Series 1) Blocks, page 4-62.
Correlation Block Length	uint32	Length of the correlation data block, which includes 8 bytes for the correlation block type and length plus the correlation data that follows.

Field	Data Type	Description	
Device ID	uint32	Internal identification number of the managed device or Defense Center that generated the correlation event. A value of zero indicates the Defense Center. You can obtain managed device names by requesting Version 3 metadata. See Managed Device Record Metadata, page 3-34 for more information.	
(Correlation) Event Second	uint32	UNIX timestamp indicating the time that the correlation event was generated (in seconds from 01/01/1970).	
Event ID	uint32	Correlation event identification number.	
Policy ID	uint32	Identification number of the correlation policy that was violated. See Service Record, page 4-15 for information about how to obtain policy identification numbers from the database.	
Rule ID	uint32	Identification number of the correlation rule that triggered to violate the policy. See Service Record, page 4-15 for information about how to obtain policy identification numbers from the database.	
Priority	uint32	Priority assigned to the event. This is an integer value from 0 to 5.	
String Block Type	uint32	Initiates a string data block that contains the correlation violation event description. This value is always set to 0. For more information about string blocks, see String Data Block, page 4-71.	
String Block Length	uint32	Number of bytes in the event description string block, which includes four bytes for the string block type and four bytes for the string block length, plus the number of bytes in the description.	
Description	string	Description of the correlation event.	
Event Type	uint8	Indicates whether the correlation event was triggered by an intrusion, host discovery, or user event: • 1 — Intrusion	
		• 2 — Host discovery	
		• 3 — User	
Event Device ID	uint32	Identification number of the device that generated the event that triggered the correlation event. You can obtain device name by requesting Version 3 metadata. See Managed Device Record Metadata, page 3-34 for more information.	
Signature ID	uint32	If the event was an intrusion event, indicates the rule identification number that corresponds with the event. Otherwise, the value is 0.	
Signature Generator ID	uint32	If the event was an intrusion event, indicates the ID number of the Firepower System preprocessor or rules engine that generated the event.	
(Trigger) Event Second	uint32	UNIX timestamp indicating the time of the event that triggered the correlation policy rule (in seconds from 01/01/1970).	
(Trigger) Event Microsecond	uint32	Microsecond (one millionth of a second) increment that the event was detected.	
Event ID	uint32	Identification number of the event generated by the device.	

 Table B-50
 Correlation Event 5.0 - 5.0.2 Data Fields (continued)

Field	Data Type	Description	
Event Defined Mask	bits[32]	Set bits in this field indicate which of the fields that follow in the message are valid. See Table B-51 on page B-307 for a list of each bit value.	
Event Impact Flags	bits[8]	Impact flag value of the event. The low-order eight bits indicate the impact level. Values are:	
		• 0x01 (bit 0) — Source or destination host is in a network monitored by the system.	
		• 0x02 (bit 1) — Source or destination host exists in the network map.	
		• 0x04 (bit 2) — Source or destination host is running a server on the port in the event (if TCP or UDP) or uses the IP protocol.	
		• 0x08 (bit 3) — There is a vulnerability mapped to the operating system of the source or destination host in the event.	
		• 0x10 (bit 4) — There is a vulnerability mapped to the server detected in the event.	
		 0x20 (bit 5) — The event caused the managed device to drop the session (used only when the device is running in inline, switched, or routed deployment). Corresponds to blocked status in the Firepower System web interface. 	
		• 0x40 (bit 6) — The rule that generated this event contains rule metadata setting the impact flag to red (bit 6). The source or destination host is potentially compromised by a virus, trojan, or other piece of malicious software.	
		• 0x80 (bit 7) — There is a vulnerability mapped to the client detected in the event.	
		The following impact level values map to specific priorities on the Defense Center. An x indicates the value can be 0 or 1:	
		• (0, unknown): 00x00000	
		• red (1, vulnerable): xxxx1xxx, xxx1xxxx, x1xxxxxx, 1xxxxxxx	
		• orange (2, potentially vulnerable): 00x00111	
		• yellow (3, currently not vulnerable): 00x00011	
		• blue (4, unknown target): 00x00001	
IP Protocol	uint8	Identifier of the IP protocol associated with the event, if applicable.	
Network Protocol	uint16	Network protocol associated with the event, if applicable.	
Source IP	uint8[4]	IP address of the source host in the event, in IP address octets.	
Source Host	uint8	Source host's type:	
Туре		• 0 — Host	
		• 1 — Router	
		• 2 — Bridge	

 Table B-50
 Correlation Event 5.0 - 5.0.2 Data Fields (continued)

Field	Data Type	Description	
Source VLAN ID	uint16	Source host's VLAN identification number, if applicable.	
Source OS Fingerprint	uint8[16]	A fingerprint ID number that acts a unique identifier for the source host's operating system.	
UUID		See Service Record, page 4-15 for information about obtaining the values that map to the fingerprint IDs.	
Source	uint16	User-defined criticality value for the source host:	
Criticality		• 0 — None	
		• 1 — Low	
		• 2 — Medium	
		• 3 — High	
Source User ID	uint32	Identification number for the user logged into the source host, as identified by the system.	
Source Port	uint16	Source port in the event.	
Source Server ID	uint32	Identification number for the server running on the source host.	
Destination IP Address	uint8[4]	IP address of the destination host associated with the policy violation (if applicable). This value will be 0 if there is no destination IP address.	
Destination	uint8	Destination host's type:	
Host Type		• 0 — Host	
		• 1 — Router	
		• 2 — Bridge	
Destination VLAN ID	uint16	Destination host's VLAN identification number, if applicable.	
Destination OS Fingerprint	uint8[16]	A fingerprint ID number that acts as a unique identifier for the destination host's operating system.	
UUID		See Service Record, page 4-15 for information about obtaining the values that map to the fingerprint IDs.	
Destination	uint16	User-defined criticality value for the destination host:	
Criticality		• 0 — None	
		• 1 — Low	
		• 2 — Medium	
		• 3 — High	
Destination User ID	uint32	Identification number for the user logged into the destination host, as identified by the system.	
Destination Port	uint16	Destination port in the event.	
Destination Service ID	uint32	Identification number for the server running on the source host.	

 Table B-50
 Correlation Event 5.0 - 5.0.2 Data Fields (continued)

Field	Data Type	Description	
Blocked	uint8	Value indicating what happened to the packet that triggered the intrusion event.	
		• 0 — Intrusion event not dropped	
		• 1 — Intrusion event was dropped (drop when deployment is inline, switched, or routed)	
		• 2 — The packet that triggered the event would have been dropped, if the intrusion policy had been applied to a device in inline, switched, or routed deployment.	
Ingress Interface UUID	uint8[16]	An interface ID that acts as the unique identifier for the ingress interface associated with correlation event.	
Egress Interface UUID	uint8[16]	An interface ID that acts as the unique identifier for the egress interface associated with correlation event.	
Ingress Zone UUID	uint8[16]	A zone ID that acts as the unique identifier for the ingress security zone associated with correlation event.	
Egress Zone UUID	uint8[16]	A zone ID that acts as the unique identifier for the egress security zone associated with correlation event.	

 Table B-50
 Correlation Event 5.0 - 5.0.2 Data Fields (continued)

The following table describes each Event Defined Mask value.

Table B-51 Event Defined Values

Description	Mask Value
Event Impact Flags	0x0000001
IP Protocol	0x0000002
Network Protocol	0x0000004
Source IP	0x0000008
Source Host Type	0x0000010
Source VLAN ID	0x0000020
Source Fingerprint ID	0x0000040
Source Criticality	0x0000080
Source Port	0x00000100
Source Server	0x00000200
Destination IP	0x00000400
Destination Host Type	0x0000800
Destination VLAN ID	0x00001000
Destination Fingerprint ID	0x00002000
Destination Criticality	0x00004000
Destination Port	0x00008000
Destination Server	0x00010000

Γ

Description	Mask Value
Source User	0x00020000
Destination User	0x00040000

Table B-51 Event Defined Values (continued)

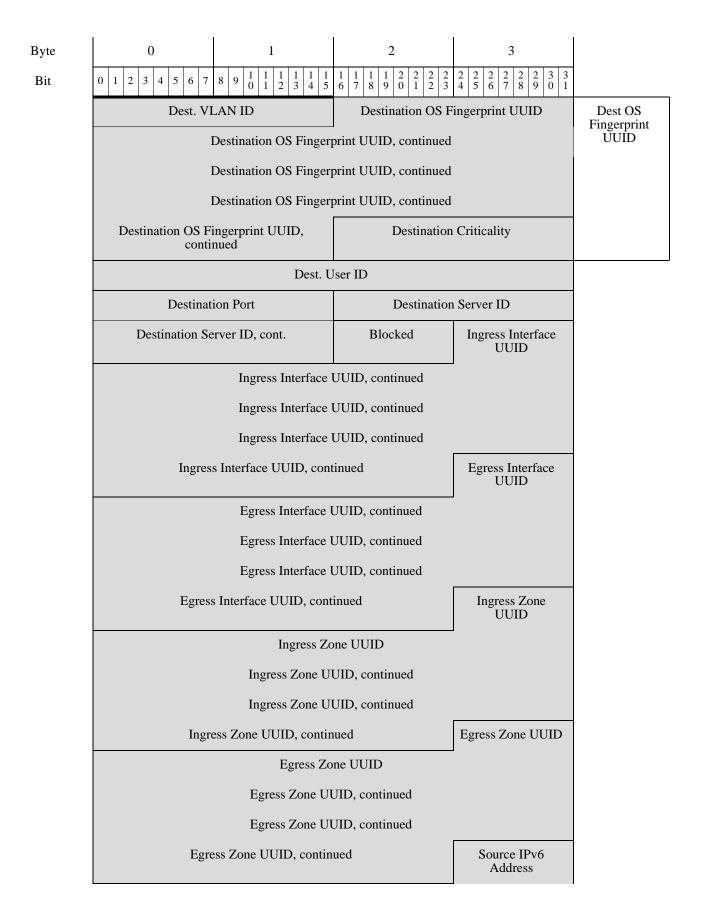
Correlation Event for 5.1-5.3.x

Correlation events (called compliance events in pre-5.0 versions) contain information about correlation policy violations. This message uses the standard eStreamer message header and specifies a record type of 112, followed by a correlation data block of type 128 in the series 1 set of data blocks. Data block type 128 differs from its predecessor (block type 116) in including IPv6 support.

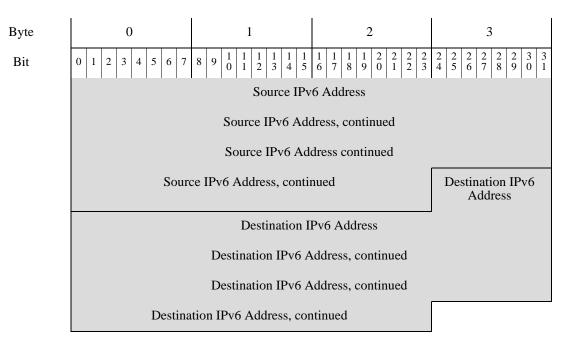
You can request 5.1-5.3.x correlation events from eStreamer only by extended request, for which you request event type code 31 and version code 8 in the Stream Request message (see Submitting Extended Requests, page 2-4 for information about submitting extended requests). You can optionally enable bit 23 in the flags field of the initial event stream request message, to include the extended event header. You can also enable bit 20 in the flags field to include user metadata.

Byte	0 1	2	3
Bit	0 1 2 3 4 5 6 7 8 9 1 1 1 1 1 1 1 1 5	$\begin{array}{cccccccccccccccccccccccccccccccccccc$	$\begin{array}{cccccccccccccccccccccccccccccccccccc$
	Header Version (1)	Message	Type (4)
	Message Length		
	Netmap ID	Record T	ype (112)
	Record	Length	
	eStreamer Server Timestamp	(in events, only if bit 23	3 is set)
	Reserved for Future Use (in events, only if bit 23 is set)		
	Correlation Block Type (128)		
	Correlation F	Block Length	
	Devie	ce ID	
	(Correlation)	Event Second	
	Event ID		
	Policy ID		
	Rule ID		
	Priority		

Byte	0	1	2	3	
Bit	0 1 2 3 4 5 6 7	8	$\begin{array}{cccccccccccccccccccccccccccccccccccc$	$\begin{array}{cccccccccccccccccccccccccccccccccccc$	
		String Bloc	k Type (0)		Event Description
		String Blo	ck Length		r
		Description		Event Type	
		Event De	evice ID		
		Signatu	ure ID		
		Signature G	enerator ID		
		(Trigger) Ev	vent Second		
		(Trigger) Even	t Microsecond		
	Event ID				
	Event Defined Mask				
	Event Impact Flags IP Protocol Network Protocol			Protocol	
		Source	ce IP		
	Source Host Type	Source V	LAN ID	Source OS Fprt UUID	Source OS Fprt UUID
		Source OS Fingerpri	nt UUID, continued		
		Source OS Fingerpri	nt UUID, continued		
		Source OS Fingerpri	nt UUID, continued		
	Source O	S Fingerprint UUID, c	ontinued	Source Criticality	
	Source Criticality, cont		Source User ID		
	Source User ID, cont	Source	e Port	Source Server ID	
	Sou	rce Server ID, continu	ed	Destination IP	
	D	estination IP, continue	d	Dest. Host Type	



ſ



Note that the record structure includes a String block type, which is a block in series 1. For information about series 1 blocks, see Understanding Discovery (Series 1) Blocks, page 4-62.

Field	Data Type	Description
Correlation Block Type	uint32	Indicates a correlation event data block follows. This field always has a value of 128. See Understanding Discovery (Series 1) Blocks, page 4-62.
Correlation Block Length	uint32	Length of the correlation data block, which includes 8 bytes for the correlation block type and length plus the correlation data that follows.
Device ID	uint32	Internal identification number of the managed device or Defense Center that generated the correlation event. A value of zero indicates the Defense Center. You can obtain managed device names by requesting Version 3 metadata. See Managed Device Record Metadata, page 3-34 for more information.
(Correlation) Event Second	uint32	UNIX timestamp indicating the time that the correlation event was generated (in seconds from 01/01/1970).
Event ID	uint32	Correlation event identification number.
Policy ID	uint32	Identification number of the correlation policy that was violated. See Service Record, page 4-15 for information about how to obtain policy identification numbers from the database.
Rule ID	uint32	Identification number of the correlation rule that triggered to violate the policy. See Service Record, page 4-15 for information about how to obtain policy identification numbers from the database.
Priority	uint32	Priority assigned to the event. This is an integer value from 0 to 5.

Field	Data Type	Description
String Block Type	uint32	Initiates a string data block that contains the correlation violation event description. This value is always set to 0. For more information about string blocks, see String Data Block, page 4-71.
String Block Length	uint32	Number of bytes in the event description string block, which includes four bytes for the string block type and four bytes for the string block length, plus the number of bytes in the description.
Description	string	Description of the correlation event.
Event Type	uint8	Indicates whether the correlation event was triggered by an intrusion, host discovery, or user event:
		• 1 — Intrusion
		• 2 — Host discovery
		• 3 — User
Event Device ID	uint32	Identification number of the device that generated the event that triggered the correlation event. You can obtain device name by requesting Version 3 metadata. See Managed Device Record Metadata, page 3-34 for more information.
Signature ID	uint32	If the event was an intrusion event, indicates the rule identification number that corresponds with the event. Otherwise, the value is 0.
Signature Generator ID	uint32	If the event was an intrusion event, indicates the ID number of the Firepower System preprocessor or rules engine that generated the event.
(Trigger) Event Second	uint32	UNIX timestamp indicating the time of the event that triggered the correlation policy rule (in seconds from 01/01/1970).
(Trigger) Event Microsecond	uint32	Microsecond (one millionth of a second) increment that the event was detected.
Event ID	uint32	Identification number of the event generated by the Cisco device.
Event Defined Mask	bits[32]	Set bits in this field indicate which of the fields that follow in the message are valid. See Table B-51 on page B-307 for a list of each bit value.

 Table B-52
 Correlation Event 5.1-5.3.x Data Fields (continued)

Field	Data Type	Description
Event Impact Flags	bits[8]	Impact flag value of the event. The low-order eight bits indicate the impact level. Values are:
		• 0x01 (bit 0) — Source or destination host is in a network monitored by the system.
		• 0x02 (bit 1) — Source or destination host exists in the network map.
		• 0x04 (bit 2) — Source or destination host is running a server on the port in the event (if TCP or UDP) or uses the IP protocol.
		• 0x08 (bit 3) — There is a vulnerability mapped to the operating system of the source or destination host in the event.
		• 0x10 (bit 4) — There is a vulnerability mapped to the server detected in the event.
		• 0x20 (bit 5) — The event caused the managed device to drop the session (used only when the device is running in inline, switched or routed deployment). Corresponds to blocked status in the Firepower System web interface.
		• 0x40 (bit 6) — The rule that generated this event contains rule metadata setting the impact flag to red. The source or destination host is potentially compromised by a virus, trojan, or other piece of malicious software.
		• 0x80 (bit 7) — There is a vulnerability mapped to the client detected in the event. (version 5.0+ only)
		The following impact level values map to specific priorities on the Defense Center. An x indicates the value can be 0 or 1:
		• (0, unknown): 00x00000
		• red (1, vulnerable): xxxx1xxx, xxx1xxxx, x1xxxxxx, 1xxxxxxx (version 5.0+ only)
		• orange (2, potentially vulnerable): 00x0011x
		• yellow (3, currently not vulnerable): 00x0001x
		• blue (4, unknown target): 00x00001
IP Protocol	uint8	Identifier of the IP protocol associated with the event, if applicable.
Network Protocol	uint16	Network protocol associated with the event, if applicable.
Source IP Address	uint8[4]	This field is reserved but no longer populated. The Source IPv4 address is stored in the Source IPv6 Address field. See IP Addresses page 1-4 for more information.
Source Host	uint8	Source host's type:
Туре		• 0 — Host
		• 1 — Router
		• 2 — Bridge

Table B-52 Correlation Event 5.1-5.3.X Data Fields (continued)	Table B-52	Correlation Event 5.1-5.3.x Data Fields (continued)
--	------------	---

1

Field	Data Type	Description	
Source VLAN ID	uint16	Source host's VLAN identification number, if applicable.	
Source OS Fingerprint	uint8[16]	A fingerprint ID number that acts a unique identifier for the source host's operating system.	
UUID		See Service Record, page 4-15 for information about obtaining the values that map to the fingerprint IDs.	
Source	uint16	User-defined criticality value for the source host:	
Criticality		• 0 — None	
		• 1 — Low	
		• 2 — Medium	
		• 3 — High	
Source User ID	uint32	Identification number for the user logged into the source host, as identified by the system.	
Source Port	uint16	Source port in the event.	
Source Server ID	uint32	Identification number for the server running on the source host.	
Destination IP Address	uint8[4]	This field is reserved but no longer populated. The Destination IPv4 address is stored in the Destination IPv6 Address field. See IP Addresses, page 1-4 for more information.	
Destination	uint8	Destination host's type:	
Host Type		• 0 — Host	
		• 1 — Router	
		• 2 — Bridge	
Destination VLAN ID	uint16	Destination host's VLAN identification number, if applicable.	
Destination OS Fingerprint	uint8[16]	A fingerprint ID number that acts as a unique identifier for the destination host's operating system.	
UUID		See Service Record, page 4-15 for information about obtaining the values that map to the fingerprint IDs.	
Destination	uint16	User-defined criticality value for the destination host:	
Criticality		• 0 — None	
		• 1 — Low	
		• 2 — Medium	
		• 3 — High	
Destination User ID	uint32	Identification number for the user logged into the destination host, as identified by the system.	
Destination Port	uint16	Destination port in the event.	
Destination Service ID	uint32	Identification number for the server running on the source host.	

Field	Data Type	Description
Blocked	uint8	Value indicating what happened to the packet that triggered the intrusion event.
		• 0 — Intrusion event not dropped
		• 1 — Intrusion event was dropped (drop when deployment is inline, switched, or routed)
		• 2 — The packet that triggered the event would have been dropped, if the intrusion policy had been applied to a device in inline, switched, or routed deployment.
Ingress Interface UUID	uint8[16]	An interface ID that acts as the unique identifier for the ingress interface associated with correlation event.
Egress Interface UUID	uint8[16]	An interface ID that acts as the unique identifier for the egress interface associated with correlation event.
Ingress Zone UUID	uint8[16]	A zone ID that acts as the unique identifier for the ingress security zone associated with correlation event.
Egress Zone UUID	uint8[16]	A zone ID that acts as the unique identifier for the egress security zone associated with correlation event.
Source IPv6 Address	uint8[16]	IP address of the source host in the event, in IPv6 address octets.
Destination IPv6 Address	uint8[16]	IP address of the destination host in the event, in IPv6 address octets.

 Table B-52
 Correlation Event 5.1-5.3.x Data Fields (continued)

Legacy Host Data Structures

ſ

To request these structures, you must use a Host Request Message. To request a legacy structure, the Host Request Message must use an older format. See Host Request Message Format, page 2-25 for more information.

The following topics describe legacy host data structures, including both host profile and full host profile structures:

- Full Host Profile Data Block 5.0 5.0.2, page B-316
- Full Host Profile Data Block 5.1.1, page B-325
- Full Host Profile Data Block 5.2.x, page B-333
- Host Profile Data Block for 5.1.x, page B-345
- IP Range Specification Data Block for 5.0 5.1.1.x, page B-351
- Access Control Policy Rule Reason Data Block, page B-351

Full Host Profile Data Block 5.0 - 5.0.2

The Full Host Profile data block for version 5.0 - 5.0.2 contains a full set of data describing one host. It has the format shown in the graphic below and explained in the following table. Note that, except for List data blocks, the graphic does not show the fields of the encapsulated data blocks. These encapsulated data blocks are described separately in Understanding Discovery & Connection Data Structures, page 4-1. The Full Host Profile data block a block type value of 111.



An asterisk(*) next to a block name in the following diagram indicates that multiple instances of the data block may occur.

	I		
Byte	0	1 2 3	
Bit	0 1 2 3 4 5 6 7	8 9 1 1 1 1 1 1 1 1 1 1 1 1 1 1 1 1 1 1	
		Full Host Profile Data Block (111)	
		Data Block Length	
	IP Address		
	Hops	Generic List Block Type (31)	
	Generic List Block Type, continued	Generic List Block Length	
OS Derived Fingerprints	Generic List Block Length, continued	Operating System Fingerprint Block Type (130)*	
	OS Fingerprint Block Type (130)*, con't	Operating System Fingerprint Block Length	
	OS Fingerprint Block Length, con't	Operating System Derived Fingerprint Data	
	Generic List Block Type (31)		
	Generic List Block Length		
Server Fingerprints	Operating System Fingerprint Block Type (130)*		
Tingerprints	Operating System Fingerprint Block Length		
	Operating System Server Fingerprint Data		
		Generic List Block Type (31)	
	Generic List Block Length		

Byte	0	1	2	3
Bit	0 1 2 3 4 5 6 7	$\begin{array}{c ccccccccccccccccccccccccccccccccccc$	$\begin{array}{c ccccccccccccccccccccccccccccccccccc$	$\begin{array}{cccccccccccccccccccccccccccccccccccc$
Client Fingerprints	Operating System Fingerprint Block Type (130)*			
ringerprints		Operating System Fin	gerprint Block Length	
		Operating System Cli	ent Fingerprint Data	
		Generic List B	Block Type (31)	
		Generic List	Block Length	
VDB Native Fingerprints 1	0	perating System Finge	rprint Block Type (130))*
T ingerprints T		Operating System Fin	gerprint Block Length	
		Operating System VI	DB Fingerprint Data	
		Generic List B	Block Type (31)	
		Generic List	Block Length	
VDB Native Fingerprints 2))*
	Operating System Fingerprint Block Length			
		Operating System VI	DB Fingerprint Data	
		Generic List B	Block Type (31)	
		Generic List	Block Length	
User Fingerprints	0	perating System Finge	rprint Block Type (130))*
- ingerprints		Operating System Fin	gerprint Block Length	
		Operating System Us	ser Fingerprint Data	
		Generic List B	Block Type (31)	
		Generic List	Block Length	
Scan Fingerprints	0	perating System Finge	rprint Block Type (130))*
C I		Operating System Fin	gerprint Block Length	
		Operating System Sc	can Fingerprint Data	
		Generic List B	Block Type (31)	
		Generic List	Block Length	

Byte	0	1	2	3
Bit	0 1 2 3 4 5 6 7	8 9 1	$\begin{array}{c ccccccccccccccccccccccccccccccccccc$	$\begin{array}{cccccccccccccccccccccccccccccccccccc$
Application	Operating System Fingerprint Block Type (130)*			
Fingerprints		Operating System Fin	ngerprint Block Length	
	0	perating System Appl	ication Fingerprint Dat	a
		Generic List I	Block Type (31)	
		Generic List	Block Length	
Conflict Fingerprints	0	perating System Finge	erprint Block Type (130))*
1 mgerprints		Operating System Fin	ngerprint Block Length	ı
		Operating System Cor	nflict Fingerprint Data.	
(TCP) Full Server Data		List Block	Туре (11)	
Server Duta		List Bloc	k Length	
		(TCP) Full Server	Data Blocks (104)*	
(UDP) Full Server Data		List Block	k Type (11)	
	List Block Length			
		(UDP) Full Server	Data Blocks (104)*	
Network Protocol Data		List Block	k Type (11)	
	List Block Length			
		(Network) Protoc	ol Data Blocks (4)*	
Transport Protocol Data		List Block	k Type (11)	
		List Blo	ck Length	
		(Transport) Protoc	col Data Blocks (4)*	
MAC Address Data	List Block Type (11)			
	List Block Length			
		Host MAC Addres	ss Data Blocks (95)*	
		Las	t Seen	
			t Type	
	Business	Criticality	VLA	AN ID

Byte	0	1	2	3
Bit	0 1 2 3 4 5 6 7	$\begin{array}{c ccccccccccccccccccccccccccccccccccc$	$\begin{array}{cccccccccccccccccccccccccccccccccccc$	$\begin{array}{c ccccccccccccccccccccccccccccccccccc$
	VLAN Type	VLAN Priority	Generic List B	lock Type (31)
Host Client Data	Generic List Bloc	k Type, continued	Generic List	Block Length
Data	Generic List Block	Length, continued		olication Data Blocks 2)*
NetBIOS Name		String Bloc	k Type (0)	
		String Blo	ck Length	
		NetBIOS Na	me String	
Notes Data		String Bloc	k Type (0)	
	String Block Length			
		Notes S	tring	
(VDB) Host Vulns	Generic List Block Type (31) Generic List Block Length			
		(VDB) Host Vulnerabi	lity Data Blocks (85)*	:
3rd Pty/VDB) Host Vulns		Generic List Bl	ock Type (31)	
	Generic List Block Length			
	(Third	l Party/VDB) Host Vul	nerability Data Blocks	s (85)*
3rd Pty Scan Host Vulns		Generic List Bl	ock Type (31)	
	Generic List Block Length			
	(Third Party Scan) Host Vulnerability Da	ata Blocks with Origin	al Vuln IDs (85)*
Attribute Value Data		List Block	Type (11)	
		List Block	k Length	
		Attribute Value	Data Blocks *	

The following table describes the components of the Full Host Profile for 5.0 - 5.0.2 record.

Table B-53 Full Host Profile Record 5.0 - 5.0.2 Fields

Γ

Field	Data Type	Description
IP Address	uint8[4]	IP address of the host, in IP address octets.
Hops	uint8	Number of network hops from the host to the device.

Field	Data Type	Description
Generic List Block Type	uint32	Initiates a Generic List data block comprising Operating System Fingerprint data blocks conveying fingerprint data derived from the existing fingerprints for the host. This value is always 31.
Generic List Block Length	uint32	Number of bytes in the Generic List data block, including the list header and all encapsulated Operating System Fingerprint data blocks.
Operating System Derived Fingerprint Data Blocks *	variable	Operating System Fingerprint data blocks containing information about the operating system on a host derived from the existing fingerprints for the host. See Operating System Fingerprint Data Block 5.1+, page 4-159 for a description of this data block.
Generic List Block Type	uint32	Initiates a Generic List data block comprising Operating System Fingerprint data blocks conveying fingerprint data identified using a server fingerprint. This value is always 31.
Generic List Block Length	uint32	Number of bytes in the Generic List data block, including the list header and all encapsulated Operating System Fingerprint data blocks.
Operating System Fingerprint (Server Fingerprint) Data Blocks *	variable	Operating System Fingerprint data blocks containing information about the operating system on a host identified using a server fingerprint. See Operating System Fingerprint Data Block 5.1+, page 4-159 for a description of this data block.
Generic List Block Type	uint32	Initiates a Generic List data block comprising Operating System Fingerprint data blocks conveying fingerprint data identified using a client fingerprint. This value is always 31.
Generic List Block Length	uint32	Number of bytes in the Generic List data block, including the list header and all encapsulated Operating System Fingerprint data blocks.
Operating System Fingerprint (Client Fingerprint) Data Blocks *	variable	Operating System Fingerprint data blocks containing information about the operating system on a host identified using a client fingerprint. See Operating System Fingerprint Data Block 5.1+, page 4-159 for a description of this data block.
Generic List Block Type	uint32	Initiates a Generic List data block comprising Operating System Fingerprint data blocks conveying fingerprint data identified using a Cisco VDB fingerprint. This value is always 31.
Generic List Block Length	uint32	Number of bytes in the Generic List data block, including the list header and all encapsulated Operating System Fingerprint data blocks.

Table B-53	Full Host Profile Record 5.0 - 5.0.2 Fields (continued)

Field	Data Type	Description
Operating System Fingerprint (VDB) Native Fingerprint 1) Data Blocks *	variable	Operating System Fingerprint data blocks containing information about the operating system on a host identified using the fingerprints in the Cisco vulnerability database (VDB). See Operating System Fingerprint Data Block 5.1+, page 4-159 for a description of this data block.
Generic List Block Type	uint32	Initiates a Generic List data block comprising Operating System Fingerprint data blocks conveying fingerprint data identified using a Cisco VDB fingerprint. This value is always 31.
Generic List Block Length	uint32	Number of bytes in the Generic List data block, including the list header and all encapsulated Operating System Fingerprint data blocks.
Operating System Fingerprint (VDB) Native Fingerprint 2) Data Blocks *	variable	Operating System Fingerprint data blocks containing information about the operating system on a host identified using the fingerprints in the Cisco vulnerability database (VDB). See Operating System Fingerprint Data Block 5.1+, page 4-159 for a description of this data block.
Generic List Block Type	uint32	Initiates a Generic List data block comprising Operating System Fingerprint data blocks conveying fingerprint data added by a user. This value is always 31.
Generic List Block Length	uint32	Number of bytes in the Generic List data block, including the list header and all encapsulated Operating System Fingerprint data blocks.
Operating System Fingerprint (User Fingerprint) Data Blocks *	variable	Operating System Fingerprint data blocks containing information about the operating system on a host added by a user. See Operating System Fingerprint Data Block 5.1+, page 4-159 for a description of this data block.
Generic List Block Type	uint32	Initiates a Generic List data block comprising Operating System Fingerprint data blocks conveying fingerprint data added by a vulnerability scanner. This value is always 31.
Generic List Block Length	uint32	Number of bytes in the Generic List data block, including the list header and all encapsulated Operating System Fingerprint data blocks.
Operating System Fingerprint (Scan Fingerprint) Data Blocks *	variable	Operating System Fingerprint data blocks containing information about the operating system on a host added by a vulnerability scanner. See Operating System Fingerprint Data Block 5.1+, page 4-159 for a description of this data block.
Generic List Block Type	uint32	Initiates a Generic List data block comprising Operating System Fingerprint data blocks conveying fingerprint data added by an application. This value is always 31.

Table B-53 Full Host Profile Record 5.0 - 5.0.2 Fields (continued	Table B-53	Full Host Profile Record 5.0 - 5.0.2 Fields (continued)
---	------------	---

Field	Data Type	Description
Generic List Block Length	uint32	Number of bytes in the Generic List data block, including the list header and all encapsulated Operating System Fingerprint data blocks.
Operating System Fingerprint (Application Fingerprint) Data Blocks *	variable	Operating System Fingerprint data blocks containing information about the operating system on a host added by an application. See Operating System Fingerprint Data Block 5.1+, page 4-159 for a description of this data block.
Generic List Block Type	uint32	Initiates a Generic List data block comprising Operating System Fingerprint data blocks conveying fingerprint data selected through fingerprint conflict resolution. This value is always 31.
Generic List Block Length	uint32	Number of bytes in the Generic List data block, including the list header and all encapsulated Operating System Fingerprint data blocks.
Operating System Fingerprint (Conflict Fingerprint) Data Blocks *	variable	Operating System Fingerprint data blocks containing information about the operating system on a host selected through fingerprint conflict resolution. See Operating System Fingerprint Data Block 5.1+, page 4-159 for a description of this data block.
List Block Type	uint32	Initiates a List data block comprising Full Server data blocks conveying TCP service data. This value is always 11.
List Block Length	uint32	Number of bytes in the list. This number includes the eight bytes of the list block type and length fields, plus the length of all encapsulated Full Server data blocks.
(TCP) Full Server Data Blocks *	variable	List of Full Server data blocks conveying data about the TCP services on the host. See Full Host Server Data Block 4.10.0+, page 4-140 for a description of this data block.
List Block Type	uint32	Initiates a List data block comprising Full Server data blocks conveying UDP service data. This value is always 11.
List Block Length	uint32	Number of bytes in the list. This number includes the eight bytes of the list block type and length fields, plus the length of all encapsulated Full Server data blocks.
(UDP) Full Server Data Blocks *	variable	List of Full Server data blocks conveying data about the UDP sub-servers on the host. See Full Host Server Data Block 4.10.0+, page 4-140 for a description of this data block.
List Block Type	uint32	Initiates a List data block comprising Protocol data blocks conveying network protocol data. This value is always 11.
List Block Length	uint32	Number of bytes in the list. This number includes the eight bytes of the list block type and length fields, plus the length of all encapsulated Protocol data blocks.
(Network) Protocol Data Blocks *	variable	List of Protocol data blocks conveying data about the network protocols on the host. See Protocol Data Block, page 4-75 for a description of this data block.

Table B-53	Full Host Profile Record 5.0 - 5.0.2 Fields (continued)

Field	Data Type	Description	
List Block Type	uint32	Initiates a List data block comprising Protocol data blocks conveying transport protocol data. This value is always 11.	
List Block Length	uint32	Number of bytes in the list. This number includes the eight bytes of the list block type and length fields, plus the length of all encapsulated Protocol data blocks.	
(Transport) Protocol Data Blocks *	variable	List of Protocol data blocks conveying data about the transport protocols on the host. See Protocol Data Block, page 4-75 for a description of this data block.	
List Block Type	uint32	Initiates a List data block containing Host MAC Address data blocks. This value is always 11.	
List Block Length	uint32	Number of bytes in the list, including the list header and all encapsulated Host MAC Address data blocks.	
Host MAC Address Data Blocks *	variable	List of Host MAC Address data blocks. See Host MAC Address 4.9+, page 4-115 for a description of this data block.	
Last Seen	uint32	UNIX timestamp that represents the last time the system detected host activity.	
Host Type	uint32	Indicates host type. Values include:	
		• 0 — Host	
		• 1 — Router	
		• 2 — Bridge	
		• 3 — NAT (network address translation device)	
		• 4 — LB (load balancer)	
Business Criticality	uint16	Indicates criticality of host to business.	
VLAN ID	uint16	VLAN identification number that indicates which VLAN the host is a member of.	
VLAN Type	uint8	Type of packet encapsulated in the VLAN tag.	
VLAN Priority	uint8	Priority value included in the VLAN tag.	
Generic List Block Type	uint32	Initiates a Generic List data block comprising Host Vulnerability data blocks conveying Client Application data. This value is always 31.	
Generic List Block Length	uint32	Number of bytes in the Generic List data block, including the list header and all encapsulated Client Application data blocks.	
Full Host Client Application Data Blocks *	variable	List of Client Application data blocks. See Full Host Client Application Data Block 5.0+, page 4-154 for a description of this data block.	
String Block Type	uint32	Initiates a String data block for the host NetBIOS name. This value is always 0.	
String Block Length	uint32	Number of bytes in the String data block, including eight bytes for the string block type and length fields, plus the number of bytes in the NetBIOS name string.	

Table B-53	Full Host Profile Record 5.0 - 5.0.2 Fields (continued)
Table D-33	

1

Field	Data Type	Description	
NetBIOS Name	string	Host NetBIOS name string.	
String Block Type	uint32	Initiates a String data block for host notes. This value is always o.	
String Block Length	uint32	Number of bytes in the notes String data block, including eight bytes for the string block type and length fields, plus the number of bytes in the notes string.	
Notes	string	Contains the contents of the Notes host attribute for the host.	
Generic List Block Type	uint32	Initiates a Generic List data block comprising Host Vulnerability data blocks conveying VDB vulnerability data. This value is always 31.	
Generic List Block Length	uint32	Number of bytes in the Generic List data block, including the list header and all encapsulated data blocks.	
(VDB) Host Vulnerability Data Blocks *	variable	List of Host Vulnerability data blocks for vulnerabilities identified in the Cisco vulnerability database (VDB). See Host Vulnerability Data Block 4.9.0+, page 4-112 for a description of this data block.	
Generic List Block Type	uint32	Initiates a Generic List data block comprising Host Vulnerability data blocks conveying third-party scan vulnerability data. This value is always 31.	
Generic List Block Length	uint32	Number of bytes in the Generic List data block, including the list header and all encapsulated data blocks.	
(Third Party/VDB) Host Vulnerability Data Blocks *	variable	Host Vulnerability data blocks sourced from a third party scanner and containing information about host vulnerabilities cataloged in the Cisco vulnerability database (VDB). See Host Vulnerability Data Block 4.9.0+, page 4-112 for a description of this data block.	
Generic List Block Type	uint32	Initiates a Generic List data block comprising Host Vulnerability data blocks conveying third party scan vulnerability data. This value is always 31.	
Generic List Block Length	uint32	Number of bytes in the Generic List data block, including the list header and all encapsulated data blocks.	
(Third Party Scan) Host Vulnerability Data Blocks *	variable	Host Vulnerability data blocks sourced from a third party scanner. Note that the host vulnerability IDs for these data blocks are the third party scanner IDs, not Cisco-detected IDs. See Host Vulnerability Data Block 4.9.0+, page 4-112 for a description of this data block.	
List Block Type	uint32	Initiates a List data block comprising Attribute Value data blocks conveying attribute data. This value is always 11.	
List Block Length	uint32	Number of bytes in the List data block, including the list header and all encapsulated data blocks.	
Attribute Value Data Blocks *	variable	List of Attribute Value data blocks. See Attribute Value Data Block, page 4-82 for a description of the data blocks in this list.	

Table B-53	Full Host Profile Record 5.0	5.0.2 Fields (continued)
------------	------------------------------	--------------------------

Full Host Profile Data Block 5.1.1

The Full Host Profile data block for version 5.1.1 contains a full set of data describing one host. It has the format shown in the graphic below and explained in the following table. Note that, except for List data blocks, the graphic does not show the fields of the encapsulated data blocks. These encapsulated data blocks are described separately in Understanding Discovery & Connection Data Structures, page 4-1. The Full Host Profile data block a block type value of 135. It deprecates data block 111.



I

An asterisk(*) next to a block name in the following diagram indicates that multiple instances of the data block may occur.

Byte	0	1	2	3		
Bit	0 1 2 3 4 5 6 7	8	$\begin{array}{cccccccccccccccccccccccccccccccccccc$	$\begin{array}{cccccccccccccccccccccccccccccccccccc$		
	Full Host Profile Data Block (135)					
		Data Bloc	k Length			
		IP Ad	dress			
	Hops	Ger	eric List Block Type ((31)		
	Generic List Block Type, continued	Ge	eneric List Block Leng	th		
OS Derived Fingerprints	Generic List Block Length, continued	Operating System Fingerprint Block Type (130)* Operating System Fingerprint Block Length				
	OS Fingerprint Block Type (130)*, con't					
	OS Fingerprint Block Length, con't	Operating System Derived Fingerprint Data				
	Generic List Block Type (31)					
	Generic List Block Length					
Server Fingerprints	Operating System Fingerprint Block Type (130)*					
Tingerprints	Operating System Fingerprint Block Length					
	Operating System Server Fingerprint Data					
	Generic List Block Type (31)					
	Generic List Block Length					

Byte	0	1	2	3
Bit	0 1 2 3 4 5 6 7	$\begin{array}{c ccccccccccccccccccccccccccccccccccc$	$\begin{array}{c ccccccccccccccccccccccccccccccccccc$	$\begin{array}{c ccccccccccccccccccccccccccccccccccc$
Client	Operating System Fingerprint Block Type (130)*			
Fingerprints	Operating System Fingerprint Block Length			
		Operating System Cli	ent Fingerprint Data	
L		Generic List B	lock Type (31)	
		Generic List	Block Length	
VDB Native	Oj	perating System Finger	rprint Block Type (130))*
Fingerprints 1		Operating System Fin	gerprint Block Length	
		Operating System VI	OB Fingerprint Data	
		Generic List B	lock Type (31)	
		Generic List	Block Length	
VDB Native Fingerprints 2	Oj	perating System Finger	rprint Block Type (130))*
Thigerprints 2		Operating System Fin	gerprint Block Length	
	Operating System VDB Fingerprint Data			
	Generic List Block Type (31)			
	Generic List Block Length			
User Fingerprints	Operating System Fingerprint Block Type (130)*			
Tingerprints		Operating System Fin	gerprint Block Length	
		Operating System Us	ser Fingerprint Data	
		Generic List B	lock Type (31)	
	Generic List Block Length			
Scan Fingerprints				
Operating System Fingerprint Block Length				
	Operating System Scan Fingerprint Data			
	Generic List Block Type (31)			
	Generic List Block Length			

Byte	0	1	2 3			
Bit	0 1 2 3 4 5 6 7 8 9 1 1 1 1 1 1 1 1 1 1 1 1 1 1 2 2 2 2 2					
Application Fingerprints	Operating System Fingerprint Block Type (130)*					
ringerprints	Operating System Fingerprint Block Length					
	0	perating System App	lication Fingerprint Data			
		Generic List	Block Type (31)			
		Generic Lis	t Block Length			
Conflict Fingerprints	0	perating System Fing	erprint Block Type (130)*			
T ingerprints		Operating System Fi	ingerprint Block Length			
		Operating System Co	onflict Fingerprint Data			
(TCP) Full Server Data		List Block	k Type (11)			
		List Blo	ck Length			
		(TCP) Full Server	r Data Blocks (104)*			
(UDP) Full Server Data		List Bloc	ck Type (11)			
		List Blo	ock Length			
	(UDP) Full Server Data Blocks (104)*					
Network Protocol Data		List Bloc	ck Type (11)			
		List Blo	ock Length			
		(Network) Protoc	col Data Blocks (4)*			
Transport Protocol Data	List Block Type (11)					
		List Blo	ock Length			
	(Transport) Protocol Data Blocks (4)*					
MAC Address Data						
List Block Length						
	Host MAC Address Data Blocks (95)*					
	Last Seen					
	Host Type					
	Business Criticality VLAN ID					

Byte	0	1	2	3	
Bit	0 1 2 3 4 5 6 7	$\begin{array}{c ccccccccccccccccccccccccccccccccccc$	$\begin{array}{cccccccccccccccccccccccccccccccccccc$	$\begin{array}{cccccccccccccccccccccccccccccccccccc$	
	VLAN Type VLAN Priority Generic List Block Type (31)			lock Type (31)	
Host Client Data	Generic List Block Type, continued Generic List Block Length				
Data	Generic List Block	Length, continued	Full Host Client App (11)	lication Data Blocks 2)*	
NetBIOS Name		String Bloc	k Type (0)		
		String Blo	ck Length		
		NetBIOS Na	me String		
Notes Data		String Bloc	k Type (0)		
		String Block Length			
	Notes String				
(VDB) Host Vulns	Generic List Block Type (31)				
	Generic List Block Length				
		(VDB) Host Vulnerabi	lity Data Blocks (85)*		
3rd Pty/VDB) Host Vulns		Generic List Bl	lock Type (31)		
	Generic List Block Length				
	(Third	Party/VDB) Host Vul	nerability Data Blocks	(85)*	
3rd Pty Scan Host Vulns		Generic List Bl	lock Type (31)		
	Generic List Block Length				
	(Third Party Scan) Host Vulnerability Data Blocks with Original Vuln IDs (85)*				
Attribute Value Data					
	Attribute Value Data Blocks *				
	Mobile	Jailbroken	VLAN Presence		

The following table describes the components of the Full Host Profile for 5.1.1 record.

Field	Data Type	Description
IP Address	uint8[4]	IP address of the host, in IP address octets.
Hops	uint8	Number of network hops from the host to the device.
Generic List Block Type	uint32	Initiates a Generic List data block comprising Operating System Fingerprint data blocks conveying fingerprint data derived from the existing fingerprints for the host. This value is always 31.
Generic List Block Length	uint32	Number of bytes in the Generic List data block, including the list header and all encapsulated Operating System Fingerprint data blocks.
Operating System Derived Fingerprint Data Blocks *	variable	Operating System Fingerprint data blocks containing information about the operating system on a host derived from the existing fingerprints for the host. See Operating System Fingerprint Data Block 5.1+, page 4-159 for a description of this data block.
Generic List Block Type	uint32	Initiates a Generic List data block comprising Operating System Fingerprint data blocks conveying fingerprint data identified using a server fingerprint. This value is always 31.
Generic List Block Length	uint32	Number of bytes in the Generic List data block, including the list header and all encapsulated Operating System Fingerprint data blocks.
Operating System Fingerprint (Server Fingerprint) Data Blocks *	variable	Operating System Fingerprint data blocks containing information about the operating system on a host identified using a server fingerprint. See Operating System Fingerprint Data Block 5.1+, page 4-159 for a description of this data block.
Generic List Block Type	uint32	Initiates a Generic List data block comprising Operating System Fingerprint data blocks conveying fingerprint data identified using a client fingerprint. This value is always 31.
Generic List Block Length	uint32	Number of bytes in the Generic List data block, including the list header and all encapsulated Operating System Fingerprint data blocks.
Operating System Fingerprint (Client Fingerprint) Data Blocks *	variable	Operating System Fingerprint data blocks containing information about the operating system on a host identified using a client fingerprint. See Operating System Fingerprint Data Block 5.1+, page 4-159 for a description of this data block.
Generic List Block Type	uint32	Initiates a Generic List data block comprising Operating System Fingerprint data blocks conveying fingerprint data identified using a Cisco VDB fingerprint. This value is always 31.
Generic List Block Length	uint32	Number of bytes in the Generic List data block, including the list header and all encapsulated Operating System Fingerprint data blocks.
Operating System Fingerprint (VDB) Native Fingerprint 1) Data Blocks *	variable	Operating System Fingerprint data blocks containing information about the operating system on a host identified using the fingerprints in the Cisco vulnerability database (VDB). See Operating System Fingerprint Data Block 5.1+, page 4-159 for a description of this data block.

 Table B-54
 Full Host Profile Record 5.1.1 Fields

Field	Data Type	Description
Generic List	uint32	Initiates a Generic List data block comprising Operating System
Block Type	unit52	Fingerprint data blocks conveying fingerprint data identified using a Cisco VDB fingerprint. This value is always 31.
Generic List Block Length	uint32	Number of bytes in the Generic List data block, including the list header and all encapsulated Operating System Fingerprint data blocks.
Operating System Fingerprint (VDB) Native Fingerprint 2) Data Blocks *	variable	Operating System Fingerprint data blocks containing information about the operating system on a host identified using the fingerprints in the Cisco vulnerability database (VDB). See Operating System Fingerprint Data Block 5.1+, page 4-159 for a description of this data block.
Generic List Block Type	uint32	Initiates a Generic List data block comprising Operating System Fingerprint data blocks conveying fingerprint data added by a user. This value is always 31.
Generic List Block Length	uint32	Number of bytes in the Generic List data block, including the list header and all encapsulated Operating System Fingerprint data blocks.
Operating System Fingerprint (User Fingerprint) Data Blocks *	variable	Operating System Fingerprint data blocks containing information about the operating system on a host added by a user. See Operating System Fingerprint Data Block 5.1+, page 4-159 for a description of this data block.
Generic List Block Type	uint32	Initiates a Generic List data block comprising Operating System Fingerprint data blocks conveying fingerprint data added by a vulnerability scanner. This value is always 31.
Generic List Block Length	uint32	Number of bytes in the Generic List data block, including the list header and all encapsulated Operating System Fingerprint data blocks.
Operating System Fingerprint (Scan Fingerprint) Data Blocks *	variable	Operating System Fingerprint data blocks containing information about the operating system on a host added by a vulnerability scanner. See Operating System Fingerprint Data Block 5.1+, page 4-159 for a description of this data block.
Generic List Block Type	uint32	Initiates a Generic List data block comprising Operating System Fingerprint data blocks conveying fingerprint data added by an application. This value is always 31.
Generic List Block Length	uint32	Number of bytes in the Generic List data block, including the list header and all encapsulated Operating System Fingerprint data blocks.
Operating System Fingerprint (Application Fingerprint) Data Blocks *	variable	Operating System Fingerprint data blocks containing information about the operating system on a host added by an application. See Operating System Fingerprint Data Block 5.1+, page 4-159 for a description of this data block.
Generic List Block Type	uint32	Initiates a Generic List data block comprising Operating System Fingerprint data blocks conveying fingerprint data selected through fingerprint conflict resolution. This value is always 31.

 Table B-54
 Full Host Profile Record 5.1.1 Fields (continued)

Field	Data Type	Description
Generic List Block Length	uint32	Number of bytes in the Generic List data block, including the list header and all encapsulated Operating System Fingerprint data blocks.
Operating System Fingerprint (Conflict Fingerprint) Data Blocks *	variable	Operating System Fingerprint data blocks containing information about the operating system on a host selected through fingerprint conflict resolution. See Operating System Fingerprint Data Block 5.1+, page 4-159 for a description of this data block.
List Block Type	uint32	Initiates a List data block comprising Full Server data blocks conveying TCP service data. This value is always 11.
List Block Length	uint32	Number of bytes in the list. This number includes the eight bytes of the list block type and length fields, plus the length of all encapsulated Full Server data blocks.
(TCP) Full Server Data Blocks *	variable	List of Full Server data blocks conveying data about the TCP services on the host. See Full Host Server Data Block 4.10.0+, page 4-140 for a description of this data block.
List Block Type	uint32	Initiates a List data block comprising Full Server data blocks conveying UDP service data. This value is always 11.
List Block Length	uint32	Number of bytes in the list. This number includes the eight bytes of the list block type and length fields, plus the length of all encapsulated Full Server data blocks.
(UDP) Full Server Data Blocks *	variable	List of Full Server data blocks conveying data about the UDP sub-servers on the host. See Full Host Server Data Block 4.10.0+, page 4-140 for a description of this data block.
List Block Type	uint32	Initiates a List data block comprising Protocol data blocks conveying network protocol data. This value is always 11.
List Block Length	uint32	Number of bytes in the list. This number includes the eight bytes of the list block type and length fields, plus the length of all encapsulated Protocol data blocks.
(Network) Protocol Data Blocks *	variable	List of Protocol data blocks conveying data about the network protocols on the host. See Protocol Data Block, page 4-75 for a description of this data block.
List Block Type	uint32	Initiates a List data block comprising Protocol data blocks conveying transport protocol data. This value is always 11.
List Block Length	uint32	Number of bytes in the list. This number includes the eight bytes of the list block type and length fields, plus the length of all encapsulated Protocol data blocks.
(Transport) Protocol Data Blocks *	variable	List of Protocol data blocks conveying data about the transport protocols on the host. See Protocol Data Block, page 4-75 for a description of this data block.
List Block Type	uint32	Initiates a List data block containing Host MAC Address data blocks. This value is always 11.
List Block Length	uint32	Number of bytes in the list, including the list header and all encapsulated Host MAC Address data blocks.

Table B-54 Full Host Profile Record 5.1.1 Fields (continued)

Field	Data Type	Description	
Host MAC Address Data Blocks *	variable	List of Host MAC Address data blocks. See Host MAC Address 4.9+, page 4-115 for a description of this data block.	
Last Seen	uint32	UNIX timestamp that represents the last time the system detected host activity.	
Host Type	uint32	Indicates host type. Values include:	
		• 0 — Host	
		• 1 — Router	
		• 2 — Bridge	
		• 3 — NAT (network address translation device)	
		• 4 — LB (load balancer)	
Business Criticality	uint16	Indicates criticality of host to business.	
VLAN ID	uint16	VLAN identification number that indicates which VLAN the host is a member of.	
VLAN Type	uint8	Type of packet encapsulated in the VLAN tag.	
VLAN Priority	uint8	Priority value included in the VLAN tag.	
Generic List Block Type	uint32	Initiates a Generic List data block comprising Host Vulnerability data blocks conveying Client Application data. This value is always 31.	
Generic List Block Length	uint32	Number of bytes in the Generic List data block, including the list header and all encapsulated Client Application data blocks.	
Full Host Client Application Data Blocks *	variable	List of Client Application data blocks. See Full Host Client Application Data Block 5.0+, page 4-154 for a description of this data block.	
String Block Type	uint32	Initiates a String data block for the host NetBIOS name. This value is always 0.	
String Block Length	uint32	Number of bytes in the String data block, including eight bytes for the string block type and length fields, plus the number of bytes in the NetBIOS name string.	
NetBIOS Name	string	Host NetBIOS name string.	
String Block Type	uint32	Initiates a String data block for host notes. This value is always 0.	
String Block Length	uint32	Number of bytes in the notes String data block, including eight bytes for the string block type and length fields, plus the number of bytes in the notes string.	
Notes	string	Contains the contents of the Notes host attribute for the host.	
Generic List Block Type	uint32	Initiates a Generic List data block comprising Host Vulnerability data blocks conveying VDB vulnerability data. This value is always 31.	
Generic List Block Length	uint32	Number of bytes in the Generic List data block, including the list header and all encapsulated data blocks.	

 Table B-54
 Full Host Profile Record 5.1.1 Fields (continued)

Field

Tiora	Dutu 17po			
(VDB) Host Vulnerability Data Blocks *	variable	List of Host Vulnerability data blocks for vulnerabilities identified in the Cisco vulnerability database (VDB). See Host Vulnerability Data Block 4.9.0+, page 4-112 for a description of this data block.		
Generic List Block Type	uint32	Initiates a Generic List data block comprising Host Vulnerability data blocks conveying third-party scan vulnerability data. This value is always 31.		
Generic List Block Length	uint32	Number of bytes in the Generic List data block, including the list header and all encapsulated data blocks.		
(Third Party/VDB) Host Vulnerability Data Blocks *	variable	Host Vulnerability data blocks sourced from a third party scanner and containing information about host vulnerabilities cataloged in the Cisco vulnerability database (VDB). See Host Vulnerability Data Block 4.9.0+, page 4-112 for a description of this data block.		
Generic List Block Type	uint32	Initiates a Generic List data block comprising Host Vulnerability data blocks conveying third party scan vulnerability data. This value is always 31.		
Generic List Block Length	uint32	Number of bytes in the Generic List data block, including the list header and all encapsulated data blocks.		
(Third Party Scan) Host Vulnerability Data Blocks *	variable	Host Vulnerability data blocks sourced from a third party scanner. Note that the host vulnerability IDs for these data blocks are the third party scanner IDs, not Cisco-detected IDs. See Host Vulnerability Data Block 4.9.0+, page 4-112 for a description of this data block.		
List Block Type	uint32	Initiates a List data block comprising Attribute Value data blocks conveying attribute data. This value is always 11.		
List Block Length	uint32	Number of bytes in the List data block, including the list header and all encapsulated data blocks.		
Attribute Value Data Blocks *	variable	List of Attribute Value data blocks. See Attribute Value Data Block, page 4-82 for a description of the data blocks in this list.		
Mobile	uint8	A true-false flag indicating whether the operating system is running on a mobile device.		
Jailbroken	uint8	A true-false flag indicating whether the mobile device operating system is jailbroken.		
VLAN Presence	uint8	Indicates whether a VLAN is present:		
		• 0—Yes		
		• 1 — No		

Description

Data Type

Full Host Profile Data Block 5.2.x

ſ

The Full Host Profile data block for version 5.2.x contains a full set of data describing one host. It has the format shown in the graphic below and explained in the following table. Note that, except for List data blocks, the graphic does not show the fields of the encapsulated data blocks. These encapsulated data blocks are described separately in Understanding Discovery & Connection Data Structures, page 4-1. The Full Host Profile data block a block type value of 140. It supersedes the prior version, which has a block type of 135.

<u>Note</u>

An asterisk (*) next to a block name in the following diagram indicates that multiple instances of the data block may occur.

Byte	0	1	2	3	
Bit	0 1 2 3 4 5 6 7 8 9 1 1 1 1 1 1 1 1 1 1 1 1 2 3 4 5 6 7 8 9 2 2 2 2 2 2 2 2 2 2 2 2 2 2 2 2 2 2				
	Full Host Profile Data Block (140)				
	Data Block Length				
		Hos	t ID		
		Host ID, o	continued		
		Host ID, o	continued		
		Host ID, o	continued		
IP Addresses		List Block	Type (11)		
		List Bloc	k Length		
		IP Address Data	a Blocks (143)*		
	Hops Generic List Block Type (31)				
	Generic List Block Type, continued				
OS Derived Fingerprints	Generic List Block Length, continued	Operating Sys	stem Fingerprint Bloc	k Type (130)*	
	OS Fingerprint Block Type (130)*, con't	Operating	System Fingerprint Bl	ock Length	
	OS Fingerprint Block Length, con't	Operating System Derived Fingerprint Data			
		Generic List B	lock Type (31)		
	Generic List Block Length				
Server Fingerprints	Operating System Fingerprint Block Type (130)*))*	
	Operating System Fingerprint Block Length				
	Operating System Server Fingerprint Data				
	Generic List Block Type (31)				

Byte	0	1	2	3	
Bit	0 1 2 3 4 5 6 7	$\begin{array}{c ccccccccccccccccccccccccccccccccccc$	$\begin{array}{cccccccccccccccccccccccccccccccccccc$	$\begin{array}{c ccccccccccccccccccccccccccccccccccc$	
		Generic List	Block Length		
Client Fingerprints	Operating System Fingerprint Block Type (130)*				
Fingerprints	Operating System Fingerprint Block Length				
		Operating System Cli	ent Fingerprint Data		
		Generic List B	lock Type (31)		
		Generic List	Block Length		
VDB Native Fingerprints 1	0	perating System Finge	rprint Block Type (130) ³	*	
		Operating System Fin	gerprint Block Length		
		Operating System VI	OB Fingerprint Data		
		Generic List B	lock Type (31)		
		Generic List	Block Length		
VDB Native Fingerprints 2	0	perating System Finge	rprint Block Type (130) ³	*	
	Operating System Fingerprint Block Length				
	Operating System VDB Fingerprint Data				
	Generic List Block Type (31)				
		Generic List	Block Length		
User Fingerprints	0	perating System Finge	rprint Block Type (130)	*	
i ingerprints		Operating System Fin	gerprint Block Length		
	Operating System User Fingerprint Data				
		Generic List B	lock Type (31)		
	Generic List Block Length				
Scan Fingerprints	Operating System Fingerprint Block Type (130)*				
6° 1		Operating System Fin	gerprint Block Length		
		an Fingerprint Data			
	Generic List Block Type (31)				
	Generic List Block Length				

Byte	0	1	2	3	
Bit	0 1 2 3 4 5 6 7	$\begin{array}{c ccccccccccccccccccccccccccccccccccc$	$\begin{array}{c ccccccccccccccccccccccccccccccccccc$	$\begin{array}{c ccccccccccccccccccccccccccccccccccc$	
Application Fingerprints	Operating System Fingerprint Block Type (130)*))*	
Fingerprints		Operating System Fin	gerprint Block Length		
	0	perating System Appli	cation Fingerprint Data	a	
		Generic List B	lock Type (31)		
		Generic List	Block Length		
Conflict Fingerprints	0	perating System Finger	rprint Block Type (130))*	
Fingerprints		Operating System Fin	gerprint Block Length		
		Operating System Con	flict Fingerprint Data		
		Generic List B	lock Type (31)		
		Generic List	Block Length		
Mobile Fingerprints	Operating System Fingerprint Block Type (130)*				
Tingerprints	Operating System Fingerprint Block Length				
		Operating System Mo	bile Fingerprint Data		
		Generic List B	lock Type (31)		
		Generic List	Block Length		
IPv6 Server Fingerprints	0	perating System Finger	rprint Block Type (130))*	
Tingerprints	Operating System Fingerprint Block Length				
	0	perating System IPv6 S	Server Fingerprint Data	a	
		Generic List B	lock Type (31)		
		Generic List	Block Length		
Ipv6 Client Fingerprints	Operating System Fingerprint Block Type (130)*				
Tingerprints	Operating System Fingerprint Block Length				
	Operating System Ipv6 Client Fingerprint Data				
		Generic List B	lock Type (31)		
		Generic List	Block Length		

Byte	0 1	2 3		
Bit	$\begin{array}{c ccccccccccccccccccccccccccccccccccc$	$ \begin{array}{c ccccccccccccccccccccccccccccccccccc$		
Ipv6 DHCP	Operating System Fingerprint Block Type (130)*			
Fingerprints	Operating System Fin	gerprint Block Length		
	Operating System IPv6 I	DHCP Fingerprint Data		
	Generic List B	lock Type (31)		
	Generic List	Block Length		
User Agent Fingerprints	Operating System Finger	rprint Block Type (130)*		
Tingerprints	Operating System Fin	gerprint Block Length		
	Operating System User A	Agent Fingerprint Data		
(TCP) Full Server Data	List Block	Туре (11)		
	List Block Length			
	(TCP) Full Server Data Blocks (104)*			
(UDP) Full Server Data	List Block Type (11)			
	List Block Length			
	(UDP) Full Server Data Blocks (104)*			
Network Protocol Data	List Block	Type (11)		
	List Block Length			
	(Network) Protocol Data Blocks (4)*			
Transport Protocol Data	List Block Type (11)			
	List Block Length			
	(Transport) Protoco	ol Data Blocks (4)*		
MAC Address Data	List Block Type (11)			
	List Block Length			
	Host MAC Address Data Blocks (95)*			
	Last	Seen		
	Host	Туре		
	Business Criticality VLAN ID			

Byte	0	1	2	3
Bit	0 1 2 3 4 5 6 7	$\begin{array}{c ccccccccccccccccccccccccccccccccccc$	$\begin{array}{cccccccccccccccccccccccccccccccccccc$	$\begin{array}{c ccccccccccccccccccccccccccccccccccc$
	VLAN Type	VLAN Priority	Generic List B	lock Type (31)
Host Client Data	Generic List Block	c Type, continued	Generic List	Block Length
Data	Generic List Block	Length, continued	Full Host Client App (11	
NetBios Name		String Bloc	k Type (0)	
Name		String Blo	ck Length	
		NetBIOS Na	me String	
Notes Data		String Bloc	k Type (0)	
2	String Block Length			
	Notes String			
(VDB) Host Vulns	Generic List Block Type (31)			
	Generic List Block Length			
	(VDB) Host Vulnerability Data Blocks (85)*			
3rd Pty/VDB) Host Vulns	Generic List Block Type (31)			
	Generic List Block Length			
	(Third	Party/VDB) Host Vul	nerability Data Blocks	(85)*
3rd Pty Scan Host Vulns		Generic List Bl	lock Type (31)	
1000 (0110	Generic List Block Length			
	(Third Party Scan) Host Vulnerability Data Blocks with Original Vuln IDs (85)*			
Attribute Value Data	List Block Type (11)			
V ande D'ana	List Block Length			
	Attribute Value Data Blocks *			
	Mobile	Jailbroken		

The following table describes the components of the Full Host Profile for 5.2.x record.

Field	Data Type	Description
Host ID	uint8[16]	Unique ID number of the host. This is a UUID.
List Block Type	uint32	Initiates a List data block comprising IP address data blocks conveying TCP service data. This value is always 11.
List Block Length	uint32	Number of bytes in the list. This number includes the eight bytes of the list block type and length fields, plus the length of all encapsulated IP address data blocks.
IP Address	variable	IP addresses of the host and when each IP address was last seen. See Host IP Address Data Block, page 4-97 for a description of this data block.
Hops	uint8	Number of network hops from the host to the device.
Generic List Block Type	uint32	Initiates a Generic List data block comprising Operating System Fingerprint data blocks conveying fingerprint data derived from the existing fingerprints for the host. This value is always 31.
Generic List Block Length	uint32	Number of bytes in the Generic List data block, including the list header and all encapsulated Operating System Fingerprint data blocks.
Operating System Derived Fingerprint Data Blocks *	variable	Operating System Fingerprint data blocks containing information about the operating system on a host derived from the existing fingerprints for the host. See Operating System Fingerprint Data Block 5.1+, page 4-159 for a description of this data block.
Generic List Block Type	uint32	Initiates a Generic List data block comprising Operating System Fingerprint data blocks conveying fingerprint data identified using a server fingerprint. This value is always 31.
Generic List Block Length	uint32	Number of bytes in the Generic List data block, including the list header and all encapsulated Operating System Fingerprint data blocks.
Operating System Fingerprint (Server Fingerprint) Data Blocks *	variable	Operating System Fingerprint data blocks containing information about the operating system on a host identified using a server fingerprint. See Operating System Fingerprint Data Block 5.1+, page 4-159 for a description of this data block.
Generic List Block Type	uint32	Initiates a Generic List data block comprising Operating System Fingerprint data blocks conveying fingerprint data identified using a client fingerprint. This value is always 31.
Generic List Block Length	uint32	Number of bytes in the Generic List data block, including the list header and all encapsulated Operating System Fingerprint data blocks.
Operating System Fingerprint (Client Fingerprint) Data Blocks *	variable	Operating System Fingerprint data blocks containing information about the operating system on a host identified using a client fingerprint. See Operating System Fingerprint Data Block 5.1+, page 4-159 for a description of this data block.
Generic List Block Type	uint32	Initiates a Generic List data block comprising Operating System Fingerprint data blocks conveying fingerprint data identified using a Cisco VDB fingerprint. This value is always 31.

 Table B-55
 Full Host Profile Record 5.2.x Fields

Field	Data Type	Description
Generic List Block Length	uint32	Number of bytes in the Generic List data block, including the list header and all encapsulated Operating System Fingerprint data blocks.
Operating System Fingerprint (VDB) Native Fingerprint 1) Data Blocks *	variable	Operating System Fingerprint data blocks containing information about the operating system on a host identified using the fingerprints in the Cisco vulnerability database (VDB). See Operating System Fingerprint Data Block 5.1+, page 4-159 for a description of this data block.
Generic List Block Type	uint32	Initiates a Generic List data block comprising Operating System Fingerprint data blocks conveying fingerprint data identified using a Cisco VDB fingerprint. This value is always 31.
Generic List Block Length	uint32	Number of bytes in the Generic List data block, including the list header and all encapsulated Operating System Fingerprint data blocks.
Operating System Fingerprint (VDB) Native Fingerprint 2) Data Blocks *	variable	Operating System Fingerprint data blocks containing information about the operating system on a host identified using the fingerprints in the Cisco vulnerability database (VDB). See Operating System Fingerprint Data Block 5.1+, page 4-159 for a description of this data block.
Generic List Block Type	uint32	Initiates a Generic List data block comprising Operating System Fingerprint data blocks conveying fingerprint data added by a user. This value is always 31.
Generic List Block Length	uint32	Number of bytes in the Generic List data block, including the list header and all encapsulated Operating System Fingerprint data blocks.
Operating System Fingerprint (User Fingerprint) Data Blocks *	variable	Operating System Fingerprint data blocks containing information about the operating system on a host added by a user. See Operating System Fingerprint Data Block 5.1+, page 4-159 for a description of this data block.
Generic List Block Type	uint32	Initiates a Generic List data block comprising Operating System Fingerprint data blocks conveying fingerprint data added by a vulnerability scanner. This value is always 31.
Generic List Block Length	uint32	Number of bytes in the Generic List data block, including the list header and all encapsulated Operating System Fingerprint data blocks.
Operating System Fingerprint (Scan Fingerprint) Data Blocks *	variable	Operating System Fingerprint data blocks containing information about the operating system on a host added by a vulnerability scanner. See Operating System Fingerprint Data Block 5.1+, page 4-159 for a description of this data block.
Generic List Block Type	uint32	Initiates a Generic List data block comprising Operating System Fingerprint data blocks conveying fingerprint data added by an application. This value is always 31.
Generic List Block Length	uint32	Number of bytes in the Generic List data block, including the list header and all encapsulated Operating System Fingerprint data blocks.

Table B-55	Full Host Profile Record 5.2.x Fields (continued)

Field	Data Type	Description
Operating System Fingerprint (Application Fingerprint) Data Blocks *	variable	Operating System Fingerprint data blocks containing information about the operating system on a host added by an application. See Operating System Fingerprint Data Block 5.1+, page 4-159 for a description of this data block.
Generic List Block Type	uint32	Initiates a Generic List data block comprising Operating System Fingerprint data blocks conveying fingerprint data selected through fingerprint conflict resolution. This value is always 31.
Generic List Block Length	uint32	Number of bytes in the Generic List data block, including the list header and all encapsulated Operating System Fingerprint data blocks.
Operating System Fingerprint (Conflict Fingerprint) Data Blocks *	variable	Operating System Fingerprint data blocks containing information about the operating system on a host selected through fingerprint conflict resolution. See Operating System Fingerprint Data Block 5.1+, page 4-159 for a description of this data block.
Generic List Block Type	uint32	Initiates a Generic List data block comprising Operating System Fingerprint data blocks conveying mobile device fingerprint data. This value is always 31.
Generic List Block Length	uint32	Number of bytes in the Generic List data block, including the list header and all encapsulated Operating System Fingerprint data blocks.
Operating System Fingerprint (Mobile) Data Blocks *	variable	Operating System Fingerprint data blocks containing information about the operating system on a mobile device host. See Operating System Fingerprint Data Block 5.1+, page 4-159 for a description of this data block.
Generic List Block Type	uint32	Initiates a Generic List data block comprising Operating System Fingerprint data blocks conveying fingerprint data identified using an IPv6 server fingerprint. This value is always 31.
Generic List Block Length	uint32	Number of bytes in the Generic List data block, including the list header and all encapsulated Operating System Fingerprint data blocks.
Operating System Fingerprint (IPv6 Server Fingerprint) Data Blocks *	variable	Operating System Fingerprint data blocks containing information about the operating system on a host identified using an IPv6 server fingerprint. See Operating System Fingerprint Data Block 5.1+, page 4-159 for a description of this data block.
Generic List Block Type	uint32	Initiates a Generic List data block comprising Operating System Fingerprint data blocks conveying fingerprint data identified using an IPv6 client fingerprint. This value is always 31.
Generic List Block Length	uint32	Number of bytes in the Generic List data block, including the list header and all encapsulated Operating System Fingerprint data blocks.

Table B-55	Full Host Profile Record 5.2.x Fields (continued)
14010 2 00	

1

Field	Data Type	Description
Operating System Fingerprint (IPv6 Client Fingerprint) Data Blocks *	variable	Operating System Fingerprint data blocks containing information about the operating system on a host identified using an IPv6 client fingerprint. See Operating System Fingerprint Data Block 5.1+, page 4-159 for a description of this data block.
Generic List Block Type	uint32	Initiates a Generic List data block comprising Operating System Fingerprint data blocks conveying fingerprint data identified using an IPv6 DHCP fingerprint. This value is always 31.
Generic List Block Length	uint32	Number of bytes in the Generic List data block, including the list header and all encapsulated Operating System Fingerprint data blocks.
Operating System Fingerprint (IPv6 DHCP) Data Blocks *	variable	Operating System Fingerprint data blocks containing information about the operating system on a host identified using an IPv6 DHCP fingerprint. See Operating System Fingerprint Data Block 5.1+, page 4-159 for a description of this data block.
Generic List Block Type	uint32	Initiates a Generic List data block comprising Operating System Fingerprint data blocks conveying fingerprint data identified using a user agent fingerprint. This value is always 31.
Generic List Block Length	uint32	Number of bytes in the Generic List data block, including the list header and all encapsulated Operating System Fingerprint data blocks.
Operating System Fingerprint (User Agent) Data Blocks *	variable	Operating System Fingerprint data blocks containing information about the operating system on a host identified using a user agent fingerprint. See Operating System Fingerprint Data Block 5.1+, page 4-159 for a description of this data block.
List Block Type	uint32	Initiates a List data block comprising Full Server data blocks conveying TCP service data. This value is always 11.
List Block Length	uint32	Number of bytes in the list. This number includes the eight bytes of the list block type and length fields, plus the length of all encapsulated Full Server data blocks.
(TCP) Full Server Data Blocks *	variable	List of Full Server data blocks conveying data about the TCP services on the host. See Full Host Server Data Block 4.10.0+, page 4-140 for a description of this data block.
List Block Type	uint32	Initiates a List data block comprising Full Server data blocks conveying UDP service data. This value is always 11.
List Block Length	uint32	Number of bytes in the list. This number includes the eight bytes of the list block type and length fields, plus the length of all encapsulated Full Server data blocks.
(UDP) Full Server Data Blocks *	variable	List of Full Server data blocks conveying data about the UDP sub-servers on the host. See Full Host Server Data Block 4.10.0+, page 4-140 for a description of this data block.
List Block Type	uint32	Initiates a List data block comprising Protocol data blocks conveying network protocol data. This value is always 11.

Table B-55	Full Host Profile Record 5.2.x Fields (continued)
Table D-55	i un nost i tome necora 5.2.x i ielas (continuea)

Field	Data Type	Description
List Block Length	uint32	Number of bytes in the list. This number includes the eight bytes of the list block type and length fields, plus the length of all encapsulated Protocol data blocks.
(Network) Protocol Data Blocks *	variable	List of Protocol data blocks conveying data about the network protocols on the host. See Protocol Data Block, page 4-75 for a description of this data block.
List Block Type	uint32	Initiates a List data block comprising Protocol data blocks conveying transport protocol data. This value is always 11.
List Block Length	uint32	Number of bytes in the list. This number includes the eight bytes of the list block type and length fields, plus the length of all encapsulated Protocol data blocks.
(Transport) Protocol Data Blocks *	variable	List of Protocol data blocks conveying data about the transport protocols on the host. See Protocol Data Block, page 4-75 for a description of this data block.
List Block Type	uint32	Initiates a List data block containing Host MAC Address data blocks. This value is always 11.
List Block Length	uint32	Number of bytes in the list, including the list header and all encapsulated Host MAC Address data blocks.
Host MAC Address Data Blocks *	variable	List of Host MAC Address data blocks. See Host MAC Address 4.9+, page 4-115 for a description of this data block.
Last Seen	uint32	UNIX timestamp that represents the last time the system detected host activity.
Host Type	uint32	Indicates host type. Values include:
		• 0 — Host
		• 1 — Router
		• 2 — Bridge
		• 3 — NAT (network address translation device)
		• 4 — LB (load balancer)
Business Criticality	uint16	Indicates criticality of host to business.
VLAN ID	uint16	VLAN identification number that indicates which VLAN the host is a member of.
VLAN Type	uint8	Type of packet encapsulated in the VLAN tag.
VLAN Priority	uint8	Priority value included in the VLAN tag.
Generic List Block Type	uint32	Initiates a Generic List data block comprising Host Vulnerability data blocks conveying Client Application data. This value is always 31.
Generic List Block Length	uint32	Number of bytes in the Generic List data block, including the list header and all encapsulated Client Application data blocks.

Table B-55	Full Host Profile Record 5.2.x Fields (continued)

Field	Data Type	Description	
Full Host Client Application Data Blocks *	variable	List of Client Application data blocks. See Full Host Client Application Data Block 5.0+, page 4-154 for a description of this data block.	
String Block Type	uint32	Initiates a String data block for the host NetBIOS name. This value is always 0.	
String Block Length	uint32	Number of bytes in the String data block, including eight bytes for the string block type and length fields, plus the number of bytes in the NetBIOS name string.	
NetBIOS Name	string	Host NetBIOS name string.	
String Block Type	uint32	Initiates a String data block for host notes. This value is always o.	
String Block Length	uint32	Number of bytes in the notes String data block, including eight bytes for the string block type and length fields, plus the number of bytes in the notes string.	
Notes	string	Contains the contents of the Notes host attribute for the host.	
Generic List Block Type	uint32	Initiates a Generic List data block comprising Host Vulnerability data blocks conveying VDB vulnerability data. This value is always 31.	
Generic List Block Length	uint32	Number of bytes in the Generic List data block, including the list header and all encapsulated data blocks.	
(VDB) Host Vulnerability Data Blocks *	variable	List of Host Vulnerability data blocks for vulnerabilities identified in the Cisco vulnerability database (VDB). See Host Vulnerability Data Block 4.9.0+, page 4-112 for a description of this data block.	
Generic List Block Type	uint32	Initiates a Generic List data block comprising Host Vulnerability data blocks conveying third-party scan vulnerability data. This value is always 31.	
Generic List Block Length	uint32	Number of bytes in the Generic List data block, including the list header and all encapsulated data blocks.	
(Third Party/VDB) Host Vulnerability Data Blocks *	variable	Host Vulnerability data blocks sourced from a third party scanner and containing information about host vulnerabilities cataloged in the Cisco vulnerability database (VDB). See Host Vulnerability Data Block 4.9.0+, page 4-112 for a description of this data block.	
Generic List Block Type	uint32	Initiates a Generic List data block comprising Host Vulnerability data blocks conveying third party scan vulnerability data. This value is always 31.	
Generic List Block Length	uint32	Number of bytes in the Generic List data block, including the list header and all encapsulated data blocks.	
(Third Party Scan) Host Vulnerability Data Blocks *	variable	Host Vulnerability data blocks sourced from a third party scanner. Note that the host vulnerability IDs for these data blocks are the third party scanner IDs, not Cisco-detected IDs. See Host Vulnerability Data Block 4.9.0+, page 4-112 for a description of this data block.	
List Block Type	uint32	Initiates a List data block comprising Attribute Value data blocks conveying attribute data. This value is always 11.	

 Table B-55
 Full Host Profile Record 5.2.x Fields (continued)

Field	Data Type	Description
List Block Length	uint32	Number of bytes in the List data block, including the list header and all encapsulated data blocks.
Attribute Value Data Blocks *	variable	List of Attribute Value data blocks. See Attribute Value Data Block, page 4-82 for a description of the data blocks in this list.
Mobile	uint8	A true-false flag indicating whether the operating system is running on a mobile device.
Jailbroken	uint8	A true-false flag indicating whether the mobile device operating system is jailbroken.

Table B-55	Full Host Profile Record 5.2.x Fields (continued)

Host Profile Data Block for 5.1.x

The following diagram shows the format of a Host Profile data block. The data block also does not include a host criticality value, but does include a VLAN presence indicator. In addition, a data block can convey a NetBIOS name for the host. The Host Profile data block has a block type of 132.



I

An asterisk(*) next to a block type field in the following diagram indicates the message may contain zero or more instances of the series 1 data block.

Byte Bit	0 0 1 2 3 4 5 6 7	1 8 9 1 1 1 1 1 1 5 Host Profile Block		3 2 2 2 2 2 2 3 3 4 5 6 7 8 9 0 1	
		Host Profile F			
Server Fingerprints	Hops	Primary/Secondary	Generic List Block Type (31)		
1 ingerprints	Generic List Block	k Type, continued	Generic List Block Length		
	Generic List Block Length, continued Server Finger			rint Data Blocks*	
Client Fingerprints	Generic List Block Type (31)				
Fingerprints	Generic List Block Length				
	Client Fingerprint Data Blocks*				
SMB Fingerprints	Generic List Block Type (31)				
ringerprints	Generic List Block Length				
	SMB Fingerprint Data Blocks*				

Byte	0	1	2	3	
Bit	0 1 2 3 4 5 6 7				
DHCP	Generic List Block Type (31)				
Fingerprints		Generic List	Block Length		
		DHCP Fingerpr	int Data Blocks*		
Mobile Device		Generic List B	lock Type (31)		
Fingerprints		Generic List	Block Length		
		Mobile Device Fing	erprint Data Blocks*		
TCP Server Block*		List Block	Type (11)		List of TCP Servers
Dioek		List Bloc	ck Length		Servers
		TCP Server	Data Blocks		
UDP Server Block*		List of UDP Servers			
Network Protocol		List of Network Protocols			
Block*					
Transport Protocol	List Block Type (11)				List of Transport Protocols
Block*					
		Transport Proto	col Data Blocks		
MAC Address Block*	List Block Type (11)				List of MAC Addresses
		Host MAC Add	ress Data Blocks		
		Host Last Seen			
		Host	Туре		
	Mobile Jailbroken VLAN Presence VLAN ID				

Byte	0	1	2	3	
Bit	0 1 2 3 4 5 6 7	$\begin{array}{c ccccccccccccccccccccccccccccccccccc$	$\begin{array}{cccccccccccccccccccccccccccccccccccc$	$\begin{array}{cccccccccccccccccccccccccccccccccccc$	
Client App Data	VLAN ID, cont.	VLAN Type	VLAN Priority	Generic List Block Type (31)	List of Client Applications
	Generi	Generic List Block Type (31), cont. Generic List Block Length			
	Gene				
NetBIOS Name	String Block Type (0)				
T tulle	String Block Length				

The following table describes the fields of the host profile data block returned by version 5.1.x

Field	Data Type	Description	
Host Profile Block Type	uint32	Initiates the Host Profile data block for 5.1.x. This value is always 132.	
Host Profile Block Length	uint32	Number of bytes in the Host Profile data block, including eight bytes for the host profile block type and length fields, plus the number of bytes included in the host profile data that follows.	
IP Address	uint8[4]	IP address of the host described in the profile, in IP address octets.	
Hops	uint8	Number of hops from the host to the device.	
Primary/ Secondary	uint8	Indicates whether the host is in the primary or secondary network of the device that detected it:	
		• 0 — Host is in the primary network.	
		• 1 — Host is in the secondary network.	
Generic List Block Type	uint32	Initiates a Generic List data block comprising Operating System Fingerprint data blocks conveying fingerprint data identified using a server fingerprint. This value is always 31.	
Generic List Block Length	uint32	Number of bytes in the Generic List data block, including the list header and all encapsulated Operating System Fingerprint data blocks.	
Operating System Fingerprint (Server Fingerprint) Data Blocks *	variable	Operating System Fingerprint data blocks containing information about the operating system on a host identified using a server fingerprint. See Operating System Fingerprint Data Block 5.1+, page 4-159 for a description of this data block.	

Table B-56Host Profile Data Block 5.1.x Fields

1

Field	Data Type	Description		
Generic List Block Type	uint32	Initiates a Generic List data block comprising Operating System Fingerprint data blocks conveying fingerprint data identified using a client fingerprint. This value is always 31.		
Generic List Block Length	uint32	Number of bytes in the Generic List data block, including the list header and all encapsulated Operating System Fingerprint data blocks.		
Operating System Fingerprint (Client Fingerprint) Data Blocks *	variable	Operating System Fingerprint data blocks containing information about the operating system on a host identified using a client fingerprint. See Operating System Fingerprint Data Block 5.1+, page 4-159 for a description of this data block.		
Generic List Block Type	uint32	Initiates a Generic List data block comprising Operating System Fingerprint data blocks conveying fingerprint data identified using an SMB fingerprint. This value is always 31.		
Generic List Block Length	uint32	Number of bytes in the Generic List data block, including the list header and all encapsulated Operating System Fingerprint data blocks.		
Operating System Fingerprint (SMB Fingerprint) Data Blocks *	variable	Operating System Fingerprint data blocks containing information about the operating system on a host identified using an SMB fingerprint. See Operating System Fingerprint Data Block 5.1+, page 4-159 for a description of this data block.		
Generic List Block Type	uint32	Initiates a Generic List data block comprising Operating System Fingerprint data blocks conveying fingerprint data identified using a DHCP fingerprint. This value is always 31.		
Generic List Block Length	uint32	Number of bytes in the Generic List data block, including the list header and all encapsulated Operating System Fingerprint data blocks.		
Operating System Fingerprint (DHCP Fingerprint) Data Blocks *	variable	Operating System Fingerprint data blocks containing information about the operating system on a host identified using a DHCP fingerprint. See Operating System Fingerprint Data Block 5.1+, page 4-159 for a description of this data block.		
Generic List Block Type	uint32	Initiates a Generic List data block comprising Operating System Fingerprint data blocks conveying fingerprint data identified using a DHCP fingerprint. This value is always 31.		
Generic List Block Length	uint32	Number of bytes in the Generic List data block, including the list header and all encapsulated Operating System Fingerprint data blocks.		

Field	Data Type	Description		
Operating System Fingerprint (Mobile Device Fingerprint) Data Blocks *	variable	Operating System Fingerprint data blocks containing information about the operating system on a host identified using a mobile device fingerprint. See Operating System Fingerprint Data Block 5.1+, page 4-159 for a description of this data block.		
List Block Type	uint32	Initiates a List data block comprising Server data blocks conveying TCP server data. This value is always 11.		
List Block Length	uint32	Number of bytes in the list. This number includes the eight bytes of the list block type and length fields, plus all encapsulated Server data blocks.		
		This field is followed by zero or more Server data blocks.		
TCP Server Data Blocks	variable	Host server data blocks describing a TCP server (as documented for earlier versions of the product).		
List Block Type	uint32	Initiates a List data block comprising Server data blocks conveying UDP server data. This value is always 11.		
List Block Length	uint32	Number of bytes in the list. This number includes the eight bytes of the list block type and length fields, plus all encapsulated Server data blocks.		
		This field is followed by zero or more Server data blocks.		
UDP Server Data Blocks	uint32	Host server data blocks describing a UDP server (as documented for earlier versions of the product).		
List Block Type	uint32	Initiates a List data block comprising Protocol data blocks conveying network protocol data. This value is always 11.		
List Block Length	uint32	Number of bytes in the list. This number includes the eight bytes of the list block type and length fields, plus all encapsulated Protocol data blocks.		
		This field is followed by zero or more Protocol data blocks.		
Network Protocol Data Blocks	uint32	Protocol data blocks describing a network protocol. See Protocol Data Block, page 4-75 for a description of this data block.		
List Block Type	uint32	Initiates a List data block comprising Protocol data blocks conveying transport protocol data. This value is always 11.		
List Block Length	uint32	Number of bytes in the list. This number includes the eight bytes of the list block type and length fields, plus all encapsulated Protocol data blocks.		
		This field is followed by zero or more transport protocol data blocks.		
Transport Protocol Data Blocks	uint32	Protocol data blocks describing a transport protocol. See Protocol Data Block, page 4-75 for a description of this data block.		
List Block Type	uint32	Initiates a List data block comprising MAC Address data blocks. This value is always 11.		
List Block Length	uint32	Number of bytes in the list, including the list header and all encapsulated MAC Address data blocks.		

Table B-56	Host Profile Data Block 5.1.x Fields (continued)
14010 2 00	

Field	Data Type	Description		
Host MAC Address Data Blocks	uint32	Host MAC Address data blocks describing a host MAC address. See Host MAC Address 4.9+, page 4-115 for a description of this data block.		
Host Last Seen	uint32	UNIX timestamp that represents the last time the system detected host activity.		
Host Type	uint32	Indicates the host type. The following values may appear:		
		• 0 — Host		
		• 1 — Router		
		• 2 — Bridge		
		• 3 — NAT device		
		• 4 — LB (load balancer)		
Mobile	uint8	True-false flag indicating whether the host is a mobile device.		
Jailbroken	uint8	True-false flag indicating whether the host is a mobile device that is also jailbroken.		
VLAN Presence	uint8	Indicates whether a VLAN is present:		
		• 0—Yes		
		• 1 — No		
VLAN ID	uint16	VLAN identification number that indicates which VLAN the host is a member of.		
VLAN Type	uint8	Type of packet encapsulated in the VLAN tag.		
VLAN Priority	uint8	Priority value included in the VLAN tag.		
Generic List Block Type	uint32	Initiates a Generic List data block comprising Client Application data blocks conveying client application data. This value is always 31.		
Generic List Block Length	uint32	Number of bytes in the Generic List data block, including the list header and all encapsulated client application data blocks.		
Client Application Data Blocks	uint32	Client application data blocks describing a client application. See Full Host Client Application Data Block 5.0+, page 4-154 for a description of this data block.		
String Block Type	uint32	Initiates a string data block for the NetBIOS name. This value is set to 0 to indicate string data.		
String Block Length	uint32	Indicates the number of bytes in the NetBIOS name data block, including eight bytes for the string block type and length, plus the number of bytes in the NetBIOS name.		
NetBIOS String Data	Variable	Contains the NetBIOS name of the host described in the host profile.		

Table B-56	Host Profile Data Block 5.1.x Fields (continued)

Initiates a IP Range Specification data block. This value is

Total number of bytes in the IP Range Specification data block,

including eight bytes for the IP Range Specification block type

and length fields, plus the number of bytes of IP range

IP Range uint32 The starting IP address for the IP address range. Specification Start uint32 **IP** Range The ending IP address for the IP address range. Specification End

Field

Type

IP Range

IP Range

Length


Specification Block

Specification Block

IP Range Specification Data Block for 5.0 - 5.1.1.x

The IP Range Specification data block conveys a range of IP addresses. IP Range Specification data blocks are used in User Protocol, User Client Application, Address Specification, User Product, User Server, User Hosts, User Vulnerability, User Criticality, and User Attribute Value data blocks. The IP Range Specification data block has a block type of 61.

The following diagram shows the format of the IP Range Specification data block:



The following table describes the components of the IP Range Specification data block.

Description

always 61.

Table B-57 **IP Range Specification Data Block Fields**

Data Type

uint32

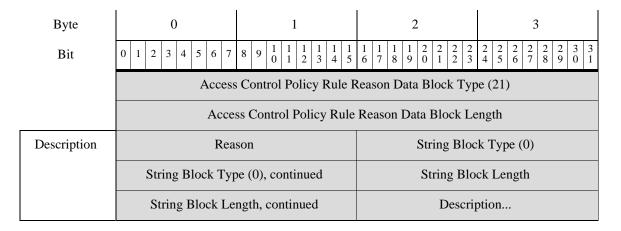
uint32

Access Control Policy Rule Reason Data Block

The eStreamer service uses the Access Control Rule Policy Rule Reason Data block to contain information about access control policy rule IDs. This data block has a block type of 21 in series 2.

specification data that follows.

The following diagram shows the structure of the Access Control Policy Rule ID metadata block.



The following table describes the fields in the Access Control Policy Rule ID metadata block.

Field	Data Type	Description
Access Control Policy Rule Reason Data Block Type	uint32	Initiates an Access Control Policy Rule Reason data block. This value is always 21.
Access Control Policy Rule Reason Data Block Length	uint32	Total number of bytes in the Access Control Policy Rule Reason data block, including eight bytes for the Access Control Policy Rule Reason data block type and length fields, plus the number of bytes of data that follows.
Reason	uint16	The number of the reason for the rule that triggered the event.
String Block Type	uint32	Initiates a String data block containing the description of the access control policy rule reason. This value is always 0.
String Block Length	uint32	The number of bytes included in the name String data block, including eight bytes for the block type and header fields plus the number of bytes in the Description field.
Description	string	Description of the reason for the rule.

Table B-58 Access Control Policy Rule Reason Data Block Fields